

with INTEGRATED MEDIA

> Ninth Edition

Bedford Handbook

Diana Hacker Nancy Sommers

free ebooks ==> www.ebook777.com Brief Menu

PREFACE FOR INSTRUCTORS V INTRODUCTION: BECOMING A COLLEGE WRITER 1

The Writing Process PART I 9 e

- 1 Exploring, planning, and drafting 11
- 2 Revising, editing, and reflecting 49
- 3 Building effective paragraphs 87

PART II Academic Reading and Writing 107

- 4 Reading and writing critically 109
- 5 Reading and writing about images and multimodal texts 127
- 6 Reading and writing arguments 141
- 7 Reading and writing about literature 176

PART III Clear Sentences 199 🖻 🗹

- 8 Active verbs 200
- 9 Parallelism 204
- 10 Needed words 209
- 11 Mixed constructions 214
- 12 Misplaced and dangling modifiers 218
- 13 Shifts 226
- 14 Emphasis 232
- 15 Variety 245

PART IV Word Choice 251

- 16 Wordv sentences 252
- 17 Appropriate language 257
- 18 Exact words 269

PART V Grammatical Sentences 277

- 19 Sentence fragments 278
- 20 Run-on sentences 286
- 21 Subject-verb agreement (is or are etc.) 295
- 22 Pronoun-antecedent agreement (singular or plural) 307
- 23 Pronoun reference (clarity) 313
- 24 Pronoun case (I or me etc.) 319
- 25 who or whom 326
- 26 Adjectives and adverbs (good or well etc.) 330
- 27 Standard English verb forms 338

PART VI Multilingual Writers and ESL Challenges 357 🖻 🗹

- 28 Verbs 358
- 29 Articles 375
- 30 Sentence structure 386
- Prepositions and idiomatic expressions 396 31

PART VII Punctuation 401

- 32 The comma 402
- 33 Unnecessary commas 417
- 34 The semicolon 422

🖻 🗸 Icons indicate additional Integrated Media resources available at hackerhandbooks .com/bedhandbook

- 35 The colon 427
- 36 The apostrophe 429
- 37 Quotation marks 434
- 38 End punctuation 442
- 39 Other punctuation marks 444

PART VIII Mechanics 449 C

- 40 Abbreviations 450
- 41 Numbers 454
- 42 Italics 456
- 43 Spelling 459
- 44 The hyphen 468
- 45 Capitalization 472

PART IX Grammar Basics 477 🗟 🗹

- 46 Parts of speech 478
- 47 Sentence patterns 490
- 48 Subordinate word groups 499
- 49 Sentence types 509

PART X Researched Writing 513

- 50 Thinking like a researcher; gathering sources 515
- 51 Managing information; taking notes responsibly 530
- 52 Evaluating sources 538

WRITING MLA PAPERS 556

- 53 Supporting a thesis 557
- 54 Citing sources; avoiding plagiarism 563
- 55 Integrating sources 570
- 56 MLA documentation style 582

MLA DIRECTORY: WORKS CITED MODELS 598

57 MLA manuscript format; sample research paper 652

WRITING APA PAPERS 662 C

- 58 Supporting a thesis 663
- 59 Citing sources; avoiding plagiarism 666
- 60 Integrating sources 671
- 61 APA documentation style 680

APA DIRECTORY: REFERENCE LIST MODELS 688

62 APA manuscript format: sample research paper 723

WRITING CHICAGO PAPERS 739 🖻

- 63 Chicago papers 739
 - CHICAGO DIRECTORY: NOTES AND BIBLIOGRAPHY 754

PART XI Writing in the Disciplines 789 😂

- 64 Learning to write in a discipline 790
- 65 Approaching writing assignments in the disciplines 797

APPENDIX: A DOCUMENT DESIGN GALLERY 805 • GLOSSARY OF USAGE 818 • ANSWERS TO LETTERED EXERCISES 836



this page left intentionally blank

www.ebook777.com

Ninth Edition

Bedford Handbook

Diana Hacker

Nancy Sommers

Harvard University

BEDFORD/ST. MARTIN'S

BOSTON 🔷 NEW YORK



For Bedford/St. Martin's

Executive Editor: Michelle M. Clark Senior Editors: Barbara G. Flanagan and Mara Weible Associate Editor: Kylie Paul Senior Production Editor: Rosemary R. Jaffe Assistant Production Manager: Joe Ford Marketing Manager: Scott Berzon Copy Editor: Linda McLatchie Indexer: Ellen Kuhl Repetto Photo Researcher: Sheri Blaney Senior Art Director: Anna Palchik Text Design: Claire Seng-Niemceller Cover Design: Donna Lee Dennison Composition: Cenveo Publisher Services Printing and Binding: RR Donnelley and Sons

President, Bedford/St. Martin's: Denise B. Wydra Editorial Director for English and Music: Karen S. Henry Director of Marketing: Karen R. Soeltz Production Director: Susan W. Brown Director of Rights and Permissions: Hilary Newman

Copyright © 2014, 2010, 2006, 2002 by Bedford/St. Martin's All rights reserved. No part of this book may be reproduced, stored in a retrieval system, or transmitted in any form or by any means, electronic, mechanical, photocopying, recording, or otherwise, except as may be expressly permitted by the applicable copyright statutes or in writing by the Publisher.

Manufactured in the United States of America.

8 7 6 5 4 3 f e d c b a

For information, write: Bedford/St. Martin's, 75 Arlington Street, Boston, MA 02116 (617-399-4000)

ISBN 978-1-4576-0803-2 (Instructor's Annotated Edition) ISBN 978-1-4576-0801-8 (hardcover Student Edition) ISBN 978-1-4576-0802-5 (softcover Student Edition)

Acknowledgments

Acknowledgments and copyrights are continued at the back of the book on pages 853–54, which constitute an extension of the copyright page. It is a violation of the law to reproduce these selections by any means whatsoever without the written permission of the copyright holder.

free ebooks ==> www.ebook777.com Preface for Instructors

Use a handbook. Start a habit.

Dear Colleagues:

Welcome to the ninth edition of *The Bedford Handbook*. Two questions guided my work on this edition: How do students *become* college writers? And how can a handbook help students learn the expectations of academic writing? We know that *becoming* a confident college writer is an apprenticeship, a process that takes practice and doesn't happen—for any student—in a single course or semester. And we also know that the more students rely on their handbook and learn from its lessons, the more effective they will become as writers.

So to prepare for the ninth edition, I did what we ask of our students—research—and surveyed more than 1,000 firstyear writers at 35 colleges and universities to learn how students interpret their college writing assignments and read their teachers' comments, how they define revision and research, and how they endeavor to become good academic writers. I listened to



Nancy Sommers with college writers

vi Preface for instructors

students' questions and assumptions about college writing—as well as their advice for their fellow students.

The results of the survey clearly pointed to this conclusion: Students are more likely to become successful college writers if they develop good habits. In other words, good academic habits make good college writers. These habits—curiosity, engagement, responsibility, and reflection, often called *habits* of mind—develop over time and provide a foundation for academic success. This discovery reinforces what many of us have learned from the literature in composition (especially from the recent work of the Council of Writing Program Administrators¹) and has allowed me to imagine, in response, practical handbook advice for students.

As you look through the ninth edition, you'll discover many innovations inspired by the survey to help your students become curious, engaged, responsible, and reflective readers and writers. All good writing, for instance, starts with curiosity, and in the ninth edition students are offered specific strategies that foster curiosity: asking questions, practicing inquiry, finding entry points in research conversations, and developing thesis statements to open up conversations with their readers. And to foster engagement, the new edition offers much more practical support for reading and conversing with texts in a variety of modes and genres and for reading drafts, both students' own work and the work of peers. To become engaged writers, students need to become thoughtful, engaged readers.

One of the most important habits students can learn is *how* to use a handbook to answer the basic question "How do I write a good college paper?" Using a trusted, authoritative reference

1. "Framework for Success in Postsecondary Writing" (2011), developed jointly by the Council of Writing Program Administrators, the National Council of Teachers of English, and the National Writing Project, offers a discussion of habits of mind as they relate to college readiness and college success and shares methods for relevant rhetorical instruction.

Preface for instructors vii

is a good academic habit that will serve your students throughout their college careers. Doing so demonstrates responsibility. To encourage students to use their handbooks, the ninth edition includes the topics, advice, and examples you'd expect in the print pages of the book—accompanied by many, many opportunities to practice its lessons online in the book's e-Pages.

In the new e-Pages, you'll find writing prompts, called *As you write*, that ask students to apply handbook advice to their own work and practice the skills they need for college writing—crafting and revising thesis statements, asking a research question, reading texts critically, writing in various genres, editing their work, and making revision suggestions to peers. You'll also find exercises on every grammar, style, and punctuation topic. These are in addition to the exercises offered in the print book. The e-Pages encourage students to develop habits of curiosity, engagement, responsibility, and reflection as they develop the habit of using their handbook.

The ninth edition serves your needs as well as your students' needs. The Instructor's Annotated Edition shares more than 100 tips from my own teaching—ways to integrate the handbook and facilitate your students' development as writers, editors, and researchers. And you'll find that having the handbook in a combined print and online format allows you to insert custom content, such as favorite assignments or handouts, as new e-Pages, easily and conveniently. The content becomes more useful, and teaching with the handbook becomes even easier.

I am eager to share the ninth edition of *The Bedford Handbook* with you and with your students.

Nancy Sommers



viii Preface for instructors


What's new in this edition?

Research-based strategies for **becoming a college** • writer. A new introduction and six new *Becoming a college writer* pages help students develop the academic habits that



will foster their success as college writers: curiosity, engagement, responsibility, and reflection. The pages offer insights and advice from the more than 1,000 college writers surveyed, provide a writing prompt that helps students draw on earlier experiences with writing, and direct them to practical help in their handbook.

Practical writing guides. • Five new writing guides support students as they compose common college assignments: arguments, analyses, annotated



Preface for instructors ix

bibliographies, reflective cover letters, and literacy narratives. The guides help students understand the expectations of the genre and provide a path as they explore, draft, and revise.

• More strategies for **reading**. A completely revised Part II emphasizes reading as the foundation of every college research and writing assignment. The handbook teaches students to read traditional and multimodal texts, sources, their own work, and the work of their peers critically and reflectively.

PART II Academic Reading and Writing 107 🖻

- 4 Reading and writing critically 109
- 5 Reading and writing about images and multimodal texts 127
- 6 Reading and writing arguments 141
- 7 Reading and writing about literature 176
- New research coverage that emphasizes engagement and responsibility. Substantially revised research advice emphasizes finding an entry point in a debate and developing authority as a researcher. Because some sources are difficult to cite, new practical how-to boxes address authorship and new types of sources such as course materials and reposted video content.
- An emphasis on multimodal texts and composing in • new genres. A new chapter on reading and writing about multimodal texts introduces new genres and practical

strategies for analysis. Throughout the book, writing guides for five different genres give tips for composing college assignments as podcasts, presentations, Web sites, and other alternatives to the traditional essay. New

Reading and writing about images and multimodal texts In many of your college classes, you'll have the opportunity to read and write about images, such as photographs or paintings, as well as multimodal texts, such as advertisements, maps, videos, or Web sites. Multimodal texts are those that combine one or more of the following modes: words, static images, moving images, and sound. You might, for instance, be asked to analyze an advertisement for a composition course, a map for a geology

course, or a YouTube video for a sociology course. Writing about images or multimodal texts differs from writing about written texts-a photograph is a different kind of text

x Preface for instructors

discussions of genre and sample papers in new genres (literacy narrative, reflective portfolio letter) align the book more closely with the goals of writing programs.

• The handbook is now **Bedford Integrated Media**, with part of the book in print and part online. The e-Pages, online at hackerhandbooks.com/bedhandbook, extend the lessons of the print pages with interactive writing prompts and scorable practice exercises. And LearningCurve offers game-like adaptive quizzing for many handbook topics. Easy-to-spot cross-references on the print pages direct students to the e-Pages content.

hackerhandbooks.com/bedhandbook

C Grammatical sentences > Exercises: 19-3 to 19-7

Grammatical sentences > LearningCurve: Sentence fragments

270 *practice exercises* help students build skills and strengthen their editing. The exercises report to a gradebook so you can keep track of progress if you choose.

36 "As you write" prompts encourage students to apply the lessons of the handbook to their own writing. Students complete brief writing assignments about organizing a paper, drafting thesis statements, working with peers, integrating sources, and other writing topics—and can submit their writing for assessment.

LearningCurve, game-like online quizzing, builds confidence with sentence-level skills by adapting to students' responses and adjusting the difficulty level of the quiz items.

And access is easy. Students who purchase a new copy of *The Bedford Handbook* will have access to the book's complete Integrated Media. To access the online components, students simply use the activation code from the card in the print book when they log in for the first time at hackerhandbooks.com/bedhandbook.

Preface for instructors **xi**

(Students who do not have a new book can purchase access to the online components of the Integrated Media at hackerhandbooks.com/bedhandbook.)

- An innovative x-Book that helps you reimagine your course. You can easily adapt the handbook to your course by reordering, hiding, or adding content. Assigning content and tracking progress is simple, too. Students do the work of the course—reading, writing, viewing, reflecting, sharing—right in the pages of the book. And when readers start discussions on a page, the handbook becomes a social space where writers can learn from each other. An x-Book version of *The Bedford Handbook*, fully online, helps you engage your students and keep the course organized. Learn more at bedfordstmartins.com/xbook.
- **135 new teaching tips**. The Instructor's Annotated Edition offers ideas for class activities, assignments, and ways to pair handbook content with your pedagogy and program goals.

What hasn't changed?

- The handbook **covers a lot of ground**. Even the most popular search engines can't give students the confidence that comes with a coherent, authoritative reference that covers the topics they need in a writing course. *The Bedford Handbook* supports students as they compose for different purposes and audiences and in a variety of genres, as they collaborate, revise, conduct research, document sources, format their writing, and edit for clarity.
- It's **easy to use, easy to understand**. The handbook's explanations are brief, accessible, and illustrated by examples, most by student writers. The book's many boxes, charts, checklists, and menus are designed to help users find what they need quickly.

xii Preface for instructors

- It's **affordable**. *The Bedford Handbook* is the most reasonably priced comprehensive handbook on the market. And when students hang on to their handbook for the writing they'll do in other college courses, the cost is divided by four or eight semesters, and the value is even higher.
- It's **coherent**, **authoritative**, **trustworthy**. Writingrelated resources on the Web offer *information*, but they don't offer *instruction*. With the ninth edition of *The Bedford Handbook*, students have reference content that has been class-tested by hundreds of thousands of students and instructors.

Acknowledgments

I am grateful for the expertise, enthusiasm, and classroom experience that so many individuals brought to the ninth edition.

Reviewers

Pamela Adelman, Averett University; Nancy Sosna Bohm, Lake Forest College; Deborah D. Borchers, Pueblo Community College; Susan H. Bussey, Georgia Gwinnett College; Marsha Cline, Central New Mexico Community College; Jessica Damian, Georgia Gwinnett College; Anne Dearing, Hudson Valley Community College; Ryan Diehl, Hutchinson Community College; Rebecca Renée Eades, Volunteer State Community College; Nancy Enright, Seton Hall University; Angela Erickson-Grussing, College of St. Benedict/St. John's University; Barbara Fister, Gustavus Adolphus College; Michael Frisoli, University of Maryland, University College; Stephanie Gai, College of the Redwoods; Maria Gladys Garcia, California State University, Long Beach; Jan Geyer, Hudson Valley Community College; Lowell Habel, Chapman University; Jenny Heil, Emory University; Angela Henning, William Jessup University; Anne Marie Hubbell, University of Maryland, University College; Lauren Ingraham, University of Tennessee at Chattanooga; John Jebb,

Preface for instructors **xiii**

University of Delaware; Tara King, Pierce College; John Kupersmith, University of California, Berkeley; Jessica Labbé, Greensboro College; Jeanne I. Lakatos, Western Connecticut University; Leslie R. Leach, College of the Redwoods; Naomi Leimsider, Hunter College/CUNY; Carl Lindgren, College of St. Benedict/ St. John's University; Chad Eric Littleton, University of Tennessee at Chattanooga; Diana Matthews, Santa Fe College; Jennifer McArdle, Western State Colorado University; Catherine Meeks, University of Tennessee at Chattanooga; Tagonei L. Mharapara, College of St. Benedict/St. John's University; Ruth Mirtz, University of Mississippi; Amanda E. Mita, Cornell University; Luis Nazario, Pueblo Community College; Julie Nichols, Northwest Florida State College; Erin Nunnally, Northern Virginia Community College; Timothy Parker, University of Tennessee at Chattanooga; Roberta Proctor, Palm Beach State College; Alex Quinlan, University of Tennessee at Chattanooga; Erin Radcliffe, Central New Mexico Community College; John Ribar, Palm Beach State College; Patrick Ryan, Western Connecticut State University; Alyssa Sepinwall, California State University, San Marcos; William Sheldon, Hutchinson Community College; Linda Darnell Stanley, Santa Fe College; Maxine Sturdivant, Wallace Community College; Laurel Topken, Western Nevada College; Tom Treffinger, Greenville Technical College; Cheli J. Turner, Greenville Technical College; Sandra Van Pelt, Belhaven University; Joseph P. Wofford III, Meredith College; Barbara Wurtzel, Springfield Technical Community College; Xuan Zheng, University of Washington

Editorial advisers

I am grateful to the following individuals, fellow teachers of writing, for helping me shape a new edition that responds to students' needs and reflects current pedagogy and practices.

Regina Dilgen, Palm Beach State College Africa Fine, Palm Beach State College

xiv Preface for instructors

Maria Garcia-Landry, Palm Beach State College Edward Glenn, Miami Dade College Mickey Hall, Volunteer State Community College Chad Hammett, Texas State University Traci Klass, Palm Beach State College Jeannine Morgan, St. Johns River State College Susan North, University of Tennessee at Chattanooga Jan Odom, Georgia Gwinnett College Sharon Prince, Wharton County Junior College Lisa Shaw, Miami Dade College Nancy Wilson, Texas State University Rita Wisdom, Tarrant County College, Northeast

Survey participants

More than 1,000 first-year college writers responded to a survey about making the transition from high school writing to college writing, revising drafts, understanding college assignments, and more. Their responses informed the ninth edition's emphasis on four habits necessary for college success: curiosity, engagement, responsibility, and reflection. The survey participants represent the following schools:

Austin Community College Brandeis University Brigham Young University Bristol Community College Carroll Community College Centennial College College of Marin Columbus State University Contra Costa College Contra Costa High School Elon University Florida State College at Jacksonville George Mason University Hudson Valley Community College Johns Hopkins University John Tyler Community College McKinley Technology High School Miami Dade College



Preface for instructors **xv**

Montgomery College, Rockville Oklahoma City University Palm Beach State College Pima Community College Rock Valley College Southern Utah University Syracuse High School University of Alabama University of Arizona University of California, San Diego University of California, Santa Barbara University of Central Missouri University of Central Oklahoma University of Mississippi University of New Mexico University of the District of Columbia Utah Valley University Wichita State University

Student reviewers and contributors

I would like to thank the following students who agreed to be interviewed by their instructors about their experiences with the previous edition of The Bedford Handbook: Randall Alexander, Pierce College; Elizabeth Campbell, University of Maryland, University College; Gloria Cavanaugh, College of the Redwoods; Thomas Craig, Chapman University; Zachary Drye, University of Tennessee at Chattanooga; Corlando Grant, Seton Hall University; Robert Hazelwood, Saint Johns River Community College; Victoria Hendricks, Hutchinson Community College; Irvin Hernandez, University of Tennessee at Chattanooga; Susana Ibañez, California State University, Long Beach; Christina Jeffries, Northwest Florida State College; Kanyanat Jongjaisu, Northern Virginia Community College, Alexandria; Eugenia Kincaid, Central New Mexico Community College; Lezlie Lee-French, California State University, San Marcos; Alexandra Lentz, College of Saint Benedict/Saint John's University; Caitlin Lingerfelt, William Jessup University; Kaitlyn Lounsbury, Hudson Valley Community College; Mary Katherine O'Donnell, Greensboro College; Jacquethia Robinson, Georgia Gwinnett College; Kelvin Sablan, Western Nevada College; Suzy Schenk, Belhaven

xvi Preface for instructors

University; Yang Song, Emory University; Veronica Swaim, Cornell University; Kristine Ward, Georgia Gwinnett College.

Including sample student work in each edition of the handbook makes the resource useful for you and your students. I would like to thank the following students who have let us adapt their papers as models: Ned Bishop, Sam Jacobs, Luisa Mirano, Michelle Nguyen, Anna Orlov, Emilia Sanchez, Matt Watson, and Ren Yoshida.

Bedford/St. Martin's

A comprehensive handbook is a collaborative writing project, and it is my pleasure to acknowledge and thank the enormously talented Bedford/St. Martin's editorial team, whose deep commitment to students informs each new feature of The Bedford Handbook. Joan Feinberg, president of Macmillan Higher Education and Diana Hacker's first editor, offers her superb judgment on every aspect of this handbook. Denise Wydra, president of Bedford/St. Martin's, brings her editorial eye and visionary thinking to the ninth edition, inspiring the handbook's exciting new integrated media format.

Michelle Clark, executive editor, is the editor every author dreams of having-a treasured friend and colleague and an endless source of creativity and clarity. Michelle combines wisdom with patience, imagination with practicality, and hard work with good cheer. Barbara Flanagan, senior editor, who has worked on Diana Hacker's handbooks for more than 25 years, brings insistence on precision and clarity as well as unrivaled expertise in documentation. Mara Weible, senior editor, brings to the ninth edition her teacher's sensibility and editor's unerring eye. Thanks to Kylie Paul, associate editor, for expertly managing the review process, developing student papers, assisting with the survey of more than 1,000 students, and coordinating details related to both our Web and print projects. And many thanks to the media team-Harriet Wald, Rebecca Merrill, Sarah Ferguson,



Preface for instructors **xvii**

Kimberly Hampton, and Allison Hart-who led the development effort behind the integrated media components and the x-Book

The passionate commitment to The Bedford Handbook of many Bedford colleagues-Karen Henry, Leasa Burton, Scott Berzon, Nick Carbone, Jimmy Fleming, Jane Helms, and Karen Soeltz-ensures that the ninth edition remains the most innovative and practical comprehensive handbook on the market. Many thanks to Rosemary Jaffe, senior production editor, who keeps us on schedule and gracefully turns a manuscript into a handbook and who, with this edition, produced both the print pages and the e-Pages. And thanks to Linda McLatchie, copyeditor, for her thoroughness and attention to detail; to Claire Seng-Niemoeller, text designer, who crafted a lighter, more open, and more accessible ninth edition of the book; and to Donna Dennison, art director, who has given the book a strikingly beautiful cover.

Last, but never least, I offer thanks to my own students who, over many years, have shaped my teaching and helped me understand their challenges in becoming college writers. Thanks to my friends and colleagues Suzanne Lane, Maxine Rodburg, Laura Saltz, and Kerry Walk for sustaining conversations about the teaching of writing. And thanks to my family: to Joshua Alper, an attentive reader of life and literature, for his steadfastness across the drafts; to my parents, Walter and Louise Sommers, and my aunt Elsie Adler, who encouraged me to write and set me forth on a career of writing and teaching; to my extended family, Ron and Charles Mary, Sam and Kate, and Alexander, for their good humor and good cheer; and to Rachel and Curran, Alexandra and Brian, witty and wise beyond measure, always generous with their instruction and inspiration in all things that matter.

Nancy Sommers




For Students: How to Use The Bedford Handbook

Your handbook will help you answer most of the questions you are likely to have as you plan, draft, and revise a piece of writing:

How do I choose and narrow a topic?How can I consider different audiences when I'm drafting?How do I know when to begin a new paragraph?Where should I use a comma if I'm listing things in a sentence?How can I gite online wideos in my works gited list?

How can I cite online videos in my works cited list? How can I write a reflective essay?

Lucky for you, your handbook consists of Integrated Media: print pages and e-Pages.



YOUR HANDBOOK: BEDFORD INTEGRATED MEDIA

The print pages offer you advice, give you the rules to follow, and show you examples. The online e-Pages allow you to practice skills and apply the handbook's lessons to your own writing. The two work together — as a system. Visit hackerhandbooks .com/bedhandbook for short videos on how to use the system to help you be a confident college writer and for tutorials on how to use the print book's reference aids.





Contents

Constinuidate additional Integrated Media resources available at hackerhandbooks .com/bedhandbook

PREFACE FOR INSTRUCTORS V FOR STUDENTS: HOW TO USE THE BEDFORD HANDBOOK xviii INTRODUCTION: BECOMING A COLLEGE WRITER 1

The Writing Process PART I 9

Becoming a college writer: Choose topics you care about 10

1 Exploring, planning, and drafting 11

- **a** Assessing the writing situation **11**
- **b** Exploring your subject 24
- c Drafting and revising a working thesis 29
- **d** Drafting a plan **36**
- e Drafting an introduction 39
- f Drafting the body 42
- g Drafting a conclusion 46
- h Managing your files 48

2 Revising, editing, and reflecting 49

Becoming a college writer: Form a community of readers around you 50

- a Revising with comments 51
- **b** Approaching global revision in cycles 57
- c Revising and editing sentences; proofreading a final draft 65
- d Sample student writing: Literacy narrative 69 Writing guide: Literacy narrative 78
- e Preparing a portfolio; reflecting on your writing 77 Writing guide: Reflective letter 84

Building effective paragraphs 87 3

- a Focusing on a main point 87
- **b** Developing the main point **90**
- c Choosing a suitable pattern of organization 91
- **d** Making paragraphs coherent **99**
- e Adjusting paragraph length 105

хх Contents

PART II Academic Reading and Writing 107

Becoming a college writer: Engage with the texts you read 108

4 Reading and writing critically 109 C

- a Reading actively 109
- **b** Outlining a text to identify main ideas **115**
- c Summarizing to deepen your understanding 118
- **d** Analyzing to demonstrate your critical reading **119** Writing guide: Analytical essay 122
- e Sample student writing: Analysis of an article 124

5 Reading and writing about images and multimodal texts 127 😫

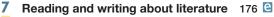
- a Reading actively 128
- **b** Outlining to identify main ideas 132
- **c** Summarizing to deepen your understanding **133**
- **d** Analyzing to demonstrate your critical reading **135**
- e Sample student writing: Analysis of an advertisement 137

6 Reading and writing arguments 141

Becoming a college writer: Consider counterarguments 142

- **a** Distinguishing between reasonable and fallacious argumentative tactics 143
- **b** Distinguishing between legitimate and unfair emotional appeals 150
- **c** Judging how fairly a writer handles opposing views 153
- **d** Identifying your purpose and context **156**
- e Viewing your audience as a panel of jurors 157
- f Establishing credibility and stating your position 159
- **g** Backing up your thesis with persuasive lines of argument 160
- h Supporting your claims with specific evidence 161
- i Anticipating objections; countering opposing arguments 164
- j Building common ground 166
- k Sample student writing: Argument 167 Writing guide: Argument essay 174

Contents **xxi**



- a Reading actively 176
- **b** Forming an interpretation **177**
- c Drafting a working thesis 181
- d Using evidence from the text; avoiding plot summary 184
- e Observing the conventions of literature papers 186
- f Integrating quotations from the text 187
- g Documenting secondary sources and avoiding plagiarism 192
- h Sample student writing: Literary analysis 195

PART III Clear Sentences 199

8 Prefer active verbs. 200 C

- a Active versus passive verbs 201
- **b** Active versus *be* verbs **202**
- c Subject that names the actor 203

9 Balance parallel ideas. 204 🖻 🗹

- a Parallel ideas in a series 205
- **b** Parallel ideas presented as pairs **206**
- **c** Repetition of function words **208**

10 Add needed words. 209 🖻

- a In compound structures 210
- **b** that **211**
- c In comparisons 211
- **d** *a*, *an*, and *the* **213**

11 Untangle mixed constructions. 214 C

- a Mixed grammar 214
- **b** Illogical connections **216**
- c is when, is where, and reason... is because 217

12 Repair misplaced and dangling modifiers. 218 🖻

- a Limiting modifiers 218
- b Misplaced phrases and clauses 219
- c Awkwardly placed modifiers 220

xxii Contents

- d Split infinitives 221
- e Dangling modifiers 222

13 Eliminate distracting shifts. 226 € ✓

- a Point of view (person, number) 226
- **b** Verb tense **228**
- c Verb mood, voice 229
- d Indirect to direct questions or quotations 230

14 Emphasize key ideas. 232 🕒

- a Coordination and subordination 233
- **b** Choppy sentences **235**
- **c** Ineffective or excessive coordination **239**
- **d** Ineffective subordination **241**
- e Excessive subordination 242
- f Other techniques 243

15 Provide some variety. 245

- a Sentence openings 246
- **b** Sentence structures **247**
- c Inverted order 247
- **d** Ouestion or quotation **248**

PART IV Word Choice 251

16 Tighten wordy sentences. 252 C

- a Redundancies 252
- **b** Unnecessary repetition 252
- c Empty or inflated phrases 253
- **d** Simplifying the structure **254**
- e Reducing clauses to phrases, phrases to single words 255

17 Choose appropriate language. 257 € ✓

- a Jargon 257
- b Pretentious language, euphemisms, "doublespeak" 258
- c Obsolete and invented words 261
- d Slang, regional expressions, nonstandard English 261
- e Levels of formality 263

Contents **xxiii**

- f Sexist language 264
- g Offensive language 268

18 Find the exact words. 269 C

- a Connotations 269
- **b** Specific, concrete nouns **270**
- c Misused words 271
- d Standard idioms 272
- e Clichés 273
- f Figures of speech 275

PART V Grammatical Sentences 277

19 Repair sentence fragments. 278

- a Subordinate clauses 280
- **b** Phrases 282
- **c** Other fragmented word groups 283
- **d** Acceptable fragments 284
- 20 Revise run-on sentences. 286 C
 - **a** Revision with coordinating conjunction **289**
 - **b** Revision with semicolon, colon, or dash **290**
 - **c** Revision by separating sentences 291
 - **d** Revision by restructuring **292**

21 Make subjects and verbs agree. 295 C

- **a** Standard subject-verb combinations 295
- **b** Words between subject and verb 295
- c Subjects joined with and 298
- **d** Subjects joined with *or*, *nor*, *either*...*or*, or neither ... nor 299
- **e** Indefinite pronouns 300
- f Collective nouns 301
- **g** Subject following verb **302**
- **h** Subject, not subject complement 303
- i i who, which, and that 304
- j Words with plural form, singular meaning 305
- **k** Titles of works, company names, words mentioned as words, gerund phrases 305

xxiv Contents

22	a b c	ake pronouns and antecedents agree. 307 € ✓ Singular with singular, plural with plural (indefinite pronouns, generic nouns) 308 Collective nouns 310 Antecedents joined with <i>and</i> 310 Antecedents joined with <i>or</i> , <i>nor</i> , <i>eitheror</i> , or <i>neithernor</i> 312
23	a b c d	 ake pronoun references clear. 313 € ✓ Ambiguous or remote reference 314 Broad reference of <i>this, that, which,</i> and <i>it</i> 314 Implied antecedents 315 Indefinite use of <i>they, it,</i> and <i>you</i> 316 <i>who</i> for persons, <i>which</i> or <i>that</i> for things 317
24	la a b c d	stinguish between pronouns such asand me.319 🖻Subjective case for subjects and subjectcomplements320Objective case for objects320Appositives321Pronoun following than or as322we or us before a noun322Subjects and objects of infinitives323Pronoun modifying a gerund323
25	a b	stinguish between who and whom. 326In subordinate clauses326In questions328As subjects or objects of infinitives328
26	a b c	Adjectives and adverbs with care. 330 Adjectives to modify nouns 330 Adverbs to modify verbs, adjectives, and other adverbs 332 good and well, bad and badly 333 Comparatives and superlatives 334 Double negatives 336

Contents **XXV**

Choose appropriate verb forms, tenses, and moods in Standard English. 338 ⊆ ☑

- a Irregular verbs 338
- b lie and lay 342
- **c** -*s* (or -*es*) endings **344**
- d -ed endings 346
- e Omitted verbs 348
- f Verb tense 349
- g Subjunctive mood 354

PART VI Multilingual Writers and ESL Challenges 357

28 Verbs 358 🖻 🗹

- a Appropriate form and tense 359
- b Passive voice 362
- c Base form after a modal 365
- d Negative verb forms 368
- e Verbs in conditional sentences 369
- f Verbs followed by gerunds or infinitives 372

29 Articles 375 🖸 🗹

- a Articles and other noun markers 375
- **b** When to use *the* **377**
- c When to use *a* or *an* 381
- d When not to use *a* or *an* 381
- e No articles with general nouns 383
- f Articles with proper nouns 384

30 Sentence structure 386 🖾 🗹

- a Linking verb between a subject and its complement 387
- **b** A subject in every sentence 387
- c Repeated nouns or pronouns with the same grammatical function 388
- d Repeated objects, adverbs in adjective clauses 389
- e Mixed constructions with *although* or *because* 391

xxvi Contents

- f Placement of adverbs 392
- g Present participles and past participles 393
- h Order of cumulative adjectives 394

31 Prepositions and idiomatic expressions 396 C

- a Prepositions showing time and place 396
- **b** Noun (including *-ing* form) after a preposition **397**
- c Common adjective + preposition combinations 398
- d Common verb + preposition combinations 399

PART VII Punctuation 401

32 The comma 402 **⊆** ✓

- a Independent clauses joined with and, but, etc. 402
- **b** Introductory clauses or phrases 403
- c Items in a series 405
- d Coordinate adjectives 406
- e Nonrestrictive elements 408
- f Transitions, parenthetical expressions, absolute phrases, contrasts 412
- g Direct address, yes and no, interrogative tags, interjections 414
- h he said etc. 414
- i Dates, addresses, titles, numbers 415

33 Unnecessary commas 417 🖸

- Between two words, phrases, or subordinate clauses 417
- **b** Between a verb and its subject or object **417**
- c Before the first or after the last item in a series 418
- d Between cumulative adjectives, an adjective and a noun, or an adverb and an adjective 418
- e Before and after restrictive or mildly parenthetical elements **419**
- f Before essential concluding adverbial elements 419
- **g** After a phrase beginning an inverted sentence **420**
- h Other misuses 420

Contents **xxvii**

34 The semicolon 422 🕒

- a Independent clauses not joined with a coordinating conjunction 423
- Independent clauses linked with a transitional expression 423
- c Series containing internal punctuation 424
- d Misuses 425

35 The colon 427

- a Before a list, an appositive, a quotation, or a summary 427
- **b** Conventional uses **428**
- c Misuses 428

36 The apostrophe 429 🖸 🗹

- a Possessive nouns 429
- **b** Possessive indefinite pronouns **431**
- c Contractions 431
- d Not for plural numbers, letters, abbreviations, words as words 431
- e Misuses 432

37 Quotation marks 434

- a Direct quotations 434
- $b \quad {\rm Quotation \ within \ a \ quotation} \quad {\bf 436}$
- c Titles of works 436
- d Words as words 437
- e With other punctuation marks 437
- f Misuses 440

38 End punctuation 442

- a The period 442
- **b** The question mark **443**
- c The exclamation point 443

39 Other punctuation marks 444

- **a** Dash 444
- **b** Parentheses 445



xxviii Contents

- c Brackets 446
- d Ellipsis mark 447
- e Slash 447

PART VIII Mechanics 449

40 Abbreviations 450

- a Titles with proper names 450
- **b** Familiar abbreviations **450**
- c Conventional abbreviations 451
- d Units of measurement 451
- e Latin abbreviations 452
- f Plural of abbreviations 452
- a Misuses 453

41 Numbers 454 🕒

- a Spelling out 454
- **b** Using numerals 455

42 Italics 456 G

- a Titles of works 456
- b Names of spacecraft, aircraft, and ships 457
- c Foreign words 457
- **d** Words as words, letters as letters, and numbers as numbers 458

43 Spelling 459

- a Spelling rules 459
- **b** The dictionary **461**
- c Words that sound alike 465
- d Commonly misspelled words 466

44 The hyphen 468 **G**

- a Compound words 468
- **b** Hyphenated adjectives **469**
- c Fractions and compound numbers 469
- **d** With certain prefixes and suffixes **470**

Contents **xxix**

- e To avoid ambiguity or to separate awkward double or triple letters 470
- f Word division 470

45 Capitalization 472 € ✓

- a Proper versus common nouns 472
- **b** Titles with proper names **473**
- c Titles and subtitles of works 474
- d First word of a sentence 474
- e First word of a quoted sentence 475
- f First word after a colon 475

PART IX Grammar Basics 477

46 Parts of speech 478 🖻 🗹

- a Nouns 478
- b Pronouns 479
- **c** Verbs **482**
- d Adjectives 484
- e Adverbs 485
- f Prepositions 487
- g Conjunctions 488
- h Interjections 489

47 Sentence patterns 490 C

- a Subjects 490
- b Verbs, objects, and complements 493
- c Pattern variations 497

48 Subordinate word groups 499

- a Prepositional phrases 499
- **b** Verbal phrases 501
- c Appositive phrases 505
- $d \ \ \, \text{Absolute phrases} \quad 505$
- e Subordinate clauses 505

49 Sentence types 509 C

- a Sentence structures 510
- **b** Sentence purposes **512**

ххх Contents

PART X Researched Writing 513

Becoming a college writer: Join a research conversation 514

50 Thinking like a researcher; gathering sources 515

- **a** Managing the project **515**
- **b** Posing questions worth exploring **516**
- **c** Mapping out a search strategy **521**
- **d** Searching efficiently; mastering a few shortcuts to finding good sources 523
- e Conducting field research, if appropriate 528

51 Managing information; taking notes responsibly 530 C

- **a** Maintaining a working bibliography **530**
- **b** Keeping track of source materials **531**
- c Avoiding unintentional plagiarism 531

52 Evaluating sources 538

- **a** Determining how sources might contribute to your writing 538
- **b** Selecting sources worth your time and attention 540
- **c** Selecting appropriate versions of online sources 544
- **d** Reading with an open mind and a critical eye 546
- e Assessing Web sources with care 548
- f Constructing an annotated bibliography 553 Writing guide: Annotated bibliography 554

WRITING MLA PAPERS 556

53 Supporting a thesis 557

- a Forming a working thesis 557
- **b** Organizing ideas with a rough outline 558
- **c** Using sources to inform and support your argument 559
- d Drafting an introduction for your thesis 561
- e Drafting the paper in an appropriate voice 562

54 Citing sources; avoiding plagiarism 563

a Understanding how the MLA system works 564

Contents **xxxi**

- **b** Avoiding plagiarism when quoting, summarizing, and paraphrasing sources **565**
- Becoming a college writer: Provide context for sources 569

55 Integrating sources 570 C

- a Using quotations appropriately 570
- **b** Using signal phrases to integrate sources **573**
- c Synthesizing sources 578

56 MLA documentation style 582 C

- a MLA in-text citations 583
- **b** MLA list of works cited **596**
- c MLA information notes (optional) 651

57 MLA manuscript format; sample research paper 652 C

- a MLA manuscript format 652
- **b** Sample MLA research paper 655

WRITING APA PAPERS 662

58 Supporting a thesis 663 🕒

- a Forming a working thesis 663
- **b** Organizing your ideas 664
- c Using sources to inform and support your argument 664

59 Citing sources; avoiding plagiarism 666 🖻

- a Using the APA system for citing sources 667
- **b** Avoiding plagiarism **668**

60 Integrating sources 671 G

- a Using quotations appropriately 671
- **b** Using signal phrases to integrate sources 674
- c Synthesizing sources 678

61 APA documentation style 680 C

- a APA in-text citations 681
- **b** APA list of references **688**

62 APA manuscript format; sample research paper 723 🕒

- a APA manuscript format 723
- **b** Sample APA research paper **728**

xxxii Contents

WRITING CHICAGO PAPERS 739

63 Chicago papers 739

- a Supporting a thesis 740
- b Citing sources; avoiding plagiarism 743
- c Integrating sources 747
- **d** Chicago documentation style **753**
- e Chicago manuscript format 779
- f Sample Chicago research paper 782

PART XI Writing in the Disciplines 789

64 Learning to write in a discipline 790

- **a** Finding commonalities across disciplines 790
- **b** Recognizing the questions that writers in a discipline ask 791
- **c** Understanding the kinds of evidence that writers in a discipline use 793
- **d** Becoming familiar with a discipline's language conventions 795
- e Using a discipline's preferred citation style 795

65 Approaching writing assignments in the disciplines 797 🖻

- a Writing in psychology 797
- **b** Writing in business 799
- **c** Writing in biology 801
- d Writing in nursing 803

APPENDIX: A DOCUMENT DESIGN GALLERY 805 GLOSSARY OF USAGE 818 ANSWERS TO LETTERED EXERCISES 836 INDEX Index-1

www.ebook777.com Becoming a College Writer

Introduction: A letter from the author

"To become a college writer, practice, practice, practice. Just start writing. You will learn from the mistakes you make."

- Maxime Duijist, student, University of the District of Columbia

"Don't be afraid to write about something new, something you don't understand." — Amy Fortuna, student, Brigham Young University

Dear Students:

Welcome to *The Bedford Handbook*—your handbook. Think of it as your guide to writing in college and beyond. Writing well helps you succeed in college courses and prepares you for the world of work. Becoming a confident writer, though, doesn't happen—for anyone in a single course or semester. The students who are quoted throughout the handbook, your peers, are learning that it happens over time, in steps and in stages. You'll find that your confidence as a writer grows as you embrace new expectations—and as you "practice, practice, practice" being a college writer.

College offers many opportunities to write and to learn from the process of writing and revising. As you write, you will read and respond to what others have written, use evidence to support your ideas, and develop your ability to think carefully and creatively—no matter what discipline. In a sociology class, you might be asked to write a field report; in a nursing class, a case study; and in a literature class, a critical analysis. By writing in these disciplines, you contribute your ideas and join thinkers and writers who share interests, ideas, and ways of communicating with one another. *The Bedford Handbook* is designed

2 Becoming a college writer

to help you make the most of all your college writing experiences and to show you how to write successful college papers.

When college students are asked to reflect on why writing is important to them, many claim that writing helps them learn. One of my former students told me, "Once you write a paper, you begin to see so much more about the subject." Another student explained, "When you are not writing papers in a course, you take more of a tourist's view of a subject because you don't have to think in depth about any of the material." It is in the process of writing—of working in depth with your own thinking—that you find what's interesting in a subject and why you care about it. And it is through this process that you learn to figure out not just what you think, but *why* you think it.

Developing academic habits

Before developing the ninth edition of *The Bedford Handbook*, I wanted to figure out what the handbook needed and why it needed it. So I surveyed more than one thousand first-year students at thirty-five colleges and universities to learn more about the habits of effective college writers. I asked students how they planned, drafted, and revised their papers and what advice they would offer other writers to help them succeed. The students offered practical, doable advice that came to them through their own trial and error-advice such as "write drafts and ask people to give you feedback" and "the more you can take from a reading, the more you have to give as a writer." Their responses suggested that developing *curiosity*, engagement, responsibility, and reflection — in other words, good academic habits-makes good writers. These habits, often called habits of mind, develop over time, take practice and persistence, and require a willingness to learn from both successes and mistakes. This handbook will give you practice in developing these four key habits.



free ebooks ==> www.ebook777.com

Introduction: A letter from the author 3

Throughout The Bedford Handbook, you will see several "Becoming a college writer" pages, which offer insights and advice from the college writers surveyed.

Curiosity All good college writing starts with curiosity. What problems or issues intrigue you? What questions need to be explored? How could you solve a problem in a new way? Writing is much more interesting and rewarding when you explore questions you



don't have answers to. Think of college writing not as a process of putting down on paper what you already know but as a way of discovering answers to what you can't explain.

"Don't be afraid to ask questions. And make sure the questions you are asking are ones you and your readers care about." - Dario Foroutan, student, University of Arizona

BECOMING & CURIOUS WRITER

- Go beyond yes/no questions when deciding what to write about. You may start with a question such as Do SAT scores predict students' academic success? But you'll be able to dig a little deeper into your subject if you focus on a particular group of students-multilingual students, for instance-and ask how or why SAT scores predict academic success for this group.
- When you encounter perspectives that are different from yours, be open-minded. Ask classmates how they came to different interpretations about a reading or an idea or why they reached a different conclusion from looking at the same data.
- · Read each assignment carefully, and note any questions you have. What is the purpose of the assignment? Is a specific genre expected? And who is the intended audience? Curious writers investigate the details of each assignment.



4 Becoming a college writer

Engagement Writing is a social activity that brings you into conversations with scholars, instructors, classmates, and peers. Reading actively allows you to engage with other writers. Participating in classroom or online discussions deepens your thinking and gives you opportunities to engage with your instructors and classmates. Seeking feedback from and reaching out to others on campus who might support your learning allows you to engage with a wider learning community. Effective college writers have learned that active approaches to learning work much better than passive ones.

"Find a purpose in your writing assignments. And try to write what you would sincerely be interested in reading."

- Nicole Zimmer, student, Bristol Community College

BECOMING AN ENGAGED WRITER

- Write multiple drafts to pursue a subject in stages and to make the process manageable. You don't need to know *exactly* what you want to say at the outset; you may begin thinking and writing in one direction and then change course as you think and read more about your topic. Along the way, as you draft and revise your work, reach out to readers who can help you shape your work in progress.
- Knock on doors and ask for help with your writing. Make a habit of visiting your instructor during office hours. Use college resources—librarians, tutors, writing center consultants, and advisers—to talk through ideas, test arguments, and clarify your thinking. Good college writers seek feedback and use resources.
- Consider joining a writing group or a study group. Working with a small community of classmates or other students makes learning a productive exchange of ideas (you give something—and then get something in return), reduces stress, and boosts motivation.





Introduction: A letter from the author 5

Responsibility Engaging with the ideas of other writers and thinkers requires responsibility-to represent their ideas accurately and honestly and to acknowledge their contributions to your work. By giving credit to your sources, you write with integrity, showing yourself as a responsible writer who should be taken seriously. And you show your readers the boundaries between your own ideas and those of your sources, acknowledging contributions to your thinking.

Being responsible also means being accountable to collaborators in team or group projects. Such projects often mirror real-world writing situations, and the practice you get working toward a common goal with peers is valuable.

"Use your sources reliably without warping the original meanings of the words."

- James Thermitus, student, Miami Dade College

BECOMING A RESPONSIBLE WRITER

- Understand the sources you use. Doing so will allow you to put your sources to work for you. In other words, you figure out what *you* want to say and then use sources to develop and support your ideas. Being responsible means avoiding patching together sources to let them speak for you.
- Use sources responsibly by developing key habits: Keep track of what you read or view, place quotation marks around words copied from sources, use your own words in paraphrases and summaries, maintain accurate records for all bibliographic information, and never copy and paste Web sources directly into drafts. Use the style (MLA, APA, Chicago) preferred in your discipline or by your instructor to cite sources.
- For group projects, attend all meetings, whether they • happen in person or online. Take notes and contribute ideas. When members of the group disagree about how to



free ebooks ==> www.ebook777.com

6 Becoming a college writer

proceed, try going back to the roots of the project: What is the purpose of the project? What genre are you producing? Who is your target audience? Collaborating on a project can bring stress, for sure, but it also fosters growth and responsibility.

Reflection Reflection involves questioning experiences to learn from them. Being reflective in a writing class often means stopping to think about your own writing habits or approaches to writing tasks. By examining your decisions, successes, and challenges, you'll be able to figure out what's working and what's not, evaluate your writing process, participate in your own learning, and transfer skills from one writing assignment to the next.

"Be passionate about learning to write. The more you learn about who you are as a writer, the easier it is to write successfully." - Lorda Laurent, student, Palm Beach State College

BECOMING & REFLECTIVE WRITER

- Track your writing development by keeping a journal or blog. Use your entries to ask questions about your habits and patterns as a writer and to build an awareness of yourself as a writer. For instance, how do you begin each assignment? Or how do you respond to feedback on your drafts? What types of comments help you revise?
- Take time to talk with your instructor after the first or • second assignment. Make notes about what you are learning and where you're struggling. Taking time to examine your habits and approaches can be a valuable learning experience.
- Keep a portfolio, whether or not you're assigned to do so. A portfolio is simply a collection of your work and often includes drafts as well as final pieces. Taking the time to review previous projects—and especially the comments





As you write: Practicing academic habits 7

you received on drafts or final copies-will provide direction for your next writing project and allow you to track your growth as a writer.

Best wishes for a successful year,

Nancy Sommers

As you write: Practicing academic habits

The e-Pages for The Bedford Handbook include writing prompts that will help you apply the handbook's advice to your own writing. References to the e-Pages occur throughout the book; they look like this:

hackerhandbooks.com/bedhandbook

C The writing process > As you write: Exploring a subject

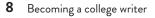
The following writing prompt, the only one that appears here in the print book, gives you an opportunity to practice academic habits-curiosity, engagement, responsibility, and reflection. Spend time viewing the image on page 8, a photograph by David Sacks. Since the photograph doesn't speak for itself, you need to examine it closely to discover possible interpretations. Start by listing the details you notice (see 1b).

Be curious What details do you notice? What intrigues you about the image? What does or does not make sense? Brainstorm questions about the photograph. Select the question that seems most promising and write a paragraph response. Use your paragraph to offer a possible interpretation of the photograph.

Be engaged Discuss your questions and interpretation with two classmates. How are their questions and interpretations



free ebooks ==> www.ebook777.com





Tororo School, Uganda

similar to or different from yours? As you listen to one another's interpretation of the photograph, ask questions and challenge classmates to explain their interpretations.

Be responsible Summarize the views and interpretations of your classmates. Ask them if you have stated their positions fairly.

Be reflective Reflect on the process. What did you learn from thinking about a photograph with several possible interpretations? What did you learn from listening to your classmates and engaging with their ideas? What was challenging about this exercise?

PART I

The Writing Process

- 1 Exploring, planning, and drafting 11
- Revising, editing, and reflecting 49
 Student writing: Literacy narrative
 Student writing: Reflective letter
- 3 Building effective paragraphs 87

www.ebook777.com Becoming a College Writer

curiosity engagement responsibility reflection

Choose topics you care about

"Make connections between yourself and what you are learning. Care about what you are learning, and care about how you are learning." — Shaye Heyman, student, University of New Mexico

College writing can seem intimidating, especially when you first try to grasp how expectations for college writing differ from those for high school writing. Something more and something different are being asked of you, but what?

One way to approach each college writing assignment, as Shaye Heyman suggests, is to make the effort to find personal connections with what you are learning. Writing about a topic you care about enables you to write with more authority, confidence, and success. Even when you're not free to choose the topic, you can choose the angle by thinking, "What's at stake here for me (or my family, my community, my school)?"

 Remember a time when something you said or wrote had power or really mattered. What do you think made your words so powerful? Why?

MORE

Choosing subjects, 1a Understanding an assignment, page 17 Exploring subjects, 1b



Assessing the writing situation

Writing is a process of figuring out what you think, not a matter of recording already developed thoughts. Since it's not possible to think about everything all at once, most experienced writers handle a piece of writing in stages. You will generally move from planning to drafting to revising, but as your ideas develop, you will find yourself circling back and returning to earlier stages.

Exploring, planning, and drafting

Before composing a first draft, spend some time generating ideas. Mull over your subject while listening to music, taking a walk, or driving to work; or jot down inspirations or explore your questions with a willing listener. Consider these questions: What do you find puzzling, striking, or interesting about your subject? What would you like to know more about? Be curious and open to new ideas and different points of view. Explore questions you don't have answers to.

1a Assess the writing situation.

Begin by taking a look at your writing situation. The key elements of a writing situation include the following:

- subject ٠
- sources of information
- purpose audience
- constraints (length, document design, reviewers, deadlines)
- genre



It is likely that you will make final decisions about all of these matters later in the writing process—after a first draft, for example—but you can save yourself time by thinking about as many of them as possible in advance. For a quick checklist, see the following chart.

Checklist for assessing the writing situation

Subject

- Has the subject (or a range of possible subjects) been assigned to you, or are you free to choose your own?
- What interests you about your subject? What questions would you like to explore?
- Why is your subject worth writing about? How might readers benefit?
- Do you need to narrow your subject (because of length restrictions, for instance)?

Purpose and audience

- Why are you writing: To inform readers? To persuade them? To call them to action? To offer an interpretation of a text?
- Who are your readers? How well informed are they about the subject? What do you want them to learn?
- How interested and attentive are your readers likely to be? Will they resist any of your ideas? What possible objections will you need to anticipate and counter?
- What is your relationship to your readers: Student to instructor? Citizen to citizen? Expert to novice? Employee to supervisor?

Genre

- What genre (type of writing) does your assignment require: A report? A proposal? An analysis of data? An essay?
- If the genre is not assigned, what genre is appropriate for your subject, purpose, and audience?



Assessing the writing situation

13

plan 1a 7.com

CHECKLIST FOR ASSESSING THE WRITING SITUATION (cont.)

- What are the expectations and conventions of your assigned genre? For instance, what type of evidence is typically used in the aenre?
- Does the genre require a specific design format or method of organization?
- Does the genre require or benefit from visuals, such as photos, drawings, or graphs?

Sources of information

- Where will your information come from: Reading? Research? Direct observation? Interviews? Questionnaires?
- What type of evidence suits your subject, purpose, audience, and genre?
- What documentation style is required: MLA? APA? Chicago?

Length and document design

- Do you have any length specifications? If not, what length seems appropriate, given your subject, purpose, audience, and genre?
- Is a particular document format required? If so, do you have guidelines to follow or examples to consult?
- How might visuals charts, graphs, tables help you convey information and support your purpose?

Reviewers and deadlines

- Who will be reviewing your draft: Your instructor? A writing center tutor? One or more classmates?
- What are your deadlines? How much time will you need to allow for the various stages of writing, including proofreading and printing or posting the final draft?
- Will you be sharing a draft electronically or in hard copy? If electronically, will your readers be able to handle your file's size and format?

(s ==> www.ebook777.com

Exploring, planning, and drafting

Academic English

^{plan}

What counts as good writing varies from culture to culture and even among groups within cultures. In some situations, you will need to become familiar with the writing styles—such as direct or indirect, personal or impersonal, plain or embellished—that are valued by the culture or discipline for which you are writing.

Subject

Frequently your subject will be given to you. In a psychology class, for example, you might be asked to explain Bruno Bettelheim's Freudian analysis of fairy tales. In a composition course, assignments often ask you to analyze texts and evaluate arguments. In the business world, you may be assigned to draft a marketing plan. When you are free to choose your own subject, let your own curiosity focus your choice. If you are studying television, radio, and the Internet in a communications course, for example, you might ask yourself which of these subjects interests you most. Perhaps you want to learn more about the role streaming video can play in activism and social change. Look through your readings and class notes to see if you can identify questions you'd like to explore further in an essay.

Make sure that you can reasonably investigate your subject in the space you have. If you are limited to a few pages, for example, you could not do justice to a broad subject such as "videos as agents of social change." You could, however, focus on one aspect of the subject—perhaps contradictory claims about the effectiveness of "narrowcasting," or creating video content for small, specific audiences.

If your interest in a subject stems from your personal experience, you will want to ask what it is about your experience that would interest your audience and why. For example, if you have volunteered at

MAKING THE MOST OF YOUR HANDBOOK

Effective research writers often start by asking a question.

 Posing questions for research: 50b

14

free e



Assessing the writing situation

, COM

15

1a

a homeless shelter, you might have spent some time talking to homeless children and learning about their needs. Perhaps you can use your experience to broaden your readers' understanding of the issues, to persuade an organization to fund an afterschool program for homeless children, or to propose changes in legislation.

Whether or not you choose your own subject, it's important to be aware of the expectations of each writing situation. The chart on page 17 suggests ways to interpret assignments.

Purpose

Your purpose, or reason for writing, will often be dictated by your writing situation. Perhaps you have been asked to draft a proposal requesting funding for a student organization, to report the results of a psychology experiment, or to write about the controversy surrounding genetically modified (GM) foods for the school newspaper. Even though your overall purpose may be fairly obvious in such situations, a closer look at the assignment can help you make some necessary decisions. How detailed should the proposal be? How technical does your psychology professor expect your report to be? Do you want to inform students about the GM food controversy or to change their attitudes toward it?

In many writing situations, part of your challenge will be discovering a purpose. Asking yourself why readers should care about what you are saying can help you decide what your purpose might be. Perhaps your subject is magnet schools—schools that draw students from different neighborhoods because of features such as advanced science classes or a concentration on the arts. If you have discussed magnet schools in class, a description of how these schools work probably will not interest you or your readers. But maybe you have discovered that your county's magnet schools are not promoting diversity as had been planned, and you want to call your readers to action.



Although no precise guidelines will lead you to a purpose, you can begin by asking, "Why am I writing?" and "What is my goal?" Identify which one or more of the following aims you hope to accomplish.

PURPOSES FOR WRITING

to inform	to evaluate
to persuade	to recommend
to entertain	to request
to call readers to action	to propose
to change attitudes	to provoke thought
to analyze	to express feelings
to argue	to summarize

Writers often misjudge their own purposes, summarizing when they should be analyzing, or expressing feelings about problems instead of proposing solutions. Before beginning any writing task, pause to ask, "Why am I communicating with my readers?" This question will lead you to another important question: "Just who are my readers?"

Audience

Audience analysis, a process in which you identify your readers and their expectations, can often lead you to an effective strategy for reaching your readers. A writer whose purpose was to persuade first-year college students to recycle began by making some observations about her audience (see p. 18).

Her analysis led the writer to appeal to her readers' competitive nature and gaming experience—she invited college students to think about recycling as achieving different levels in a video game. Her audience analysis also warned her against adopting a preachy tone that her readers might find offensive. Instead of lecturing, she decided to draw examples from her own experience with the "levels" of being green—recycling paper and plastic, carrying a refillable water bottle, biking to campus, buying



Assessing the writing situation

17

plan 1a 7.com

Understanding an assignment

Determining the purpose of an assignment

The wording of an assignment may suggest its purpose. You might be expected to do one or more of the following in a college writing assignment:

- summarize information from textbooks, lectures, or research (See 4c.)
- analyze ideas and concepts (See 4d.)
- take a position on a topic and defend it with evidence (See 6.)
- synthesize (combine ideas from) several sources and create an original argument (See 55c and 60.)

Understanding how to answer an assignment's question

Many assignments will ask you to answer a how or why question. You cannot answer such questions using only facts; instead, you will need to take a position. For example, the question "What are the survival rates for leukemia patients?" can be answered with facts. The question "Why are the survival rates for leukemia patients" in one state lower than those in a neighboring state?" must be answered with both facts and interpretation. If a list of questions appears in the assignment, be careful - instructors rarely expect you to answer all the questions in order. Look instead for topics or themes that will help you ask your own questions.

Recognizing implied questions

When you are asked to discuss, analyze, agree or disagree with, or consider a topic, your instructor will often expect you to answer a how or why question.

Discuss the effects of the No Child Left Behind Act on special education programs.

Consider the recent rise of attention deficit hyperactivity disorder diagnoses. How has the No Child

= Left Behind Act affected special education programs?

Why are diagnoses of

= attention deficit hyperactivity disorder rising?





Exploring, planning, and drafting

AUDIENCE ANALYSIS

1a

free e

18

Essay 1 audience analysis 09-16-13.docx - Microsoft Word		
FILE	HOME INSERT PAGE LAYOUT REFERENCES	
$-\Box X$	' ' 1 ' ' ' ' 2 ' ' ' ' 3 ' ' ' ' 4 ' '	
Audience: first-year college students Finally on their own, many for the first time		
Don't want to be lectured		
Busy, overwhelmed		
Looking for fast, easy, disposable products		
Often play video games to relieve stress		
Fa	amiliar with concept of achieving "levels" in a "game"	

used clothing, taking notes on a laptop, and so on. The result was an essay that reached its readers instead of alienating them.

In some writing situations, the audience will not be defined for you. But the choices you make as you write will tell readers who you think they are (novices or experts, for example) and will show respect for your readers' perspectives.

For help with audience analysis when composing e-mail messages, see the chart on page 20.

Academic audiences In college writing, considerations of audience can be more complex than they seem at first. Your instructors will read your essay, of course, but most instructors play multiple roles while reading. Their first and most obvious roles are as coach and evaluator; but they are also intelligent and objective readers, the kind of people who might reasonably be informed, entertained, or called to action by what you have to say and who want to learn from your insights and ideas.

Some instructors specify an audience, such as readers of a local newspaper, a hypothetical supervisor, or peers in a particular field. Other instructors expect you to imagine an audience



Assessing the writing situation

appropriate to your purpose, subject, and genre. Still others prefer that you write for a general audience of educated readers—non-specialists who can be expected to read with a critical eye.

Business audiences Writers in the business world often find themselves writing for multiple audiences. A letter to a client, for instance, might be distributed to sales representatives as well. Readers of a report might include people with and without technical expertise, or readers who want details and those who prefer a quick overview.

To satisfy the demands of multiple audiences, business writers have developed a variety of strategies: attaching cover letters to detailed reports, adding boldface headings, placing summaries in the margin, and using abstracts or executive summaries to highlight important points.

Public audiences Writers in communities often write to a specific audience—a legislative representative, readers of a local newspaper, fellow members of a social group. With public writing, it is more likely that you are familiar with the views your readers hold and the assumptions they make, so you may be better able to judge how to engage those readers. If you are writing to a group of other parents to share ideas for lowering school bus transportation costs, for instance, you may have a good sense of whether to lead with a logical analysis of other school-related fees or with a fiery criticism of key decision makers.

Genre

When writing for a college course, pay close attention to the genre, or type of writing, assigned. Each genre is a category of writing meant for a specific purpose and audience, with its own set of agreed-upon expectations and conventions for style, structure, and document design. Sometimes an assignment specifies the genre—an essay in a writing class, a lab report or research proposal in a biology class, a policy memo in a criminal justice class, or an executive summary in a business class. Sometimes

www.ebook777.com

^{plan}

, COM



free e

20

^{plan}

www.ebook777.com

Exploring, planning, and drafting

Considering audience when writing e-mail messages

In academic, business, and public contexts, you will want to show readers that you value their time. Here are some strategies for writing effective e-mails:

- Use a concise, meaningful subject line to help readers sort messages and set priorities.
- Put the most important part of your message at the beginning so that your reader sees it without scrolling.
- Write concisely; keep paragraphs short.
- For long, detailed messages, provide a summary at the beginning.
- Avoid writing in all capital letters or all lowercase letters.
- Proofread for typos and obvious errors that are likely to slow down readers.

You will also want to follow conventions of etiquette and avoid violating standards of academic integrity. Here are some strategies for writing responsible e-mails:

- E-mail messages can easily be forwarded to others and reproduced. Do not write anything that you would not want attributed to you.
- Do not forward another person's message without asking his or her permission.
- If you write an e-mail message that includes someone else's words – opinions, statistics, song lyrics, and so forth – let your reader know the source for that material and where any borrowed material begins and ends.
- Choose your words carefully because e-mail messages can easily be misread. Without your voice, facial gestures, or body language, a message can be misunderstood.
- Pay careful attention to tone; avoid writing anything that you wouldn't be comfortable saying directly to a reader.



Assessing the writing situation

the genre is yours to choose, and you need to decide if a particular genre—a poster presentation, an audio essay, a Web page, or a podcast, for example—will help you communicate your purpose and reach readers.

It is helpful to think of genre as an opportunity to enter a discipline and join a group of thinkers and writers who share interests, ideas, and ways of communicating with one another. For instance, if you are asked to write a lab report for a biology class or a case study for an education class, you have the opportunity to practice the methods used by scholars in these fields and to communicate with them. For the lab report, your purpose might be to present the results of an experiment; your experiment, and you would use scientific terms expected by your audience. For the case study, your purpose might be to analyze student-teacher interactions in a single classroom; your evidence might be data collected from interviews and observations. (For a discussion of genres in various disciplines, see 65.)

To understand the expectations of different genres—and the opportunities present in different genres—you can begin by asking some of the following questions.

UNDERSTANDING GENRE

If the genre has been assigned, the following questions will help you focus on its expectations.

- Do you have access to samples of writing in the genre that has been assigned?
- Who is the audience? What interests, ideas, and beliefs do typical readers of the genre share?
- What type of evidence is usually required in the genre?
- What specialized vocabulary do readers expect in the genre?
- What citation style do readers expect?
- Does the genre require a specific format or organization?

www.ebook777.com

^{plan}

7.com

Exploring, planning, and drafting

If you are free to choose the genre, the following questions will help you focus on its expectations.

www.ebook777.com

- What is your purpose for writing: To argue a position? To instruct? To present a process? To inspire? To propose?
- Who is your audience? What do you know about your readers or viewers?
- What method of presenting information would appeal to your audience: Reasoned paragraphs? Diagrams and pictures? Video? Slides?
- What are the advantages and disadvantages of the genre you have chosen, given your purpose, audience, and deadline?

Sources of information

(S ==>

free e

22

^{plan}

Where will your evidence—facts, details, and examples—come from? What kind of reading, observation, or research is necessary to meet the expectations of your assignment?

Reading Reading is an important way to deepen your understanding of a topic and expand your perspective. It will be your primary source of information for many college assignments. For example, if you are assigned to write a literature review for a psychology or biology class, you will need to read and evaluate the research that has been published about a particular topic. Or if you are assigned to write a case study for a nursing class, you will read and analyze detailed information about a client's health issues.

Read with an open mind to learn from the insights and research of others. Take notes on your thoughts, impressions, and questions. Your notes can be a way to enter a conversation with the authors of the texts you read. (See 4.) And always keep careful records of any sources you read and consult.

Observation Observation is an excellent means of collecting information about a wide range of subjects, such as gender relationships on a popular television program, the clichéd language of sports announcers, or a current exhibit at the local art museum. For such subjects, do not rely on your memory alone;



Assessing the writing situation

<u>.com</u>

23

^{plan}

your information will be fresher and more detailed if you actively collect it, with a notebook, laptop, or voice recorder.

Interviews and questionnaires Interviews and questionnaires can supply detailed and interesting information on many subjects. A nursing student interested in the care of terminally ill patients might interview hospice nurses; a criminal justice major might speak with a local judge about alternative sentencing for first offenders; a future teacher might conduct a survey on the use of whiteboard technology in local elementary schools.

It is a good idea to record interviews to preserve any vivid quotations that you might want to weave into your essay. Circulating questionnaires by e-mail or on a Web site will facilitate responses. Keep questions simple, and specify a deadline to ensure that you get a reasonable number of replies. (See also 50e.)

Length and document design

Writers seldom have complete control over length requirements. Journalists usually write within strict word limits set by their editors, businesspeople routinely aim for conciseness, and most college assignments specify an approximate length.

Your writing situation may also require a certain document design. Specific formats are used in business for letters, memos, and reports. In the academic world, you may need to learn precise disciplinary and genre conventions for lab reports, critiques, research papers, and so on. For most undergraduate essays, a standard format is acceptable. (See the appendix, pp. 805–17.)

In some writing situations, you will be free to create your own design, complete with headings, displayed lists, and perhaps visuals such as charts and graphs.

Reviewers and deadlines

In college classes, the use of reviewers is common. Some instructors play the role of reviewer for you; others may suggest that you visit your college's writing center. Still others schedule



peer review sessions in class or online. Such sessions give you a chance to hear what other students think about your draft in progress. (See 2a.)

Deadlines are a key element of any writing situation. They help you plan your time and map out what you can accomplish in that time. For complex writing projects, such as research papers, you'll need to plan your time carefully. By working backward from

MAKING THE MOST OF YOUR HANDBOOK

Peer review can benefit writers at any stage of the writing process.

Guidelines for peer reviewers: page 58

the final deadline, you can create a schedule of target dates for completing parts of the process. (See p. 517 for an example.)

EXERCISE 1–1 Narrow three of the following subjects into topics that would be manageable for an essay of two to five pages.

- 1. Treatments for mental illness
- 2. An experience with racism or sexism
- 3. Handheld electronic devices in the classroom
- 4. Images of women in video games
- 5. Mandatory drug testing in the workplace

EXERCISE 1-2 Suggest a purpose and an audience for three of the following subjects. *More practice:*

- 1. Genetic modification of cash crops
- 2. Government housing for military veterans
- 3. The future of print magazines
- 4. Working with special needs children
- 5. Hybrid cars

1b Explore your subject.

Experiment with one or more techniques for exploring your subject and discovering your purpose:

hackerhandbooks.com/bedhandbook

- C The writing process > Exercises: 1–3
- C The writing process > As you write: Exploring a subject





, com

25

plan 1Ь

Exploring the subject

- talking and listening
- reading and annotating • texts
- asking questions
- brainstorming (listing • ideas)
- clustering •
- freewriting
- keeping a journal
- blogging

Whatever technique you turn to, the goal is the same: to generate ideas that will lead you to a question, a problem, or a topic that you want to explore further.

Talking and listening

Because writing is a process of figuring out what you think about a subject, it is useful to try out your ideas on other people. Conversation can deepen and refine your ideas before you begin to write them down. By talking and listening to others, you can also discover what they find interesting, what they are curious about, and where they disagree with you. If you are writing an argument, you can try it out on listeners with other points of view.

Many writers begin a project by brainstorming ideas in a group, debating with friends, or chatting with an instructor. Others prefer to record themselves by talking through their thoughts. Some writers exchange ideas by sending e-mail or texts or by posting to blogs. You may be encouraged to share ideas with your classmates and instructor in an online workshop where you can begin to explore your thoughts before starting a draft.

Reading and annotating texts

Reading is an important way to deepen your understanding of a topic, learn from the insights and research of others, and expand your perspective. Books, articles, reports, and visuals such as photographs, cartoons, videos, and other Web content can be important sources to explore as you generate ideas. Annotating a text, written or visual, encourages you to read actively-to



highlight key concepts, to note contradictions in an argument, or to raise questions for further research and investigation. (See 4a for an annotated article and 5a for an annotated advertisement.)

Asking questions

When gathering material for a story, journalists routinely ask themselves Who? What? When? Where? Why? and How? In addition to helping journalists get started, these questions ensure that they will not overlook an important fact.

Whenever you are writing about ideas, events, or people, whether current or historical, asking questions is one way to get started. One student, whose topic was the negative reaction in 1915 to D. W. Griffith's silent film *The Birth of a Nation*, began exploring her topic with this set of questions:

- Who objected to the film?
- What were the objections?
- When were protests first voiced?
- Where were protests most strongly expressed?
- Why did protesters object to the film?
- How did protesters make their views known?

As often happens, the answers to these questions led to another question the writer wanted to explore. After she discovered that protesters objected to the film's racist portrayal of African Americans, she wondered whether their protests had changed attitudes. This question prompted an interesting topic for a paper: Did the

film's stereotypes lead to positive, if unintended, consequences?

In academic writing, scholars often generate ideas by posing questions related to a specific discipline. If you are writing in a particular

MAKING THE MOST OF YOUR HANDBOOK

Effective college writers begin by asking questions.

 Asking questions in academic disciplines: 64b



Exploring the subject

7.com

27

^{plan} 1Ь

discipline, try to find out which questions its scholars typically explore. Look for clues in assigned readings, assignments, and class discussions to understand how a discipline's questions help you understand its concerns. (See 64.)

Brainstorming

Brainstorming, or listing ideas, is a good way to figure out what you know and what questions you have. Here is a list one student writer jotted down for an essay about community service requirements for college students:

Volunteered in high school.

Teaching adults to read motivated me to study education. "The best way to find yourself is to lose yourself in the service of others."—Gandhi Volunteering helps students find interests and career paths. Is required volunteering a contradiction? Many students need to work to pay college tuition. Enough time to study, work, and volunteer? Can't students volunteer for their own reasons? What schools have community service requirements? What do students say about community service requirements?

The ideas and questions appear here in the order in which they first occurred to the writer. Later she rearranged them, grouped them under general categories, deleted some, and added others. These initial thoughts led the writer to questions that helped her narrow her topic. In other words, she treated her early list as a source of ideas and a springboard to new ideas, not as an outline.

Clustering

Clustering (sometimes called *mapping*) emphasizes relationships among ideas. To cluster ideas, write your subject in the center of

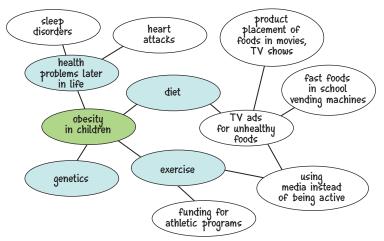


a sheet of paper, draw a circle around it, and surround the circle with related ideas connected to it with lines. Look for categories and connections among your ideas. The writer of the diagram below was exploring ideas for an essay on obesity in children.

Freewriting

In its purest form, freewriting is simply nonstop writing. You set aside ten minutes or so and write whatever comes to mind, without pausing to think about word choice, spelling, or even meaning. If you get stuck, you can write about being stuck, but you should keep your fingers moving. Freewriting lets you ask questions without feeling that you have to answer them. Sometimes a question that comes to mind at this stage will point you in an unexpected direction.

To explore ideas on a particular topic, consider using a technique known as *focused freewriting*. Again, you write quickly and



CLUSTER DIAGRAM



Drafting and revising a working thesis

,COM

29

^{plan}

freely, but this time you focus on a specific subject and pay attention to the connections among your ideas.

Keeping a journal

A journal is a collection of informal, exploratory, sometimes experimental writing. In a journal, often meant for your eyes only, you can take risks. You might freewrite, pose questions, comment on an interesting idea from one of your classes, or keep a list of questions that occur to you while reading. You might imagine a conversation between yourself and your readers or stage a debate to understand opposing positions. A journal can also serve as a sourcebook of ideas to draw on in future essays.

Blogging

Although a blog is a type of journal, it is a public writing space rather than a private one. In a blog, you might express opinions, make observations, recap events, play with language, or interpret an image. You can explore an idea for a paper by blogging about it in different ways or from different angles. One post might be your frustrated comments about the lack of parking for commuter students at your school. Maybe the next post shares a compelling statistic about the competition for parking spaces at campuses nationwide. Since most blogs have a commenting feature, you can create a conversation by inviting readers to give you feedback—ask questions, make counterarguments, or suggest other sources on a topic.

1c Draft and revise a working thesis statement.

For many types of writing, you will be able to assert your central idea in a sentence or two. Such a statement, which ordinarily appears in the opening paragraph of your finished essay, is called a *thesis*.

www.ebook777.com

Exploring, planning, and drafting

What makes an effective thesis statement?

(s ==)

plan 1c

A successful thesis statement is a central idea that requires supporting evidence; its scope is appropriate for the assigned length of the essay; and it is sharply and specifically focused. A thesis is a promise to readers. It is often one or more of the following:

- your answer to a question you have posed
- the resolution of a problem you have identified
- a statement that announces your position on a debatable topic

Drafting a working thesis

free e

30

As you explore your topic and identify questions to investigate, you will begin to see possible ways to focus your material. At this point, try to settle on a *tentative* central idea, or working thesis statement. The more complex your topic, the more your focus will change as your drafts evolve. Think of your working thesis as preliminary, open for consideration and revision, as you clarify your purpose and consider the expectations of your audience. As your ideas

MAKING THE MOST OF YOUR HANDBOOK

The thesis statement is central to many types of writing.

- Writing arguments: 6
- Writing about texts: 4, 6f
- Writing about images and multimodal texts: 5
- Writing research papers: 53 (MLA), 58 (APA), 63 (Chicago)
- ► Writing literature papers: 7c

develop, you'll need to revisit your working thesis to see if it represents the position you want to take or if it can be supported by the sources of evidence you have accumulated.

You'll find that the process of answering a question you have posed, resolving a problem you have identified, or taking a position on a debatable topic will focus your thinking and lead you to develop a working thesis. At the top of the next page, for example, are one student's efforts to pose a question and draft a working thesis for an essay in his ethics course.



Drafting and revising a working thesis

7.com

31

plan 1c

QUESTION

Should athletes who enhance their performance through biotechnology be banned from athletic competition?

WORKING THESIS

Athletes who boost their performance through biotechnology should be banned from athletic competition.

The working thesis offers a useful place to start writing—a way to limit the topic and focus a first draft—but it doesn't take into consideration the expectations of readers who will ask "Why?" and "So what?" The student has taken a position—athletes should be banned—but he hasn't answered *why* athletes should be banned if they boost their performance through biotechnology. To fully answer his own question, he might push his own thinking with the word *because*.

STRONGER THESIS

Athletes who boost their performance through biotechnology should be banned from competition *because*....

The *because* clause will allow the student to claim something specific in his thesis—for example, that biotechnology gives athletes an unfair advantage and disrupts the sense of fair play.

Here another student focuses a working thesis for a researched argument paper in her composition course by identifying a problem.

PROBLEM

Americans who earn average incomes cannot run effective national political campaigns.

WORKING THESIS

Congress should pass legislation that would make it possible for Americans who are not wealthy to be viable candidates in national political campaigns.

The student has roughed out language for solving the problem (by enacting federal legislation), which is a good starting point.



Readers, though, will want to know *why* legislation will resolve the problem and what specific legislation will address this problem. As the student researches and learns more about her topic and perhaps talks with a tutor or peer, she will be able to revise her working thesis and suggest a specific solution, such as federal restrictions on campaign spending.

Revising a working thesis

As you move to a clearer and more specific position you want to take, you'll start to see ways to revise your working thesis. You may find that the evidence you have collected supports a different thesis; you may find that your position has changed as you learned more about your topic. Revision is ongoing; as your ideas evolve, your working thesis will evolve, too. One effective way to revise a working thesis is to put it to the "So what?" test: Can you explain why readers will want to read an essay with this thesis? Can you respond when readers ask "So what?" or "Why does your thesis matter?" Such questions help you keep audience and purpose—and the expectations of your assignment—in mind as you revise.

Using a problem/strategy approach as you revise

Revising a working thesis is easier if you have a method or an approach. The following problem/strategy approach is an effective way to evaluate and revise a working thesis, especially if you tend to start out with thesis statements that are too factual, too broad, too narrow, too vague—or perhaps not even phrased as statements. (See "Unclear thesis" in 2a.)

A thesis should require proof or further development through facts and details; it cannot itself be a fact or a description.

hackerhandbooks.com/bedhandbook

C The writing process > As you write: Revising a thesis



Drafting and revising a working thesis



plan 1c

Putting your working thesis to the "So what?" test

Use the following questions to help you revise your working thesis.

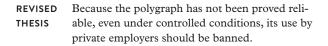
- Ask yourself why readers will want to read an essay with this thesis. How would you respond to a reader who hears your thesis and asks "So what?" or "Why does it matter?"
- Does your thesis answer a question, propose a solution to a problem, or take a position in a debate? Why will readers be interested in your answer, solution, or position?
- · Will any readers disagree with this thesis? If so, what might they say?
- Is the thesis too obvious? If you cannot come up with interpretations different from your own, you may need to revise your thesis.
- Does the thesis require an essay's worth of development? Or will you run out of points too guickly?
- Can you provide enough support for your thesis with the evidence available?

WORKING The first polygraph was developed by Dr. John A. THESIS Larson in 1921.

PROBLEM The thesis is too factual. A reader could not disagree with it or debate it; no further development of this idea is required.



STRATEGY *Enter a debate* by posing a question about your topic that has more than one possible answer. For example: Should the polygraph be used by private employers? Your thesis should be your answer to the question.



Exploring, planning, and drafting

(S ==

plan 1c

fr<u>a</u>r

34

A thesis should be an answer to a question, not a question itself.

WORKINGWould John F. Kennedy have continued to escalateTHESISthe war in Vietnam if he had lived?

PROBLEM The thesis is *a question*, not an answer to a question.

— **STRATEGY** *Take a position* on your topic by answering the question you have posed. Your thesis should be your answer to the question.

www.ebook777.com

REVISED Although John F. Kennedy sent the first American THESIS troops to Vietnam before he died, an analysis of his foreign policy suggests that he would not have escalated the war had he lived.

A thesis should be of sufficient scope for your assignment; it should not be too broad.

WORKINGMapping the human genome has many implicationsTHESISfor health and science.

PROBLEM The thesis is *too broad*. Even in a very long research paper, you would not be able to discuss all the implications of mapping the human genome.
 STRATEGY *Focus on a subtopic of your original topic*. Once you have chosen a subtopic, take a position in an ongoing debate and pose a question that has more than one answer. For example: Should people be tested for genetic diseases? Your thesis should be your answer to the question.

REVISEDAlthough scientists can now detect genetic**THESIS**predisposition for specific diseases, policymakers
should establish clear guidelines about whom to
test and under what circumstances.



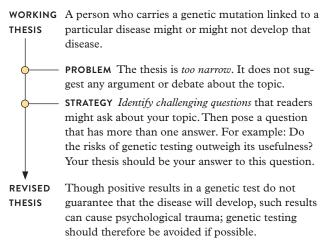
Drafting and revising a working thesis

.COM

35

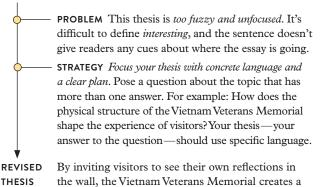
^{plan}

A thesis also should not be too narrow.



A thesis should be sharply focused, not too vague. Avoid fuzzy, hard-to-define words such as *interesting*, *good*, or *disgusting*.

WORKINGThe Vietnam Veterans Memorial is an interestingTHESISstructure.



www.ebook777.com

link between the present and the past.



Exploring, planning, and drafting

www.ebook777.com

EXERCISE 1–4 In each of the following pairs, which sentence might work well as a thesis for a short paper? What is the problem with the other one? Is it too factual? Too broad? Too vague? Use the problem/strategy approach from pages 33–35 to evaluate each thesis. *More practice:*

- 1. a. By networking with friends, a single parent can manage to strike a balance among work, school, a social life, and family.
 - b. Single parents face many challenges as they try to juggle all of their responsibilities.
- a. At the Special Olympics, athletes with disabilities show that, with hard work and support from others, they can accomplish anything – that they can indeed be winners.
 - b. Working with the Special Olympics program is rewarding.
- 3. a. History 201, taught by Professor Brown, is offered at 10:00 a.m. on Tuesdays and Thursdays.
 - Whoever said that history is nothing but polishing tombstones must have missed History 201, because in Professor Brown's class history is vibrantly alive.
- a. So far, research suggests that zero-emissions vehicles are not a sensible solution to the problem of steadily increasing air pollution.
 - b. Because air pollution is of serious concern to many people today, several US government agencies have implemented plans to begin solving the problem.
- 5. a. Anorexia nervosa is a dangerous and sometimes deadly eating disorder occurring mainly in young, upper-middle-class teens.
 - b. The eating disorder anorexia nervosa is rarely cured by one treatment alone; only by combining drug therapy with psychotherapy and family therapy can the client begin the long journey to wellness.

1d Draft a plan.

Many writers draft a plan as part of the early process of drafting a paper. Listing and organizing supporting ideas can help a writer

hackerhandbooks.com/bedhandbook



Drafting a plan

7.com

37

plan **1d**

figure out how to flesh out the thesis. Creating outlines, whether informal or formal, can help you make sure your writing is focused and logical and can help you identify any gaps in your support.

When to use an informal outline

You might want to sketch an informal outline to see how you will support your thesis and to figure out a tentative structure for your ideas. Informal outlines can take many forms. Perhaps the most common is simply the thesis followed by a list of major ideas.

Working thesis: Television advertising should be regulated to help prevent childhood obesity.

- Children watch more television than ever.
- Snacks marketed to children are often unhealthy and fattening.
- · Childhood obesity can cause sleep disorders and other health problems.
- Addressing these health problems costs taxpayers billions of dollars.
- Therefore, these ads are actually costing the public money.
- If advertising is free speech, do we have the right to regulate it?
- We regulate alcohol and cigarette ads on television, so why not advertisements for soda and junk food?

If you began by jotting down a list of ideas (see p. 27), you can turn the list into a rough outline by crossing out some ideas, adding others, and putting the ideas in a logical order.

When to use a formal outline

Early in the writing process, rough outlines have certain advantages: They can be produced quickly, they are obviously tentative, and they can be revised easily. However, a formal outline may be useful later in the writing process, after you have written a rough draft, especially if your topic is complex. It can help you



see whether the parts of your essay work together and whether your essay's structure is logical.

The following formal outline brought order to the research paper in 57b, on Internet surveillance in the workplace. The student's thesis statement is an important part of the outline. Everything else in the outline supports it, either directly or indirectly.

Thesis: Although companies often have legitimate concerns that lead them to monitor employees' Internet usage—from expensive security breaches to reduced productivity—the benefits of electronic surveillance are outweighed by its costs to employees' privacy and autonomy.

- I. Although employers have always monitored employees, electronic surveillance is more efficient than other methods.
 - A. Employers can gather data in large quantities.
 - B. Electronic surveillance can be continuous.
 - C. Electronic surveillance can be conducted secretly, with keystroke logging programs.
- Some experts argue that employers have legitimate reasons to monitor employees' Internet usage.
 - A. Unmonitored employees could accidentally breach security.
 - B. Companies are legally accountable for the online actions of employees.
- III. Despite valid concerns, employers should value employee morale and autonomy and avoid creating an atmosphere of distrust.
 - A. Setting the boundaries for employee autonomy is difficult in the wired workplace.
 - 1. Using the Internet is the most popular way of wasting time at work.
 - 2. Employers can't easily determine if employees are working or surfing the Web.
 - B. Surveillance can create resentment among employees.
 - 1. Web surfing can relieve stress, and restricting it can generate tension between managers and workers.
 - 2. Enforcing Internet usage can seem arbitrary.



Drafting an introduction

- Surveillance may not increase employee productivity, and trust IV. may benefit productivity.
 - A. A company shouldn't care how many hours salaried employees work as long as they get the job done.
 - B. Casual Internet use can actually benefit companies.
 - 1. The Internet may spark business ideas.
 - 2. The Internet may suggest ideas about how to operate more efficiently.
- V. Employees' rights to privacy are not well defined by the law.
 - A. Few federal guidelines on electronic surveillance exist.
 - B. Employers and employees are negotiating the boundaries without legal guidance.
 - C. As technological capabilities increase, the need to define boundaries will also increase.

Planning with headings

When drafting a research paper or a business document, consider using headings to guide your planning and to help your readers follow the organization of your final draft. While drafting, you can insert your working thesis, experiment with possible headings, and type chunks of text beneath each heading. You may need to try grouping your ideas in a few different ways to suit your purpose and audience.

MAKING THE MOST OF YOUR HANDBOOK

<u>.com</u>

39

plan 1e

Headings can help writers plan and readers understand a document.

- Using parallel form for headings: 9a
- Papers organized with headings: 62b, 63f

1e Draft an introduction.

Some writers, but not all, begin a paper by drafting the introduction, which introduces the writer's central idea. If you find it difficult to introduce a paper that you have not yet written, try drafting the body first and saving the introduction for later.

hackerhandbooks.com/bedhandbook

C The writing process > As you write: Revising an introduction



Your introduction will usually be a paragraph of 50 to 150 words (in a longer paper, it may be more than one paragraph). Perhaps the most common strategy is to open with a few sentences that engage readers and establish your purpose for writing, your central idea. The statement of your central idea is called a *thesis*. (See also 1c.) In the following introduction, the thesis is highlighted.

As the United States industrialized in the nineteenth century, using immigrant labor, social concerns took a backseat to the task of building a prosperous nation. The government did not regulate industries and did not provide an effective safety net for the poor or for those who became sick or injured on the job. Immigrants and the poor did have a few advocates, however. Settlement houses such as Hull-House in Chicago provided information, services, and a place for reform-minded individuals to gather and work to improve the conditions of the urban poor. Alice Hamilton was one of these reformers. Her work at Hull-House spanned twenty-two years and later expanded throughout the nation. Hamilton's efforts helped to improve the lives of immigrants and drew attention and respect to the problems and people that until then had been ignored.

- Laurie McDonough, student

Each sentence leading to your thesis should hook readers by drawing them into the world of the essay and showing them why your essay is worth reading. The chart on page 41 provides strategies for drafting an introduction.

Whether you are writing for a scholarly audience, a professional audience, a public audience, or a general audience, you cannot assume your readers' interest in the topic. The hook should spark readers' curiosity and offer them a reason to continue.

Although the thesis frequently appears at the end of the introduction, it can just as easily appear at the beginning. Much work-related writing commonly begins with the thesis.



Drafting an introduction



plan 1e

Strategies for drafting an introduction

The following strategies can provide a hook for your reader, whether you are composing a traditional essay or a multimodal work such as a slide show presentation or a video.

Offer a startling statistic or an unusual fact Ask a question Introduce a quotation or a bit of dialogue Provide historical background Define a term or concept Propose a problem, contradiction, or dilemma Use a vivid example or image Develop an analogy Relate an anecdote

Flextime scheduling, which has proved its effectiveness at the Library of Congress, should be introduced on a trial basis at the main branch of the Montgomery County Public Library. By offering its employees flexible work hours, the library can boost employee morale and cut down on absenteeism. Flextime scheduling would also allow the library to expand its hours of operation, a key benefit to the community.

- David Warren, student

As you draft your introduction, think about your writing situation, especially your genre. For some types of writing, it may be difficult or impossible to express the central idea in a thesis statement; or it may be unwise or unnecessary to put a thesis statement in the essay itself. A literacy narrative, for example, may have a focus too subtle to be distilled in a single sentence. Strictly informative writing, like that found in many business memos or nursing reports, may be difficult to summarize in a thesis. In such instances, do not try to force the central idea into a thesis statement. Instead, think in terms of an overriding purpose and of the genre's conventions and expectations. (See 1a and 64d.)

Exploring, planning, and drafting

Academic English

(S ==

If you come from a culture that prefers an indirect approach in writing, you may feel that asserting a thesis early in an essay sounds unrefined and even rude. In the United States, however, readers appreciate a direct approach; when you state your point as directly as possible, you show that you understand your topic and value your readers' time.

www.ebook777.com

1f Draft the body.

The body of your essay develops support for your thesis, so it's important to have at least a working thesis before you start writing. What does your thesis promise readers? What question are you trying to answer? What problem are you trying to solve? What is your position on the topic? Keep these questions in mind as you draft the body of your essay.

You may already have written an introduction that includes your working thesis. If not, as long as you have a draft thesis you can begin developing the body and return later to the introduction. If your thesis suggests a plan (see 1e) or if you have sketched a preliminary outline, try to organize your paragraphs accordingly.

Draft the body of your essay by writing at least one paragraph about each supporting point you listed in the planning stage. If you do not have a plan, pause for a few moments and sketch one (see 1d). As you draft the body, keep asking questions; keep anticipating what your readers may need to know.

Keep in mind that often you might not know what you want to say until you have written a draft. It is possible to begin without a plan—assuming you are prepared to treat your first attempt as a "discovery draft" that may be radically rewritten once you discover what you really want to say. Whether or not you have a plan when you begin drafting, you can often figure

42

e

plan 1f

free



Drafting the body

,COM

43

plan 1f

out a workable order for your ideas by stopping each time you start a new paragraph to think about what your readers will need to know to follow your train of thought.

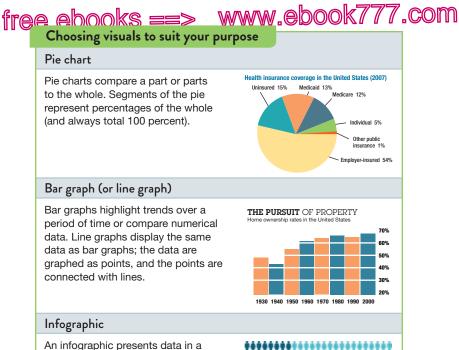
For more detailed help with drafting and developing paragraphs, see 3.

USING SOURCES RESPONSIBLY: As you draft, keep careful notes and records of any sources you read and consult. If you quote, paraphrase, or summarize a source, include a citation, even in your draft (see 54b, 59b, and 63b). You will save time and avoid plagiarism if you follow the rules of citation while drafting.

Adding visuals as you draft

As you draft, you may decide that some of the support for your thesis could come from one or more visuals. Visuals can convey information concisely and powerfully. Charts, graphs, and tables, for example, can simplify complex numerical information. Images—including photographs and diagrams—often express an idea more vividly than words can. Keep in mind that if you download a visual—or use published information to create your own visual—you must credit your source. The chart on pages 44–45 describes eight types of visuals and their purposes.

Always consider how a visual supports your purpose and how your audience might respond to it. A student writing about electronic surveillance in the workplace, for example, used a cartoon to illustrate her point about employees' personal use of the Internet at work (see 57b). Another student, writing about treatments for childhood obesity, created a table to display data she had found in two different sources and discussed in her paper (see 62b). Note that these students use visuals to supplement their writing, not to substitute for it.



visually engaging form. The data are usually numerical, as in bar graphs or line graphs, but they are represented by a graphic element instead of by bars or lines.

Just 8% of kids growing up in low-income communities graduate from college by age 24.

Table

Tables display numbers and words in columns and rows. They can be used to organize complicated numerical information into an easily understood format.

Sources [top to bottom]: Kaiser Foundation; US Census Bureau; postsecondary .org; UNAIDS.

- No.				
Onug	Brazil	Upanda	Citle d'Ivaire	45
3TC (Lamuvidine)	1.66	3.28	2.95	8.70
ddC (Zalcitabine)	0.24	4.17	3.75	8.80
Didanosine	2.04	5.26	3.48	7.25
Efavirenz	6.96	n/a	6.41	13.13
Indinavir	10.32	12.79	9.07	14.93
Nellinavir	4.14	4.45	4.39	6.47
Nevirapine	5.04	n/a	n/a	8.40
Saquinavir	6.24	7.37	5.52	6.50
Stavudine	0.56	6.19	4.10	9.07
ZDV/3TC	1.44	7.34	n/a	18.78
Zidovudine	1.08	4.34	2.43	10.12

free ebooks ==> www.ebook777.com

CHOOSING VISUALS TO SUIT YOUR PURPOSE (cont.)

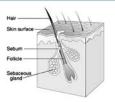
Photograph

Photographs vividly depict people, scenes, or objects discussed in a text.



Diagram

Diagrams, useful in scientific and technical writing, concisely illustrate processes, structures, or interactions.



Flowchart

Flowcharts show structures (the hierarchy of employees at a company, for example) or steps in a process and their relation to one another. (See also p. 279 for another example.)



Map

Maps illustrate distances, historical information, or demographics and often use symbols for geographic features and points of interest.

Sources [top to bottom]: Fred Zwicky; NIAMS: Arizona Board of Regents: Lvnn Hunt et al.



www.ebook777.com

Exploring, planning, and drafting

Considering design as you draft

(S ==>

free

e

46

plan 1g

Aside from planning visual evidence for your ideas, you will need to think about how to format your paper. Formatting, or designing, your document promotes readability and helps you meet the expectations of your readers and the requirements of the genre. The following questions will help you to keep your purpose and audience in mind as you design your document.

- What is the purpose of your document? How can your document design help you achieve this purpose?
- Who are your readers? What are their expectations?
- What format is required? What format options—layout, margins, line spacing, and font styles—will readers expect?
- How should you place and label any visuals you decide to use?

See the appendix, which starts on page 805, for sample pages from a variety of academic and business documents. Each is annotated to illustrate specific design guidelines.

USING SOURCES RESPONSIBLY: If you create a chart, table, or graph using information from your research, you must cite the source of the information even though the visual is your own. If you download a photograph from the Web or scan an image from a magazine or book, you must credit the person or organization that created it, just as you would cite any other source that you use in a college paper (see 54a, 59a, or 63b, depending on what documentation style your assignment requires).

1g Draft a conclusion.

A conclusion should remind readers of the essay's main idea without repeating it. Often the concluding paragraph can be relatively short. By the end of the essay, readers should already



Drafting a conclusion

Strategies for drafting a conclusion

In addition to echoing your main idea, a conclusion might do any of the following:

- Briefly summarize your essay's key points
- Propose a course of action
- Offer a recommendation
- Discuss the topic's wider significance or implications
- Redefine a key term or concept
- Pose a guestion for future study

understand your main point; your conclusion drives it home and, perhaps, gives readers something more to consider.

To conclude an essay analyzing the shifting roles of women in the military services, one student discusses her topic's implications for society as a whole.

As the military continues to train women in jobs formerly reserved for men, our understanding of women's roles in society will no doubt continue to change. And as news reports of women training for and taking part in combat operations become commonplace, reports of women becoming CEOs, police chiefs, and even president of the United States will cease to surprise us. Or perhaps we have already reached this point. - Rosa Broderick, student

To make the conclusion memorable and to give a sense of completion, you might include a detail, an example, a phrase, a quotation, or a statistic from the introduction to bring readers full circle. To conclude an essay explaining how credit card companies hook college students, one student brings readers full circle by echoing his thesis and ending with a familiar phrase borrowed from popular culture.

hackerhandbooks.com/bedhandbook

C The writing process > As you write: Revising a conclusion

www.ebook777.com

1g

//.com



Credit cards are a convenient part of life, and there is nothing wrong with having one or two of them. Before signing up for a particular card, however, college students should take time to read the fine print and do some comparison shopping. Students also need to learn to resist the many seductive offers that credit card companies extend to them after they have signed up. Students who can't "just say no" to temptations such as high credit limits and revolving balances could well become hooked on a cycle of debt from which there is no easy escape. — Matt Watson, student

ks ==> www.ebook777.com

Whatever concluding strategy you choose, keep in mind that an effective conclusion is decisive and unapologetic. Avoid introducing wholly new ideas at the end of an essay. And because the conclusion is so closely tied to the rest of the essay in both content and tone, be prepared to rework it (or even replace it) when you revise.

1h Manage your files.

fr<u>e</u>r e

48

^{plan}

Keeping track of all your notes, outlines, rough drafts, and final drafts can be challenging. Be sure to give your files distinct names that reflect the appropriate stage of your writing process, and store them in a logical place.

Writing online or in a word processing program can make drafting and revising easier. You can undo changes or return to an earlier draft if a revision misfires. Applying the following steps can help you explore drafting and revising possibilities with little risk.

- Create folders and subfolders for each assignment. Save notes, outlines, and drafts together. (See p. 49.)
- Label revised drafts with different file names and dates.

hackerhandbooks.com/bedhandbook

C The writing process > As you write: Managing your files



Revising, editing, and reflecting

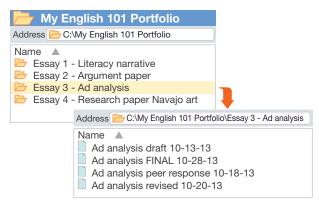
,COM

49

2

- Print hard copies, make backup copies, and press the Save button often (every five to ten minutes).
- Always record complete bibliographic information about any sources you might use, including visuals.
- Use a comment function to make notes to yourself or to respond to the drafts of peers.

MANAGING FILES



2

Revising, editing, and reflecting

Revising is rarely a one-step process. Global matters—thesis, purpose, organization, content, and overall strategy—generally receive attention first. Improvements in sentence structure, word choice, grammar, punctuation, and mechanics usually come later. As you ask questions about global matters, you can ask

www.ebook777.com Becoming a College Writer

curiosity engagement responsibility reflection

Form a community of readers around you

"Don't be afraid to seek help with writing. Use all the resources available and ask people to read your drafts. Feedback gives you perspective." — Donovan Castro, student, University of Arizona

Have you ever tried writing an entire essay — blank page to final draft — in a single sitting? Was it your best work? Writing and revising multiple drafts allows you to write in stages, seek feedback, and make improvements. Giving yourself time to seek and receive feedback means that a first draft doesn't have to be perfect.

One effective way to approach revision is to form a community of readers around you. As Donovan Castro suggests, use "resources" — instructors, librarians, writing center tutors, classmates — to help you gain perspective on your draft's effectiveness. You might sense that something isn't working, but you don't know why or how to address it. Engage another reader who might help solve a problem. As you write in college, be open to readers' responses and be willing to learn from them.

> • You may have had some experience with peer review or feedback groups in the past. Recall one experience that was particularly positive or negative. What do you think made it so?

MORE

Revising with comments, pages 51–57 Approaching global revision in cycles, 2b



Revising with comments

www.eboc

interested readers to help you see what's working and not working in your draft. You might want to visit your school's writing center, for instance, to review your draft with a writing tutor. Or you can enlist friends or family to be the audience for your draft. Simple questions such as "Do you understand my main idea?"

and "Is my draft focused and organized?" will help you see your draft through readers' eyes. The checklist for global revision on page 64 may help you and your reviewers get started.

Section 2a provides specific strategies to help you revise, using comments from your reviewers. Section 2b provides strategies for revising for global concerns, and section 2c offers strategies for revising and editing sentences.

MAKING THE MOST OF YOUR HANDBOOK

2a

, COM

51

Seeking feedback and using it are critical steps in revising a college paper.

- Checklist for global revision: page 64
- Guidelines for peer reviewers: page 58
- Guidelines for using reviewers' comments: page 59

2a Develop strategies for revising with comments.

To revise is to *re-see*, and the comments you receive from your reviewers—instructors, peers, and writing center tutors—will help you re-see your draft from your readers' point of view. As you write for college courses, find reviewers and seek their feedback. When you ask readers for their comments, revision becomes a social experience, connecting you with the questions and concerns of readers who help you shape your work in progress.

Sometimes the comments you'll receive are written as shorthand commands—"Be specific!"—and sometimes as questions—"What is your main point?" Such comments don't immediately show you *how* to revise, but they do identify places where global and sentence-level revisions can improve your draft. Sort through the comments you receive with your purpose and audience in mind. And don't hesitate to ask your reviewers to explain their comments if you don't understand them.



You may also want to keep a revision and editing log, a list of the global and sentence-level concerns that come up repeatedly in your reviewers' comments. For instance, if you frequently receive comments such as "Develop more" or "Avoid run-on sentences," you can use these comments to help you learn specific lessons and to transfer your learning from one assignment to the next. (See 2c.)

This section addresses common types of comments an instructor, a peer, or a writing center tutor might offer and suggests specific strategies for revising.

THE COMMENT: Narrow your introduction

SIMILAR COMMENTS: Unfocused intro . Too broad

UNDERSTANDING THE COMMENT When readers point out that your introduction needs to be "narrowed," the comment often signals that the beginning sentences of your essay are not specific or focused.

s even believe that rituals actions influence the outcome e fans go beyond cheering, and Narrow ssment, and chanted slurs orts. introduction

STRATEGIES FOR REVISING

- *Reread your introduction and ask questions.* Are the sentences leading to your thesis specific enough to engage readers and communicate your purpose? Do these sentences lead logically to your thesis? Do they spark your readers' curiosity and offer them a reason to continue reading? (See 1e.)
- *Try engaging readers with a "hook"* in your introduction a question, a quotation, a vivid example, or an image. (See the chart on p. 41.)

hackerhandbooks.com/bedhandbook

C The writing process > As you write: Using reviewers' comments



Revising with comments

53

7.com

THE COMMENT: Unclear thesis

SIMILAR COMMENTS: Vague thesis . State your position . What is your main point?

UNDERSTANDING THE COMMENT When readers point out that your thesis is unclear, the comment often signals that they have a hard time identifying your essay's main point. the mother or other relatives. r drives to dance lessons. eball team, hosts birthday omework help. Do more r hinder the development of

2a

STRATEGIES FOR REVISING

- Ask questions. What is the thesis, position, or main point of ٠ the draft? Can you support it with the available evidence? (See 1c, 5c, and 5d.)
- Reread your entire draft. Because ideas develop as you • write, you may find that your conclusion contains a clearer statement of your main point than does your working thesis. Or you may find your thesis elsewhere in your draft. (See 1e.)
- Try framing your thesis as an answer to a question you pose, the resolution of a problem you identify, or a position you take in a debate. And put your thesis to the "So what?" test: Why would a reader be interested in this thesis? (See 1c and 1e.)

THE COMMENT: Develop more

SIMILAR COMMENTS: Undeveloped · Give examples · Explain

UNDERSTANDING THE COMMENT When readers suggest that you "develop more," the comment often signals that you stopped short of providing a full and detailed discussion of your idea.

nd his past (195). In his ted, he removed himself tanced himself from his Develop he Achievement of Desire," e separation from his family

www.ebook777.com

Revising, editing, and reflecting

STRATEGIES FOR REVISING

2a

(S ==>

tree e

54

- *Read your paragraph to a peer or a tutor* and ask specific questions. What's missing? Do readers need more back-ground information or examples to understand your point? Do they need more evidence to be convinced? Is it clear what point you're making with your details? (See 5d.)
- *Keep your purpose in mind.* Your assignment probably asks you to do more than summarize sources or list examples and evidence. Make sure to discuss the examples and illustrations you provide and analyze your evidence. (See 5e.)
- Think about why your main point matters to your readers. Take another look at your points and support, and answer the "So what?" question. (See p. 33.)

THE COMMENT: Be specific

SIMILAR COMMENTS: Need examples . Evidence?

UNDERSTANDING THE COMMENT When readers say that you need to "be specific," the comment often signals that you could strengthen your writing with additional details.

cultural differences between the Italy. Italian citizens do not share Be specific attitudes or values as American erences make it hard for some feel comfortable coming to the

STRATEGIES FOR REVISING

- *Reread your topic sentence* to understand the focus of the paragraph. (See 3a.)
- Ask questions. Does the paragraph contain claims that need support? Have you provided evidence—specific examples, vivid details and illustrations, statistics and facts—to help readers understand your ideas and find them persuasive? (See 5e.)
- *Interpret your evidence.* Remember that details and examples don't speak for themselves. You'll need to show readers how evidence supports your claims. (See 4d and 5e.)



Revising with comments

55

7.com

THE COMMENT: Consider opposing viewpoints

SIMILAR COMMENTS: What about the other side? . Counterarqument?

UNDERSTANDING THE COMMENT When readers suggest that you "consider opposing viewpoints," the comment often signals that you need to recognize and respond to possible objections to your argument.

ostile work environment rchers Shepard and Clifton es using drug-testing ave lower productivity opposing viewpoints ve not adopted such

2a

STRATEGIES FOR REVISING

- Read more to learn about the debates surrounding the topic. (See 50a and 50b.)
- Ask questions. Are there other sides to the issue? Would a reasonable person offer an alternative explanation for the evidence or provide counterevidence? (See 6i.)
- Be open-minded. Although it might seem illogical to introduce opposing arguments, you'll show your knowledge of the topic by recognizing that not everyone draws the same conclusion. (See 6f, 6g, and p. 561.)
- Introduce and counter objections with phrases like these: "Some readers might point out that . . ." or "Critics of this view argue that. . . ." (See p. 165.)
- *Revise your thesis*, if necessary, to account for other points of view.

THE COMMENT: Summarize less, analyze more

SIMILAR COMMENTS: Too much summary . Show, don't tell . Go deeper

UNDERSTANDING THE COMMENT When readers point out that you need to include more analysis and less summary, the comment often signals that they are looking for your interpretation of the text.

uages she speaks with For example, she speaks cano Texas Spanish with her less, s English at school (327).analyze more er experience with speaking

(s ==> www.ebook777.com

Revising, editing, and reflecting

STRATEGIES FOR REVISING

2a

free e

56

- *Reread your paragraph and highlight the sentences that summarize.* Then, in a different color, highlight the sentences that contain your analysis. (Summary describes what the text says; analysis offers a judgment or an interpretation of the text.) (See 4c and 4d.)
- *Reread the text* (or passages of the text) that you are analyzing. Pay attention to how the language and structure of the text contribute to its meaning. (See 4a.)
- *Ask questions.* What strategies does the author use, and how do those strategies help convey the author's message? What insights about the text can you share with your readers? How can you deepen your readers' understanding of the author's main points? (See 4a and 4d.)

THE COMMENT: Cite your sources

SIMILAR COMMENTS: Source? . Whose words? . Document

UNDERSTANDING THE COMMENT When readers point out that you need to "cite your sources," the comment often signals that you need to acknowledge and give proper credit to the contributions of others.

end, Edna Pontellier is a "<u>naked . . . new-born creature</u>" act of ending her own life, <u>Cite</u> your 1g <u>a kind of rebirth</u>. <u>sources</u>

STRATEGIES FOR REVISING

- *Reread your sentence and ask questions.* Have you properly acknowledged all the contributions—words, ideas, facts, or visuals—that you use as evidence? Have you given credit to the sources you quote, summarize, or paraphrase? Have you made it clear to readers how to locate the source if they want to consult it?
- *Ask your instructor* which documentation style you are required to use—MLA, APA, or *Chicago*.



- *Revise* by including an in-text citation for any words, ideas, facts, or visuals you used as evidence and by using quotation marks around borrowed language from a source.
- *Review advice on citing sources:* 54 (MLA), 59 (APA), and 63b (*Chicago*).

2b Approach global revision in cycles.

Making major revisions can be difficult, especially when you've worked hard to write a first draft. Revising is a lot easier, though, when you ask reviewers and readers for suggestions. And revising is more effective when you approach it in cycles, rather than attempting to change everything all at once. Four common cycles of global revision are discussed in this section:

- Engaging the audience
- Sharpening the focus
- Improving the organization
- Strengthening the content

Engaging the audience

Sometimes a rough draft needs an overhaul because it is directed at no particular audience. Readers are put off by such writing because they aren't sure what's in it for them. A good question to ask yourself and your reviewers is the toughest question a reader might ask: "So what?" If your draft can't pass the "So what?" test, you may need to rethink your entire approach.

Once you have made sure that your draft is directed at an audience—readers who stand to benefit in some way by reading it—you may still need to refine your tone. The tone of a piece of writing expresses the writer's feelings toward the audience and the topic, so it is important to get it right. When you seek

hackerhandbooks.com/bedhandbook

C The writing process > Exercises: 2-1 and 2-2





Revising, editing, and reflecting

Guidelines for peer reviewers

View yourself as a coach, not a judge.

Think of yourself as proposing possibilities, not dictating revisions. It is the writer, after all, who will have to grapple with the task of improving the essay. Work with the writer to identify the strengths and limitations of the draft.

Restate the writer's main ideas.

It's helpful for the writer to see if you understand the main point of the essay. Restate the thesis for the writer. And try to paraphrase each paragraph of the draft to help the writer see if the essay's points are clearly expressed.

Where possible, give specific compliments.

Vague compliments (such as "I liked your essay") sound insincere — and they aren't helpful. Point out specific successes. For example, you might mention that you particularly admire how the writer presents the opposing viewpoint in the second paragraph before challenging it in the third.

Link suggestions for improvement to the writer's goals.

Criticism is constructive when it is offered in the right spirit. For example, you might advise the writer to put the most dramatic example last, where it will have the maximum impact on readers.

Ask questions and tell the writer where you would like to hear more.

Note passages that you found either confusing or interesting. By asking for clarification, you will help the writer see what needs to be revised. Indicating an interest in hearing more about a topic will often inspire the writer to come up with useful and vivid details.

Express interest in reading the next draft.

When your interest is sincere, expressing it can be a powerful motivation for a writer.

58

^{геу} 2Ь

free e



Global revision

59

2Ь

7_COM

Guidelines for using reviewers' comments

Don't take criticism personally.

Your reader is responding to your essay, not to you. It may be frustrating to hear that you still have more work to do, but taking feedback seriously will make your essay stronger.

Pay attention to ideas that contradict your own.

If comments show that a reviewer doesn't understand what vou're trying to do, don't be defensive. Instead, consider why your reader is confused, and figure out how to clarify your point. Responding to readers' objections - instead of dismissing them - may strengthen your ideas and make your essay more persuasive.

Look for global concerns.

Your reviewers will probably make more suggestions than you can use. To keep things manageable, focus on the comments that relate to your thesis, organization, and evidence. Do your readers understand your main idea? Can they follow your train of thought? Are they looking for more supporting ideas or facts?

Weigh feedback carefully.

As you begin revising, you may find yourself sorting through suggestions from many people, including instructors, writing tutors, and peer reviewers. Sometimes these readers will agree, but often their advice will differ. It's important to sort through all the comments you receive with your original goals in mind - otherwise, you'll be facing the impossible task of trying to incorporate everyone's advice.

Keep a revision and editing log.

Make a clear and simple list of the global and sentence-level concerns that keep coming up in most of your reviewers' comments. That list can serve as a starting point each time you revise a paper. When you take charge of your own writing in this way, comments will become a valuable resource.



responses to your draft, ask your readers about your tone. If they respond that your tone seems too self-centered or too flippant, bossy, patronizing, or hostile, you'll want to modify it to show respect for your readers.

The following paragraph was drafted by a student who hoped to persuade his audience to buy organic produce.

A PARAGRAPH THAT ALIENATES READERS

If you choose to buy organic produce, you are supporting local farmers as well as demonstrating your opposition to chemical pesticides. As more and more supermarkets carry organic fruits and vegetables, consumers have fewer reasons not to buy organic. Some consumers do not buy organic produce because they are not willing to spend the extra money. But if you care at all about the environment or the small farmer, you should be willing to support organic farms in your area.

When the student asked a classmate to review his draft, his classmate commented that the tone was harsh and alienating. His reviewer questioned why he assumed his readers didn't care about the environment. (See p. 61.)

A PARAGRAPH THAT RESPECTS READERS

By choosing to buy organic produce, you have the opportunity to support local farmers, to oppose the use of chemical pesticides, and to taste some of the freshest produce available. Because more supermarkets carry organic produce than ever, you won't even have to miss out on any of your favorite fruits or vegetables. Although organic produce can be more expensive than conventional produce, the costs are not prohibitive. For example, a pound of organic bananas at my local grocery store is eighty-nine cents, while the conventional bananas are sixty-nine cents a pound. If you can afford this small price difference, you will have the opportunity to make a difference for the environment and for the small farmer. — Leon Nage, student





Global revision

7.com

61

2b

EXCERPT FROM AN ONLINE PEER REVIEW SESSION

Peer Reviewer: I see your point, but it's harsh. You need to think about how to be more diplomatic.

Writer: How is it harsh? What could I change?

Reviewer: You accuse "some consumers" of being unwilling to spend extra money or being uninterested in helping the environment. What reader is motivated to read something that's insulting or alienating?

Writer: Well.... It's true that people don't like to spend extra money. How else can I say this?

Reviewer: What if you give more positive reasons for supporting the cause? That would be a little more inviting.

Writer: That's a good idea. I'll try it.

Sharpening the focus

A clearly focused draft fixes readers' attention on one central idea and does not stray from that idea. You can sharpen the focus of a draft by clarifying the introduction (especially the thesis) and by deleting any text that is off the point.

Clarifying the introduction Reread your introduction to see if it clearly states the essay's main idea. To help you revise, ask your reviewers questions such as the following:

- Does the introduction let readers know what to expect as they read on?
- Does it make the significance of the subject clear so that readers will want to keep reading?
- Can readers tell where the introduction stops and the body of the essay begins? Have you perhaps included material in the introduction that really belongs in the body? Is your introduction too broad or unfocused?
- Does the thesis accurately state the main idea of the essay? •



Revising, editing, and reflecting

Deleting text that is off the point Compare the introduction, especially the thesis statement, with the body of the essay. Does the body fulfill the promise of the introduction? If not, you will need to adjust one or the other. Either rebuild the introduction to fit the body or keep the introduction and delete body sentences or paragraphs that stray from its point.

Improving the organization

tree e

62

^{геу} 2Ь

A draft is well organized when its major divisions are logical and easy to follow. To improve the organization of your draft, you may need to take one or more of the following actions: adding or sharpening topic sentences, moving blocks of text, and inserting headings.

Adding or sharpening topic sentences Topic sentences state the main ideas of the paragraphs in the body of an essay. (See 3a.) You can review the organization of a draft by reading only the topic sentences. Do the topic sentences clearly support the essay's main idea? Can you turn them into a reasonable sentence outline of the paper? (See 1d.) If your draft lacks topic sentences, add them unless you have a good reason for omitting them.

Moving blocks of text Improving the organization of a draft can be as simple as moving a few sentences from one paragraph to another or reordering paragraphs. You may also find that you can clarify the organization of a draft by combining choppy paragraphs or by dividing those that are too long for easy reading. (See 3e.) Often, however, the process is more complex. As you move blocks of text, you may need to supply transitions to make the text fit smoothly in the new positions; you may also need to rework topic sentences to make your new organization clear.



Global revision

7.com

63

2b

Before moving text, consider sketching a revised outline. Divisions in the outline might become topic sentences in the restructured essay. (See 1d.)

Inserting headings In long documents, such as complex research papers or business reports, headings can help readers follow your organization. Typically, headings are presented as phrases, declarative or imperative sentences, or questions. To draw attention to headings, you can center them, put them in boldface, underline them, use all capital letters, or do some combination of these techniques. (See also 62a for use of headings in APA papers.)

Strengthening the content

In reviewing the content of a draft, first consider whether your argument is sound. You may need to rethink your argument as you revise. Second, consider whether any text (sentences or paragraphs) should be added or deleted, keeping in mind what your readers need to know to understand your ideas. If your purpose is to argue a point, consider how persuasively you have proved your point to an intelligent, thoughtful audience. If your purpose is to inform, be sure that you have presented your ideas clearly and with enough detail to meet your readers' needs.

Rethinking your argument A first draft presents you with an opportunity to rethink your argument. You can often deepen your ideas about a subject by asking yourself some hard questions:

- Is your claim more sweeping than the evidence supports? •
- Have you left out an important step in the argument? •
- Have you dealt fairly with opposing arguments? •
- Is your draft free of faulty reasoning? (See 6a.) •





Revising, editing, and reflecting

Checklist for global revision

Purpose and audience

- Does the draft address a question, a problem, or an issue that readers care about?
- Is the draft appropriate for its audience? Does it address the audience's knowledge of and attitudes toward the subject?
- Is the tone respectful?

Focus

2b

free e

64

- Is the thesis clear? Is it prominently placed?
- Does the thesis answer a reader's "So what?" question?
- If the draft has no thesis, is there a good reason for omitting it?

Organization and paragraphing

- Is each paragraph unified around a main point?
- Does each paragraph support and develop the thesis?
- Have you provided organizational cues such as topic sentences and headings?
- Are ideas presented in a logical order?
- Are any paragraphs too long or too short for easy reading?

Content

- Is the supporting material relevant and persuasive?
- Which ideas need further development? Have you left your readers with any unanswered questions?
- Are the parts proportioned sensibly? Do major ideas receive enough attention?
- Where might redundant or irrelevant material be deleted?

Point of view

 Is the dominant point of view — first person (/ or we). second person (you), or third person (he, she, it, one, or they) – appropriate for your purpose and audience? (See 13.)



Revising and editing sentences; proofreading

<u>.com</u>

65

2c

Adding text If any paragraphs or sections of the essay are too skimpy to be clear and convincing (a common problem in rough drafts), add specific facts, details, and examples. You may need to go back to the beginning of the writing process: listing specifics, brainstorming ideas with friends or classmates, perhaps doing more research. As you revise paragraphs, it's helpful to ask questions such as *Why?* and *How?*

Deleting text Look for sentences and paragraphs that can be cut without serious loss of meaning. Ask your reviewers if they can show you sentences where you have repeated yourself or strayed from your point. Maybe you have given too much emphasis to minor ideas. Cuts may also be necessitated by word limits, such as those imposed by a college assignment or by the realities of the business world, where readers are often pressed for time.

2c Revise and edit sentences; proofread a final draft.

When you revise sentences, you focus on effectiveness; when you edit, you check for correctness. Proofreading is a slow and careful reading in search of spelling errors, typos, and other obvious mistakes.

Revising and editing sentences

Much of this book offers advice on revising sentences for clarity and on editing them for grammar, punctuation, and mechanics.

Some writers handle sentence-level revisions directly at the computer, experimenting on-screen with a variety of possible improvements. Other writers prefer to print out a hard copy of the draft and mark it up before making changes in the file.



tr<u>aa</u>

e

66

2c

www.ebook777.com

Revising, editing, and reflecting

Here, for example, is a rough-draft paragraph as one student edited it on her computer for a variety of sentence-level problems.

Although some cities have found creative ways to improve access to public transportation for passengers with physical disabilities, and to fund other programs, there have been problems in our city has struggled with due to the need to address budget constraints and competing needs priorities. This The budget crunch has led citizens to question how funds are distributed.? For example, last year when city officials voted to use available funds to support had to choose between allocating funds for accessible transportation or allocating funds to after-school programs rather than transportation upgrades. , they voted for the after school programs. It is not clear to some citizens why these after-school programs are more important.

The original paragraph was too wordy, a problem that can be addressed through any number of revisions. The following revision would also be acceptable.

Some cities have funded improved access to public transportation for passengers with physical disabilities. Because of budget constraints, our city chose to fund after-school programs rather than transportation programs. As a result, citizens have begun to question how funds are distributed and why certain programs are more important than others.

Some of the improvements in the first revision do not involve choice and must be fixed in any revision. For example, the hyphen in *after-school programs* is necessary; a noun must be substituted for the pronoun *these* in the last sentence; and the question mark in the second sentence must be changed to a period.



Revising and editing sentences; proofreading

7.com

67

2c

Proofreading

After revising and editing, you are ready to prepare your final copy. (See the appendix for formatting guidelines for your particular paper.) Make sure to allow yourself enough time for proofreading.

Proofreading is a special kind of reading: a slow and methodical search for misspellings, typographical mistakes, and omitted words or word endings. Such errors can be difficult to spot in your own work because you may read what you intended to write, not what is actually on the page. To fight this natural tendency, try one or more of the following tips.

PROOFREADING TIPS

- Remove distractions and allow yourself ten to fifteen minutes of pure concentration; turn off the TV and your cell phone and find a quiet place, away from people who are talking.
- Proofread out loud, articulating each word as it is actually written.
- Proofread hard copy pages; mistakes can be difficult to catch on-screen.
- Don't rely too heavily on spell checkers and grammar checkers. Before automatically accepting their changes, consider their accuracy and appropriateness.
- Enlist a volunteer (a friend, roommate, or co-worker) to proofread after you.

Although proofreading may be slow, it is crucial. Errors strewn throughout an essay are distracting and annoying. If the writer doesn't care about this piece of writing, the reader might wonder, "Why should I?" A carefully proofread essay, however, sends a positive message: It shows that you value your writing and respect your readers.

hackerhandbooks.com/bedhandbook

C The writing process > As you write: Proofreading your work

(s ==> www.ebook777.com

Revising, editing, and reflecting

Creating a personal editing log

free e

68

^{rev} 2c

An important aspect of becoming a college writer is learning how to identify your grammar, punctuation, and spelling errors. You can use an editing log to keep a personal list of your common errors and learn the rules to correct the errors.

To begin your log, review all the errors identified on your last piece of writing. Use the following questions to guide the development of your personal editing log.

- What errors do you make most frequently?
- What pattern do you see in these errors?
- What rule(s) do you need to learn to correct the errors?
- Where in your handbook will you find the rules?

SAMPLE EDITING LOG PAGE

Original Sentence

Athletes who use any type of biotechnology give themselves an unfair advantage they should be banned from competition.

Edited Sentence

Athletes who use any type of biotechnology give themselves an , and unfair advantage they should be banned from competition.

Rule or Pattern Applied

To edit a run-on sentence, use a comma and a coordinating conjunction

(and, but, or). Handbook, section 20a



, com

69

2d

Sample literacy narrative

2d Sample student writing: Literacy narrative

Student writer Michelle Nguyen wrote the essay "A Place to Begin" (pp. 74–76) in response to the following assignment.

SAMPLE LITERACY NARRATIVE ASSIGNMENT

How have your experiences with writing, positive or negative, shaped you as a writer? Write a literacy narrative (500-1,000 words) to explore this question. Select one or more key experiences that you think best illustrate how you became the writer you are today. You might want to focus on a particular person who influenced you or on events, inside or outside of school, that shaped your writing attitudes and practices. In addition to telling a story, your narrative should make a larger point about learning to write that will be of interest to your readers.

When she received the assignment, Nguyen considered several possible directions before settling on her focus. To get started, she listed some people who had influenced her writing development and brainstormed about her experiences in ESL classrooms. As she reviewed her notes, she realized that she was most excited about focusing her story on one influential person, a kind old man whose home was a safe haven away from her noisy Hanoi neighborhood. Because the assignment asked her to make a larger point about learning to write, she decided that a good strategy would be to identify something surprising about these experiences, although she wasn't sure at first what that might be. Nguyen's notes in black (see p. 70) are her initial thoughts on the topic. The notes in color are the writer's further thoughts, written a few hours after the original list.

www.ebook777.com

free e rev 70



2d

Revising, editing, and reflecting

SAMPLE NOTES

(S ==>

Who and what has shaped me as a writer?

Possible people:

Uncle Bao gave me his diaries before he died. I didn't Know anyone in my family kept a diary—but how did this diary influence me as writer? Not sure.

***Vietnam War veteran—damaged vocal cords—didn't talk. much-but he taught me to read and how to take care of small pets. His home provided a safe haven away from my noisy, crime—swamped neighborhood and the first place I could hear myself think. He saw something in me-awriter? - and he encouraged me to write. What was surprising? He was worldly without words. - This looks like something I would like to try writing about.

ESL teacher—Ms. Melrose—made me feel comfortable in my new school, new city, new country. She gave me chocolate when I wrote my first English sentence. -Sounds sweet, but is there anything interesting or surprising about this one? Not sure.

Possible experiences:

Placed in ESL class when I arrived in America. The only Vietnamese speaker. Took a long time to think in English.

Here is the draft that Nguyen submitted, together with the comments she received from three of her classmates.



Sample literacy narrative

71

ROUGH DRAFT WITH PEER COMMENTS

Rough Draft-

My family used to live in the heart of Hanoi, Vietnam. The neighborhood was small but swamped with crime. Drug addicts scoured the alleys and stole the most mundane things-old clothes, worn slippers, even license plates of motorbikes. Like anyone else in Vietnam in the '90s, we struggled with poverty. There was no entertainment device in our house aside from an 11" black-and-white television. Even then, electricity went off for hours on a weekly basis.

I was particularly close to a Vietnam War veteran. My parents were away a lot, so the old man became like a grandfather to me. He taught me how to ride a bicycle, how to read, how to take care of small pets. He worked sporadically from home, fixing bicycle tires and broken pedals. He was a wrinkly old man who didn't talk much. His vocal cords were damaged during the war, and it caused him pain to speak. In a neighborhood full of screaming babies and angry shop owners and slimy criminals, his home was my guiet haven. I could read and write and think and bond with someone whose worldliness came from his wordlessness.

The tiny house he lived in stood at the far end of our neighborhood. It always smelled of old clothes and forgotten memories. He was a slight man, but his piercing black eyes retained their intensity even after all these years. He must have made one fierce soldier. -

"I almost died once," he said, dusting a picture frame. It was one of those rare instances he ever mentioned his life during the war. As he talked, I perched myself on the side of an armchair, rested my head on my tiny hands, and listened intently. I didn't understand much. I just liked hearing his low, humming voice. The concept

www.ebook777.com

Comment [Alex F]: Add a title to focus readers.

2d

Comment [Brian S]:

You have great details here to set the scene in Hanoi, but why does it matter that you didn't have an "entertainment device"? Choose the most interesting among all these details.

Comment [Sameera

K]: I really like your introduction. It's so vivid. Think about adding a photo of your neighborhood so readers can relate. What does Hanoi look like?

Comment [Brian S]:

Worldliness came from wordlessness - great phrase! Is this part of your main idea? What is your main idea?

Comment

[Sameera K]: You do a good job of showing us why this Vietnam veteran was important to you, but it seems like this draft is more a story about the man and not about you.



www.ebook777.com

Revising, editing, and reflecting

of war for me was strictly confined to the classroom, and even then, the details of combat were always murky. The teachers just needed us to know that the communist troops enjoyed a glorious victory.

(S ==>

free e

72

2d

"I was the only survivor of my unit. 20 guys. All dead within a year. Then they let me go," he said. His voice cracked a little and his eyes misted over as he stared at pictures from his combatant past. "We didn't even live long enough to understand what we were fighting for."

He finished the sentence with a drawn-out sigh, a small set of wrinkles gathering at the end of his eyes. Years later, as I thought about his stories, I started to wonder why he referred to his deceased comrades by the collective pronoun "we." It was as if a little bit of him died on the battlefield with them too.

Three years after my family left the neighborhood, I learned that the old man became stricken with cancer. When I came home the next summer, I visited his house and sat by his sickbed. His shoulder-length mop of salt and pepper hair now dwarfed his rail-thin figure. We barely exchanged a word. He just held my hands tightly until my mother called for me to leave, his skeletal fingers leaving a mark on my pale palms. Perhaps he was trying to transmit to me some of his worldliness and his wisdom. Perhaps he was telling me to go out into the world and live the free life he never had.

Some people say that writers are selfish and vain.— The truth is, I learned to write because it gave me peace in the much too noisy world of my Vietnamese childhood. In the quiet of the old man's house, I gazed out the window, listened to my thoughts, and wrote them down. It all started with a story about a wrinkly Vietnam War veteran who didn't talk much. **Comment [Alex F]:** I like reading about this man, but I'm not sure what point you are making about literacy. Is the point that writing happens in quiet, not in noise?

Comment [Sameera K]: I'm curious to hear more about you and why this man was so important to you. What did he teach you about writing? What did he see in you?

Comment [Alex F]: This sentence is confusing. Your draft doesn't seem to be about the selfishness or vanity of writers.

Comment [Brian S]: What does "it" refer to? I think you're trying to say something important here, but I'm not sure what it is.



Sample literacy narrative

7.com

73

2d

After reading her draft and considering the feedback from her classmates, Nguyen realized that she had chosen a good direction but that she hadn't focused her draft to meet the expectations of the assignment. As her classmates pointed out, her rough draft was more a portrait of the Vietnam War veteran and not really a literacy narrative. With her classmates' questions and suggestions in mind, Nguyen developed some goals for revising her draft.

MICHELLE NGUYEN'S REVISION GOALS

- Need a title.
- Revise introduction to set the scene more dramatically.
 Use Sameera's idea to include a photo of my Vietnamese neighborhood.
- Make the story my story, not the man's story. Answer Sameera's question: What did the man see in me and I in him? Delete extra material about the old man.
- Answer Brian's question: What is my main idea?
- Follow Alex's question about the contrast between quiet and noise and Brian's suggestion about the connection between wordlessness and worldliness. Make the contrasts sharper between the noisy neighborhood and the quiet of the man's house.
- Theme about literacy needs to be clearer. Figure out what main idea I'm trying to communicate. See if there is a possible idea in the various contrasts. The surprise was finding writing in silence, not in the noisy exchange of voices in my neighborhood.

On the following pages is Michelle Nguyen's final draft. For a guide to writing a literacy narrative, see pages 78–79.

hackerhandbooks.com/bedhandbook

C The writing process > Sample student writing

- > Nguyen, Rough Draft (literacy narrative; peer-reviewed)
- > Nguyen, "A Place to Begin" (literacy narrative)

www.ebook777.com

Revising, editing, and reflecting

Nguyen 1

Michelle Nguyen Professor Wilson English 101 22 September 2012

(S E

A Place to Begin

I grew up in the heart of Hanoi, Vietnam—Nhà Dàu—a small but busy neighborhood swamped with crime. Houses, wedged in among cafés and other local businesses (see fig. 1), measured uniformly about 200 square feet, and the walls were so thin that we could hear every heated debate and impassioned disagreement. Drug addicts scoured the vicinity and stole the most mundane things—old clothes, worn slippers, even license plates of motorbikes. It was a neighborhood where dogs howled and kids ran amok and where the earth was always moist and marked with stains. It was the 1990s Vietnam in miniature, with all the turmoil and growing pains of a newly reborn nation.

Vivid description and concrete details engage the reader.

Narrative is focused on one key story.

A thesis is not always required for a literacy narrative, but Nguyen uses one to capture her main idea. In a city perpetually inundated with screaming children and slimy criminals, I found my place in the home of a Vietnam War veteran. My parents were away a lot, so the old man became like a grandfather to me. He was a slight man who didn't talk much. His vocal cords had been damaged during the war, and it caused him pain to speak. In his quiet home, I could read and write in the presence of someone whose worldliness grew from his wordlessness.

His tiny house stood at the far end of our neighborhood and always smelled of old clothes and forgotten memories. His wall was plastered with pictures from his combatant past, pictures that told his life story when his own voice couldn't. "I almost died once," he said, dusting a picture frame. It was one of those rare instances he ever mentioned his life during the war.

I perched myself on the side of the armchair, rested my head on

74

2d

free e





Sample literacy narrative



Nguyen 2

Photograph convevs physical details and provides authenticity.

Fig. 1. Nhà Dầu neighborhood in Hanoi (personal photograph by author). my tiny hands, and listened intently. I didn't understand much. I just liked hearing his low, raspy voice.

"I was the only survivor of my unit. Twenty guys. All dead within a year. Then they let me qo."

He finished the sentence with a drawn-out sigh, a small set of wrinkles gathering at the corner of his eye.

I wanted to hear the details of that story yet was too afraid to ask. But the bits and pieces I did hear, I wrote down in a notebook. I wanted to make sure that there were not only photos but also written words to bear witness to the old veteran's existence.

Once, I caught him looking at the jumbled mess of sentences I'd written. I ran to the table and snatched my notebook, my cheeks warmed with a bright tinge of pink. I was embarrassed. But mostly, I was terrified that he'd hate me for stealing his life story and turning it into a collection of words and characters and ambivalent feelings.

"I'm sorry," I muttered, my gaze drilling a hole into the tiled floor.

Nguyen develops her narrative with dialogue.

www.ebook777.com

Revising, editing, and reflecting

(S

2d

Nguyen 3

A dramatic moment demonstrates the relationship between Nguyen and the veteran.

fr<u>e</u>r e

76

Quietly, he peeled the notebook from my fingers and placed it back on the table.

In his muted way, with his mouth barely twisted in a smile, he seemed to be granting me permission and encouraging me to keep writing. Maybe he saw a storyteller and a writer in me, a little girl with a pencil and too much free time.

The last time I visited Nhà Dầu was for the veteran's funeral two years ago. It was a cold November afternoon, but the weather didn't dampen the usual tumultuous spirit of the neighborhood. I could hear the jumble of shouting voices and howling dogs, yet it didn't bother me. For a minute I closed my eyes, remembering myself as a little girl with a big pencil, gazing out a window and scribbling words in my first notebook.

Circling back to the scene from the first paragraph gives the narrative coherence.

Many people think that words emerge from words and from the exchange of voices. Perhaps this is true. But the surprising paradox of writing for me is that I started to write in the presence of silence. It was only in the utter stillness of a Vietnam War veteran's house that I could hear my thoughts for the first time, appreciate language, and find the confidence to put words on a page. With one notebook and a pencil, and with the encouragement of a wordless man to tell his story, I began to write. Sometimes that's all a writer needs, a quiet place to begin.

Nguyen's main idea gives the story its significance.



Preparing a portfolio; reflecting on your writing

7.com

77

2e

2e Prepare a portfolio; reflect on your writing.

At the end of the semester, your instructor may ask you to submit a portfolio, or collection, of your writing. A writing portfolio often consists of drafts, revisions, and reflections that demonstrate a writer's thinking and learning processes or that showcase the writer's best work. Your instructor may give you the choice of submitting your portfolio on paper or electronically.

Your instructor also may distinguish between a *process portfolio* and an *evaluation portfolio* (sometimes called an *assessment portfolio*). A process portfolio allows you to demonstrate your development as a writer; in it you will collect notes, outlines, reflective journal or blog entries, multiple drafts—in short, the messy stuff. In an evaluation portfolio, you will include a few select final pieces that have perhaps been revised multiple times, along with early drafts of those pieces. Your instructor may assign a combination, asking at the end of the semester that you reshape your process portfolio into an evaluation portfolio.

As early in the course as possible, be sure you know the answers to the following questions:

- Should the portfolio be a paper collection or an electronic one? Is it your choice?
- Will the portfolio be a process portfolio, an evaluation portfolio, or a combination?
- Will the portfolio be checked or assessed before the end of the term? If so, when or how often?
- Are you free to choose any or all of the pieces to include?
- Are you free to include a variety of items (not just rough and final drafts of papers), such as outlines and notes, journal entries, photographs or other visuals, comments from reviewers, sound files, or video clips?
- Will your instructor be the primary or only audience for the portfolio? Or will the portfolio be shared with peers or with other instructors?
- Who will evaluate the portfolio?

Writing Guide

Literacy Narrative

A **literacy narrative** allows you to reflect on key reading or writing experiences and to ask: How have my experiences shaped who I am as a reader or writer? A sample literacy narrative begins on page 74.

Key features

- A well-told narrative shows readers what happened. Lively details present the sights, sounds, and smells of the world in which the story takes place. Dialogue and action add interest and energy.
- A main idea or insight about reading or writing gives a literacy narrative its significance and transforms it from a personal story to one with larger, universal interest.
- A well-organized narrative, like all essays, has a beginning, a middle, and an ending and is focused around a thesis or main idea. Narratives can be written in chronological order, reverse chronological order, or with a series of flashbacks.
- First-person point of view (*I*) gives a narrative immediacy and authenticity. Your voice may be serious or humorous, but it should be appropriate for your main idea.

Thinking ahead: Presenting or publishing

You may have some flexibility in how you present or publish your literacy narrative. If you have the opportunity to submit it as a podcast, video, or another genre, leave time in your schedule for recording or filming. Also, in seeking feedback, ask reviewers to comment on your plans for using sounds or images.

Writing your literacy narrative



What story will you tell? You can't write about every reading or writing experience or every influential person. Find one interesting experience to focus your narrative. Generate ideas with questions such as the following:

- What challenges have you confronted as a reader or a writer?
- Who were the people who nurtured (or delayed) your reading or writing development?
- What are your best or worst childhood memories of reading or writing?
- What images do you associate with learning to read or write?
- What is significant about the story you want to tell? What larger point do you want readers to take away from your narrative?



Figure out the best way to tell your story. A narrative isn't a list of "this happened" and then "that happened." It is a focused story with its own logic and order. You don't need to start chronologically. Experiment: What happens if you start in the middle of the story or work in reverse? Try to come up with a tentative organization, and then start to draft.



Ask reviewers for specific feedback. Here are some questions to guide their comments:

- What main idea do readers take away from your story? Ask them to summarize this idea in one sentence.
- Is the narrative focused around the main idea?
- Are the details vivid? Sufficient? Where might you convey your story more clearly? Would it help to add dialogue? Would visuals deepen the impact of your story?
- Does your introduction bring readers into the world of your story?
- Does your conclusion provide a sense of the story's importance?



TIP: Save your notes, drafts, and reviewers' comments for possible use in your portfolio. The more you have assembled, the more you have to choose from to represent your best work. Keep your documents organized in a paper or electronic file system for easy access. (See 1h.)

Reflection—the process of stepping back periodically to examine your decisions, preferences, strengths, and challenges as a writer—helps you recognize your growth as a writer and is the backbone of portfolio keeping.

When you submit your portfolio for a final evaluation or reading, you may be asked to include a reflective opening statement—a cover letter, an introduction, a preface, a memo, or an essay. Whatever form your reflective piece takes, it could be your most important writing in the course. Reflective writing allows you to do the following:

- show that you can identify the strengths and weaknesses of your writing
- comment on the progress you've made in the course
- · understand your own writing process
- demonstrate that you've made good writing decisions
- comment on how you might use skills developed in or experiences from your writing course in other courses where writing is assigned

Your instructor will expect you to reflect, too, on how *specific* pieces in the portfolio show your development as a writer.

Check with your instructor about the guidelines for your reflective opening statement.

hackerhandbooks.com/bedhandbook

C The writing process > Sample student writing

> Bonilla, Sample Reflective Letter for a Portfolio (reflective writing)



Preparing a portfolio; reflecting on your writing

81

7.com

SAMPLE REFLECTIVE LETTER FOR A PORTFOLIO

Bonilla 1

2e

December 11, 2012 Professor Todd Andersen Humanities Department Johnson State College

Dear Professor Andersen.

This semester has been more challenging than I had anticipated. I have always been a good writer, but I discovered this semester that I Bonilla wrote had to stretch myself in ways that weren't always comfortable. I learned that if I wanted to reach my readers. I needed to understand that not everyone sees the world the way I do. I needed to work with my peers and write multiple drafts to understand that a first draft is just a place to start. I have chosen three pieces of writing for my portfolio: "Negi and the Other Girl: Nicknames and Identity," "School Choice Is a Bad Choice," and "Flat-footed Advertising," Each shows my growth as a writer in different ways, and the final piece was my favorite assignment of the semester.

The peer review sessions that our class held in October helped me with my analytical response paper. My group and I chose to write about "Jibara," by Esmeralda Santiago, for the Identity unit. My first and second drafts were unfocused. I spent my first draft basically retelling the events of the essay. I think I got stuck doing that because the details of Santiago's essay are so interesting-the biting termites, the burning metal, and the jibara songs on the radio-and because I didn't understand the differences between summary and analysis. My real progress came when I decided to focus the essay on one image-the mirror hanging in Santiago's small house, a mirror that was hung too high growth.

Reflective writing can take various forms. her reflection as a letter.

Reflective writing often calls for first person ("I").

Bonilla lists the pieces included in her portfolio by title.

Bonilla comments on a specific area of

www.ebook777.com

Revising, editing, and reflecting

(S ==

2e

Bonilla 2

for her to look into. Finding a focus helped me move from listing the events of the essay to interpreting those events. I thought my peers would love my first draft, but they found it confusing. Some of their comments were hard to take, but their feedback (and all the peer feedback I received this semester) helped me see my words through a reader's eyes.

Even in the reflective document, Bonilla includes elements of good college writing, such as using transitions.

tree e

82

While my Identity paper shows my struggle with focus, my next paper shows my struggle with argument. For my argument essay, I wrote about charter schools. My position is that the existence of charter schools weakens the quality of public schools. In my first draft, my lines of argument were not in the best order. When I revised, I ended the paper with my most powerful argument: Because they refuse to adopt open enrollment policies and are unwilling to admit students with severe learning or behavior problems, charter schools are elitist. While revising, I also introduced a counterargument in my final draft because our class discussion showed me that many of my peers disagree with me. To persuade them, I needed to address their arguments in favor of charter schools. My essay is stronger because I acknowledged that both the proponents and opponents of abandoning charters want improved education for America's children. It took me a while to understand that including counterarguments would actually make my argument more convincing, especially to readers who don't already agree with me. Understanding the importance of counterargument helped me with other writing I did in this course, and it will help me in the writing I do for my major, political science.

Bonilla reflects on how skills from her writing course will carry over to other courses.

Another stretch for me this semester was seeing visuals as texts that are worth more than a five-second response. The final assignment was my favorite because it involved a number of



Preparing a portfolio; reflecting on your writing

Bonilla 3

2e

surprises. I wasn't so much surprised by the idea that ads make arguments because I understand that they are designed to persuade consumers. What was surprising was being able to see all the elements of a visual and write about how they work together to convey a clear message. For my essay "Flat-footed Advertising," I chose the EAS Performance Nutrition ad "The New Theory of Evolution for Women." In my summary of the ad, I noted that the woman who follows the EAS program for twelve weeks and "evolves" is compared to modern humans and our evolution from apes as shown in the classic 1966 March of Progress illustration (Howell 41). It was these familiar poses of "Nicolle," the woman in the image, that drew me to study this ad.

In my first draft, I made all of the obvious points, looking only literally at the comparison and almost congratulating the company on such a clever use of a classic scientific drawing. Your comments on my draft were a little unsettling because you asked me "So what?"-why would my ideas matter to a reader? You pushed me to consider the ad's assumptions and to question the meaning of the word evolve. In my revised essay, I argue that even though Nicolle is portrayed as powerful, satisfied, and "fully evolved," the EAS ad campaign rests on the assumption that performance is best measured by physical milestones. In the end, an ad that is meant to pay homage to woman's strength is in fact demeaning. My essay evolved from draft to draft because I allowed my thinking to change and develop as I revised. I've never revised as much as I did with this final assignment. I actually cared about this essay and I wanted to show my readers why my argument mattered.

The expectations for college writing are different from those for high school writing. I believe that my portfolio pieces show that I

Bonilla mentions how comments on her draft helped her revise.

In her conclusion, Bonilla summarizes her growth in the course.

www.ebook777.com

7.com

Writing Guide Reflective Letter

A **reflective letter** gives you an opportunity to introduce yourself as a writer, to show your progress and key decisions, and to introduce the contents of a portfolio. A sample reflective letter begins on page 81.

Key features

- First-person perspective (/) gives a reflective statement its individuality and authenticity. You are the writer; you are introducing your work and explaining your choices.
- A thoughtful tone shows you examining and learning from your experiences and evaluating your strengths and limitations as a writer. Your honest assessment of your work shows that you are a trustworthy and sincere interpreter of your progress.
- A focused opening statement provides readers with specific details to understand the contents and organization of your portfolio.
- Acknowledgment of the assistance you received shows that you are responsible to readers and reviewers.

Thinking ahead: Presenting or publishing

You may have some flexibility in how you present or publish a reflective piece for your portfolio. Some instructors require a formal essay; others may ask for a letter. Still others may invite you to submit an audio file. If you are submitting an e-portfolio, chances are that your instructor will require your reflective statement in digital form. If you're publishing for the Web, you may want to insert headings for easier navigation.

Writing your reflective letter



Generate ideas by brainstorming responses to questions such as the following:

- Which piece of writing is your best entry? What does it illustrate about you as a writer, student, or researcher?
- How do the selections in your portfolio illustrate your strengths or challenges?
- What do you learn about your development when you compare your early drafts with your final drafts?
- What do your drafts reveal about your revision process? Examine in detail the revisions you made to one key piece and the changes you want readers to notice.
- How will you use the skills and experiences from your writing course in future courses?



Follow the guidelines given for the form of your reflective statement — an essay, a cover letter, a memo—and focus your reflections to avoid a list-like structure. Experiment with head-ings and various chronological or thematic groupings. Ask: What have I learned—and how?



Ask reviewers for specific feedback. Here are some questions to guide their comments:

- What major idea do readers take away from your reflective statement? Can they summarize it in one sentence?
- Where in your piece do readers want more reflection and more detailed explanations?
- Is your reflective statement focused and organized?
- Have you used specific passages from drafts, feedback, or other documents from your portfolio to illustrate your reflections?
- Have you explained how you will apply what you learned to future writing assignments?
- What added details might give readers a fuller perspective of your development and your accomplishments in the course?



Revising, editing, and reflecting

Bonilla 4

finished this course as a stronger writer. I have learned to take risks in my writing and to use the feedback from you and my peers, and now I know how to acknowledge the points of view of my audience to be more persuasive. I'm glad to have had the chance to write a reflection at the end of the course. I hope you enjoy reading this portfolio and seeing the evolution of my work this semester.

Sincerely,

Lucy Bonilla

(S ==

Lucy Bonilla

^{rev} 2e

free e



3

Building effective paragraphs

Except for special-purpose paragraphs, such as introductions and conclusions (see 1e and 1g), paragraphs are clusters of information supporting an essay's main point (or advancing a story's action). Aim for paragraphs that are clearly focused, well developed, organized, coherent, and neither too long nor too short for easy reading. Note that there is no ideal length for a paragraph, but your instructor may have specific guidelines.

3a Focus on a main point.

A paragraph should be unified around a main point. The point should be clear to readers, and all sentences in the paragraph should relate to it.

Stating the main point in a topic sentence

As readers move into a paragraph, they need to know where they are—in relation to the whole essay—and what to expect in the sentences to come. A good topic sentence, a one-sentence summary of the paragraph's main point, acts as a signpost pointing in two directions: backward toward the thesis of the essay and forward toward the body of the paragraph.

Like a thesis statement (see 1c), a topic sentence is more general than the material supporting it. Usually the topic sentence (highlighted in the following example) comes first in the paragraph.

hackerhandbooks.com/bedhandbook
The writing process > As you write: Creating unity



(S ==>

All living creatures manage some form of communication. The dance patterns of bees in their hive help to point the way to distant flower fields or announce successful foraging. Male stickleback fish regularly swim upside-down to indicate outrage in a courtship contest. Male deer and lemurs mark territorial ownership by rubbing their own body secretions on boundary stones or trees. Everyone has seen a frightened dog put his tail between his legs and run in panic. We, too, use gestures, expressions, postures, and movement to give our words point. — Olivia Vlahos, *Human Beginnings*

www.ebook777.com

Sometimes the topic sentence is introduced by a transitional sentence linking it to earlier material. In the following paragraph, the topic sentence has been delayed to allow for a transition.

But flowers are not the only source of spectacle in the wilderness. An opportunity for late color is provided by the berries of wildflowers, shrubs, and trees. Baneberry presents its tiny white flowers in spring but in late summer bursts forth with clusters of red berries. Bunchberry, a ground-cover plant, puts out red berries in the fall, and the red berries of wintergreen last from autumn well into the winter. In California, the bright red, fist-sized clusters of Christmas berries can be seen growing beside highways for up to six months of the year.

- James Crockett et al., Wildflower Gardening

To hook readers, writers are sometimes tempted to begin paragraphs with vivid quotations or compelling statistics from a source. A topic sentence in the writer's own words, however, can remind readers of the claim of the paper, advance the argument, and introduce the evidence from a source. In the following paragraph on the effects of the 2010 oil spill in the Gulf of Mexico, the writer uses a topic sentence (highlighted) to state that the extent of the threat is unknown before quoting three sources that illustrate her point.

To date, the full ramifications [of the oil spill] remain a question mark. An August report from the National Oceanic

88

^{par} 3a

free e



Focusing on a main point

, COM

89

^{par} **3a**

and Atmospheric Administration estimated that 75 percent of the oil had "either evaporated or been burned, skimmed, recovered from the wellhead, or dispersed." However, Woods Hole Oceanographic Institution researchers reported that a 1.2-mile-wide, 650-foot-high plume caused by the spill "had and will persist for some time." And University of Georgia scientists concluded that almost 80 percent of the released oil hadn't been recovered and "remains a threat to the ecosystem." — Michele Berger, "Volunteer Army"

Occasionally the topic sentence may be withheld until the end of the paragraph—but only if the earlier sentences hang together so well that readers perceive their direction, if not their exact point.

Sticking to the point

Sentences that do not support the topic sentence destroy the unity of a paragraph. If the paragraph is otherwise focused, such sentences can simply be deleted or perhaps moved elsewhere. In the following paragraph describing the inadequate facilities in a high school, the information about the chemistry instructor (highlighted) is clearly off the point.

As the result of tax cuts, the educational facilities of Lincoln High School have reached an all-time low. Some of the books date back to 1990 and have long since shed their covers. The few computers in working order must share one printer. The lack of lab equipment makes it necessary for four or five students to work at one table, with most watching rather than performing experiments. Also, the chemistry instructor left to have a baby at the beginning of the semester, and most of the students don't like the substitute. As for the furniture, many of the upright chairs have become recliners, and the desk legs are so unbalanced that they play seesaw on the floor.





Building effective paragraphs

EXERCISE 3-1 Underline the topic sentence in the following paragraph and cross out any material that does not clarify or develop the central idea. *More practice:* C

Quilt making has served as an important means of social, political, and artistic expression for women. In the nineteenth century, quilting circles provided one of the few opportunities for women to forge social bonds outside of their families. Once a week or more, they came together to sew as well as trade small talk, advice, and news. They used dyed cotton fabrics much like the fabrics guilters use today; surprisingly, guilters' basic materials haven't changed that much over the years. Sometimes the women joined their efforts in support of a political cause, making guilts that would be raffled to raise money for temperance societies, hospitals for sick and wounded soldiers, and the fight against slavery. Quilt making also afforded women a means of artistic expression at a time when they had few other creative outlets. Within their socially acceptable roles as homemakers, many guilters subtly pushed back at the restrictions placed on them by experimenting with color, design, and technique.

3b Develop the main point.

Though an occasional short paragraph is fine, particularly if it functions as a transition or emphasizes a point, a series of brief paragraphs suggests inadequate development. How much development is enough? That varies, depending on the writer's purpose and audience.

For example, when health columnist Jane Brody wrote a paragraph attempting to convince readers that it is impossible to lose fat quickly, she knew that she would have to present a great deal of evidence because many dieters want to believe the opposite. She did *not* write only the following:

When you think about it, it's impossible to lose—as many diets suggest—10 pounds of *fat* in ten days, even on a total

hackerhandbooks.com/bedhandbook

C The writing process > Exercises: 3–2



Choosing a pattern of organization

7.com

91

^{par} 3c

fast. Even a moderately active person cannot lose so much weight so fast. A less active person hasn't a prayer.

This three-sentence paragraph is too skimpy to be convincing. But the paragraph that Brody did write contains enough evidence to convince even skeptical readers.

When you think about it, it's impossible to lose—as many . . . diets suggest—10 pounds of *fat* in ten days, even on a total fast. A pound of body fat represents 3,500 calories. To lose 1 pound of fat, you must expend 3,500 more calories than you consume. Let's say you weigh 170 pounds and, as a moderately active person, you burn 2,500 calories a day. If your diet contains only 1,500 calories, you'd have an energy deficit of 1,000 calories a day. In a week's time that would add up to a 7,000-calorie deficit, or 2 pounds of real fat. In ten days, the accumulated deficit would represent nearly 3 pounds of lost body fat. Even if you ate nothing at all for ten days and maintained your usual level of activity, your caloric deficit would add up to 25,000 calories. . . . At 3,500 calories per pound of fat, that's still only 7 pounds of lost fat.

- Jane Brody, Jane Brody's Nutrition Book

3c Choose a suitable pattern of organization.

Although paragraphs (and indeed whole essays) may be patterned in any number of ways, certain patterns of organization occur frequently, either alone or in combination: examples and illustrations, narration, description, process, comparison and contrast, analogy, cause and effect, classification and division, and definition. These patterns (sometimes called *methods of development*) have different uses, depending on the writer's subject and purpose.

Examples and illustrations

Examples, perhaps the most common pattern of development, are appropriate whenever the reader might be tempted to ask,



"For example?" Though examples are just selected instances, not a complete catalog, they are enough to suggest the truth of many topic sentences, as in the following paragraph.

Normally my parents abided scrupulously by "The Budget," but several times a year Dad would dip into his battered black strongbox and splurge on some irrational, totally satisfying luxury. Once he bought over a hundred comic books at a flea market, doled out to us thereafter at the tantalizing rate of two a week. He always got a whole flat of pansies, Mom's favorite flower, for us to give her on Mother's Day. One day a boy stopped at our house selling fifty-cent raffle tickets on a sailboat, and Dad bought every ticket the boy had left—three books' worth.

- Connie Hailey, student

Illustrations are extended examples, frequently presented in story form. Because they require several sentences apiece, they are used more sparingly than examples. When well selected, however, they can be a vivid and effective means of developing a point. The writer of the following paragraph uses illustrations to demonstrate that Harriet Tubman, the underground railroad's most famous conductor, was a genius at eluding her pursuers.

Part of [Harriet Tubman's] strategy of conducting was, as in all battle-field operations, the knowledge of how and when to retreat. Numerous allusions have been made to her moves when she suspected that she was in danger. When she feared the party was closely pursued, she would take it for a time on a train southward bound. No one seeing Negroes going in this direction would for an instant suppose them to be fugitives. Once on her return she was at a railroad station. She saw some men reading a poster and she heard one of them reading it aloud. It was a description of her, offering a reward for her capture. She took a southbound train to avert suspicion. At another time when Harriet heard men talking about her, she pretended to



Choosing a pattern of organization

read a book which she carried. One man remarked, "This can't be the woman. The one we want can't read or write." Harriet devoutly hoped the book was right side up.

- Earl Conrad, Harriet Tubman

3c

, COM

93

Narration

A paragraph of narration tells a story or part of a story. Narrative paragraphs are usually arranged in chronological order, but they may also contain flashbacks, interruptions that take the story back to an earlier time. The following paragraph, from Jane Goodall's In the Shadow of Man, recounts one of the author's experiences in the African wild.

One evening when I was wading in the shallows of the lake to pass a rocky outcrop, I suddenly stopped dead as I saw the sinuous black body of a snake in the water. It was all of six feet long, and from the slight hood and the dark stripes at the back of the neck I knew it to be a Storm's water cobra-a deadly reptile for the bite of which there was, at that time, no serum. As I stared at it an incoming wave gently deposited part of its body on one of my feet. I remained motionless, not even breathing, until the wave rolled back into the lake, drawing the snake with it. Then I leaped out of the water as fast as I could, my heart hammering.

- Jane Goodall, In the Shadow of Man

Description

A descriptive paragraph sketches a portrait of a person, place, or thing by using concrete and specific details that appeal to one or more of our senses-sight, sound, smell, taste, and touch. Consider, for example, the following description of the grasshopper invasions that devastated the midwestern landscape in the United States in the late 1860s.



(S ==>

They came like dive bombers out of the west. They came by the millions with the rustle of their wings roaring overhead. They came in waves, like the rolls of the sea, descending with a terrifying speed, breaking now and again like a mighty surf. They came with the force of a williwaw and they formed a huge, ominous, dark brown cloud that eclipsed the sun. They dipped and touched earth, hitting objects and people like hailstones. But they were not hail. These were *live* demons. They popped, snapped, crackled, and roared. They were dark brown, an inch or longer in length, plump in the middle and tapered at the ends. They had transparent wings, slender legs, and two black eyes that flashed with a fierce intelligence.

- Eugene Boe, "Pioneers to Eternity"

www.ebook777.com

Process

free

e

94

^{par} 3c

A process paragraph is structured in chronological order. A writer may choose this pattern either to describe how something is made or done or to explain to readers, step-by-step, how to do something. Here is a paragraph explaining how to perform a "roll cast," a popular fly-fishing technique.

Begin by taking up a suitable stance, with one foot slightly in front of the other and the rod pointing down the line. Then begin a smooth, steady draw, raising your rod hand to just above shoulder height and lifting the rod to the 10:30 or 11:00 position. This steady draw allows a loop of line to form between the rod top and the water. While the line is still moving, raise the rod slightly, then punch it rapidly forward and down. The rod is now flexed and under maximum compression, and the line follows its path, bellying out slightly behind you and coming off the water close to your feet. As you power the rod down through the 3:00 position, the belly of line will roll forward. Follow through smoothly so that the line unfolds and straightens above the water.

- The Dorling Kindersley Encyclopedia of Fishing



Choosing a pattern of organization

<u>.com</u>

95

par **3c**

Comparison and contrast

To compare two subjects is to draw attention to their similarities, although the word *compare* also has a broader meaning that includes a consideration of differences. To contrast is to focus only on differences.

Whether a paragraph stresses similarities or differences, it may be patterned in one of two ways. The two subjects may be presented one at a time, as in the following paragraph of contrast.

So Grant and Lee were in complete contrast, representing two diametrically opposed elements in American life. Grant was the modern man emerging; beyond him, ready to come on the stage, was the great age of steel and machinery, of crowded cities and a restless, burgeoning vitality. Lee might have ridden down from the old age of chivalry, lance in hand, silken banner fluttering over his head. Each man was the perfect champion of his cause, drawing both his strengths and his weaknesses from the people he led.

- Bruce Catton, "Grant and Lee: A Study in Contrasts"

Or a paragraph may proceed point by point, treating the two subjects together, one aspect at a time. The following paragraph uses the point-by-point method to contrast speeches given by Abraham Lincoln in 1860 and Barack Obama in 2008.

Two men, two speeches. The men, both lawyers, both from Illinois, were seeking the presidency, despite what seemed their crippling connection with extremists. Each was young by modern standards for a president. Abraham Lincoln had turned fifty-one just five days before delivering his speech. Barack Obama was forty-six when he gave his. Their political experience was mainly provincial, in the Illinois legislature for both of them, and they had received little exposure at the national level—two years in the House of Representatives for Lincoln, four years in the Senate for Obama. Yet each was seeking his party's nomination against a New York senator of longer



Building effective paragraphs

standing and greater prior reputation—Lincoln against Senator William Seward, Obama against Senator Hillary Clinton. They were both known for having opposed an initially popular war—Lincoln against President Polk's Mexican War, raised on the basis of a fictitious provocation; Obama against President Bush's Iraq War, launched on false claims that Saddam Hussein possessed WMDs [weapons of mass destruction] and had made an alliance with Osama bin Laden.

- Garry Wills, "Two Speeches on Race"

Analogy

free

e

96

^{par} 3c

Analogies draw comparisons between items that appear to have little in common. Writers turn to analogies for a variety of reasons: to make the unfamiliar seem familiar, to provide a concrete understanding of an abstract topic, to argue a point, or to provoke fresh thoughts or changed feelings about a subject. In the following paragraph, physician Lewis Thomas draws an analogy between the behavior of ants and that of humans.

Ants are so much like human beings as to be an embarrassment. They farm fungi, raise aphids as livestock, launch armies into wars, use chemical sprays to alarm and confuse enemies, capture slaves. The families of weaver ants engage in child labor, holding their larvae like shuttles to spin out the thread that sews the leaves together for their fungus gardens. They exchange information ceaselessly. They do everything but watch television.

- Lewis Thomas, "On Societies as Organisms"

Although analogies can be a powerful tool for illuminating a subject, they should be used with caution in arguments. Just because two things may be alike in one respect, we cannot conclude that they are alike in all respects. (See "false analogy," p. 146.)



Choosing a pattern of organization

<u>.com</u>

97

par **3c**

Cause and effect

When causes and effects are a matter of argument, they are too complex to be reduced to a simple pattern (see p. 146). However, if a writer wishes merely to describe a cause-and-effect relationship that is generally accepted, then the effect may be stated in the topic sentence, with the causes listed in the body of the paragraph.

The fantastic water clarity of the Mount Gambier sinkholes results from several factors. The holes are fed from aquifers holding rainwater that fell decades—even centuries—ago, and that has been filtered through miles of limestone. The high level of calcium that limestone adds causes the silty detritus from dead plants and animals to cling together and settle quickly to the bottom. Abundant bottom vegetation in the shallow sinkholes also helps bind the silt. And the rapid turnover of water prohibits stagnation.

- Hillary Hauser, "Exploring a Sunken Realm in Australia"

Or the paragraph may move from cause to effects, as in this paragraph from a student paper on the effects of the industrial revolution on American farms.

The rise of rail transport in the nineteenth century forever changed American farming—for better and for worse. Farmers who once raised crops and livestock to sustain just their own families could now make a profit by selling their goods in towns and cities miles away. These new markets improved the living standard of struggling farm families and encouraged them to seek out innovations that would increase their profits. On the downside, the competition fostered by the new markets sometimes created hostility among neighboring farm families where there had once been a spirit of cooperation. Those farmers who couldn't compete with their neighbors left farming forever, facing poverty worse than they had ever known. — Chris Mileski, student

(s ==> www.ebook777.com

Building effective paragraphs

Classification and division

^{par} 3c

free e

98

Classification is the grouping of items into categories according to some consistent principle. For example, an elementary school teacher might classify children's books according to their level of difficulty, but a librarian might group them by subject matter. The principle of classification that a writer chooses ultimately depends on the purpose of the classification. The following paragraph classifies species of electric fish.

Scientists sort electric fishes into three categories. The first comprises the strongly electric species like the marine electric rays or the freshwater African electric catfish and South American electric eel. Known since the dawn of history, these deliver a punch strong enough to stun a human. In recent years, biologists have focused on a second category: weakly electric fish in the South American and African rivers that use tiny voltages for communication and navigation. The third group contains sharks, nonelectric rays, and catfish, which do not emit a field but possess sensors that enable them to detect the minute amounts of electricity that leak out of other organisms.

> — Anne and Jack Rudloe, "Electric Warfare: The Fish That Kill with Thunderbolts"

Division takes one item and divides it into parts. As with classification, division should be made according to some consistent principle. The following passage describes the components that make up a baseball.

Like the game itself, a baseball is composed of many layers. One of the delicious joys of childhood is to take apart a baseball and examine the wonders within. You begin by removing the red cotton thread and peeling off the leather cover—which comes from the hide of a Holstein cow and has been tanned, cut, printed, and punched with holes. Beneath the cover is a thin layer of cotton string, followed by several hundred yards of woolen yarn, which makes up the bulk of the ball. Finally,



Making paragraphs coherent

in the middle is a rubber ball, or "pill," which is a little smaller than a golf ball. Slice into the rubber and you'll find the ball's heart—a cork core. The cork is from Portugal, the rubber from southeast Asia, the covers are American, and the balls are assembled in Costa Rica.

- Dan Gutman, The Way Baseball Works

7.com

99

3d

Definition

A definition puts a word or concept into a general class and then provides enough details to distinguish it from others in the same class. In the following paragraph, the writer defines *envy* as a special kind of desire.

Envy is so integral and so painful a part of what animates behavior in market societies that many people have forgotten the full meaning of the word, simplifying it into one of the synonyms of desire. It is that, which may be why it flourishes in market societies: democracies of desire, they might be called, with money for ballots, stuffing permitted. But envy is more or less than desire. It begins with an almost frantic sense of emptiness inside oneself, as if the pump of one's heart were sucking on air. One has to be blind to perceive the emptiness, of course, but that's just what envy is, a selective blindness. *Invidia*, Latin for envy, translates as "non-sight," and Dante has the envious plodding along under cloaks of lead, their eyes sewn shut with leaden wire. What they are blind to is what they have, God-given and humanly nurtured, in themselves.

- Nelson W. Aldrich Jr., Old Money

3d Make paragraphs coherent.

When sentences and paragraphs flow from one to another without discernible bumps, gaps, or shifts, they are said to be



Building effective paragraphs

coherent. Coherence can be improved by strengthening the ties between old information and new. A number of techniques for strengthening those ties are detailed in this section.

Linking ideas clearly

^{par} 3d

free e

100

Readers expect to learn a paragraph's main point in a topic sentence early in the paragraph. Then, as they move into the body of the paragraph, they expect to encounter specific details, facts, or examples that support the topic sentence—either directly or indirectly.

If a sentence does not support the topic sentence directly, readers expect it to support another sentence in the paragraph and therefore to support the topic sentence indirectly. The following paragraph begins with a topic sentence. The highlighted sentences are direct supports, and the rest of the sentences are indirect supports.

Though the open-space classroom works for many children, it is not practical for my son, David. First, David is hyperactive. When he was placed in an open-space classroom, he became distracted and confused. He was tempted to watch the movement going on around him instead of concentrating on his own work. Second, David has a tendency to transpose letters and numbers, a tendency that can be overcome only by individual attention from the instructor. In the open classroom he was moved from teacher to teacher, with each one responsible for a different subject. No single teacher worked with David long enough to diagnose the problem, let alone help him with it. Finally, David is not a highly motivated learner. In the open classroom, he was graded "at his own level," not by criteria for a certain grade. He could receive a B in reading and still be a grade level behind, because he was doing satisfactory work "at his own level." - Margaret Smith, student

Repeating key words

Repetition of key words is an important technique for gaining coherence. To prevent repetitions from becoming dull, you can use variations of a key word (*hike*, *hiker*, *hiking*), pronouns referring to



Making paragraphs coherent

, com

101

^{par} 3d

the word (*gamblers...they*), and synonyms (*run, spring, race, dash*). In the following paragraph describing plots among indentured servants in the seventeenth century, historian Richard Hofstadter binds sentences together by repeating the key word *plots* and echoing it with a variety of synonyms (which are highlighted).

Plots hatched by several servants to run away together occurred mostly in the plantation colonies, and the few recorded servant uprisings were entirely limited to those colonies. Virginia had been forced from its very earliest years to take stringent steps against mutinous plots, and severe punishments for such behavior were recorded. Most servant plots occurred in the seventeenth century: a contemplated uprising was nipped in the bud in York County in 1661; apparently led by some left-wing offshoots of the Great Rebellion, servants plotted an insurrection in Gloucester County in 1663, and four leaders were condemned and executed; some discontented servants apparently joined Bacon's Rebellion in the 1670's. In the 1680's the planters became newly apprehensive of discontent among the servants "owing to their great necessities and want of clothes," and it was feared they would rise up and plunder the storehouses and ships; in 1682 there were plant-cutting riots in which servants and laborers, as well as some planters, took part. - Richard Hofstadter, America at 1750

Using parallel structures

Parallel structures are frequently used within sentences to underscore the similarity of ideas (see 9). They may also be used to bind together a series of sentences expressing similar information. In the following passage describing folk beliefs, anthropologist Margaret Mead presents similar information in parallel grammatical form.

Actually, almost every day, even in the most sophisticated home, something is likely to happen that evokes the memory of some old folk belief. The salt spills. A knife falls to the floor. Your nose tickles. Then perhaps, with a slightly embarrassed smile, the person who spilled the salt tosses a pinch over his left



free e

102

Building effective paragraphs

shoulder. Or someone recites the old rhyme, "Knife falls, gentleman calls." Or as you rub your nose you think, That means a letter. I wonder who's writing?

- Margaret Mead, "New Superstitions for Old"

Maintaining consistency

Coherence suffers whenever a draft shifts confusingly from one point of view to another or from one verb tense to another. (See 13.) In addition, coherence can suffer when new information is introduced with the subject of each sentence. As a rule, a sentence's subject should echo a subject or an object in the previous sentence.

Providing transitions

Transitions help readers move from sentence to sentence; they also alert readers to more global connections of ideas-those between paragraphs or even larger blocks of text.

Sentence-level transitions Certain words and phrases signal connections between (or within) sentences. Frequently used transitions are included in the chart on page 104.

Skilled writers use transitional expressions with care, making sure, for example, not to use *consequently* when *also* would be more precise. They are also careful to select transitions with an appropriate tone, perhaps preferring so to thus in an informal piece, *in summary* to *in short* for a scholarly essay.

In the following paragraph, taken from an argument that dinosaurs had the "'right-sized' brains for reptiles of their body size," biologist Stephen Jay Gould uses transitions (highlighted) with skill.

I don't wish to deny that the flattened, minuscule head of large bodied Stegosaurus houses little brain from our subjective, top-heavy perspective, but I do wish to assert that we should not expect more of the beast. First of all, large animals have relatively smaller brains than related, small animals. The correlation of brain size with body size among kindred animals (all reptiles, all mammals, for example) is remarkably regular. As we move from



7.com

103

par **3d**

Making paragraphs coherent

Academic English

Choose transitions carefully and vary them appropriately. Each transition has a different meaning (see the chart on p. 104). If you do not use a transition with an appropriate meaning, you might confuse your readers.

Although taking eight o'clock classes may seem

unappealing, coming to school early has its advantages. For example. Moreover, students who arrive early typically avoid Λ

the worst traffic and find the best parking spaces.

small to large animals, from mice to elephants or small lizards to Komodo dragons, brain size increases, but not so fast as body size. In other words, bodies grow faster than brains, and large animals have low ratios of brain weight to body weight. In fact, brains grow only about two-thirds as fast as bodies. Since we have no reason to believe that large animals are consistently stupider than their smaller relatives, we must conclude that large animals require relatively less brain to do as well as smaller animals. If we do not recognize this relationship, we are likely to underestimate the mental power of very large animals, dinosaurs in particular. - Stephen Jay Gould, "Were Dinosaurs Dumb?"

Paragraph-level transitions Paragraph-level transitions usually link the *first* sentence of a new paragraph with the *first* sentence of the previous paragraph. In other words, the topic sentences signal global connections.

Look for opportunities to allude to the subject of a previous paragraph (as summed up in its topic sentence) in the topic sentence of the next one. In his essay "Little Green Lies," Jonathan

hackerhandbooks.com/bedhandbook

C The writing process > As you write: Using transitions

C The writing process > Exercises: 3–3





Building effective paragraphs

Common transitions

^{par} 3d

free

104

To show addition: and, also, besides, further, furthermore, in addition, moreover, next, too, first, second

To give examples: for example, for instance, to illustrate, in fact, specifically

To compare: also, in the same manner, similarly, likewise

To contrast: but, however, on the other hand, in contrast, nevertheless, still, even though, on the contrary, yet, although

To summarize or conclude: in short, in summary, in conclusion, to sum up, therefore

To show time: after, as, before, next, during, later, finally, meanwhile, then, when, while, immediately

To show place or direction: above, below, beyond, nearby, opposite, close, to the left

To indicate logical relationship: if, so, therefore, consequently, thus, as a result, for this reason, because, since

H. Adler uses this strategy in the following topic sentences, which appear in a passage describing the benefits of plastic packaging.

Consider aseptic packaging, the synthetic packaging) for the "juice boxes" so many children bring to school with their lunch. One criticism of aseptic packaging is that it is nearly impossible to recycle, yet on almost every other count, aseptic packaging is environmentally preferable to the packaging alternatives. Not only do aseptic containers not require refrigeration to keep their contents from spoiling, but their manufacture requires less than one-10th the energy of making glass bottles.

What is true for juice boxes is also true for other forms of synthetic packaging) The use of polystyrene, which is commonly (and mistakenly) referred to as "Styrofoam," can reduce food waste dramatically due to its insulating properties. (Thanks to these properties, polystyrene cups are much preferred over paper for that morning cup of coffee.) Polystyrene also requires significantly fewer resources to produce than its paper counterpart.



, COM

105

3e

Adjusting paragraph length

Transitions between blocks of text In long essays, you will need to alert readers to connections between blocks of text that are more than one paragraph long. You can do this by inserting transitional sentences or short paragraphs at key points in the essay. Here, for example, is a transitional paragraph from a student research paper. It announces that the first part of the paper (about how apes demonstrate language skills) has come to a close and the second part (about whether they understand grammar) is about to begin.

Although the great apes have demonstrated significant language skills, one central question remains: Can they be taught to use that uniquely human language tool we call grammar, to learn the difference, for instance, between "ape bite human" and "human bite ape"? In other words, can an ape create a sentence?

Another strategy to help readers move from one block of text to another is to insert headings in your essay. Headings, which usually sit above blocks of text, allow you to announce a new topic boldly, without the need for subtle transitions.

3e If necessary, adjust paragraph length.

Most readers feel comfortable reading paragraphs that range between one hundred and two hundred words. Shorter paragraphs require too much starting and stopping, and longer ones strain readers' attention span. There are exceptions to this guideline, however. Paragraphs longer than two hundred words frequently appear in scholarly writing, where scholars explore complex ideas. Paragraphs shorter than one hundred words occur in newspapers because of narrow columns; in informal essays to quicken the pace; and in business writing and Web sites, where readers routinely skim for main ideas.

In an essay, the first and last paragraphs will ordinarily be the introduction and the conclusion. These special-purpose paragraphs are likely to be shorter than the paragraphs in the body of the essay. Typically, the body paragraphs will follow



the essay's outline: one paragraph per point in short essays, several paragraphs per point in longer ones. Some ideas require more development than others, however, so it is best to be flexible. If an idea stretches to a length unreasonable for a paragraph, you should divide the paragraph, even if you have presented comparable points in the essay in single paragraphs.

Paragraph breaks are not always made for strictly logical reasons. Writers use them for the following reasons as well.

REASONS FOR BEGINNING A NEW PARAGRAPH

- to mark off the introduction and the conclusion
- to signal a shift to a new idea
- to indicate an important shift in time or place
- to emphasize a point (by placing it at the beginning or the end, not in the middle, of a paragraph)
- to highlight a contrast
- to signal a change of speakers (in dialogue)
- to provide readers with a needed pause
- to break up text that looks too dense

Beware of using too many short, choppy paragraphs, however. Readers want to see how your ideas connect, and they become irritated when you break their momentum by forcing them to pause every few sentences. Here are some reasons you might have for combining some of the paragraphs in a rough draft.

REASONS FOR COMBINING PARAGRAPHS

- to clarify the essay's organization
- to connect closely related ideas
- to bind together text that looks too choppy

PART II

Academic Reading and Writing

- **4 Reading and writing critically 109** Student writing: Analysis of an article
- 5 Reading and writing about images and multimodal texts 127

Student writing: Analysis of an advertisement

- 6 Reading and writing arguments 141 Student writing: Argument
- 7 Reading and writing about literature 176 Student writing: Literary analysis

107

www.ebook777.com Becoming a College Writer

curiosity engagement responsibility reflection

Engage with the texts you read

"The best way to become a good writer is to become a good reader. The more you take from a reading, the more you have to give as a writer."

- Carolyn Cremona, student, Austin Community College

In college, you'll read a range of texts, and you'll be asked to respond — to write analytically about the texts you read, to argue with their authors, and to offer your insights about what the texts mean. College reading and writing are intertwined. Becoming a college writer requires you to develop a new habit, as Carolyn Cremona suggests: Become an engaged reader.



You might ask, though, "How can I judge the work of a researcher who has spent decades studying a topic?" This is a natural question. After all, these expectations — entering academic conversations and taking positions on topics you are learning about — may be new to you. Commit yourself to reading carefully enough to understand an author's ideas and then reading skeptically enough to question those ideas and talk back to the author.

 Think back to a time when you felt strongly about something you read — in or out of school. What made you react so strongly: The topic? The author's message or method (way of communicating)? Your own values or beliefs?

MORE

Sample annotated reading, page 111 Asking the "So what?" question, page 115 Guidelines for active reading, page 114

108



Reading and writing critically

To become a college writer, you need to become a critical, engaged reader—habitually questioning and conversing with the texts you read. When you read critically, you read with an open, curious, even skeptical mind to understand both what is said and why. You examine a text's assumptions, assess its evidence, and weigh its conclusions. You read and reread to comprehend an author's ideas and what those ideas mean to you. And when you write critically, you respond to a text and its author, with thoughtful questions and personal insights, offering your judgment of *how* the parts of a text contribute to its overall effect.

As you write across the disciplines, you will be asked to read, respond to, and analyze a wide range of complex texts—books, articles, essays, reports, case studies. To write about these texts, you need to read them actively.

4a Read actively.

Reading, like writing, is an active process that happens in steps. Most texts, such as the ones assigned in college, don't yield their meaning with one quick reading. Rather, they require you to read and reread to grasp the gist, the main point, and to comprehend a text's many layers of meaning.

When you read actively, you pay attention to details you would miss if you just skimmed a text and let its words slip past you. First, you read to understand the main ideas. Then you pay attention to your own reactions by making note of what interests, surprises, or puzzles you. Active readers preview a text, annotate it, and then converse with it.

hackerhandbooks.com/bedhandbook

C Academic reading and writing > As you write: Reading actively

(S ==> WV

www.ebook777.com

Reading and writing critically

Previewing a text

texts 4a

free e

110

Previewing—looking quickly through a text before you read helps you understand its basic features and structure. A text's title, for example, may reveal an author's purpose; a text's format or design may reveal what kind of text it is—a book, a report, a policy memo, and so on. As you preview, you can browse for illustrations, scan headings, and gain a sense of the text's subsections. The more you know about a text before you read it, the easier it will be to dig deeper into it.

Annotating a text

Annotating helps you capture and record your responses to a text. As you annotate, you take notes—you jot down questions and reactions in the margins of the text or on electronic or paper sticky notes. You might circle or underline the author's main points or key ideas. Or you might develop your own system of annotating by placing question marks, asterisks, or stars by the text's thesis or major pieces of evidence. Annotating a text will help you make sense of it and answer the basic question "What is this text about?"

As you annotate and think about a text, you are starting to write about it. Responding with notes helps you frame what *you* want to say about the author's ideas or questions you want to address in response to the text. On a second or third reading, you may notice contradictions—statements the author makes that, put side-by-side, just don't seem to make sense—or surprising insights that may lead to further investigation. Each rereading will raise new questions and lead to a better understanding of the text.

The following example shows how one student, Emilia Sanchez, annotated an article from CQ Researcher, a newsletter about social and political issues.



Reading written texts actively

ANNOTATED ARTICLE

Big Box Stores Are Bad for Main Street

BETSY TAYLOR

Opening strategythe problem is not x, it's y.

There is plenty of reason to be concerned about the proliferation of Wal-Marts and other so-called "big box" stores. The question, however, is not whether or not these types of stores create jobs (although several studies claim they produce a net job loss in local communities) or whether they ultimately save consumers money. The real concern about having a 25-acre slab of concrete with a 100,000 square foot box of stuff land on a town is whether it's good for a community's soul. The worst thing about "big boxes" is

Lumps all big boxes together.

Assumes all small businesses are attentive.

that they have a tendency to produce Ross Perot's famous "big sucking sound"-sucking the life out of cities and small towns across the country. On the other hand, small businesses are great for a community. They offer more personal service; they won't threaten to pack up and leave town if they don't get tax breaks, free roads and other blandishments; and small-business owners are much more responsive to a customer's needs. (Ever try to complain about bad service or poor quality products to the president of Home Depot?)

Yet, if big boxes are so bad, why are they so successful? One glaring reason is that we've become a nation of hyper-consumers, and the big-box boys know this. Downtown shopping districts comprised of small businesses take some of the efficiency out of overconsumption. There's all that hassle of having to travel from store to store, and

Sentimental what is a community's soul? I would think job security and a strong economy are better for a community's "soul" than small stores that have to lay people off or close.

4a

7.com

111

Logic problem? Why couldn't customer complain to store manager?

True?



Reading and writing critically

(S ==>

Taylor wishes for a time that is long gone or never was.

texts **4**a

free e

112

having to pull out your credit card so many times. Occasionally, we even find ourselves chatting with the shopkeeper, wandering into a coffee shop to visit with a friend or otherwise wasting precious time that could be spent on acquiring more stuff.

But let's face it—bustling, thriving city centers are fun. They breathe life into a community. They allow cities and towns to stand out from each other. They provide an atmosphere for people to interact with each other that just cannot be found at Target, or Wal-Mart or Home Depot. Author's either/ or thinking isn't working. Stores like Home Depot try to encourage a community feel.

Community vs. economy. What about prices?

Ends with emotional appeal. This appeal seems too simplistic. Is it anti-American to be against having a retail giant set up shop in one's community? Some people would say so. On the other hand, if you board up Main Street, what's left of America?

Conversing with a text

Conversing with a text—or talking back to a text and its author—helps you move beyond your initial notes to draw conclusions about what you've read. Perhaps you ask additional questions, point out something that doesn't make sense, or use the author's points to spark related ideas. As you talk back to a text, you dig a little deeper into it. You look more closely at how the author works through a topic, and you judge the author's evidence and conclusions. Conversing takes your notes to the next level—and is especially helpful when you have to write about a text. For example, student writer Emilia Sanchez noticed on a first reading that her assigned text closed with an emotional appeal. On a second reading, she questioned whether that emotional appeal worked or whether it was really too simplistic.

Many writers use a **double-entry notebook** to converse with a text and its author. To create one, draw a line down the



Reading written texts actively

center of a notebook page. On the left side, record what the author says; include quotations, sentences, and key terms from the text. On the right side, record your observations and questions. This is your opportunity to converse with an author and to generate ideas. With each rereading of a text, you can return to your notebook to add new insights or questions.

A double-entry notebook allows you to begin to see the difference between what a text says and what it means and to visualize the conversation between you and the author as it develops.

Ideas from the text	My responses
"The question, however, is not whether or not these types of stores create jobs (although several studies claim they produce a net job loss in local communities) or whether they ultimately save consumers money" (1011).	Why are big-box stores bad if they create jobs or save people money? Taylor dismisses these possibilities without acknowledging their importance. My family needs to save money and needs jobs more than "chatting with the shopkeeper" (1011).
"The real concern is whether [big-box stores are] good for a community's soul" (1011). "[S]mall businesses are great for a community" (1011).	Taylor is missing something here. Are all big-box stores bad? Are all small businesses great? Would getting rid of big- box stores save the "soul" of America? Is Main Street the "soul" of America? Taylor sounds overly sentimental. She assumes that people spend more money because they shop at big-box stores. And she assumes that small businesses are always better for consumers.

Here is an excerpt from student writer Emilia Sanchez's double-entry notebook.

NOTE: To create a digital double-entry notebook, you can use a table or text boxes in a word processing program.

USING SOURCES RESPONSIBLY: Remember to put quotation marks around words you have copied and to keep an accurate record of page numbers for quotations as well as for ideas you have noted on the left side.

www.ebook777.com

4a

7.com





Reading and writing critically

Guidelines for active reading

Preview a written text.

- Who is the author? What are the author's credentials?
- What is the author's purpose: To inform? To persuade? To call to action?
- Who is the expected audience?
- When was the text written? Where was it published?
- What kind of text is it: A book? A report? A scholarly article? A policy memo?
- Does the text have illustrations, charts, or photos? Is it divided into subsections?

Annotate a written text.

- What surprises, puzzles, or intrigues you about the text?
- What question does the text attempt to answer? Or what problem does it attempt to solve?
- What is the author's thesis, or central claim?
- What type of evidence does the author provide to support the thesis? How persuasive is this evidence?

Converse with a written text.

- What are the strengths and limitations of the text?
- Has the author drawn conclusions that you want to question? Do you have a different interpretation of the evidence?
- Does the text raise questions that it does not answer?
- Does the author consider opposing points of view? Does the author seem to treat sources fairly?

Ask the "So what?" question.

- Why does the author's thesis need to be argued, explained, or explored? What's at stake?
- What has the author overlooked or failed to consider in presenting this thesis? What's missing?

114

4a

free e



,COM

115

4b

Outlining a written text

GUIDELINES FOR ACTIVE READING (cont.)

- Could a reasonable person draw different conclusions about the issue?
- To put an author's thesis to the "So what?" test. use phrases like the following: The author overlooks this important point: . . . and The author's argument is convincing because....

Asking the "So what?" question

As you read and annotate a text, make sure you understand its thesis, or central idea. Ask yourself: "What is the author's thesis?" Then put the author's thesis to the "So what?" test: "Why does this thesis matter? Why does it need to be argued?" Perhaps you'll conclude that the thesis is too obvious and doesn't matter at all-or that it matters so much that you feel the author stopped short and overlooked key details. You'll be in a stronger position to analyze a text after putting its thesis to the "So what?" test.

4b Outline a text to identify main ideas.

You are probably familiar with using an outline as a planning tool to help you organize your ideas. An outline is a useful tool for reading, too. Outlining a text-identifying its main idea and major parts-can be an important step in your reading process.

As you outline, look closely for a text's thesis statement (main idea) and topic sentences because they serve as important signposts for readers. A thesis statement often appears in the introduction, usually in the first or second paragraph. Topic sentences often can be found at the beginning of body paragraphs, where they announce a shift to a new idea. (See 1e and 3a.)



Put the author's thesis and key points in your own words. Here, for example, are the points Emilia Sanchez identified as she prepared to write her summary and analysis of the text printed on page 111. Notice that Sanchez does not simply trace the author's ideas paragraph by paragraph; instead, she sums up the article's central points.

OUTLINE OF "BIG BOX STORES ARE BAD FOR MAIN STREET"

Thesis: Whether or not they take jobs away from a community or offer low prices to consumers, we should be worried about "big-box" stores like Wal-Mart, Target, and Home Depot because they harm communities by taking the life out of downtown shopping districts.

- I. Small businesses are better for cities and towns than big-box stores are.
 - A. Small businesses offer personal service; big-box stores do not.
 - B. Small businesses don't make demands on community resources as big-box stores do.
 - C. Small businesses respond to customer concerns; big-box stores do not.
- II. Big-box stores are successful because they cater to consumption at the expense of benefits to the community.
 - A. Buying everything in one place is convenient.
 - B. Shopping at small businesses may be inefficient, but it provides opportunities for socializing.
 - C. Downtown shopping districts give each city or town a special identity.

Conclusion: Although some people say that it's anti-American to oppose big-box stores, actually these stores threaten the communities that make up America by encouraging buying at the expense of the traditional interactions of Main Street.





Outlining a written text

117

4b

7.com

Reading online

For many college assignments, you will be asked to read online sources. Research has shown that readers tend to skim and browse online texts rather than read them carefully. On the Web, it is easy to become distracted. And when you skim a text, you are less likely to remember what you have read and less inclined to reread to grasp layers of meaning.

The following strategies will help you read critically online.

Read slowly. Focus and concentration are the goals of all reading, but online readers need to work against the tendency to skim. Instead of sweeping your eyes across the page, consciously slow down the pace of your reading to focus on each sentence.

Avoid multitasking. Close other applications, especially e-mail and social media. If you follow a link for background or the definition of a term, return to the text immediately.

Annotate electronically. You can take notes and record guestions on electronic texts. In a print-formatted electronic document (such as a PDF version of an article), you can use the highlighting features in your PDF reader. You might also use electronic sticky notes or the comment feature in your word processing program.

Print the text. You may want to save a text to a hard drive, USB drive, or network and then print it (making sure to record information about the source for proper citation later). Once you print it, you can easily annotate it.

www.ebook777.com

Reading and writing critically

4c Summarize to deepen your understanding.

Your goal in summarizing a text is to state the work's main ideas and key points simply, objectively, and accurately in your own words. Writing a summary does not require you to judge the author's ideas; it requires you to *understand* the author's ideas.

(S ==

texts **4c**

MAKING THE MOST OF YOUR HANDBOOK

Knowing how to summarize a source is a key research skill.

 Using summaries in researched writing: 51c

Whereas in an outline you x-ray a text to see its major parts, in a summary you flesh out the parts to demonstrate your understanding of what they say. In summarizing, you condense information, put an author's ideas in your own words, and test your understanding of what a text says. If you have sketched a brief outline of the text (see 4b), refer to it as you draft your summary.

Following is Emilia Sanchez's summary of the article that is printed on page 111.

In her essay "Big Box Stores Are Bad for Main Street," Betsy Taylor argues that chain stores harm communities by taking the life out of downtown shopping districts. Explaining that a community's "soul" is more important than low prices or consumer convenience, she argues that small businesses are better than stores like Home Depot and Target because they emphasize personal interactions and don't place demands on a community's resources. Taylor asserts that big-box stores are successful because "we've become a nation of hyper-consumers" (1011), although the convenience of shopping in these stores comes at the expense of benefits to the community. She concludes by suggesting that it's not "anti-American" to oppose bigbox stores because the damage they inflict on downtown shopping districts extends to America itself.

-Emilia Sanchez, student

118

free e



Analyzing a written text

119

4d

.com

Guidelines for writing a summary

- In the first sentence, mention the title of the text, the name of the author, and the author's thesis.
- Maintain a neutral tone; be objective.
- As you present the author's ideas, use the third-person point of view and the present tense: Taylor argues. . . . (If you are writing in APA style, see 60b.)
- Keep your focus on the text. Don't state the author's ideas as if they were your own.
- Put all or most of your summary in your own words; if you borrow a phrase or a sentence from the text, put it in quotation marks and give the page number in parentheses.
- Limit yourself to presenting the text's key points.
- Be concise: make every word count.

4d Analyze to demonstrate your critical reading.

Whereas a summary most often answers the question of *what* a text says, an analysis looks at how a text conveys its main idea. As you read and reread a text-previewing, annotating, and conversing-you are forming a judgment of it. When you analyze that text, you say to readers: "Here's my reading of this text. This is what the text means and

MAKING THE MOST OF YOUR HANDBOOK

Writing about a text often requires you to quote directly from the text.

Guidelines for using quotation marks: 51c

why it matters." Assignments calling for an analysis of a text vary widely, but they usually ask you to look at how the text's parts contribute to its central argument or purpose, often with the aim of judging its evidence or overall effect.

Balancing summary with analysis

If you have written a summary of a text, you may find it useful to refer to the main points of the summary as you write your analysis. Your readers may or may not be familiar with



the text you are analyzing, so you need to summarize the text briefly to help readers understand the basis of your analysis. The following strategies will help you balance summary with analysis.

- Remember that readers are interested in your ideas about a text.
- Pose questions that lead to an interpretation or a judgment of a text rather than to a summary. The questions on pages 114–15 can help steer you away from summary and toward analysis.
- Focus your analysis on the text's thesis and main ideas or some prominent feature of the reading.
- Pay attention to your topic sentences to make sure they signal analysis.
- Ask reviewers to give you feedback: Do you summarize too much and need to analyze more?

Here is an example of how student writer Emilia Sanchez balances summary with analysis in her essay about Betsy Taylor's article (see p. 111). Before stating her thesis, Sanchez summarizes the article's purpose and central idea.

[In her essay "Big Box Stores Are Bad for Main Street," Betsy Taylor focuses not on the economic effects of large chain stores but on the effects these stores have on the "soul" of America. She argues that stores like Home Depot, Target, and Wal-Mart are bad for America because they draw people out of downtown shopping districts and cause them to focus on consumption. In contrast, she believes that small businesses are good for America because they provide personal attention, encourage community interaction, and make each city and town unique.] [But Taylor's argument is unconvincing because it is based on sentimentality—on idealized images of a quaint Main Street—rather than on the roles that businesses play in consumers' lives and communities.]

Summary

Analysis



Analyzing a written text

Drafting an analytical thesis statement

An effective thesis statement for analytical writing responds to a question about a text or tries to resolve a problem in the text. Remember that your thesis shouldn't state what the reading is about. Your thesis presents your judgment of the text's argument.

If Emilia Sanchez had started her analysis of "Big Box Stores Are Bad for Main Street" (p. 111) with the following thesis statement, she merely would have repeated the main idea of the article.

MAKING THE MOST OF YOUR HANDBOOK

4d

<u>.com</u>

121

When you analyze a text, vou weave words and ideas from the source into your own writing.

- Quoting or paraphrasing: 55a (MLA), 60a (APA), 63c (Chicago)
- Using signal phrases: 55b (MLA), 60b (APA), 63c (Chicago)

INEFFECTIVE THESIS STATEMENT: Big-box stores such as Wal-Mart and Home Depot promote consumerism by offering endless goods at low prices, but they do nothing to promote community.

Sanchez wrote the following thesis statement, which offers her judgment of Taylor's argument.

EFFECTIVE THESIS STATEMENT: By ignoring the complex economic relationship between large chain stores and their communities, Taylor incorrectly assumes that simply getting rid of big-box stores would have a positive effect on America's communities.

As you draft your thesis, try asking what, why, and how questions to form a judgment about a text you are reading.

- What has the text's author overlooked or failed to consider? Why does this matter?
- Why might a reasonable person draw a different set of conclusions about the subject matter?
- How does the text complicate or clarify something else • you've been thinking about or reading about?

hackerhandbooks.com/bedhandbook

C Academic reading and writing > As you write: Drafting and revising an analytical thesis

Writing Guide Analytical Essay

An **analysis** of a text allows you to examine the parts of a text to understand *what* it means and *how* it makes its meaning. Your goal is to offer your judgment of the text and to persuade readers to see it through your analytical perspective. A sample analytical essay begins on page 125.

Key features

- A careful and critical reading of a text reveals what the text says, how it works, and what it means. In an analytical essay, you pay attention to the details of the text, especially its thesis and evidence.
- A thesis that offers a clear judgment of a text anchors your analysis. Your thesis might be the answer to a question you have posed about a text or the resolution of a problem you have identified in the text.
- **Support for the thesis** comes from evidence in the text. You summarize, paraphrase, and quote passages that support the claims you make about the text.
- A balance of summary and analysis helps readers who may not be familiar with the text you are analyzing. Summary answers the question of *what* a text says; an analysis looks at *how* a text makes its point.

Thinking ahead: Presenting and publishing

You may have the opportunity to present or publish your analysis in the form of a multimodal text such as a slide show presentation. Consider how adding images or sound might strengthen your analysis or help you to better reach your audience. (See section 5.)

Writing your analytical essay



Draft

Generate ideas for your analysis by brainstorming responses to questions such as the following:

- What is the text about?
- What do you find most interesting, surprising, or puzzling about this text?
- What is the author's thesis or central idea? Put the author's thesis to the "So what?" test. (See p. 115.)
- What do your annotations of the text reveal about your response to it?

• Draft a working thesis to focus your analysis. Remember that your thesis is not the same as the author's thesis. Your thesis presents *your* judgment of the text.

- Draft a plan to organize your paragraphs. Your introductory paragraph will briefly summarize the text and offer your thesis. Your body paragraphs will support your thesis with evidence from the text. Your conclusion will pull together the major points and show the significance of your analysis. (See 1d.)
- Identify specific words, phrases, and sentences as evidence to support your thesis.



Ask your reviewers to give you specific comments. You can use the following questions to guide their feedback.

- Is the introduction effective and engaging?
- Is summary balanced with analysis?
- Does the thesis offer a clear judgment of the text?
- What objections might other writers pose to your analysis?
- Is the analysis well organized? Are there clear topic sentences and transitions?
- Is there sufficient evidence? Is the evidence analyzed?
- Have you cited words, phrases, or sentences that are summarized or quoted?



texts **4e**

free e

174

www.ebook777.com

Reading and writing critically

Guidelines for analyzing a text

Instructors who ask you to analyze an essay or an article often expect you to address some of the following questions:

- What questions (stated or unstated) does the author address? Or what problem does the author attempt to solve?
- What is the author's thesis, or central idea?
- How does the author structure the text? What are the key parts, and how do they relate to one another and to the thesis?
- Who is the intended audience? What strategies has the author used to generate interest in the argument and to persuade readers of its merit?
- What evidence does the author use to support the thesis? How persuasive is the evidence? (See 6b.)
- Does the author anticipate objections and counter opposing views? (See 6c.)
- Does the author use any faulty reasoning? (See 6a.)

4e Sample student writing: Analysis of an article

Following is Emilia Sanchez's complete essay. Sanchez used MLA (Modern Language Association) style to format her paper and cite the source. A guide to writing an analytical essay appears on pages 122–23.

hackerhandbooks.com/bedhandbook

- C Academic reading and writing > As you write: Analyzing a text
- C Academic reading and writing > As you write: Developing an analysis
- Academic reading and writing > Sample student writing > Sanchez, "Rethinking Big-Box Stores" (analysis of an article)





Sample analysis of an article

125

7.com

Sanchez 1

4e

Emilia Sanchez Professor Goodwin English 10 23 October 2013

Rethinking Big-Box Stores

In her essay "Big Box Stores Are Bad for Main Street," Betsy Taylor focuses not on the economic effects of large chain stores but on the effects these stores have on the "soul" of America. She argues that stores like Home Depot, Target, and Wal-Mart are bad for America because they draw people out of downtown shopping districts and cause them to focus on consumption. In contrast, she believes that small businesses are good for America because they provide personal attention, encourage community interaction, and make each city and town unique. But Taylor's argument is unconvincing because it is based on sentimentality—on idealized images of a quaint Main Street—rather than on the roles that businesses play in consumers' lives and communities. By ignoring the complex economic relationship between large chain stores and their communities. Taylor incorrectly assumes that simply getting rid of big-box stores would have a positive effect on America's communities.

Taylor's use of colorful language reveals that she has a sentimental view of American society and does not understand economic realities. In her first paragraph, Taylor refers to a big-box store as a "25-acre slab of concrete with a 100,000 square foot box of stuff" that "land[s] on a town," evoking images of a powerful monster crushing the American way of life (1011). But she oversimplifies a complex issue. Taylor does not consider that many downtown business districts failed long before chain stores moved in, when factories and mills closed and workers lost their jobs. In cities with struggling economies, big-box stores

Opening briefly summarizes the article's purpose and thesis.

Sanchez begins to analyze Taylor's argument. Thesis expresses Sanchez's judgment of Taylor's article.

Signal phrase introduces quotations from the source; Sanchez uses an MLA in-text citation.

Marginal annotations indicate MLA-style formatting and effective writing.

(s ==> www.ebook777.com

Reading and writing critically

Sanchez 2

Sanchez identifies and challenges Taylor's assumptions.

free e

126

texts **4e**

Clear topic sentence announces a shift to a new topic.


Sanchez refutes Taylor's claim. can actually provide much-needed jobs. Similarly, while Taylor blames big-box stores for harming local economies by asking for tax breaks, free roads, and other perks, she doesn't acknowledge that these stores also enter into economic partnerships with the surrounding communities by offering financial benefits to schools and hospitals.

Taylor's assumption that shopping in small businesses is always better for the customer also seems driven by nostalgia for an oldfashioned Main Street rather than by the facts. While she may be right that many small businesses offer personal service and are responsive to customer complaints, she does not consider that many customers appreciate the service at big-box stores. Just as customer service is better at some small businesses than at others, it is impossible to generalize about service at all big-box stores. For example, customers depend on the lenient return policies and the wide variety of products at stores like Target and Home Depot.

Taylor blames big-box stores for encouraging American "hyperconsumerism," but she oversimplifies by equating big-box stores with bad values and small businesses with good values. Like her other points, this claim ignores the economic and social realities of American society today. Big-box stores do not force Americans to buy more. By offering lower prices in a convenient setting, however, they allow consumers to save time and purchase goods they might not be able to afford from small businesses. The existence of more small businesses would not change what most Americans can afford, nor would it reduce their desire to buy affordable merchandise.

Sanchez treats the author fairly.

Taylor may be right that some big-box stores have a negative impact on communities and that small businesses offer certain advantages. But she ignores the economic conditions that support big-box stores as well as the fact that Main Street was in decline before



5

Reading and writing about images and multimodal texts

In many of your college classes, you'll have the opportunity to read and write about images, such as photographs or paintings, as well as multimodal texts, such as advertisements, maps, videos, or Web sites. Multimodal texts are those that combine one or more of the following modes: words, static images, moving images, and sound. You might, for instance, be asked to analyze an advertisement for a composition course, a map for a geology course, or a YouTube video for a sociology course.

Writing about images or multimodal texts differs from writing about written texts — a photograph is a different kind of text from a poem, of course — but there are also similarities. All texts



can be approached in a critical way. You can engage with them by studying how they work to communicate their message and by discovering within them something that is surprising, interesting, and worthy of interpretation. To analyze an image or a multimodal text, first you need to read it carefully and critically.

5a Read actively.

Any image or multimodal text can be read—that is, carefully approached and examined to understand *what* it says and *how* it communicates its purpose and reaches its audience. Like written texts, images and multimodal texts don't speak for themselves; they don't reveal their meaning with a quick glance or a casual scan. Rather, you need to read and reread, questioning and conversing with them with an open, critical mind.

When you read a multimodal text in particular, you are often reading more than words; you might also be reading a text's design and composition—and perhaps even its pace and volume. Your work involves understanding the modes—words, images, and sound—separately and then analyzing how the

modes work together—the interaction among words, images, and sound. As you read a multimodal text, pay attention to the details that make up the entire composition.

When you read images or multimodal texts, it's helpful to preview, annotate, and converse with the text—just as with print texts.

MAKING THE MOST OF YOUR HANDBOOK

Integrating visuals (images and some multimodal texts) can strengthen your writing.

- Adding visuals to your draft: page 43
- Choosing visuals to suit your purpose: pages 44-45

Previewing an image or a multimodal text

Previewing starts by looking at the basic details of an image or a multimodal text and paying attention to first impressions.



.com

129

5a

Reading multimodal texts



Multimodal texts, such as this World Wildlife Fund (WWF) ad, combine modes, Here, words and an image work together to communicate an idea.

You begin to ask questions about the text's subject matter and design, its context and composer or creator, and its purpose and intended audience. The more you can gather from a first look, the easier it will be to dig deeper into the meaning of a text. The following questions will help you as you preview.

FIRST IMPRESSIONS. What strikes you right away? What do you notice that surprises, intrigues, or puzzles you about the text? What is the overall effect of the text?

GENRE. What kind of text is it: Advertisement? Photograph? Video? Podcast?

PURPOSE. What is the text's purpose: To persuade? To inform? To entertain? If the text is an advertisement, what product or idea is it selling?



Reading and writing about images and multimodal texts

AUDIENCE. Who is the target audience? What assumptions are made about the audience?

CONTEXT. Where was the text originally published or viewed? **DESIGN.** What seems most prominent in the text's design?

Annotating an image or a multimodal text

tree e

130

texts 5a

Annotating a text—jotting down observations and questions helps you read actively to answer the basic question "What is this text about?" In annotating, you pay close attention to details what they imply and how they relate to one another and to the whole image or multimodal text.

When you annotate a text, you are starting to write about it. Often, you are beginning to figure out what *you* want to say about the composer's choices. You'll often find yourself annotating, rereading, and moving back and forth between reading and writing to fully understand and analyze an image or a multimodal text. A second or third reading will raise new questions and reveal details or contradictions that you didn't notice in an earlier reading. The following techniques will help you annotate an image or a multimodal text.

- For a still image, download, copy and paste, or scan the image into a word processing document or a PowerPoint slide so that you can use the space of the page or slide to take notes. Most word processing applications will allow you to copy and paste images and text from a Web page into a word processing page.
- For a video or sound file, create a separate note-taking document in a word processing file or in a traditional notebook. Use the time stamp, if there is one, as you take notes: 04:21 The music stops abruptly, and a single word, "Care," appears on-screen.

The following example shows how one student, Ren Yoshida, annotated an advertisement.









When you choose Equal Exchange fairly traded coffee, tea or chocolate, you join a network that empowers farmers in Latin America, Africa, and Asia to:

- · Stay on their land
- Care for the environment
- Farm organically
- Support their family
- Plan for the future

www.equalexchange.coop

Photo: Jesus Choqueheranca de Quevero, Coffee farmer & CEPICAFE Cooperative member, Peru

ANNOTATED ADVERTISEMENT

What is being exchanged?

Why is "fairly traded" so difficult to read?

7.com

131

5a

"Empowering"—why in an elegant font? Who is empowering farmers?

"Farmers" in all capital letters. Sturdy font contrasts with the elegant font.

Straightforward design and not much text.

Outstretched hands. Is she giving a gift? Inviting a partnership? Hands: heart-shaped, oversized.

Raw coffee is red, earthy, natural.

Positive verbs: consumers choose, join, empower; farmers stay, care, farm, support, plan.

What does it mean to join a network?

How do consumers know their money helps farmers stay on their land?

Source: Equal Exchange.

(s ==> www.ebook777.com

132

free e

5b

texts

Reading and writing about images and multimodal texts

Conversing with an image or a multimodal text

Conversing with a text—or talking back to a text and its author helps you move beyond your early notes to form judgments about what you've read. At this stage, you dig a little deeper into the text, perhaps posing more questions, pointing out something that is puzzling or provocative and why, or explaining a disagreement you have with the text. Conversing takes your notes to the next level—and is especially helpful when you have to write about a text. In his annotations to the Equal Exchange ad, notice that Ren Yoshida asks why two words, *empowering* and *farmers*, are in different fonts (see p. 131). And he further questions the purpose and meaning of the difference.

Many writers use a double-entry notebook to converse with a text and generate ideas for writing (see pp. 112–13 for guidelines on creating a double-entry notebook and sample entries). A double-entry notebook allows you to separate what a text says and does from what a text means. As you record details and features of an image or a multimodal text on the left side of the notebook page and your own responses on the right side, you can visualize the conversation as it develops.

5b Outline to identify main ideas.

Writing an outline is one way of getting started on a draft. Outlining can also be a useful tool in understanding a text that you've been assigned to read. When you outline a text, you identify its main idea or purpose and its major parts. One way to outline an image or a multimodal text is to try to define its main idea or purpose and sketch a list of its key elements. Because ads, Web sites, and videos may not explicitly state a purpose, you may have to puzzle it out from the details in the work.



, COM

133

5c

Summarizing a multimodal text

Here is the informal outline Ren Yoshida developed as he prepared to write an analysis of the advertisement printed on page 131. Notice that Yoshida makes an attempt to state the ad's purpose and sum up its message.

OUTLINE OF EQUAL EXCHANGE ADVERTISEMENT

Purpose: To persuade consumers that they can improve the lives of organic farmers and their families by purchasing Equal Exchange coffee.

Key features:

- The farmer's heart-shaped hands are outstretched, offering the viewer partnership and the product of her hard work.
- The raw coffee is surprisingly fruitlike and fresh—natural and • healthy looking.
- A variety of fonts are used for emphasis, such as the elegant font • for "empowering."
- Consumer support leads to a higher quality of life for the farmers and for all people, since these farmers care for the environment and plan for the future.
- The simplicity of the design reflects the simplicity of the exchange. The consumer only has to buy a cup of coffee to make a difference.

Conclusion: Equal Exchange is selling more than a product—coffee. It is selling the message that together farmers and consumers hold the future of land, environment, farms, and families in their hands.

5c Summarize to deepen your understanding.

Your goal in summarizing an image or a multimodal text is to state the work's central idea and key points simply, objectively, and accurately, in your own words, and usually in paragraph form. Writing a summary does not require you to judge the text's ideas; it requires you to understand the text's ideas. If you have sketched a brief outline of the text (see 5b), refer to it as you draft your summary.

To summarize an image or a multimodal text, begin with essential information such as who composed the text and why, who



Reading and writing about images and multimodal texts

Guidelines for writing a summary of an image or a multimodal text

- In the first two sentences, mention the title of the text and the name of the composer (or the sponsoring organization or company if you cannot identify a composer), and provide some brief information about the context — when, why, and for whom the text was composed and where it appeared.
- State the text's central idea or message.
- Maintain a neutral tone; be objective.

(S ==>

free e

134

texts 5c

- As you present the text's ideas, use the third-person point of view and the present tense: *The focus of the Zipcar advertisement is. . . . Devaney's slide presentation argues. . . .* (If you are writing in APA style, see 60b.)
- Keep your focus on the text. Don't state the text's or composer's ideas as if they were your own.
- Put your summary in your own words; if you borrow a phrase or a sentence from the text, put it in quotation marks and cite the text (see 51c).
- Limit yourself to presenting the text's key points.

the intended audience is, and when and where the work appeared. Briefly explain the text's main idea or message and identify its key features. Divide the summary into a few major and perhaps minor ideas. Since a summary must be fairly short, you must make judgments about what is most important.

MAKING THE MOST OF YOUR HANDBOOK

Knowing how to summarize is a key research skill.

- Summarizing written texts: 4c
- Summarizing researched sources: 51c



Analyzing a multimodal text

135

5d

.com

Guidelines for analyzing an image or a multimodal text

- What is your first impression of the text? What details in the text create this response?
- When and why was the text created? Where did the text appear?
- What clues suggest the text's intended audience? What assumptions are being made about the audience?
- What is the thesis, central idea, or message of the text? Do you find it persuasive?
- Does this text tell a story? How would you sum up the story?
- If the text is multimodal, what modes are used, and why? How do the modes work together?
- How do the arrangement of sounds or design details images. illustrations, colors, fonts, perspective - help convey the text's meaning or serve its purpose?

5d Analyze to demonstrate your critical reading.

Whereas a summary most often answers the question of what a text says, an analysis looks at how a text conveys its main idea or message. As you read and reread an image or a multimodal text-previewing, annotating, and conversing-you are forming a judgment of it. Your analysis says to readers: "Here's my reading of this text. This is what the text means and why it matters."When you are assigned to analyze a text such as a painting, a podcast, or a PowerPoint slide, you will usually be expected to look at how the different parts of the image (color, perspective, composition) or multimodal work (use of words, sounds, images) contribute to its central purpose, often with the aim of judging how effective the text is in achieving its purpose.

hackerhandbooks.com/bedhandbook

C Academic reading and writing > As you write: Analyzing an image or a multimodal text

www.ebook777.com

Reading and writing about images and multimodal texts

Balancing summary with analysis

(s ==:

If you have written a summary of a text, you may find it useful to refer to the main points of the summary as you write your analysis. Your readers may or may not be familiar with the visual or multimodal text you are analyzing and will need at least some summary to ground your analysis. For example, student writer Ren Yoshida summarized the Equal Exchange advertisement on page 131 by describing part of the text first, allowing readers to get their bearings, and then moving to an analytical statement about that particular part of the text.



tree e

136

texts 5d

> [A farmer, her hardworking hands full of coffee beans, reaches out from an Equal Exchange advertisement. The hands, in the shape of a heart, offer to consumers the fruit of the farmer's labor. The ad's message is straightforward: in choosing Equal Exchange, consumers become global citizens, partnering with farmers to help save the planet.] [Suddenly, a cup of coffee is more than just a morning ritual; a cup of coffee is a moral choice that empowers both consumers and farmers.]

The following strategies will help you balance summary with analysis.

- Remember that readers are interested in your ideas about a text.
- Pose questions that lead to an interpretation or a judgment of a text rather than to a summary. The questions on page 135 can help steer you away from summary and toward analysis.
- Focus your analysis on a few significant details (fonts, use of color, sounds, images) rather than presenting a list of every detail.
- As you draft, pay attention to your topic sentences to make sure they signal analysis.
- Ask reviewers to give you feedback: Do you summarize too much and need to analyze more? (See p. 55.)



Sample analysis of an advertisement

, COM

137

5e

Drafting an analytical thesis statement

An effective thesis statement for analytical writing about an image or multimodal text responds to a question about the text or tries to resolve a problem in the text. Remember that your thesis isn't the same as the text's thesis or main idea and shouldn't simply restate what the text is *about*. Your thesis presents your judgment of the text's argument. If you find that your thesis is restating the text's message, turn to your notes to see if the questions you asked earlier in the process can help you revise.

INEFFECTIVE THESIS STATEMENT: Consumers who purchase coffee from farmers in the Equal Exchange network are helping farmers stay on their land.

The thesis is ineffective because it summarizes the ad; it doesn't present an analysis. Ren Yoshida focused the thesis by questioning a single detail in the work.

QUESTIONS: The ad promises an equal exchange, but is the exchange equal between consumers and farmers? Do the words *equal exchange* and *empowering farmers* appeal to consumers' emotions?

EFFECTIVE THESIS STATEMENT: Although the ad works successfully on an emotional level, it is less successful on a logical level because of its promise for an equal exchange between consumers and farmers.

5e Sample student writing: Analysis of an advertisement

On the following pages is Ren Yoshida's analysis of the Equal Exchange advertisement that appears on page 131.

hackerhandbooks.com/bedhandbook

- Academic reading and writing > As you write: Drafting and revising an analytical thesis (for an image or a multimodal text)
- C Academic reading and writing > Sample student writing > Yoshida, "Sometimes a Cup of Coffee Is Just a Cup of Coffee" (analysis of an advertisement)



Reading and writing about images and multimodal texts

Yoshida 1

Ren Yoshida Professor Marcotte English 101 4 November 2012

The source is cited in the text. No page number is available for the online source.

tree e

138

texts 5e

Yoshida summarizes the content of the ad.

Thesis expresses Yoshida's analysis of the ad.

Details show how the ad appeals to consumers' emotions.

Yoshida interprets details such as the farmer's hands. Sometimes a Cup of Coffee Is Just a Cup of Coffee A farmer, her hardworking hands full of coffee beans, reaches out from an Equal Exchange advertisement (Equal Exchange). The hands, in the shape of a heart, offer to consumers the fruit of the farmer's labor. The ad's message is straightforward: in choosing Equal Exchange, consumers become global citizens, partnering with farmers to help save the planet. Suddenly, a cup of coffee is more than just a morning ritual; a cup of coffee is a moral choice that empowers both consumers and farmers. This simple exchange appeals to a consumer's desire to be a good person—to protect the environment and do the right thing. Yet the ad is more complicated than it first seems, and its design raises some logical questions about such an exchange. Although the ad works successfully on an emotional level, it is less successful on a logical level because of its promise for an equal exchange between consumers and farmers.

The focus of the ad is a farmer, Jesus Choqueheranca de Quevero, and, more specifically, her outstretched, cupped hands. Her hands are full of red, raw coffee, her life's work. The ad successfully appeals to consumers' emotions, assuming they will find the farmer's welcoming face and hands, caked with dirt, more appealing than startling statistics about the state of the environment or the number of farmers who lose their land each year. It seems almost rude not to accept the farmer's generous offering since we know her name and, as the ad implies, have the choice to "empower" her. In fact, how can a consumer resist helping the farmer "[c]are for the environment" and

Marginal annotations indicate MLA-style formatting and effective writing.





Sample analysis of an advertisement

Yoshida 2

5e

"[p]lan for the future," when it is a simple matter of choosing the right coffee? The ad sends the message that our future is a global future in which producers and consumers are bound together.

First impressions play a major role in the success of an advertisement. Consumers are pulled toward a product, or pushed away, by an ad's initial visual and emotional appeal. Here, the intended audience is busy people, so the ad tries to catch viewers' attention and make a strong impression immediately. Yet with a second or third viewing, consumers might start to ask some logical questions about Equal Exchange before buying their morning coffee. Although the farmer extends her heart-shaped hands to consumers, they are not actually buying a cup of coffee or the raw coffee directly from her. In reality, consumers are buying from Equal Exchange, even if the ad substitutes the more positive word *choose* for *buv*. Furthermore, consumers aren't actually empowering the farmer; they are joining "a network that empowers farmers." The idea of a network makes a simple transaction more complicated. How do consumers know their money helps farmers "[s]tay on their land" and "[p]lan for the future" as the ad promises? They don't.

The ad's design elements raise questions about the use of the key terms equal exchange and empowering farmers. The Equal Exchange logo suggests symmetry and equality, with two red arrows facing each other, but the words of the logo appear almost like an eye exam poster, with each line decreasing in font size and clarity. The words *fairly* traded are tiny. Below the logo, the words empowering farmers are presented in contradictory fonts. Empowering is written in a flowing, cursive font, almost the opposite of what might be considered empowering, whereas farmers is written in a plain, sturdy font.

Yoshida begins to challenge the logic of the ad.

7.com

139

Words from the ad serve as evidence

Clear topic sentence announces a shift.

Summary of the ad's key features serves Yoshida's analysis.

(s ==> www.ebook777.com

Reading and writing about images and multimodal texts

Yoshida 3

The ad's varying fonts communicate differently and make it hard to know exactly what is being exchanged and who is becoming empowered.

What is being exchanged? The logic of the ad suggests that consumers will improve the future by choosing Equal Exchange. The first exchange is economic: consumers give one thing-dollarsand receive something in return—a cup of coffee—and the farmer stays on her land. The second exchange is more complicated because it involves a moral exchange. The ad suggests that if consumers don't choose "fairly traded" products, farmers will be forced off their land and the environment destroyed. This exchange, when put into motion by consumers choosing to purchase products not "fairly traded," has negative consequences for both consumers and farmers. The message of the ad is that the actual exchange taking place is not economic but moral; after all, nothing is being bought, only chosen. Yet the logic of this exchange quickly falls apart. Consumers aren't empowered to become global citizens simply by choosing Equal Exchange, and farmers aren't empowered to plan for the future by consumers' choices. And even if all this empowerment magically happened, there is nothing equal about such an exchange.

Advertisements are themselves about empowerment encouraging viewers to believe they can become someone or do something by identifying, emotionally or logically, with a product. In the Equal Exchange ad, consumers are emotionally persuaded to identify with a farmer whose face is not easily forgotten and whose heart-shaped hands hold a collective future. On a logical level, though, the ad raises questions because empowerment, although a good concept to choose, is not easily or equally exchanged. Sometimes a cup of coffee is just a cup of coffee.

Yoshida shows why his thesis matters.

Conclusion includes a detail from the introduction.

Conclusion returns to Yoshida's thesis.

texts 5e

free e





Reading and writing arguments

Yoshida 4

arg 6

<u>.com</u>

141

Work Cited Equal Exchange. Advertisement. Equal Exchange. Equal Exchange, n.d. Web. 14 Oct. 2012.

Reading and writing arguments

Many of your college assignments will ask you to read and write arguments about debatable issues. The questions being debated might be matters of public policy (Should corporations be allowed to advertise on public school property? or What is the least dangerous way to dispose of hazardous waste?), or they might be scholarly issues (What role do genes play in determining behavior? or What were the causes of the Civil War?). On such questions, reasonable people may disagree.

As you read arguments across the disciplines and enter into academic or public policy debates, pay attention to the questions being asked, the evidence being presented, and the various positions being argued. It's helpful to approach all arguments with an open, curious mind. You'll find the critical reading strategies introduced in section 4-previewing, annotating, and conversing with texts-to be useful as you ask questions about an argument's logic, evidence, and use of appeals. Many arguments can stand up to critical scrutiny. Sometimes, however, a line of argument that at first seems reasonable turns out to be illogical, unfair, or both.

www.ebook777.com Becoming a College Writer

curiosity engagement responsibility reflection

Consider counterarguments

"Understand the argument you want to make, but also figure out why readers might disagree with your position. At the heart of a good argument is disagreement."

- Geily Gonzalez, student, Miami Dade College

Many college writing assignments invite you to take a position in a debate. It isn't enough simply to offer your opinion and assume readers won't have their own. You want to approach arguments, those you read and write, with an open mind one that sees "disagreement" as useful.

Reasonable people disagree on topics worth debating. Becoming a college writer requires that you take time to reflect on the disagreements in debates that you enter — to think through your own point of view *and* other points of view.

You might worry that if you include counterarguments in your writing, you will contradict yourself. In fact, you will show your understanding of the complexity of the debate and the importance of fairness.



 We are surrounded by disagreements – those that we can follow in the media and those that we follow or engage in personally. Reflect on this question: Why is fairness important in arguing a position?

MORE

Handling opposing views, 6c Countering opposing arguments, 6i Sample argument paper, 6k



Argumentative tactics

As you write for various college courses, you'll be asked to take positions in academic debates, propose solutions to problems, and persuade readers to accept your arguments. Just as you evaluate arguments with openness, you'll want to construct arguments with the same openness-acknowledging disagreements and opposing views and presenting your arguments fully and fairly to your readers.

See sections 6a-6c for advice about reading arguments. Sections 6d-6k address writing arguments.

6a Distinguish between reasonable and fallacious argumentative tactics.

When you evaluate an argument, look closely at the reasoning and evidence behind it. Some unreasonable argumentative tactics are known as logical fallacies. Most of the fallacies-such as hasty generalizations and false analogies-are misguided or dishonest uses of legitimate strategies. The examples in this section suggest when such strategies are reasonable and when they are not.

Generalizing (inductive reasoning)

Writers and thinkers generalize all the time. We look at a sample of data and conclude that data we have not observed will most likely conform to what we have seen. From a spoonful of soup, we conclude just how salty the whole bowl will be. After numerous unpleasant experiences with an airline, we decide to book future flights with a competitor.

When we draw a conclusion from an array of facts, we are engaged in inductive reasoning. Such reasoning deals in probability, not certainty. For a conclusion to be highly probable, it must be based on evidence that is sufficient, representative, and relevant. (See the chart on p. 145.)

hackerhandbooks.com/bedhandbook

C Academic reading and writing > As you write: Evaluating ads for logic and fairness

(S ==>



Reading and writing arguments

Academic English

^{arg}

free e

144

Many hasty generalizations contain words such as *all*, *ever*, *always*, and *never*, when qualifiers such as *most*, *many*, *usually*, and *seldom* would be more accurate.

The fallacy known as *hasty generalization* is a conclusion based on insufficient or unrepresentative evidence.

HASTY GENERALIZATION

In a single year, scores on standardized tests in California's public schools rose by ten points. Therefore, more children than ever are succeeding in America's public school systems.

Data from one state do not justify a conclusion about the whole United States.

A *stereotype* is a hasty generalization about a group. Here are a few examples.

STEREOTYPES

Women are bad bosses. Politicians are corrupt. Children are always curious.

Stereotyping is common because of our human tendency to perceive selectively. We tend to see what we want to see; we notice evidence confirming our already formed opinions and fail to notice evidence to the contrary. For example, if you have concluded that politicians are corrupt, your stereotype will be confirmed by news reports of legislators being indicted—even though every day the media describe conscientious officials serving the public honestly and well.

Drawing analogies

An analogy points out a similarity between two things that are otherwise different. Analogies can be an effective means of



Argumentative tactics

Testing inductive reasoning

Though inductive reasoning leads to probable and not absolute truth, you can assess a conclusion's likely probability by asking three questions. This chart shows how to apply those questions to a sample conclusion based on a survey.

CONCLUSION	The majority of students on our campus
	would volunteer at least five hours a week in a
	community organization if the school provided a
	placement service for volunteers.

EVIDENCE In a recent survey, 723 of 1,215 students questioned said they would volunteer at least five hours a week in a community organization if the school provided a placement service for volunteers.

1. Is the evidence sufficient?

That depends. On a small campus (say, 3,000 students), the pool of students surveyed would be sufficient for market research, but on a large campus (say, 30,000), 1,215 students are only 4 percent of the population. If those 4 percent were known to be truly representative of the other 96 percent, however, even such a small sample would be sufficient (see question 2).

2. Is the evidence representative?

Only if those responding to the survey reflect the characteristics of the entire student population: age, sex, race, field of study, number of extracurricular commitments, and so on. If most of those surveyed are majors in a field like social work, the researchers should question the survey's conclusion.

3. Is the evidence relevant?

Yes. The survey results are directly linked to the conclusion. A survey about the number of hours students work for pay would not be relevant because it would not be about choosing to volunteer.

145

arg **6**a 7.com



arguing a point. It is not always easy to draw the line between a reasonable and an unreasonable analogy. At times, however, an analogy is clearly off base, in which case it is called a *false analogy*.

FALSE ANALOGY

If we can send a spacecraft to Pluto, we should be able to find a cure for the common cold.

How are these ideas related? The writer has falsely assumed that because two things are alike in one respect, they must be alike in others. Exploring the outer reaches of the solar system and finding a cure for the common cold are both scientific challenges, but the problems confronting medical researchers are quite different from those solved by space scientists.

Tracing causes and effects

Demonstrating a connection between causes and effects is rarely simple. For example, to explain why a chemistry course has a high failure rate, you would begin by listing possible causes: inadequate preparation of students, poor teaching, lack of qualified tutors, and so on. Next you would investigate each possible cause. Only after investigating the possible causes would you be able to weigh the relative impact of each cause and suggest appropriate remedies.

Because cause-and-effect reasoning is so complex, it is not surprising that writers frequently oversimplify it. In particular, writers sometimes assume that because one event follows another, the first is the cause of the second. This common fallacy is known as *post hoc*, from the Latin *post hoc*, *ergo propter hoc*, meaning "after this, therefore because of this."

POST HOC FALLACY

Since Governor Cho took office, unemployment among minorities in the state has decreased by 7 percent. Governor Cho should be applauded for reducing unemployment among minorities.



Argumentative tactics

, COM

147

^{arg}

Is the governor solely responsible for the decrease? Are there other reasons? It is not enough to show that the decrease in unemployment followed the governor's taking office.

Weighing options

Especially when reasoning about problems and solutions, writers must weigh options. To be fair, a writer should mention the full range of options, showing why one is superior to the others or might work well in combination with others.

It is unfair to suggest that there are only two alternatives when in fact there are more. Writers who set up a false choice between their preferred option and one that is clearly unsatisfactory are guilty of the *either*... or fallacy.

EITHER . . . OR FALLACY

Our current war against drugs has not worked. Either we should legalize drugs or we should turn the drug war over to our armed forces and let them fight it.

Are these the only solutions—legalizing drugs and calling out the army? Other options, such as funding for drug abuse prevention programs, are possible.

Making assumptions

An assumption is a claim that is taken to be true—without the need of proof. Most arguments are based to some extent on assumptions since writers rarely have the time and space to prove all of the conceivable claims on which their argument is based. For example, someone arguing about the best means of limiting population growth in developing countries might assume that the goal of limiting population growth is worthwhile. For most audiences, there would be no need to articulate this assumption or to defend it.

There is a danger, however, in failing to spell out and prove a claim that is clearly controversial. Consider the following short argument, in which a key claim is missing.



ARGUMENT WITH MISSING CLAIM

Violent crime is increasing. Therefore, we should vigorously enforce the death penalty.

The writer seems to be assuming both that the death penalty deters violent criminals and that it is a fair punishment—and that most readers will agree. These are not reasonable assumptions; the writer will need to state and support both claims.

When a missing claim is an assertion that few would agree with, we say that a writer is guilty of a *non sequitur* (Latin for "does not follow").

NON SEQUITUR

Christopher gets plenty of sleep; therefore, he will be a successful student in the university's pre-med program.

Does it take more than sleep to be a successful student? The missing claim—that people with good sleep habits always make successful students—would be hard to prove.

Deducing conclusions (deductive reasoning)

When we deduce a conclusion, we put things together, like any good detective. We establish that a general principle is true, that a specific case is an example of that principle, and that therefore a particular conclusion about that case is a certainty.

Deductive reasoning can often be structured in a three-step argument called a *syllogism*. The three steps are the major premise, the minor premise, and the conclusion.

- 1. Anything that increases radiation in the environment is dangerous to public health. (Major premise)
- 2. Nuclear reactors increase radiation in the environment. (Minor premise)
- 3. Therefore, nuclear reactors are dangerous to public health. (Conclusion)



Argumentative tactics

,com

149

^{arg}

The major premise is a generalization. The minor premise is a specific case. The conclusion follows from applying the generalization to the specific case.

Deductive arguments break down if one of the premises is not true or if the conclusion does not follow logically from the premises. In the following short argument, the major premise is very likely untrue.

UNTRUE PREMISE

The police do not give speeding tickets to people driving less than five miles per hour over the limit. Dominic is driving fifty-nine miles per hour in a fifty-five-mile-per-hour zone. Therefore, the police will not give Dominic a speeding ticket.

The conclusion is true only if the premises are true. If the police sometimes give tickets for driving less than five miles per hour over the limit, Dominic cannot safely conclude that he will avoid a ticket.

In the following argument, both premises might be true, but the conclusion does not follow logically from them.

CONCLUSION DOES NOT FOLLOW

All members of our club ran in this year's Boston Marathon. Jay ran in this year's Boston Marathon. Therefore, Jay is a member of our club.

The fact that Jay ran the race is no guarantee that he is a member of the club. Presumably, many runners are nonmembers.

Assuming that both premises are true, the following argument holds up.

CONCLUSION FOLLOWS

All members of our club ran in this year's Boston Marathon. Jay is a member of our club. Therefore, Jay ran in this year's Boston Marathon.



(S ==>

free e

150

arg **6b**

6b Distinguish between legitimate and unfair emotional appeals.

There is nothing wrong with appealing to readers' emotions. After all, many issues worth arguing about have an emotional as well as a logical dimension. Even the Greek logician Aristotle lists *pathos* (emotion) as a legitimate argumentative tactic. For example, in an essay criticizing big-box stores (see p. 111), writer Betsy Taylor has a good reason for tugging at readers' emotions: Her subject is the decline of city and town life. In her conclusion, Taylor appeals to readers' emotions by invoking their national pride.

www.ebook777.com

LEGITIMATE EMOTIONAL APPEAL

Is it anti-American to be against having a retail giant set up shop in one's community? Some people would say so. On the other hand, if you board up Main Street, what's left of America?

Emotional appeals, however, are frequently misused. Many of the arguments we see in the media, for instance, strive to win our sympathy rather than our intelligent agreement. A TV commercial suggesting that you will be thin and attractive if you drink a certain diet beverage is making a pitch to emotions. So is a political speech that recommends electing a candidate because he is a devoted husband and father who serves as a volunteer firefighter.

The following passage illustrates several types of unfair emotional appeals.

UNFAIR EMOTIONAL APPEALS

This progressive proposal to build a ski resort in the state park has been carefully researched by Western Trust, the largest bank in the state; furthermore, it is favored by a majority of the local merchants. The only opposition comes from tree huggers who care more about trees than they do about people. One of their leaders was actually arrested for disturbing the peace several years ago.

hackerhandbooks.com/bedhandbook

C Academic reading and writing > As you write: Identifying appeals





Emotional appeals

.com

151

arg **6**b



Advertising makes use of ethical, logical, and emotional appeals to persuade consumers to buy a product or embrace a brand. This Patagonia ad makes an ethical appeal with its copy that invites customers to rethink their purchasing practices.

Words with strong positive or negative connotations, such as progressive and tree hugger, are examples of biased language. Attacking the people who hold a belief (environmentalists) rather than refuting their argument is called ad hominem, a Latin term meaning "to the man." Associating a prestigious name (Western Trust) with the writer's side is called transfer. Claiming that an idea should be accepted because a large number of people (the majority of merchants) are in favor of it is called the *bandwagon appeal*. Bringing in irrelevant issues (the arrest) is a red herring, named after a trick used in fox hunts to mislead the dogs by dragging a smelly fish across the trail.



6b

free e

152



Reading and writing arguments

Evaluating ethical, logical, and emotional appeals as a reader

Ancient Greek rhetoricians distinguished among three kinds of appeals used to influence readers — ethical, logical, emotional. As you evaluate arguments, identify these appeals and question their effectiveness. Are they appropriate for the audience and the argument? Are they balanced and legitimate or lopsided and misleading?

Ethical appeals (ethos)

Ethical arguments call upon a writer's character, knowledge, and authority. Ask questions such as the following when you evaluate the ethical appeal of an argument.

- Is the writer informed and trustworthy? How does the writer establish authority and credibility?
- Is the writer fair-minded and unbiased? How does the writer establish reasonableness and good judgment?
- Does the writer use sources knowledgeably and responsibly?
- How does the writer describe the views of others and deal with opposing views?

Logical appeals (logos)

Reasonable arguments appeal to readers' sense of logic, rely on evidence, and use inductive and deductive reasoning. Ask questions such as the following to evaluate the logical appeal of an argument.

- Is the evidence sufficient, representative, and relevant?
- Is the reasoning sound?
- Does the argument contain any logical fallacies or unwarranted assumptions?
- Are there any missing or mistaken premises?



Opposing views

153

arg 6c .com

EVALUATING ETHICAL, LOGICAL, AND EMOTIONAL APPEALS AS A READER (cont.)

Emotional appeals (pathos)

Emotional arguments appeal to readers' beliefs and values. Ask questions such as the following to evaluate the emotional appeal of an argument.

- What values or beliefs does the writer address, either directly or indirectly?
- Are the emotional appeals legitimate and fair?
- Does the writer oversimplify or dramatize an issue?
- Do the emotional arguments highlight or shift attention away from the evidence?

6c Judge how fairly a writer handles opposing views.

The way in which a writer deals with opposing views is telling. Some writers address the arguments of the opposition fairly, conceding points when necessary and countering others, all in a civil spirit. Other writers will do almost anything to win an argument: either ignoring opposing views altogether or misrepresenting such views and attacking their proponents.

Writers build credibility-ethos-by addressing opposing arguments fairly. As you read arguments, assess the credibility of vour sources by looking at how they deal with views not in agreement with their own.

Describing the views of others

Some writers and speakers deliberately misrepresent the views of others. One way they do this is by setting up a "straw man," a character so weak that he is easily knocked down. The straw man fallacy consists of an oversimplification or outright distortion of opposing views. For example, in a California debate over attempts to control the mountain lion population, pro-lion groups characterized their opponents as trophy hunters bent on shooting harmless animals. In truth, hunters were only one faction of those who saw a need to control the lion population.



During the District of Columbia's struggle for voting representation, some politicians set up a straw man, as shown in the following example.

STRAW MAN FALLACY

Washington, DC, residents are lobbying for statehood. Giving a city such as the District of Columbia the status of a state would be unfair.

The argument isn't about statehood. It is about voting rights. The straw man wanted statehood. In fact, most DC citizens lobbied for voting representation in any form, not necessarily through statehood.

Quoting opposing views

Writers often quote the words of writers who hold opposing views. In general, this is a good idea, for it assures some level of fairness and accuracy. At times, though, both the fairness and the accuracy are an illusion.

A source may be misrepresented when it is quoted out of context. All quotations are to some extent taken out of context, but a fair writer will explain the context to readers. To select a provocative sentence from a source and to ignore the more moderate sentences surrounding it is both unfair and misleading. Sometimes a writer deliberately distorts a source through the device of ellipsis dots. Ellipsis dots tell readers that words have been omitted from the original source. When those words are crucial to an author's meaning, omitting them is obviously unfair. (See also 39d.)

ORIGINAL SOURCE

Johnson's *History of the American West* is riddled with inaccuracies and astonishing in its blatantly racist description of the Indian wars.



Opposing views

7.com 155

arg 6c

Checklist for reading and evaluating arguments

- What is the writer's thesis, or central claim?
- Are there any gaps in reasoning? Does the argument contain any logical fallacies (see 6a)?
- What assumptions does the argument rest on? Are there any unstated assumptions?
- What appeals ethical, logical, or emotional does the writer make? Are these appeals effective?
- What kind of evidence does the writer use to support his or her claims? Could there be alternative interpretations of the evidence?
- How does the writer handle opposing views?
- If you are not persuaded by the writer's argument, what counterarguments could you make to the writer?

MISLEADING QUOTATION

According to B. R., Johnson's History of the American West is "astonishing in its . . . description of the Indian wars."

EXERCISE 6-1 Explain what is illogical in the following brief arguments. It may be helpful to identify the logical fallacy or fallacies by name. Answers appear in the back of the book. More practice:

- My roommate, who is an engineering major, is taking a course a. called Structures of Tall Buildings. All engineers have to know how to design tall buildings.
- If you're old enough to vote, you're old enough to drink. Thereb. fore, the drinking age should be lowered to eighteen.
- If you're not part of the solution, you're part of the problem. c.
- American students could be outperforming students in schools d. around the globe if it weren't for the outmoded, behind-the-times thinking of many statewide education departments.

hackerhandbooks.com/bedhandbook

C Academic reading and writing > As you write: Evaluating an argument

e Academic reading and writing > Exercises: 6–2





Reading and writing arguments

e. Charging a fee for curbside trash pickup will encourage everyone to recycle more because no one in my town likes to spend extra money.

6d When writing arguments, begin by identifying your purpose and context.

Evaluating the arguments of other writers prepares you to construct your own. When you ask questions about the logic and evidence of the arguments you read, you become more aware of such needs in your own writing. And when you pose objections to arguments, you more readily anticipate and counter objections to your own arguments.

In constructing an argument, you take a stand on a debatable issue. Your purpose is to explain your understanding of the truth about a subject or to propose the best solution to a problem, reasonably and logically, without being combative. Your aim is to persuade your readers to reconsider their positions by offering new reasons to question existing viewpoints.

It's best to start by informing yourself about the debate or conversation around a subject—sometimes called its *context*. If you are planning to write about the subject of offshore drilling, you might want to read sources that shed light on the social context (the concerns of

MAKING THE MOST OF YOUR HANDBOOK

Supporting your claims with evidence from sources can make your argument more effective.

Conducting research: 50

consumers, the ideas of lawmakers, the proposals of environmentalists) and sources that may inform you about the intellectual context (scientific or theoretical responses by geologists, oceanographers, or economists) in which the debate is played out.

hackerhandbooks.com/bedhandbook

C Academic reading and writing > As you write: Joining a conversation



Audience

Because your readers may be aware of the social and intellectual contexts in which your issue is grounded, you will be at a disadvantage if you are not informed. Conduct some research before preparing your argument. Consulting even a few sources can help to deepen your understanding of the conversation around the issue.

6e View your audience as a panel of jurors.

Do not assume that your audience already agrees with you. Instead, envision skeptical readers who, like a panel of jurors, will make up their minds after listening to all sides of the argument. If you are arguing a public policy issue, you may want to aim your paper at readers who represent a variety of positions. In the case of a debate over offshore drilling, for example, imagine a jury that represents those who have a stake

MAKING THE MOST OF YOUR HANDBOOK

arø 6e ,COM

157

You may need to consider a specific audience for your argument.

- Analyzing your audience: 1a
- Writing in a particular discipline, such as business or psychology: 65

in the matter: consumers, policymakers, and environmentalists.

At times, you can deliberately narrow your audience. If you are working within a word limit, for example, you might not have the space in which to address the concerns of all interested parties. Or you might be primarily interested in reaching just a segment of a larger audience, such as consumers. Once you target a specific audience, it's helpful to think about what kinds of arguments and evidence will appeal to that audience.

NOTE: Your assignment may require a specific audience, or you may be free to target a broader group of readers. Check with your instructor before you make your case.

hackerhandbooks.com/bedhandbook

C Academic reading and writing > As you write: Appealing to your readers



^{arg}

free e

158

www.ebook777.com

Reading and writing arguments

Using ethical, logical, and emotional appeals as a writer

To construct a convincing argument, you must establish your credibility (*ethos*) and appeal to your readers' sense of logic and reason (*logos*) as well as to their values and beliefs (*pathos*). When using these appeals, make sure they are appropriate for your audience and your argument.

Ethical appeals (ethos)

To accept your argument, a reader must perceive you as trustworthy and fair, reliable and reasonable. When you acknowledge alternative positions, you build common ground with readers and gain their trust by showing that you are knowledgeable about the arguments relevant to your subject. And when you use sources responsibly, summarizing, paraphrasing, or quoting the views of others respectfully, you inspire readers' confidence in your judgment.

Logical appeals (logos)

To persuade readers, you need to appeal to their sense of logic and sound reasoning. When you provide sufficient evidence, you offer readers logical support for your argument. And when you clarify the assumptions that underlie your arguments and avoid logical fallacies, you appeal to readers' desire for reason.

Emotional appeals (pathos)

To establish common ground with readers, you need to appeal to their beliefs and values as well as to their minds. When you offer readers vivid examples and illustrations, startling statistics, or compelling visuals, you engage readers and deepen their interest in your argument. And when you balance emotional appeals with logical appeals, you highlight the human dimension of an issue to show readers why they should care about your argument. free ebooks ==> www.eboo

Establishing credibility; stating your position

Academic English

Some cultures value writers who argue with force; other cultures value writers who argue subtly or indirectly. Academic audiences in the United States will expect your writing to be assertive and confident—neither aggressive nor passive. You can create an assertive tone by acknowledging different positions and supporting your ideas with specific evidence.

TOO AGGRESSIVE	Of course only registered organ donors should be eligible for organ transplants. It's selfish and shortsighted to think otherwise.
TOO PASSIVE	I might be wrong, but I think that maybe people should have to register as organ donors if they want to be considered for a transplant.
ASSERTIVE TONE	If only registered organ donors are eligible for transplants, more people will register as donors.

If you are uncertain about the tone of your work, ask for help at your school's writing center.

6f In your introduction, establish credibility and state your position.

When you are constructing an argument, make sure your introduction includes a thesis statement that establishes your position on the issue you have chosen to debate. In the sentences leading up to the thesis, establish your credibility (*ethos*) with readers by showing that you are knowledgeable and

MAKING THE MOST OF YOUR HANDBOOK

, COM

159

^{arg}

When you write an argument, you state your position in a thesis.

Writing effective thesis statements: 1c, 1e

fair-minded. If possible, build common ground (*pathos*) with readers who may not at first agree with your views, and show them why they should consider your thesis.



Reading and writing arguments

In the following introduction, student writer Kevin Smith presents himself as someone worth listening to. Because Smith introduces both sides of the debate, readers are likely to approach his essay with an open mind.

Although the Supreme Court has ruled. Smith shows that. Smith is he is familiar with fair-minded. against prayer in public schools on First the legal issues presenting the Amendment grounds, many people still feel • surroundina views of both school prayer. that prayer should be allowed. Such people sides. value prayer as a practice central to their faith and believe that prayer is a way for schools to reinforce moral principles. They also compellingly point out a paradox in the First Amendment itself: at what point does the separation of church and state restrict the freedom of those who wish to practice their religion? What proponents of school prayer fail to realize, however, is that the Supreme Court's decision, although it was made on Thesis builds legal grounds, makes sense on religious common around. grounds as well. Prayer is too important to be trusted to our public schools.

-Kevin Smith, student

www.ebook777.com

TIP: A good way to test a thesis while drafting and revising is to imagine a counterargument to your argument (see 6i). If you can't think of an opposing point of view, rethink your thesis and ask a classmate or writing center tutor to respond to your argument.

6g Back up your thesis with persuasive lines of argument.

Arguments of any complexity contain lines of argument that, when taken together, might reasonably persuade readers that the thesis has merit. The following, for example, are the main lines of



Using evidence

7.com

161

6h

argument that student writer Sam Jacobs used in his paper about the shift from print to online news (see pp. 168–73).

CENTRAL CLAIM

Thesis: The shift from print to online news provides unprecedented opportunities for readers to become more engaged with the news, to hold journalists accountable, and to participate as producers, not simply as consumers.

SUPPORTING CLAIMS

- Print news has traditionally had a one-sided relationship with its readers, delivering information for passive consumption.
- Online news invites readers to participate in a collaborative . process—to guestion and even contribute to the content.
- Links within news stories provide transparency, allowing readers ۰ to move easily from the main story to original sources, related articles, or background materials.
- Technology has made it possible for readers to become news producers-posting text, audio, images, and video of news events.
- Citizen journalists can provide valuable information, sometimes more guickly than traditional journalists can.

If you sum up your main lines of argument, as Jacobs did, you will have a rough outline of your essay. In your paper, you will provide evidence for each of these claims.

6h Support your claims with specific evidence.

You will need to support your central claim and any subordinate claims with evidence: facts, statistics, examples and illustrations, visuals (charts, slides, photos), expert opinion, and so on. Debatable

hackerhandbooks.com/bedhandbook

C Academic reading and writing > As you write: Drafting your central claim and supporting claims



topics require that you consult some sources. As you read through or view the sources, you will learn more about the arguments and counterarguments at the center of your debate.

USING SOURCES RESPONSIBLY: Remember that you must document any sources you use as evidence. Documentation gives credit to authors and shows readers how to locate a source in case they want to assess its credibility or explore the issue further.

Using facts and statistics

A fact is something that is known with certainty because it has been objectively verified: The capital of Wyoming is Cheyenne. Carbon has an atomic weight of 12. John F. Kennedy was assassinated on November 22, 1963. Statistics are collections of numerical facts: Alcohol abuse is a factor in nearly 40 percent of traffic fatalities. More than four in ten busi-

MAKING THE MOST OF YOUR HANDBOOK

Sources, when used responsibly, can provide evidence to support an argument.

- Paraphrasing, summarizing, and quoting sources: 51c
- Punctuating direct quotations: 37a
- Citing sources: 54b (MLA), 59b (APA), 63b (Chicago)

nesses in the United States are owned by women.

Most arguments are supported at least to some extent by facts and statistics. For example, in the following passage the writer uses statistics to show that college students carry unreasonably high credit card debt.

A 2009 study revealed that undergraduates are carrying recordhigh credit card balances and are relying on credit cards more than ever, especially in the economic downturn. The average credit card debt per college undergraduate is more than three thousand dollars, and three-quarters of undergraduates carry balances and incur finance charges each month (Hunter).

Writers often use statistics in selective ways to bolster their own positions. If you suspect that a writer's handling of statistics is not fair, track down the original sources for those statistics or



Using evidence

7.com

163

6h

read authors with opposing views, who may give you a fuller understanding of the numbers.

Using examples and illustrations

Examples and illustrations (extended examples, often in story form) rarely prove a point by themselves, but when used in combination with other forms of evidence, they flesh out an argument with details and specific instances and bring it to life. Because examples are often concrete and sometimes vivid, they can reach readers in ways that statistics and abstract ideas cannot.

In a paper arguing that online news provides opportunities for readers that print does not, Sam Jacobs describes how regular citizens using only cell phones and laptops helped save lives during Hurricane Katrina by sending important updates to the rest of the world.

Citizen reporting made a difference in the wake of Hurricane Katrina in 2005. Armed with cell phones and laptops, regular citizens relayed critical news updates in a rapidly developing crisis, often before traditional journalists were even on the scene.

Using visuals

Visuals-charts, graphs, diagrams, photographs-can support your argument by providing vivid and detailed evidence and by capturing your readers' attention. Bar or line graphs, for instance, describe and organize complex statistical data; photographs can immediately convey abstract ideas; a map can illustrate geography. (See pp. 44–45.)

As you consider using visual evidence, ask yourself the following questions:

- Is the visual accurate, credible, and relevant? ٠
- How will the visual appeal to readers: Logically? Ethically? • Emotionally?



Reading and writing arguments

• How will the visual evidence function? Will it provide background information? Present complex numerical information? Lend authority? Refute counterarguments?

Citing expert opinion

^{arg}

free e

164

Although they are no substitute for careful reasoning of your own, the views of an expert can contribute to the force of your argument. For example, to help make the case that print journalism has a one-sided relationship with its readers, student writer Sam Jacobs integrates an expert's key description.

With the rise of the Internet, however, this model has been criticized by journalists such as Dan Gillmor, founder of the Center for Citizen Media, who argues that traditional print journalism treats "news as a lecture," whereas online news is "more of a conversation" (xxiv).

When you rely on expert opinion, make sure that your source is an expert in the field you are writing about. In some cases, you may need to provide credentials showing why your source is worth listening to, such as listing the person's position or title alongside his or her name. When including expert testimony in your paper, you can summarize or paraphrase the expert's opinion or you can quote the expert's exact words. You will of course need to document the source, as Jacobs did.

6i Anticipate objections; counter opposing arguments.

Readers who already agree with you need no convincing, but skeptical readers may resist your arguments. To be willing to give

hackerhandbooks.com/bedhandbook

C Academic reading and writing > As you write: Practicing counterargument



Countering opposing arguments



^{arg}

7_COM

Anticipating and countering objections

To anticipate a possible objection to your argument, consider the following questions.

- Could a reasonable person draw a different conclusion from your facts or examples?
- Might a reader question any of your assumptions or offer an alternative explanation?
- Is there any evidence that might weaken your position?

The following questions may help you respond to a potential objection.

- Can you concede the point to the opposition but challenge the point's importance or usefulness?
- Can you explain why readers should consider a new perspective or question a piece of evidence?
- Should you explain how your position responds to contradictory evidence?
- Can you suggest a different interpretation of the evidence?

When you write, use phrasing to signal to readers that you're about to present an objection. Often the signal phrase can go in the lead sentence of a paragraph.

Critics of this view argue that . . .

Some readers might point out that . . .

Researchers challenge these claims by . . .

up a position that seems reasonable, readers need to see that another position is even more reasonable. In addition to presenting your own case, therefore, you should consider the opposing arguments and attempt to counter them.

It might seem at first that drawing attention to an opposing point of view or contradictory evidence would weaken your argument. But by anticipating and countering objections to your



argument, you show yourself as a reasonable and well-informed writer who has a thorough understanding of the significance of the issue.

There is no best place in an essay to deal with opposing views. Often it is useful to summarize the opposing position early in your essay. After stating your thesis but before developing your own arguments, you might have a paragraph that takes up the most important counterargument. Or you can anticipate objections paragraph by paragraph as you develop your case. Wherever you decide to address opposing arguments, you will enhance your credibility if you explain the arguments of others accurately and fairly.

6j Build common ground.

As you counter opposing arguments, try to seek out one or two assumptions you might share with readers who do not initially agree with your views. If you can show that you share their concerns, your readers will be more likely to accept that your argument is valid. For example, to persuade people opposed to controlling the deer population with a regulated hunting season, a state wildlife commission would have to show that it too cares about preserving deer and does not want them to die needlessly. Having established these values in common, the commission might be able to persuade critics that reducing the total number of deer prevents starvation caused by overpopulation.

People believe that intelligence and decency support their side of an argument. To be persuaded, they must see these qualities in your argument. Otherwise, they will persist in their opposition.





"COM

167

6k

Sample argument

6k Sample student writing: Argument

In the paper that begins on the next page, student writer Sam Jacobs argues that the shift from print to online news benefits readers by providing them with new opportunities to produce news and to think more critically as consumers of news. Notice how he appeals to his readers by presenting opposing views fairly before providing his own arguments.

In writing the paper, Jacobs consulted both print and online sources. When he quotes, summarizes, or paraphrases information from a source, he cites the source with an MLA (Modern Language Association) in-text citation. Citations in the paper refer readers to the list of works cited at the end of the paper. (For more details about citing sources, see 54.)

For a guide to writing an argument essay, see pages 174–75.

hackerhandbooks.com/bedhandbook

Academic reading and writing > Model papers > Jacobs, "From Lecture to Conversation: Redefining What's 'Fit to Print'" (argument)

> www.ebook777.com

Reading and writing arguments

Jacobs 1

Sam Jacobs Professor Alperini English 101 19 March 2012

(s ==

^{arg}

From Lecture to Conversation: Redefining What's "Fit to Print"

In his opening sentences, Jacobs provides background for his thesis.

free

168

Thesis states the main point.

Jacobs does not need a citation for common knowledge.

"All the news that's fit to print," the motto of the *New York Times* since 1896, plays with the word *fit*, asserting that a news story must be newsworthy and must not exceed the limits of the printed page. The increase in online news consumption, however, challenges both meanings of the word *fit*, allowing producers and consumers alike to rethink who decides which topics are worth covering and how extensive that coverage should be. Any cultural shift usually means that something is lost, but in this case there are clear gains. The shift from print to online news provides unprecedented opportunities for readers to become more engaged with the news, to hold journalists accountable, and to participate as producers, not simply as consumers.

Guided by journalism's code of ethics—accuracy, objectivity, and fairness—print news reporters have gathered and delivered stories according to what editors decide is fit for their readers. Except for op-ed pages and letters to the editor, print news has traditionally had a one-sided relationship with its readers. The print news media's reputation for objective reporting has been held up as "a stop sign" for readers, sending a clear message that no further inquiry is necessary (Weinberger). With the rise of the Internet, however, this model has been criticized by journalists such as Dan Gillmor, founder of the Center for Citizen Media, who argues that traditional print journalism treats "news as a lecture," whereas online news is "more of a conversation" (xxiv). Print news arrives on the doorstep

Marginal annotations indicate MLA-style formatting and effective writing.





169

7.com

Jacobs 2

6k

every morning as a fully formed lecture, a product created without participation from its readership. By contrast, online news invites readers to participate in a collaborative process—to question and even help produce the content.

One of the most important advantages online news offers over print news is the presence of built-in hyperlinks, which carry readers from one electronic document to another. If readers are curious about specific examples. the definition of a term, the roots of a story, or other perspectives on a topic, links provide a path. Links help readers become more critical consumers of information by engaging them in a totally new way. For instance, the link embedded in the story "Window into Fed Debate over a Crucial Program" (Healy) allows readers to find out more about the trends in consumer spending and to check the journalist's handling of an original source (see fig. 1). This kind of link gives readers the opportunity to conduct their own evaluation of the evidence and verify the journalist's claims.

Links provide a kind of transparency impossible in print because they allow readers to see through online news to the "sources, disagreements, and the personal assumptions and values" that may have influenced a news story (Weinberger). The International Center for Media and the Public Agenda underscores the importance of news organizations letting "customers in on the often tightly held little secrets of journalism." To do so, they suggest, will lead to "accountability and accountability leads to credibility" ("Openness"). These tools alone don't guarantee that news producers Source is cited in will be responsible and trustworthy, but they encourage an open and transparent environment that benefits news consumers.

Not only has technology allowed readers to become more critical news consumers, but it also has helped some to become news

Transition moves from Jacobs's main argument to

Jacobs clarifies key terms (transparency and accountability).

MLA style.

Jacobs develops the thesis.

www.ebook777.com

Reading and writing arguments

(S ==

^{arg} 6k

free e

170

	Jacobs
producers. Th	e Web gives ordinary people the power to report on the
dav's events	Anyone with an Internet connection can publish on blog
5	, , , , , , , , , , , , , , , , , , ,
and Web sites	s, engage in online discussion forums, and contribute
	reeted the news with a small cheer because sales excluding automobiles
actually grew in S	eptember, suggesting that consumer spending was stabilizing.
Over all, retail sal	es fell 1.5 percent in September from a month earlier, the Commerce
Department repo	rted, better than an anticipated decline of 2.1 percent.
Retail sales exclud	ling automobiles and parts grew 0.5 percent, largely because of
higher sales at gas	s stations and grocery stores.
Auto dealers bore	the brunt of the month's declines.
	ped dealerships in late July and August to take advantage of the
	billion <u>cash-for-clunkers</u> program, which offered rebates of up to people to swap their older cars for more <u>fuel-efficient</u> models.
\$4,500 to entice p	beople to swap their order cars for more <u>inter-enricient</u> models.
Sales at auto deale	ers surged in August, but fell 11 percent in September.
I F	Timothy Winters / Ian Thomas
A version of this article page B3 of the New Ye	CB09-154 Service Sector Statistics Division
	(301) 763-2713
	FOR IMMEDIATE RELEASE
	WEDNESDAY, OCTOBER 14, 2009 AT 8:30 A.M. EDT
	ADVANCE MONTHLY SALES FOR RETAIL TRADE
	AND FOOD SERVICES
	SEPTEMBER 2009
INSIDE NYTIMES.	The U.S. Census Bureau announced today that advance estimates of
	U.S. retail and food services sales for September, adjusted for seasonal
	variation and holiday and trading-day differences, but not for price
	changes, were $\$_{3,4,7}$ billion, a decrease of 1.5 percent ($\pm 0.5\%$) from the previous month and 5.7 percent ($\pm 0.7\%$) below September 2008. Total sales for the July through September 2009 period were down

Fig. 1. Links embedded in online news articles allow readers to move from the main story to original sources, related articles, or background materials. The link in this online article (Healy) points to a government report, the original source of the author's data on consumer spending.





Sample argument

171

7.com

Jacobs 4

6k

video and audio recordings. Citizen journalists with laptops, cell phones, and digital camcorders have become news producers alongside large news organizations.

Not everyone embraces the spread of unregulated news reporting online. Critics point out that citizen journalists are not necessarily trained to be fair or ethical, for example, nor are they subject to editorial oversight. Acknowledging that citizen reporting is **Opposing views** are presented more immediate and experimental, critics also question its accuracy fairly. and accountability: "While it has its place . . . it really isn't journalism at all, and it opens up information flow to the strong probability of fraud and abuse. . . . Information without journalistic standards is called gossip," writes David Hazinski in the Atlanta Journal-Constitution (23A). In his book Losing the News, media specialist Alex S. Jones argues that what passes for news today is in fact "pseudo news" and is "far less reliable" than traditional print news (27). Even Jacobs counters opposing a supporter like Gillmor is willing to agree that citizen journalists are arguments. "nonexperts," but he argues that they are "using technology to make a profound contribution, and a real difference" (140).

Citizen reporting made a difference in the wake of Hurricane Katrina in 2005. Armed with cell phones and laptops, regular citizens relayed critical news updates in a rapidly developing crisis, often before traditional journalists were even on the scene. In 2006, the enormous contributions of citizen journalists were recognized when the New Orleans Times-Picayune received the Pulitzer Prize in public service for its online coverage-largely citizen-generated-of Hurricane Katrina. In recognizing the paper's "meritorious public specific service," the Pulitzer Prize board credited the newspaper's blog for "heroic, multi-faceted coverage of [the storm] and its aftermath" support. ("2006 Pulitzer"). Writing for the Online Journalism Review, Mark Glaser

A vivid example helps Jacobs make his point.

Jacobs uses evidence for

www.ebook777.com

Reading and writing arguments

(S ==>

Jacobs 5

emphasizes the role that blog updates played in saving storm victims' lives. Further, he calls the *Times-Picayune*'s partnership with citizen journalists a "watershed for online journalism."

Conclusion echoes the thesis without dully repeating it.

free e

172

^{arg} 6k

> The Internet has enabled consumers to participate in a new way in reading, questioning, interpreting, and reporting the news. Decisions about appropriate content and coverage are no longer exclusively in the hands of news editors. Ordinary citizens now have a meaningful voice in the conversation—a hand in deciding what's "fit to print." Some skeptics worry about the apparent free-for-all and loss of tradition. But the expanding definition of news provides opportunities for consumers to be more engaged with events in their communities, their nations, and the world.





Sample argument

7.com

arg 6k

173

Works Cited Gillmor, Dan. We the Media: Grassroots Journalism by the People, fo the People. Sebastopol: O'Reilly, 2006. Print. Glaser, Mark. "NOLA.com Blogs and Forums Help Save Lives after Katrina." OJR: The Online Journalism Review. Knight Digital	Works cited page uses MLA style.
Media Center, 13 Sept. 2005. Web. 2 Mar. 2012. Hazinski, David. "Unfettered 'Citizen Journalism' Too Risky." Atlanta Journal-Constitution 13 Dec. 2007: 23A. General OneFile. Web 2 Mar. 2012.	
 Healy, Jack. "Window into Fed Debate over a Crucial Program." New York Times. New York Times, 14 Oct. 2009. Web. 4 Mar. 2012. Jones, Alex S. Losing the News: The Future of the News That Feeds Democracy. New York: Oxford UP, 2009. Print. "Openness and Accountability: A Study of Transparency in Globa Media Outlets." ICMPA: International Center for Media and Public Agenda. Intl. Center for Media and the Public Agenda 2006. Web. 26 Feb. 2012. 	alphabetized by authors' last names (or by title when a work has no author). I the
"The 2006 Pulitzer Prize Winners: Public Service." <i>The Pulitzer Prizes</i> Columbia U, n.d. Web. 2 Mar. 2012. Weinberger, David. "Transparency Is the New Objectivity." <i>Joho the</i> <i>Blog.</i> David Weinberger, 19 July 2009. Web. 26 Feb. 2012.	Abbreviation "n.d." indicates that the online source has no update date.

Writing Guide Argument Essay

Composing an **argument** gives you the opportunity to propose a reasonable solution to a debatable issue. You say to your readers: "Here is my position, here is the evidence that supports the position, and here is my response to other positions on the issue." A sample argument essay begins on page 168.

Key features

- A thesis, stated as a clear position on a debatable issue, frames an argument essay. The issue is debatable because reasonable people disagree about it.
- An examination of the issue's context indicates why the issue is important, why readers should care about it, or how your position fits into the debates surrounding the topic.
- Sufficient, representative, and relevant evidence supports the argument's claims. Evidence needs to be specific and persuasive; quoted, summarized, or paraphrased fairly and accurately; and cited correctly.
- Opposing positions are summarized and countered. By anticipating and countering objections to your position, you establish common ground with readers and show yourself as a reasonable and well-informed writer.

Thinking ahead: Presenting or publishing

You may have some flexibility in how you present or publish your argument. If you submit your argument as an audio or video essay, make sure you understand the genre's conventions and think through how your voice or a combination of sounds and images can help you establish your *ethos*. If you are taking a position on a local issue, consider publishing your argument in the form of a newspaper op-ed or letter to the editor. The benefit? A real-world audience.

Writing your argument



Generate ideas by brainstorming responses to questions such as the following.

- What is the debate around your issue? What sources will help you learn more about your issue?
- What position will you take? Why does your position need to be argued?
- What evidence supports your position? What evidence makes you question your position?
- What types of appeals ethos, logos, pathos might you use to persuade readers? How will you build common ground with your readers?

Draft

Try to figure out the best way to structure your argument. A typical outline might include the following steps: Capture readers' attention; state your position; give background information; outline your major claims with specific evidence; recognize and respond to opposing points of view; and end by reinforcing your point and why it matters.

As you draft, think about the best order for your claims. You could organize by strength, building to your strongest argument (instead of starting with your strongest), or by concerns your audience might have.



Ask your reviewers for specific feedback. Here are some questions to guide their comments.

- Is the thesis clear? Is the issue debatable?
- Is the evidence persuasive? Is more needed?
- Is your argument organized logically?
- Are there any flaws in your reasoning or assumptions that weaken the argument?
- Have you presented yourself as a knowledgeable, trustworthy writer?
- Does the conclusion pull together your entire argument? How might the conclusion be more effective?



tree e

176



Reading and writing about literature

Reading and writing about literature

All good writing about literature attempts to answer a question, spoken or unspoken, about the text.

- How does street language function in Gwendolyn Brooks's "We Real Cool"?
- Why does Margaret Atwood make so many biblical allusions in *The Handmaid's Tale?*
- In what ways does Louise Erdrich's *Love Medicine* draw on oral narrative traditions?

The goal of a literature analysis should be to answer such questions with a meaningful and persuasive interpretation.

7a Be an active reader.

Responding to literature starts with becoming an engaged and active reader. Read the work through once, closely and carefully. Think of it as speaking to you: What is it telling you? Asking you? Trying to make you feel? Then go back and read it a second time. Rereading is a central part of the process of developing an analysis. If the work provides an introduction and footnotes, read them as well. They may provide key information. Use the dictionary to look up words unfamiliar to you or words with connotations that may influence the work's meaning.

As you read and reread, interact with the work by posing questions and looking for possible answers. The chart on pages 180–81 suggests some questions about literature that may help you become a more engaged, active reader.



Forming an interpretation

<u>.com</u>

177

lit 7Ь

Annotating the work

Annotating the work—in other words, interacting with the text by taking notes—is a way to focus your reading, capture your responses, and prepare for a class discussion. The first time you read the work through, you may want to indicate passages you find especially significant or puzzling—with a pencil or highlighter or by taking notes electronically. On a more careful rereading, pay particular attention to those passages, and jot down your ideas and reactions in a notebook or (if you own the text) on the pages. As you annotate, you can try out ideas and develop your questions and perspectives about the work. (See 4a for an annotated article.)

Discussing the work

Understanding literature can be a social experience, and class discussions often lead to interesting insights about a literary work, perhaps by calling attention to details that you took little notice of on a first reading. Discussions don't always occur face-to-face. In many classes, they happen online in discussion forums, chat rooms, blogs, or wikis. On page 178 is a set of blog postings about a character in Joyce Carol Oates's short story "Where Are You Going, Where Have You Been?"

7b Form an interpretation.

After rereading, taking notes, and perhaps discussing the work, you are ready to form an interpretation—your understanding of the meaning of details in the work. At this stage, try to focus on one aspect of the work. Look through your notes and annotations for recurring questions and insights.

Focusing on a central issue

In writing an analysis of literature, you will focus on a central issue. Your job isn't to say everything about the work that can





Reading and writing about literature

CONVERSATION ABOUT A SUBJECT

Dr. Connelly's Blog | ENG 101, Section 4

Who is Arnold Friend?

Posted by Professor Barbara Connolly, Thu Mar 7, 2013 4:36 PM

At one point during the story Arnold Friend demands, "Don't you know who I am?" Who do you think he is? Does the reader or Connie ever really know?

View comments | Add a comment

3 comments on

li+ **7**b

free e

178

"Who is Arnold Friend?" Original post

2 Posted by Zoe Marshall, Thu Mar 7, 2013 7:23 PM

I think we're not supposed to know who Arnold Friend is. When he first arrives at Connie's house she asks him. "Who the hell do you think you are?" but Arnold ignores her question by changing the subject. He never tells her who he really is, only that he's her friend and her lover.

Posted by Jon Fietze, Thu Mar 7, 2013 8:04 PM

I found a lot of parallels between Arnold and the wolf in "Little Red Riding Hood." For example, Connie notices Arnold's hair, his teeth, and his grin. It reminded me of that part in "Little Red Riding Hood" when Little Red says, "Oh, Grandmother, what big teeth you have!"

Posted by Yuko Yoshikawa, Thu Mar 7, 2013 11:11 PM

I was thinking the same thing. Plus, Arnold seems like he's dressing up to hide who he is. Connie thinks that his hair is like a wig, and later that his face is a mask. It reminded me of when the wolf puts on the grandmother's clothing to trick Little Red Riding Hood, just like Arnold is trying to trick Connie.

- Instructor's prompt. 1
- 2 A series of student responses to the prompt.



Forming an interpretation

179

possibly be said. It is to develop a sustained, in-depth interpretation that illuminates the work in some specific way. For example, you may think that Huckleberry Finn is an interesting book because it not only contains humor and brilliant descriptions of scenery but also tells a serious story of one boy's development. But to develop this general response into an interpretation, you will have to find a focus. For example, you might address the ways in which the runaway slave Jim uses humor to preserve his dignity. Or you might examine the ironic contradictions between what Huck says and what his heart tells him.

Asking questions that lead to an interpretation

Good interpretations generally arise from good questions. What is it about the work that puzzles or intrigues you? What do you want to know more about? By asking yourself such questions, you will push yourself beyond your first impressions to deeper insights.

In writing an analysis, you might answer questions about literary techniques, such as the author's handling of plot, setting, or character. Or you could respond to questions about social context as well—what a work reveals about the time and culture in which it was written. Both kinds of questions are included in the chart on pages 180-81.

Often you will find yourself writing about both technique and social context. For example, Margaret Peel, a student who wrote an essay on Langston Hughes's poem "Ballad of the Landlord," addressed the following question, which touches on both language and race:

How does the poem's language—through its four voices—dramatize the experience of a black man in a society dominated by whites?

hackerhandbooks.com/bedhandbook

C Academic reading and writing > As you write: Asking questions about literature



Reading and writing about literature

Questions to ask about literature

Questions about technique

Plot: What central conflicts drive the plot? Are they internal (within a character) or external (between characters or between a character and a force)? How are conflicts resolved?

Setting: Does the setting (time and place) create an atmosphere, give an insight into a character, suggest symbolic meanings, or hint at the theme of the work?

Character: What seems to motivate the central characters? Do any characters change significantly? If so, what have they learned from their experiences? Do contrasts between characters highlight important themes?

Point of view: Does the point of view — the perspective from which the story is narrated or the poem is spoken — influence our understanding of events? Does the narration reveal the character traits of the speaker, or does the speaker merely observe others? Is the narrator innocent, naive, or deceitful?

Theme: Does the work have an overall theme (a central insight about people or a truth about life, for example)? If so, how do details in the work illuminate this theme?

Language: Does language – formal or informal, standard or dialect, ordinary or poetic, cool or passionate – reveal the character of speakers? How do metaphors, similes, and sensory images contribute to the work? How do recurring images enrich the work and hint at its meaning?

Questions about social context

Historical context: What does the work reveal about — or how was it shaped by — the time and place in which it was written? Does the work appear to promote or undermine a philosophy that was popular in its time, such as feminism in the mid-twentieth century?

Class: How does social class shape or influence characters' choices and actions? How does class affect the way characters view or are viewed by others? What economic struggles or power relationships does the work reflect or depict?

180

lit 7Ь

free e



Drafting a working thesis

OUESTIONS TO ASK ABOUT LITERATURE (cont.)

Race and culture: Are any characters portrayed as being caught between cultures: between a traditional and an emerging culture, for example? Are any characters engaged in a conflict with society because of their race or ethnic background? Does the work celebrate a specific culture and its traditions?

Gender: Are any characters' choices restricted because of gender? What are the power relationships between the sexes? Do any characters resist the gender roles that society has assigned to them? Do other characters choose to conform to those roles?

Archetypes (or universal types): Does a character, an image, or a plot fit a pattern – a type – that has been repeated in stories throughout history and across cultures? (For example, nearly every culture has stories about heroes, guests, redemption, and revenge.) How is an archetypal character, image, or plot line similar to or different from others like it?

In the introduction of your paper, you will usually announce your interpretation in a one- or two-sentence thesis. The thesis answers the central question that you posed. Here, for example, is Margaret Peel's two-sentence thesis:

Langston Hughes's "Ballad of the Landlord" is narrated through four voices, each with its own perspective on the poem's action. These opposing voices—of a tenant, a landlord, the police, and the press dramatize a black man's experience in a society dominated by whites.

7c Draft a working thesis.

A thesis, which often appears in the introduction, announces an essay's main point (see also 1c and 53a). In a literature analysis, your thesis will answer the central question that you have asked

hackerhandbooks.com/bedhandbook

C Academic reading and writing > As you write: Evaluating a working thesis Academic reading and writing > Exercises: 7–1

www.ebook777.com

181

li+ **7**c 7.com



about the work. Putting your working thesis and notes into an informal outline can help you organize your ideas.

Drafting a thesis

When drafting your thesis, aim for a strong, assertive summary of your interpretation. Here, for example, is a successful thesis taken from a student essay, together with the central question the student had posed.

QUESTION

What is the significance of the explorer Robert Walton in Mary Shelley's novel *Frankenstein*?

THESIS

Through the character of Walton, Shelley suggests that the most profound and useful sort of knowledge is not a knowledge of nature's secrets but a knowledge of the limits of knowledge itself.

As in other college writing, the thesis of a literature paper should not be too factual, too broad, or too vague (see 1e). For an essay on Mark Twain's *Huckleberry Finn*, the first three examples would all make weak thesis statements.

TOO FACTUAL

As a runaway slave, Jim is in danger from the law.

TOO BROAD

In *Huckleberry Finn*, Mark Twain criticizes mid-nineteenth-century American society.

TOO VAGUE

Huckleberry Finn is Twain's most exciting work.



Drafting a working thesis

7c

183

The following thesis statement is sharply focused and presents a central idea that requires discussion and support. It connects a general point (that Twain objects to empty piety) to those specific aspects of the novel the paper will address (Huck's status as narrator, Huck's comments on religion).

ACCEPTABLE THESIS

Because Huckleberry Finn is a naive narrator, his comments on conventional religion function ironically at every turn, allowing Twain to poke fun at empty piety.

Sketching an outline

Your thesis may strongly suggest a method of organization, in which case you will have little difficulty jotting down your essay's key points. Consider, for example, the following informal outline, based on a thesis that leads naturally to a three-part organization.

Thesis: In Zora Neale Hurston's novel *Their Eyes Were Watching God*, Janie grows into independence through a series of marriages: first to Logan Killicks, who treats her as a source of farm labor; next to Jody Starks, who sees her as a symbol of his own power; and then to Tea Cake, with whom she shares a passionate and satisfying love that leads her to self-discovery.

- Marriage to Logan Killicks: arranged by grandmother, Janie as labor, runs away
- Marriage to Jody Starks: Eatonville, Jody as mayor, violence, Jody's death
- Marriage to Tea Cake: younger man, love, shooting, return to Eatonville

Whether to use an informal or a formal outline (see 1d) is to some extent a matter of personal preference. For most purposes, you will probably find that an informal outline is sufficient, perhaps even preferable.

www.ebook777.com

Reading and writing about literature

(S ==>

tree e

184

lit **7d**

Drafting an introduction that announces your interpretation

The introduction to a literature analysis is usually one paragraph long. In most cases, you will want to begin the paragraph with a few sentences that provide context for your thesis and to end it with a thesis that sums up your interpretation. You may also want to note the question or issue that motivated your interpretation. In this way, you will help your readers understand not only what your idea or thesis *is* but also why it *matters*.

The following is an introductory paragraph announcing a student's interpretation of one aspect of the novel *Frankenstein*; the thesis is highlighted.

In Mary Shelley's novel *Frankenstein*, Walton's ambition as an explorer, to find a passage to the North Pole, mirrors Frankenstein's ambition as a scientist, to discover and master the secret of life. But where Frankenstein is ultimately destroyed by his quest for knowledge, Walton turns back from his quest when he learns of Frankenstein's fate. Walton's story might seem unimportant, but paired with Frankenstein's, it keeps us from missing one of the novel's most important themes. Through the character of Walton, Shelley suggests that the most profound and useful sort of knowledge is not a knowledge of nature's secrets but a knowledge of the limits of knowledge itself.

7d Support your interpretation with evidence from the text; avoid plot summary.

Your thesis and preliminary outline will point you toward details in the text relevant to your interpretation. As you begin drafting the body of your paper, make good use of those details.

Supporting your interpretation

As a rule, each paragraph in the body of your paper should focus on some aspect of your overall interpretation and should include



Using evidence; avoiding plot summary

.com

185

lit 7d

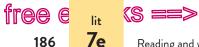
a topic sentence that states the main idea of the paragraph. The rest of the paragraph should present details and quotations from the work that back up your interpretation. In the following paragraph, which develops part of the organization sketched on page 183, the topic sentence comes first. It sums up the significance of Janie's marriage to Logan Killicks in Zora Neale Hurston's novel *Their Eyes Were Watching God.*

Janie finds her marriage to Logan Killicks unsatisfying because she did not choose him and cannot love him. The marriage is arranged by Janie's grandmother and caretaker, Nanny, so that Janie will have a secure home after Nanny dies. When Janie objects to the marriage, Nanny tells her, "'Tain't Logan Killicks Ah wants you to have, baby, it's protection" (15). Janie marries Logan even though she does not love him. She "wait[s] for love to begin" (22), but love never comes. At first, Logan dotes on Janie, but as time passes he demands more and more work from her. Although she works hard in the kitchen, he wants her to perform traditionally masculine tasks such as chopping wood, plowing fields, and shoveling manure. When Janie suggests that they each have their roles—"Youse in yo' place and Ah'm in mine"—Logan asserts his authority over her and doesn't seem to relate to her as family: "You ain't got no particular place. It's wherever Ah need yuh" (31). As husband and wife, Janie and Logan are estranged from each other. Janie tells him, "You ain't done me no favor by marryin' me" (31). Janie's leaving the marriage is the first step in her growing independence.

Notice that the writer has quoted dialogue from the novel to lend both flavor and substance to her interpretation (quotations are cited with page numbers). Notice too that the writer is *interpreting* the work: She is not merely summarizing the plot.

Avoiding simple plot summary

In a literature paper, it is tempting to rely heavily on plot summary and avoid interpretation. You can resist this temptation by paying special attention to your topic sentences.



www.ebook777.com

Reading and writing about literature

DRAFT: A TOPIC SENTENCE THAT LEADS TO PLOT SUMMARY

As they drift down the river on a raft, Huck and Jim have many philosophical discussions.

REVISED: A TOPIC SENTENCE THAT ANNOUNCES AN INTERPRETATION

The theme of growing moral awareness is reinforced by the many philosophical discussions between Huck and Jim as they drift down the river on a raft.

Remember that readers are interested in your ideas about a work the questions you are asking and the details you find significant. To avoid simple plot summary, keep the following strategies in mind as you write.

- When you write for an academic audience, you can assume that most readers have read the work. You need to include some summary as background, but the emphasis should be on your ideas and your interpretation of the work.
- Pose questions that lead to an interpretation or judgment of the work rather than to a summary. The questions in the chart on pages 180–81 can help steer you away from summary and toward interpretation.
- Read your essay out loud. If you hear yourself listing events from the work, stop and revise.
- Rather than organizing your paper according to the work's sequence of events, organize it in a way that brings out the relationship among your ideas.

7e Observe the conventions of literature papers.

The academic discipline of English literature has certain conventions, or standard practices, that scholars in the field use when writing about literature. These conventions help scholars



Integrating quotations from the text

7.com

187

lit 7f

contribute their ideas clearly and efficiently. If you follow these conventions, you will enhance your credibility and enable your readers to focus more easily on your ideas.

Referring to authors, titles, and characters

The first time you refer to an author of a literary work or a secondary source, such as a critical essay, use the author's full name: *Virginia Woolf is known for her experimental novels*. In subsequent references, you may use the last name only: *Woolf's early work was largely overlooked*. As a rule, do not use personal titles such as *Mr*. or *Ms*. or *Dr*. when referring to authors.

When you mention the title of a short story, an essay, or a short or medium-length poem, put the title in quotation marks: "The Progress of Love" by Alice Munro (see 37c). Italicize the titles of novels, nonfiction books, plays, and long poems: *The Fourth Hand* by John Irving (see 42a).

Using the present tense to describe fictional events

Perhaps because fictional events have not actually occurred in the past, the literary convention is to describe them in the present tense. Until you become used to this convention, you may find yourself shifting between present and past tense. As you revise your draft, make sure that you have used the present tense consistently.

NOTE: See also pages 188–89 on avoiding shifts in tenses when you integrate quotations into your own text.

7f Integrate quotations from the text.

Integrating quotations from a literary text can lend vivid support to your argument, but keep most quotations fairly short. Excessive use of long quotations may interrupt the flow of your interpretation. (The examples in this section use MLA style for citing sources. See 56a for details.)

(S ==> WV



Reading and writing about literature

Introducing literary quotations

When introducing quotations from a literary work, make sure that you don't confuse the author with the narrator of a story, the speaker of a poem, or a character in a story or play. Instead of naming the author, you can refer to the narrator or speaker—or to the work itself.

INAPPROPRIATE

tr<u>aa</u>

188

e

lit **7f**

Poet Andrew Marvell describes his fear of death like this: "But at my back I always hear / Time's wingèd chariot hurrying near" (21-22).

APPROPRIATE

Addressing his beloved, the speaker of the poem argues that death gives them no time to waste: "But at my back I always hear / Time's wingèd chariot hurrying near" (21-22).

APPROPRIATE

The poem "To His Coy Mistress" says as much about fleeting time and death as it does about sexual passion. Its most powerful lines are "But at my back I always hear / Time's wingèd chariot hurrying near" (21-22).

In the last example, you could mention the author as well: Andrew Marvell's poem "To His Coy Mistress" says as much. . . . Although the author is mentioned, readers will not confuse him with the speaker of the poem.

Providing context for quotations

When you quote the words of a narrator, speaker, or character in a literary work, you should name who is speaking and provide a context for the quoted words. In the following example, the quoted language is from Shirley Jackson's short story "The Lottery."

When a neighbor suggests that the lottery should be abandoned, Old Man Warner responds, "There's *always* been a lottery" (284).



Integrating quotations from the text

7.com

189

lit **7f**

Avoiding shifts in tense when quoting

Because it is conventional to write about literature in the present tense (see p. 187) and because literary works often use other tenses, you will need to exercise some care when weaving quotations into your own writing. One student's draft of an essay on Nadine Gordimer's short story "Friday's Footprint" included the following awkward sentence, in which the present-tense main verb *sees* is followed by the past-tense verb *blushed* in the quotation.

TENSE SHIFT

When Rita sees Johnny's relaxed attitude, "she <u>blushed</u>, like a wave of illness" (159).

When revising, the writer considered two ways to avoid the shift from present to past tense: to paraphrase the reference to Rita's blushing and reduce the length of the quotation or to change the verb in the quotation to the present tense, using brackets to indicate the change. (For advice on using brackets to indicate changes in a quotation, see 39c.)

REVISION 1

When Rita sees Johnny's relaxed attitude, she is overcome with embarrassment, "like a wave of illness" (159).

REVISION 2

When Rita sees Johnny's relaxed attitude, "she blushe[s], like a wave of illness" (159).

Citing quotations

MLA guidelines for citing quotations differ somewhat for short stories or novels, poems, and plays.



Reading and writing about literature

tree e

190

lit **7f**

Short stories or novels To cite a passage from a short story or a novel, use a page number in parentheses after the quoted words.

The narrator of Madeleine Thien's "Simple Recipes" remembers a conversation in which her mother described guilt as something one could "shrink" and "compress." After a time, according to the mother, "you can blow it off your body like a speck of dirt" (12).

When a quotation is five lines or longer, set it off from the text by indenting one inch from the left margin; when you set a quotation off from the text, do not use quotation marks. Put the parenthetical citation after the final mark of punctuation.

Sister's tale begins with "I," and she makes every event revolve around herself, even her sister's marriage:

I was getting along fine with Mama, Papa-Daddy, and Uncle Rondo until my sister Stella-Rondo just separated from her husband and came back home again. Mr. Whitaker! Of course I went with Mr. Whitaker first, when he first appeared here in China Grove, taking "Pose Yourself" photos, and Stella-Rondo broke us up. (46)

Poems To cite lines from a poem, use line numbers in parentheses at the end of the quotation. For the first reference, use the word "lines": (lines 1-2). Thereafter use just the numbers: (12-13).

The opening lines of Frost's "Fire and Ice" strike a conversational tone: "Some say the world will end in fire, / Some say in ice" (1-2).

Enclose quotations of three or fewer lines of poetry in quotation marks within your text, and indicate line breaks with a slash, as in the example just given. (See also 39e and item 25 on pp. 594–95.)



Integrating quotations from the text

7.com

191

lit **7f**

When you quote four or more lines of poetry, set the quotation off from the text by indenting one inch and omit the quotation marks. Put the line numbers in parentheses after the final mark of punctuation.

Plays To cite lines from a play, include the act number, scene number, and line numbers (as many of these as are available) in parentheses at the end of the quotation. Separate the numbers with periods, and use arabic numerals (1, 2, 3) unless your instructor prefers roman numerals.

Two attendants silently watch as the sleepwalking Lady Macbeth subconsciously struggles with her guilt: "Here's the smell of the blood still. All the perfumes of Arabia will not sweeten this little hand" (5.1.50-51).

If no act, scene, or line numbers are available, use a page number.

When a quotation from a play takes up four or fewer typed lines in your paper and is spoken by only one character, put quotation marks around it and run it into the text of your essay, as in the previous example. If the quotation consists of two or three lines from a verse play, use a slash for line breaks, as for poetry (see p. 190). When a dramatic quotation by a single character is five typed lines or longer (or more than three lines in a verse play), treat it like a passage from a short story or a novel (see p. 190): Indent the quotation one inch from the left margin and omit quotation marks. Include the citation in parentheses after the final mark of punctuation.

When quoting dialogue between two or more characters in a play, set the quotation off from the text. Type each character's name in all capital letters at a one-inch indent from the left margin. Indent subsequent lines under the character's name an additional one-quarter inch. (See the example on the next page.)

hackerhandbooks.com/bedhandbook

C Academic reading and writing > As you write: Using quotations in literature papers



free e

192

HUGH.... [Lancey] then explained that he does not speak Irish. Latin? I asked. None. Greek? Not a syllable. He speaks — on his own admission — only English; and to his credit he seemed suitably verecund — James?
JIMMY. Verecundus — humble.
HUGH. Indeed — he voiced some surprise that we did not speak his language. (act 1)

7g Document secondary sources appropriately and avoid plagiarism.

Many times, an analysis of literature relies wholly on the primary source—the literary work under discussion. In addition to relying on primary sources, some analyses draw on secondary sources: essays of literary criticism, a biography or autobiography of the author, or histories of the era in which the work was written. When you use secondary sources, you must document them with MLA in-text citations and a list of works cited as explained in 56. (For an example of a paper that uses secondary sources, see pp. 196–98.)

Keep in mind that even when you use secondary sources, your main goal should be to develop your own understanding and interpretation of the literary work.

Whenever you use secondary sources, you must document them to avoid plagiarism. Plagiarism is unacknowledged borrowing of a source's words or ideas. (See 54b.)

Documenting secondary sources

Most literature papers use the documentation system recommended by the Modern Language Association (MLA). This system of documentation is discussed in detail in 56.



Documenting secondary sources; avoiding plagiarism

MLA recommends in-text citations that refer readers to a list of works cited. An in-text citation names the author of the source, often in a signal phrase, and gives the page number in parentheses. At the end of the paper, a list of works cited provides publication information about the sources used in the paper.

7.com

193

lit 7g

MLA IN-TEXT CITATION

Finding Butler's science fiction novel *Xenogenesis* more hopeful than *Frankenstein*, Theodora Goss and John Paul Riquelme note that "[h]uman and creature never bridge their differences in Shelley's narrative, but in Butler's they do . . ." (437).

SAMPLE ENTRY IN THE LIST OF WORKS CITED

Goss, Theodora, and John Paul Riquelme. "From Superhuman to Posthuman: The Gothic Technological Imaginary in Mary Shelley's Frankenstein and Octavia Butler's Xenogenesis." Modern Fiction Studies 53.3 (2007): 434-59. Print.

As you document secondary sources with in-text citations and a list of works cited, you will need to consult 56a and 56b.

Avoiding plagiarism; being responsible

The rules about plagiarism are the same for literary papers as for other academic and research writing (see 51c and 54 for important details). To be fair and ethical, you must acknowledge your responsibility to the writers of any sources you use. If another critic's work suggested an interpretation to you or if someone else's research clarified an obscure point, it is your responsibility to cite the source. In addition to citing the source, you must place any borrowed language in quotation marks and credit the author. In the following example, the plagiarized words are highlighted.

ORIGINAL SOURCE

Here again Glaspell's story reflects a larger truth about the lives of rural women. Their isolation induced madness in many. The rate of



Reading and writing about literature

insanity in rural areas, especially for women, was a much-discussed subject in the second half of the nineteenth century.

 Elaine Hedges, "Small Things Reconsidered: 'A Jury of Her Peers," p. 59

PLAGIARISM

lit 7g

free e

194

Glaspell may or may not want us to believe that Minnie Wright's murder of her husband is an insane act, but Minnie's loneliness and isolation certainly could have driven her mad. As Elaine Hedges notes, the rate of insanity in rural areas, especially for women, was a much-discussed subject in the second half of the nineteenth century (59).

BORROWED LANGUAGE IN QUOTATION MARKS

Glaspell may or may not want us to believe that Minnie Wright's murder of her husband is an insane act, but Minnie's loneliness and isolation certainly could have driven her mad. As Elaine Hedges notes, "The rate of insanity in rural areas, especially for women, was a much-discussed subject in the second half of the nineteenth century" (59).

Sometimes writers plagiarize unintentionally because they have difficulty paraphrasing a source's ideas. In the first paraphrase of the following source, the writer has copied the highlighted words (without quotation marks) and followed the sentence structure of the source too closely, merely plugging in synonyms (*prowess* for *skill*, *respect* for *esteem*, and so on).

ORIGINAL SOURCE

Mothers [in the late nineteenth century] were advised to teach their daughters to make small, exact stitches, not only for durability but as a way of instilling habits of patience, neatness, and diligence. But such stitches also became a badge of one's needlework skill, a source of self-esteem and of status, through the recognition and admiration of other women.

— Elaine Hedges, "Small Things Reconsidered: 'A Jury of Her Peers,'" p. 62



, COM

195

li+ **7h**

Sample literary analysis

PLAGIARISM: UNACCEPTABLE BORROWING

One of the final clues in the story, the irregular stitching in Minnie's quilt patches, connects immediately with Mrs. Hale and Mrs. Peters. In the late nineteenth century, explains Elaine Hedges, small, exact stitches were valued not only for their durability. They became a badge of one's prowess with the needle, a source of self-respect and of prestige, through the recognition and approval of other women (62).

ACCEPTABLE PARAPHRASE

One of the final clues in the story, the irregular stitching in Minnie's quilt patches, connects immediately with Mrs. Hale and Mrs. Peters. In the late nineteenth century, explains Elaine Hedges, precise needlework was valued for more than its strength. It was a source of pride to women, a way of gaining status in the community of other women (62).

Although the acceptable version uses a few words found in the source, it does not borrow entire phrases without quotation marks or closely mimic the structure of the original. To write an acceptable paraphrase, resist the temptation to look at the source while you write; instead, write from memory. When you write from memory, you will be more likely to use your own words. Ask yourself, "What is the author's meaning?" and then in your own words state your understanding of the author's basic point.

7h Sample student writing: Literary analysis

Following are pages from a sample essay that analyzes a literary work. Dan Larson uses evidence from the primary source, a short story, as well as from secondary sources, essays written by literary critics.

hackerhandbooks.com/bedhandbook

C Academic reading and writing > Sample student writing > Larson, "The Transformation of Mrs. Peters: An Analysis of 'A Jury of Her Peers'" (literary analysis)

ks ==> www.ebook777.com

Reading and writing about literature

Larson 1

Dan Larson Professor Duncan English 102 19 April 2013

> The Transformation of Mrs. Peters: An Analysis of "A Jury of Her Peers"

The opening lines name the story and establish context.

Present tense is used to describe details from the story.

Quotations from the story are cited with page numbers in parentheses.

The opening paragraph ends with Larson's research question.

The thesis asserts Larson's main point.

In Susan Glaspell's 1917 short story "A Jury of Her Peers," two women accompany their husbands and a county attorney to an isolated house where a farmer named John Wright has been choked to death in his bed with a rope. The chief suspect is Wright's wife, Minnie, who is in jail awaiting trial. The sheriff's wife, Mrs. Peters, has come along to gather some personal items for Minnie, and Mrs. Hale has joined her. Early in the story, Mrs. Hale sympathizes with Minnie and objects to the way the male investigators are "snoopin' round and criticizin'" her kitchen (249). In contrast, Mrs. Peters shows respect for the law, saying that the men are doing "no more than their duty" (249). By the end of the story, however, Mrs. Peters has joined Mrs. Hale in a conspiracy of silence, lied to the men, and committed a crime—hiding key evidence. What causes this dramatic change?

One critic, Leonard Mustazza, argues that Mrs. Hale recruits Mrs. Peters "as a fellow 'juror' in the case, moving the sheriff's wife away from her sympathy for her husband's position and towards identification with the accused wom[a]n" (494). While this is true, Mrs. Peters also reaches insights on her own. Her observations in the kitchen lead her to understand Minnie's grim and lonely plight as the wife of an abusive farmer, and her identification with both Minnie and Mrs. Hale is strengthened as the men conducting the investigation trivialize the lives of women.

Marginal annotations indicate MLA-style formatting and effective writing.

196

tree e







Sample literary analysis

197

// .com

Larson 2

li+ 7h

The first evidence that Mrs. Peters reaches understanding on her own surfaces in the following passage:

> The sheriff's wife had looked from the stove to the sinkto the pail of water which had been carried in from outside. . . . That look of seeing into things, of seeing through a thing to something else, was in the eyes of the sheriff's wife now. (251-52)

Something about the stove, the sink, and the pail of water connects with her own experience, giving Mrs. Peters a glimpse into the life of Minnie Wright. The details resonate with meaning.

Social historian Elaine Hedges argues that such details, which evoke the drudgery of a farm woman's work, would not have been lost upon Glaspell's readers in 1917. Hedges tells us what the pail and the stove, along with another detail from the story—a dirty towel on a roller-would have meant to women of the time. Laundry was a dreaded all-day affair. Water had to be pumped, hauled, and boiled; then the wash was rubbed, rinsed, wrung through a wringer, carried outside, and hung on a line to dry. "What the women see, beyond the pail and the stove," writes Hedges, "are the hours of work it took Minnie to produce that one clean towel" (56).

On her own, Mrs. Peters discovers clues about the motive for the murder. Her curiosity leads her to pick up a sewing basket filled with quilt pieces and then to notice something strange: a sudden row of badly sewn stitches. "What do you suppose she was so-nervous about?" asks Mrs. Peters (252). A short time later, Mrs. Peters spots another clue, an empty birdcage. Again she observes details on her own, in this case a broken door and hinge, suggesting that the cage has been roughly handled.

A long quotation is set off by indenting; no ouotation marks are needed; ellipsis dots indicate a sentence omitted from the source.

Larson summarizes ideas from a secondary source and then quotes from that source; he names the author in a signal phrase and gives a page number in parentheses.

Topic sentences present Larson's interpretation.



free e

198

sources.

li+ **7h**



Reading and writing about literature

Larson 7 Works Cited The works cited Ben-Zvi, Linda. "'Murder, She Wrote': The Genesis of Susan Glaspell's page lists the Trifles." Theatre Journal 44.2 (1992): 141-62. Rpt. in Susan primary source (Glaspell's story) Glaspell: Essays on Her Theater and Fiction. Ed. Ben-Zvi. Ann and secondary Arbor: U of Michigan P, 1995. 19-48. Print. Glaspell, Susan. "A Jury of Her Peers." Literature and Its Writers: A Compact Introduction to Fiction, Poetry, and Drama. Ed. Ann Charters and Samuel Charters. 6th ed. Boston: Bedford, 2013. 243-58. Print. Hedges, Elaine. "Small Things Reconsidered: 'A Jury of Her Peers.'" Women's Studies 12.1 (1986): 89-110. Rpt. in Susan Glaspell: Essays on Her Theater and Fiction. Ed. Linda Ben-Zvi. Ann Arbor: U of Michigan P, 1995. 49-69. Print. Mustazza, Leonard. "Generic Translation and Thematic Shift in Susan Glaspell's Trifles and 'A Jury of Her Peers.'" Studies in Short Fiction 26.4 (1989): 489-96. Print.

PART III

Clear Sentences

- 8 Prefer active verbs. 200
- 9 Balance parallel ideas. 204
- 10 Add needed words. 209
- 11 Untangle mixed constructions. 214
- 12 Repair misplaced and dangling modifiers. 218
- 13 Eliminate distracting shifts. 226
- 14 Emphasize key ideas. 232
- 15 Provide some variety. 245

199



As a rule, choose an active verb and pair it with a subject that names the person or thing doing the action. Active verbs express meaning more emphatically and vigorously than their weaker counterparts—verbs in the passive voice and forms of the verb *be*.

PASSIVE	The pumps were destroyed by a surge of power.
BE VERB	A surge of power <i>was</i> responsible for the destruction of the pumps.
ACTIVE	A surge of power <i>destroyed</i> the pumps.

Verbs in the passive voice lack strength because their subjects receive the action instead of doing it. Forms of the verb *be* (*be*, *am*, *is*, *are*, *was*, *were*, *being*, *been*) lack vigor because they convey no action.

Although passive verbs and the forms of *be* have legitimate uses, choose an active verb whenever possible.

Even among active verbs, some are more vigorous and colorful than others. Carefully selected verbs can energize a piece of writing.

Academic English

Although you may be tempted to avoid the passive voice completely, keep in mind that some writing situations call for it, especially scientific writing. For appropriate uses of the passive voice, see page 201; for advice about forming the passive voice, see 28b and 47c.



Active vs. passive verbs

, COM

201

8a

8a Use the active voice unless you have a good reason for choosing the passive.

In the active voice, the subject does the action; in the passive voice, the subject receives the action (see also 47c). Although both voices are grammatically correct, the active voice is usually more effective because it is clearer and more direct.

ACTIVE	Hernando <i>caught</i> the fly ball.
PASSIVE	The fly ball <i>was caught</i> by Hernando.

Passive sentences often identify the actor in a *by* phrase, as in the preceding example. Sometimes, however, that phrase is omitted, and who or what is responsible for the action becomes unclear: *The fly ball was caught*.

Most of the time, you will want to emphasize the actor, so you should use the active voice. To replace a passive verb with an active one, make the actor the subject of the sentence.

The settlers stripped the land of timber before realizing

The land was stripped of timber before the settlers realized

the consequences of their actions.

The revision emphasizes the actors (*settlers*) by naming them in the subject.

Appropriate uses of the passive

The passive voice is appropriate to emphasize the receiver of the action or to minimize the importance of the actor.

APPROPRIATE PASSIVE	Many Hawaiians <i>were forced</i> to leave their homes after the earthquake.
APPROPRIATE PASSIVE	Near harvest time, the tobacco plants <i>are sprayed</i> with a chemical to slow the growth of suckers.



The writer of the first sentence wished to emphasize the receiver of the action, *Hawaiians*. The writer of the second sentence wished to focus on the tobacco plants, not on the people spraying them.

In much scientific writing, the passive voice properly emphasizes the experiment or process being described, not the researcher. Check with your instructor for the preference in your discipline.

8b Replace *be* verbs that result in dull or wordy sentences.

Not every be verb needs replacing. The forms of be (be, am, is, are, was, were, being, been) work well when you want to link a subject to a noun that clearly renames it or to an adjective that describes it: Orchard House was the home of Louisa May Alcott. The harvest will be bountiful after the summer rains.

Be verbs also are essential as helping verbs before present participles (*is flying, are disappearing*) to express ongoing action: *Derrick was fighting the fire when his wife went into labor.* (See 27f.)

If using a *be* verb makes a sentence needlessly dull and wordy, however, consider replacing it. Often a phrase following the verb contains a noun or an adjective (such as *violation*, *resistant*) that suggests a more vigorous, active verb (*violate*, *resist*).

violate

Burying nuclear waste in Antarctica would be in violation of

an international treaty.

Violate is less wordy and more vigorous than be in violation of.

resisted

▶ When Rosa Parks was resistant to giving up her seat on the

bus, she became a civil rights hero.

Resisted is stronger than was resistant to.



7.com

203

8c

Subject that names the actor

8c As a rule, choose a subject that names the person or thing doing the action.

In weak, unemphatic prose, both the actor and the action may be buried in sentence elements other than the subject and the verb. In the following weak sentence, for example, both the actor and the action appear in prepositional phrases, word groups that do not receive much attention from readers.

WEAK	The institution of the New Deal had the effect of
	reversing some of the economic inequalities of the Great Depression.
EMPHATIC	The New Deal reversed some of the economic inequalities of the Great Depression.

Consider the subjects and verbs of the two versions—*institution* had versus New Deal reversed. The latter expresses the writer's point more emphatically.

EXAMPLE The use of pure oxygen can eause healing in wounds that

are otherwise untreatable.

In the original sentence, the subject and verb-use can causeexpress the point blandly. Oxygen can heal makes the point more emphatically and directly.

EXERCISE 8-1 Revise any weak, unemphatic sentences (p. 204) by replacing passive verbs or be verbs with active alternatives. You may need to name in the subject the person or thing doing the action. If a sentence is emphatic, do not change it. Possible revisions appear in the back of the book. More practice: C

The ranger doused the campfire before giving us The campfire was doused by the ranger before we were given ٨

a ticket for unauthorized use of a campsite.

hackerhandbooks.com/bedhandbook

Clear sentences > Exercises: 8-2 to 8-6

Clear sentences > LearningCurve: Active and passive voice



- a. The Prussians were victorious over the Saxons in 1745.
- b. The entire operation is managed by Ahmed, the producer.
- c. The sea kayaks were expertly paddled by the tour guides.
- d. At the crack of rocket and mortar blasts, I jumped from the top bunk and landed on my buddy below, who was crawling on the floor looking for his boots.
- e. There were shouting protesters on the courthouse steps.

9

Balance parallel ideas.

If two or more ideas are parallel, they are easier to grasp when expressed in parallel grammatical form. Single words should be balanced with single words, phrases with phrases, clauses with clauses.

A kiss can be a comma, a question mark, or an exclamation

point.

- Mistinguett

This novel is not to be tossed lightly aside, but to be hurled

with great force. — Dorothy Parker

In matters of principle, stand like a rock; in matters of taste,

swim with the current. — Thomas Jefferson

Writers often use parallelism to create emphasis. (See p. 244.)



,COM

205

11 9a

Parallel ideas in a series

9a Balance parallel ideas in a series.

Readers expect items in a series to appear in parallel grammatical form. When one or more of the items violate readers' expectations, a sentence will be needlessly awkward.

Children who study music also learn confidence, creativity. discipline, and they are creative.

The revision presents all the items in the series as nouns: confidence, discipline, and creativity.

Impressionist painters believed in focusing on ordinary

subjects, capturing the effects of light on those subjects, usina and to use short brushstrokes.

The revision uses *-ing* forms for all the items in the series: *focusing*, capturing, and using.

Racing to get to work on time, Sam drove down the middle ianored

of the road, ran one red light, and two stop signs.

The revision adds a verb to make the three items parallel: drove, ran, and ignored.

In headings and lists, aim for as much parallelism as the content allows.

Headings

Headings on the same level of organization should be written in parallel form-as single words, phrases, or clauses. The following examples show parallel headings from an environmental report and a nursing manual, respectively.

www.ebook777.com

Parallelism

PHRASES AS HEADINGS

Safeguarding Earth's atmosphere Charting the path to sustainable energy Conserving global forests

INDEPENDENT CLAUSES AS HEADINGS

Ask the patient to describe current symptoms.

Take a detailed medical history.

Record the patient's vital signs.

Lists

tr<u>aa</u>

206

e

// 9Ь

Lists are usually introduced with an independent clause followed by a colon. Lists are most readable when they are presented in parallel grammatical form. Like headings, lists might consist of words, phrases, or clauses. The following list consists of parallel noun phrases.

Renewable energy technologies include the following: hydroelectric power, solar power, wind energy, and geothermal energy.

9b Balance parallel ideas presented as pairs.

When pairing ideas, underscore their connection by expressing them in similar grammatical form. Paired ideas are usually connected in one of these ways:

- with a coordinating conjunction such as *and*, *but*, or *or*
- with a pair of correlative conjunctions such as *either*... *or* or *not only*... *but also*
- with a word introducing a comparison, usually than or as

Parallel ideas linked with coordinating conjunctions

Coordinating conjunctions (and, but, or, nor, for, so, and yet) link ideas of equal importance. When those ideas are closely



"COM

207

11 9Ь

Parallel ideas as pairs

parallel in content, they should be expressed in parallel grammatical form.

Emily Dickinson's poetry features the use of dashes and the capitalization of capitalizing common words. ٨

The revision balances the nouns use and capitalization.

Many states are reducing property taxes for home owners ► extendina

and extend tax credits to renters. ٨

The revision balances the verb *reducing* with the verb *extending*.

Parallel ideas linked with correlative conjunctions

Correlative conjunctions come in pairs: either . . . or, neither . . . nor, not only ... but also, both ... and, whether ... or. Make sure that the grammatical structure following the second half of the pair is the same as that following the first half.

Thomas Edison was not only a prolific inventor but also was

a successful entrepreneur.

The words a prolific inventor follow not only, so a successful entrepreneur should follow but also. Repeating was creates an unbalanced effect.

to ▶ The clerk told me either to change my flight or take the train.

To change my flight, which follows either, should be balanced with to take the train, which follows or.

Comparisons linked with than or as

In comparisons linked with than or as, the elements being compared should be expressed in parallel grammatical structure.

www.ebook777.com



// 9c

Parallelism

It is easier to speak in abstractions than grounding one's
 A thoughts in reality.

To speak is balanced with to ground.

In Pueblo culture, according to Silko, to write down the stories of a tribe is not the same as "keeping track of all the stories" (290).
 When you are quoting from a source, parallel grammatical

when you are quoting from a source, parallel grammatical structure—such as *writing*...*keeping*—helps create continuity between your sentence and the words from the source. (See 56a on citing sources in MLA style.)

Comparisons should also be logical and complete. (See 10c.)

9c Repeat function words to clarify parallels.

Function words such as prepositions (*by*, *to*) and subordinating conjunctions (*that*, *because*) signal the grammatical nature of the word groups to follow. Although you can sometimes omit them, be sure to include them whenever they signal parallel structures that readers might otherwise miss.

 Our study revealed that left-handed students were more likely that to have trouble with classroom desks and rearranging desks for exam periods was useful.

A second subordinating conjunction helps readers sort out the two parallel ideas: *that* left-handed students have trouble with classroom desks and *that* rearranging desks was useful.



Needed words

7.com

209

add 10

EXERCISE 9-1 Edit the following sentences to correct faulty parallelism. Possible revisions appear in the back of the book. More practice: e

Rowena began her workday by pouring a cup of coffee and checking checked her e-mail.

- Police dogs are used for finding lost children, tracking criminals, a. and the detection of bombs and illegal drugs.
- b. Hannah told her rock-climbing partner that she bought a new harness and of her desire to climb Otter Cliffs.
- It is more difficult to sustain an exercise program than starting one. c.
- d. During basic training, I was not only told what to do but also what to think.
- Jan wanted to drive to the wine country or at least Sausalito. e.

Add needed words.

Sometimes writers leave out words intentionally, and the meaning of the sentence is not affected. But leaving out words can occasionally cause confusion for readers or make the sentence ungrammatical. Readers need to see at a glance how the parts of a sentence are connected.

Multilingual

Languages sometimes differ in the need for certain words. In particular, be alert for missing articles, verbs, subjects, or expletives. See 29, 30a, and 30b.

hackerhandbooks.com/bedhandbook

- Clear sentences > Exercises: 9-2 to 9-6
- Clear sentences > LearningCurve: Parallelism



10a Need

add

ree e

210

Needed words

10a Add words needed to complete compound structures.

In compound structures, words are often left out for economy: *Tom is a man who means what he says and [who] says what he means.* Such omissions are acceptable as long as the omitted words are common to both parts of the compound structure.

If a sentence defies grammar or idiom because an omitted word is not common to both parts of the compound structure, the simplest solution is to put the word back in.

 Advertisers target customers whom they identify who through demographic research or have purchased their product in the past.

The word *who* must be included because *whom* . . . *have purchased* is not grammatically correct.

accepted

Mayor Davis never has and never will accept a bribe.

Has... accept is not grammatically correct.

in

Many South Pacific islanders still believe and live by ancient

laws.

Believe . . . *by* is not idiomatic in English. (For a list of common idioms, see 18d.)

NOTE: Even when the omitted word is common to both parts of the compound structure, occasionally it must be inserted to avoid ambiguity.

My favorite *professor* and *mentor* influenced my choice of a career. [Professor and mentor are the same person.]



Comparisons

7.com

211

10c

My favorite *professor* and *my mentor* influenced my choice of a career. [Professor and mentor are two different people; *my* must be repeated.]

10b Add the word that if there is any danger of misreading without it.

If there is no danger of misreading, the word *that* may be omitted when it introduces a subordinate clause. *The value of a principle is the number of things* [*that*] *it will explain.* When a sentence might be misread without *that*, however, it is necessary to include the word.

In his famous obedience experiments, psychologist Stanley that
 Milgram discovered ordinary people were willing to inflict
 A physical pain on strangers.

Milgram didn't discover ordinary people; he discovered that ordinary people were willing to inflict pain on strangers. The word *that* tells readers to expect a clause, not just *ordinary people*, as the direct object of *discovered*.

10c Add words needed to make comparisons logical and complete.

Comparisons should be made between items that are alike. To compare unlike items is illogical and distracting.

 The forests of North America are much more extensive those of than Europe.

Forests must be compared with forests, not with all of Europe.

(s ==> www.ebook777.com

Needed words

free e

212

^{add} 10c

Some say that Ella Fitzgerald's renditions of Cole Porter's singer's. songs are better than any other singer.

Ella Fitzgerald's renditions cannot logically be compared with a singer. The revision uses the possessive form *singer's*, with the word *renditions* being implied.

Sometimes the word *other* must be inserted to make a comparison logical.

other

Jupiter is larger than any planet in our solar system.

Jupiter is a planet, and it cannot be larger than itself.

Sometimes the word *as* must be inserted to make a comparison grammatically complete.

as

The city of Lowell is as old, if not older than, the neighboring

city of Lawrence.

The construction *as old* is not complete without a second *as: as old as . . . the neighboring city of Lawrence.*

Comparisons should be complete enough to ensure clarity. The reader should understand what is being compared.

INCOMPLETE	Brand X is less salty.
COMPLETE	Brand X is less salty than Brand Y.

Finally, comparisons should leave no ambiguity for readers. If a sentence lends itself to more than one interpretation, revise the sentence to state clearly which interpretation you intend. In the following ambiguous sentence, two interpretations are possible.



a, an, and the **10d**

7.com

213

AMBIGUOUS	Ken helped me more than my roommate.
CLEAR	Ken helped me more than <i>he helped</i> my roommate.
CLEAR	Ken helped me more than my roommate <i>did</i> .

10d Add the articles a, an, and the where necessary for grammatical completeness.

It is not always necessary to repeat articles with paired items: We bought a computer and printer. However, if one of the items requires a and the other requires an, both articles must be included.

We bought a computer and antivirus program.

Articles are sometimes omitted in recipes and other instructions that are meant to be followed while they are being read. In nearly all other forms of writing, whether formal or informal, such omissions are inappropriate.

Multilingual

Choosing and using articles can be challenging for multilingual writers. See 29.

EXERCISE 10-1 Add any words needed for grammatical or logical completeness in the following sentences. Possible revisions appear in the back of the book. More practice:

that

The officer feared the prisoner would escape.

- a. A grapefruit or orange is a good source of vitamin C.
- b. The women entering the military academy can expect haircuts as short as the male cadets.

hackerhandbooks.com/bedhandbook

Clear sentences > Exercises: 10-2 to 10-5

Mixed constructions

(S ==>

free e

214

mix 11

c. Looking out the family room window, Sarah saw her favorite tree, which she had climbed as a child, was gone.

www.ebook777.com

- d. The graphic designers are interested and knowledgeable about producing posters for the balloon race.
- e. The Great Barrier Reef is larger than any coral reef in the world.

Untangle mixed constructions.

A mixed construction contains sentence parts that do not sensibly fit together. The mismatch may be a matter of grammar or of logic.

11a Untangle the grammatical structure.

Once you begin a sentence, your choices are limited by the range of grammatical patterns in English. (See 47 and 48.) You cannot begin with one grammatical plan and switch without warning to another. Often you must rethink the purpose of the sentence and revise.

MIXED For most drivers who have a blood alcohol content of .05 percent double their risk of causing an accident.

The writer begins the sentence with a long prepositional phrase and makes it the subject of the verb *double*. But a prepositional phrase can serve only as a modifier; it cannot be the subject of a sentence.

REVISED	For most drivers who have a blood alcohol content of .05 percent, the risk of causing an accident is doubled.
REVISED	Most drivers who have a blood alcohol content of .05 percent double their risk of causing an accident.



Mixed grammar

7.com

215

11a

In the first revision, the writer begins with the prepositional phrase and finishes the sentence with a proper subject and verb (*risk*... *is doubled*). In the second revision, the writer stays with the original verb (*double*) and begins the sentence another way, making *drivers* the subject of *double*.

Electing

When the country elects a president is the most important

responsibility in a democracy.

The adverb clause *When the country elects a president* cannot serve as the subject of the verb *is*. The revision replaces the adverb clause with a gerund phrase, a word group that can function as a subject. (See 48e and 48b.)

Although the United States is a wealthy nation, but more

than 20 percent of our children live in poverty.

The coordinating conjunction *but* cannot link a subordinate clause (*Although the United States*...) with an independent clause (*more than 20 percent of our children live in poverty*).

Occasionally a mixed construction is so tangled that it defies grammatical analysis. When this happens, back away from the sentence, rethink what you want to say, and then rewrite the sentence.

- MIXED In the whole-word method, children learn to recognize entire words rather than by the phonics method in which they learn to sound out letters and groups of letters.
- **REVISED** The whole-word method teaches children to recognize entire words; the phonics method teaches them to sound out letters and groups of letters.

www.ebook777.com

Mixed constructions

(S ==

Multilingual

mix 11b

tree e

216

English does not allow double subjects, nor does it allow an object or an adverb to be repeated in an adjective clause. Unlike some other languages, English does not allow a noun and a pronoun to be repeated in a sentence if they have the same grammatical function. See 30c and 30d.

My father he moved to Peru before he met my mother.

11b Straighten out the logical connections.

The subject and the predicate (the verb and its modifiers) should make sense together; when they don't, the error is known as *faulty predication*.

Tiffany

► The court decided that Tiffany's welfare would not be safe

living with her abusive parents.

Tiffany, not her welfare, may not be safe.

double personal exemption for the

Under the revised plan, the elderly/who now receive a double

personal exemption, will be abolished.

The exemption, not the elderly, will be abolished.

An appositive is a noun that renames a nearby noun. When an appositive and the noun it renames are not logically equivalent, the error is known as *faulty apposition*. (See 48c.)

Tax accounting,

The tax accountant, a very lucrative profession, requires

intelligence, patience, and attention to mathematical detail.

The tax accountant is a person, not a profession.



11c Avoid is when, is where, and reason . . . is because constructions.

In formal English, many readers object to *is when, is where*, and *reason*... *is because* constructions on either grammatical or logical grounds. Grammatically, the verb *is* (as well as *are, was*, and *were*) should be followed by a noun that renames the subject or by an adjective that describes the subject, not by an adverb clause beginning with *when, where*, or *because*. (See 47b and 48e.) Logically, the words *when, where*, and *because* suggest relations of time, place, and cause—relations that do not always make sense with *is, are, was*, or *were*.

a disorder suffered by people who
 Anorexia nervosa is where people think they are too

fat and diet to the point of starvation.

Where refers to places. Anorexia nervosa is a disorder, not a place.

▶ The reason the experiment failed is because conditions in

the lab were not sterile.

The writer might have changed *because* to *that* (*The reason the experiment failed is that conditions in the lab were not sterile*), but the preceding revision is more concise.

EXERCISE 11–1 Edit the following sentences to untangle mixed constructions. Possible revisions appear in the back of the book. *More practice:*

Taking By taking the oath of allegiance made Ling a US citizen.

- a. Using surgical gloves is a precaution now worn by dentists to prevent contact with patients' blood and saliva.
- b. A physician, the career my brother is pursuing, requires at least ten years of challenging work.

hackerhandbooks.com/bedhandbook

Clear sentences > Exercises: 11-2 to 11-5

free emm/dm (s ==> www.ebook777.com Misplaced and dangling modifiers

> The reason the pharaohs had bad teeth was because tiny par-C. ticles of sand found their way into Egyptian bread.

- d. Recurring bouts of flu among team members set a record for number of games forfeited.
- In this box contains the key to your future. e.

12

218

12 Repair misplaced and dangling modifiers.

Modifiers, whether they are single words, phrases, or clauses, should point clearly to the words they modify. As a rule, related words should be kept together.

12a Put limiting modifiers in front of the words they modify.

Limiting modifiers such as only, even, almost, nearly, and just should appear in front of a verb only if they modify the verb: At first, I couldn't even touch my toes, much less grasp them. If they limit the meaning of some other word in the sentence, they should be placed in front of that word.

▶ The literature reveals that students only learn new vocabulary only words when they are encouraged to read.

Only limits the meaning of the when clause.

 Just
 If you just interview chemistry majors, your picture of the student body's response to the new grading policies will be incomplete.



Misplaced phrases and clauses

.com

219

12b

The adverb *just* limits the meaning of *chemistry majors*, not *interview*.

When the limiting modifier *not* is misplaced, the sentence usually suggests a meaning the writer did not intend.

In the United States in 1860, all black southerners were not
 A

slaves.

The original sentence says that no black southerners were slaves. The revision makes the writer's real meaning clear: Some (but not all) black southerners were slaves.

12b Place phrases and clauses so that readers can see at a glance what they modify.

Although phrases and clauses can appear at some distance from the words they modify, make sure your meaning is clear. When phrases or clauses are oddly placed, absurd misreadings can result.

MISPLACED	The soccer player returned to the clinic where he had undergone emergency surgery in 2004 in a limousine sent by Adidas.
REVISED	Traveling in a limousine sent by Adidas, the soccer player returned to the clinic where he had under- gone emergency surgery in 2004.

The revision corrects the false impression that the soccer player underwent emergency surgery in a limousine.

On the walls

There are many pictures of comedians who have performed

at Gavin's. on the walls.

The comedians weren't performing on the walls; the pictures were on the walls.



Occasionally the placement of a modifier leads to an ambiguity—a squinting modifier. In such a case, two revisions will be possible, depending on the writer's intended meaning.

AMBIGUOUS	The exchange students we met for coffee occasion- ally questioned us about our latest slang.
CLEAR	The exchange students we occasionally met for cof- fee questioned us about our latest slang.
CLEAR	The exchange students we met for coffee ques- tioned us occasionally about our latest slang.

In the original version, it was not clear whether the meeting or the questioning happened occasionally. Both revisions eliminate the ambiguity.

12c Move awkwardly placed modifiers.

As a rule, a sentence should flow from subject to verb to object, without lengthy detours along the way. When a long adverbial word group separates a subject from its verb, a verb from its object, or a helping verb from its main verb, the result is often awkward.

There is no reason to separate the subject, *Hong Kong*, from the verb, *was transferred*, with a long phrase.

EXCEPTION: Occasionally a writer may choose to delay a verb or an object to create suspense. In the following passage, for example, Robert Mueller inserts the *after* phrase between the subject *women* and the verb *walk* to heighten the dramatic effect.

I asked a Burmese why women, after centuries of following their men, now walk ahead. He said there were many unexploded land mines since the war. — Robert Mueller





Split infinitives

221

12d

,COM

Multilingual

English does not allow an adverb to appear between a verb and its object. See 30f.

easily Yolanda lifted easily the fifty-pound weight.

12d Avoid split infinitives when they are awkward.

An infinitive consists of to plus the base form of a verb: to think, to breathe, to dance. When a modifier appears between to and the verb, an infinitive is said to be "split": to carefully balance, to completely understand.

When a long word or a phrase appears between the parts of the infinitive, the result is usually awkward.

If possible, the • The patient should try to if possible avoid going up and down stairs.

Attempts to avoid split infinitives can result in equally awkward sentences. When alternative phrasing sounds unnatural, most experts allow-and even encourage-splitting the infinitive.

We decided actually to enforce the law. AWKWARD

We decided to actually enforce the law. BETTER

At times, neither the split infinitive nor its alternative sounds particularly awkward. In such situations, it is usually better not to split the infinitive, especially in formal writing.

Nursing students learn to accurately record a patient's vital accurately. signs/





Misplaced and dangling modifiers

EXERCISE 12-1 Edit the following sentences to correct misplaced or awkwardly placed modifiers. Possible revisions appear in the back of the book. More practice:

in a telephone survey Answering questions can be annoying, in a telephone

survey.

- More research is needed to effectively evaluate the risks posed a. by volcanoes in the Pacific Northwest.
- Many students graduate with debt from college totaling more b. than fifty thousand dollars.
- c. It is a myth that humans only use 10 percent of their brains.
- d. A coolhunter is a person who can find in the unnoticed corners of modern society the next wave of fashion.
- All geese do not fly beyond Narragansett for the winter. e.

12e Repair dangling modifiers.

A dangling modifier fails to refer logically to any word in the sentence. Dangling modifiers are easy to repair, but they can be hard to recognize, especially in your own writing.

Recognizing dangling modifiers

Dangling modifiers are usually word groups (such as verbal phrases) that suggest but do not name an actor. When a sentence opens with such a modifier, readers expect the subject of the next clause to name the actor. If it doesn't, the modifier dangles.

▶ Understanding the need to create checks and balances on the framers of power, the Constitution divided the government into three branches.



The framers of the Constitution (not the document itself) understood the need for checks and balances.

women were often denied

After completing seminary training, women's access to the

priesthood. has often been denied.

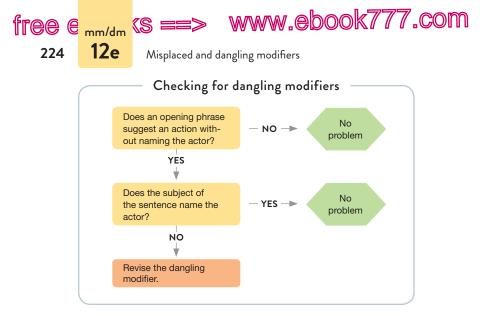
Women (not their access to the priesthood) complete the training.

The following sentences illustrate four common kinds of dangling modifiers.

DANGLING	Deciding to join the navy, the recruiter enthusiastically pumped Joe's hand. [Participial phrase]
DANGLING	Upon entering the doctor's office, a skeleton caught my attention. [Preposition followed by a gerund phrase]
DANGLING	<i>To satisfy her mother</i> , the piano had to be practiced every day. [Infinitive phrase]
DANGLING	Though not eligible for the clinical trial, the doctor prescribed the drug for Ethan on compassionate grounds. [Elliptical clause with an understood subject and verb]

These dangling modifiers falsely suggest that the recruiter decided to join the navy, that the skeleton entered the doctor's office, that the piano intended to satisfy the mother, and that the doctor was not eligible for the clinical trial.

Although most readers will understand the writer's intended meaning in such sentences, the inadvertent humor can be distracting.



Repairing dangling modifiers

To repair a dangling modifier, you can revise the sentence in one of two ways:

- Name the actor in the subject of the sentence.
- Name the actor in the modifier.

Depending on your sentence, one of these revision strategies may be more appropriate than the other.

ACTOR NAMED IN SUBJECT

I noticed

Upon entering the doctor's office, a skeleton. eaught my
 ^ ^ ^

attention.

Jing-mei had to practice

To satisfy her mother, the piano had to be practiced
 every day.





.COM

225

Dangling modifiers 12e

ACTOR NAMED IN MODIFIER

When Joe decided

• Deciding to join the navy, the recruiter enthusiastically Λ his

pumped Joe's hand. Λ

Ethan was

▶ Though not eligible for the clinical trial, the doctor

him

prescribed the drug for Ethan on compassionate grounds.

NOTE: You cannot repair a dangling modifier just by moving it. Consider, for example, the sentence about the skeleton. If you put the modifier at the end of the sentence (A skeleton caught my attention upon entering the doctor's office), you are still suggesting-absurdly, of course-that the skeleton entered the office. The only way to avoid the problem is to put the word I in the sentence, either as the subject or in the modifier.

I noticed

▶ Upon entering the doctor's office, a skeleton. caught my

attention.

As I entered

• Upon entering the doctor's office, a skeleton caught my

attention.

EXERCISE 12-6 Edit the following sentences to correct dangling modifiers. Most sentences can be revised in more than one way. Possible revisions appear in the back of the book. More practice:

a student must complete To acquire a degree in almost any field, two science courses. Λ

must be completed.

To complete an online purchase with a credit card, the expiration a. date and the security code must be entered.

hackerhandbooks.com/bedhandbook

Clear sentences > Exercises: 12-7 to 12-10



- b. Though only sixteen, UCLA accepted Martha's application.
- c. Settled in the cockpit, the pounding of the engine was muffled only slightly by my helmet.
- d. After studying polymer chemistry, computer games seemed less complex to Phuong.
- e. When a young man, my mother enrolled me in tap dance classes.

13 Eliminate distracting shifts.

This section can help you avoid unnecessary shifts that might distract or confuse your readers: shifts in point of view, in verb tense, in mood or voice, or from indirect to direct questions or quotations.

13a Make the point of view consistent in person and number.

The point of view of a piece of writing is the perspective from which it is written: first person (*I* or *we*), second person (*you*), or third person (*he, she, it, one, they*, or any noun).

The I (or *we*) point of view, which emphasizes the writer, is a good choice for informal letters and writing based primarily on personal experience. The *you* point of view, which emphasizes the reader, works well for giving advice or explaining how to do something. The third-person point of view, which emphasizes the subject, is appropriate in formal academic and professional writing.

Writers who have trouble settling on an appropriate point of view sometimes shift confusingly from one to another. The solution is to choose a suitable perspective and stay with it.



Point of view

′<mark>.com</mark>

227

13a

Our class practiced rescuing a victim trapped in a wrecked

car. We learned to dismantle the car with the essential We tools. You were graded on your speed and your skill in

freeing the victim.

The writer should have stayed with the we point of view. You is inappropriate because the writer is not addressing readers directly. You should not be used in a vague sense meaning "anyone." (See 23d.)

You need

• One needs a password and a credit card number to access

the database. You will be billed at an hourly rate.

You is an appropriate choice because the writer is giving advice directly to readers.

EXERCISE 13-1 Edit the following paragraph to eliminate distracting shifts in point of view (person and number). More practice:

When online dating first became available, many people thought that it would simplify romance. We believed that you could type in a list of criteria - sense of humor, college education, green eyes, good job - and a database would select the perfect mate. Thousands of people signed up for services and filled out their profiles, confident that true love was only a few mouse clicks away. As it turns out, however, virtual dating is no easier than traditional dating. I still have to contact the people I find, exchange e-mails and phone calls, and meet him in the real world. Although a database might produce a list of possibilities and screen out obviously undesirable people, you can't predict chemistry. More often than not, people who seem perfect online just don't click in person. Electronic services do help a single person expand their pool of potential dates, but it's no substitute for the hard work of romance.

hackerhandbooks.com/bedhandbook

Clear sentences > Exercises: 13-2, 13-9 to 13-11 (all shifts)





13b Maintain consistent verb tenses.

Consistent verb tenses clearly establish the time of the actions being described. When a passage begins in one tense and then shifts without warning and for no reason to another, readers are distracted and confused.

```
There was no way I could fight the current and win. Just as I jumped
was losing hope, a stranger jumps off a passing boat and
swam
swims toward me.
```

The writer thought that the present tense (*jumps, swims*) would convey immediacy and drama. But having begun in the past tense (*could fight, was losing*), the writer should follow through in the past tense.

Writers often encounter difficulty with verb tenses when writing about literature. Because fictional events occur outside the time frames of real life, the past tense and the present tense may seem equally appropriate. The literary convention, however, is to describe fictional events consistently in the present tense. (See 7e.)

The scarlet letter is a punishment sternly placed on Hester's is breast by the community, and yet it was a fanciful and imaginative product of Hester's own needlework.

EXERCISE 13-3 Edit the following paragraphs to eliminate distracting shifts in tense. *More practice:* **○ ✓**

The English colonists who settled in Massachusetts received assistance at first from the local Indian tribes, but by 1675 there had been friction between the two groups for

hackerhandbooks.com/bedhandbook

Clear sentences > Exercises: 13–4, 13–9 to 13–11 (all shifts)



Verb mood, voice

7.com

229

shift 13c

many years. In that year, Metacomet, whom the colonists called Philip, leads the Wampanoag tribe in the first of a series of attacks on the colonial settlements. The war, known as King Philip's War, rages on for more than a year and leaves three thousand Indians and six hundred colonists dead. Metacomet's attempt to retain his power failed. He too is killed, and the colonists sell his wife and children into slavery.

The Indians did not leave records of their encounters with the English, but the settlers recorded some of their experiences. One of the few accounts to survive was written by a captured colonist, Mary Rowlandson. She is a minister's wife who is kidnapped by Indians and held captive in 1676. Her history, *A Narrative of the Captivity and Restoration of Mrs. Mary Rowlandson*, tells the story of her experiences with the Wampanoags. Although it did not paint a completely balanced picture of the Indians, Rowlandson's story, which is considered a classic early American text, showed its author to be a keen observer of life in an Indian camp.

13c Make verbs consistent in mood and voice.

Unnecessary shifts in the mood of a verb can be distracting and confusing to readers. There are three moods in English: the *indicative*, used for facts, opinions, and questions; the *imperative*, used for orders or advice; and the *subjunctive*, used in certain contexts to express wishes or conditions contrary to fact (see 27g).

The following passage shifts confusingly from the indicative to the imperative mood.

The counselor advised us to spread out our core requirements She also suggested that we over two or three semesters. Also, pay attention to pre-A

requisites for elective courses.

The writer began by reporting the counselor's advice in the indicative mood (*counselor advised*) and switched to the imperative mood (*pay attention*); the revision puts both sentences in the indicative.



A verb may be in either the active voice (with the subject doing the action) or the passive voice (with the subject receiving the action). (See 8a.) If a writer shifts without warning from one to the other, readers may be left wondering why.

Each student completes a self-assessment/, The self-assessment exchanges ^
 is then given to the teacher, and a copy is exchanged with ^ ^ ^

a classmate.

Because the passage began in the active voice (*student completes*) and then switched to the passive (*self-assessment is given, copy is exchanged*), readers are left wondering who gives the self-assessment to the teacher and the classmate. The active voice, which is clearer and more direct, leaves no ambiguity.

13d Avoid sudden shifts from indirect to direct questions or quotations.

An indirect question reports a question without asking it: *We* asked whether we could visit Miriam. A direct question asks directly: *Can we visit Miriam?* Sudden shifts from indirect to direct questions are awkward. In addition, sentences containing such shifts are impossible to punctuate because indirect questions must end with a period and direct questions must end with a question mark. (See 38b.)

I wonder whether Karla knew of the theft and, if so, did whether she reported she report it to the police ?. A

The revision poses both questions indirectly. The writer could also ask both questions directly: *Did Karla know of the theft, and, if so, did she report it to the police?*

An indirect quotation reports someone's words without quoting word-for-word: *Annabelle said that she is a Virgo*. A direct



Indirect to direct questions or quotations

7.com

231

^{shift} 13d

quotation presents the exact words of a speaker or writer, set off with quotation marks: *Annabelle said*, "*I am a Virgo*." Unannounced shifts from indirect to direct quotations are distracting and confusing, especially when the writer fails to insert the necessary quotation marks, as in the following example.

The patient said she had been experiencing heart palpitations acked me to and please run as many tests as possible to find out the A problem.

The revision reports the patient's words indirectly. The writer also could quote the words directly: *The patient said*, "I have been experiencing heart palpitations. Please run as many tests as possible to find out the problem."

EXERCISE 13–5 Edit the following sentences to make the verbs consistent in mood and voice and to eliminate distracting shifts from indirect to direct questions or quotations. Possible revisions appear in the back of the book. *More practice:*

As a public relations intern, I wrote press releases, managed fielded all phone calls. the Web site, and all phone calls were fielded by me.

- An incredibly talented musician, Ray Charles mastered R&B, soul, and gospel styles. Even country music was performed well by him.
- b. Environmentalists point out that shrimp farming in Southeast Asia is polluting water and making farmlands useless. They warn that action must be taken by governments before it is too late.
- c. The samples were observed for five days before we detected any growth.
- d. In his famous soliloquy, Hamlet contemplates whether death would be preferable to his difficult life and, if so, is he capable of committing suicide?
- e. The lawyer told the judge that Miranda Hale was innocent and allow her to prove the allegations false.

hackerhandbooks.com/bedhandbook

Clear sentences > Exercises: 13-7, 13-9 to 13-11 (all shifts)



www.ebook777.com

EXERCISE 13-6 Edit the following sentences to eliminate distracting shifts. Possible revisions appear in the back of the book. *More practice:*

For many first-year engineering students, adjusting to a they rigorous course load can be so challenging that you

sometimes feel overwhelmed.

- a. A courtroom lawyer needs to have more than a touch of theater in their blood.
- b. The interviewer asked if we had brought our proof of citizenship and did we bring our passports?
- c. The experienced reconnaissance scout knows how to make fast decisions and use sophisticated equipment to keep their team from being detected.
- d. After the animators finish their scenes, the production designer arranges the clips according to the storyboard. Synchronization notes must also be made for the sound editor and the composer.
- e. Madame Defarge is a sinister figure in Dickens's *A Tale of Two Cities.* On a symbolic level, she represents fate; like the Greek Fates, she knitted the fabric of individual destiny.

14 Emphasize key ideas.

Within each sentence, emphasize your point by expressing it in the subject and verb of an independent clause, the words that receive the most attention from readers (see 14a–14e).

Within longer stretches of prose, you can draw attention to ideas deserving special emphasis by using a variety of techniques, often involving an unusual twist or some element of surprise (see 14f).

hackerhandbooks.com/bedhandbook

Clear sentences > Exercises: 13–9 to 13–11 (all shifts)



Coordination and subordination

14a Coordinate equal ideas; subordinate minor ideas.

When combining two or more ideas in one sentence, you have two choices: coordination or subordination. Choose coordination to indicate that the ideas are equal or nearly equal in importance. Choose subordination to indicate that one idea is less important than another.

Coordination

Coordination draws attention equally to two or more ideas. To coordinate single words or phrases, join them with a coordinating conjunction or with a pair of correlative conjunctions: bananas and strawberries; not only a lackluster plot but also inferior acting (see 46g).

To coordinate independent clauses-word groups that express a complete thought and that can stand alone as a sentence-join them with a comma and a coordinating conjunction or with a semicolon:

, and	, for
, but	, so
, or	, yet
, nor	;

The semicolon is often accompanied by a conjunctive adverb such as moreover, furthermore, therefore, or however or by a transitional phrase such as for example, in other words, or as a matter of fact. (For a longer list, see p. 236.)

Assume, for example, that your intention is to draw equal attention to the following two ideas.

Social networking Web sites offer ways for people to connect in the virtual world. They do not replace face-to-face forms of social interaction.



To coordinate these ideas, you can join them with a comma and the coordinating conjunction *but* or with a semicolon and the conjunctive adverb *however*.

Social networking Web sites offer ways for people to connect in the virtual world, but they do not replace face-to-face forms of social interaction.

Social networking Web sites offer ways for people to connect in the virtual world; however, they do not replace face-to-face forms of social interaction.

It is important to choose a coordinating conjunction or conjunctive adverb appropriate to your meaning. In the preceding example, the two ideas contrast with each other, calling for *but* or *however*. (For specific coordination strategies, see the chart on p. 236.)

Subordination

To give unequal emphasis to two or more ideas, express the major idea in an independent clause and place any minor ideas in subordinate clauses or phrases. (For specific subordination strategies, see the chart on p. 237.)

Let your intended meaning determine which idea you emphasize. Consider the two ideas about social networking Web sites.

Social networking Web sites offer ways for people to connect in the virtual world. They do not replace face-to-face forms of social interaction.

If your purpose is to stress the ways that people can connect in the virtual world rather than the limitations of these connections, subordinate the idea about the limitations.

Although they do not replace face-to-face forms of social interaction, social networking Web sites offer ways for people to connect in the virtual world.



To focus on the limitations of the virtual world, subordinate the idea about the ways people connect on these Web sites.

Although social networking Web sites offer ways for people to connect in the virtual world, they do not replace face-to-face forms of social interaction.

14b Combine choppy sentences.

Short sentences demand attention, so you should use them primarily for emphasis. Too many short sentences, one after the other, make for a choppy style.

If an idea is not important enough to deserve its own sentence, try combining it with a sentence close by. Put any minor ideas in subordinate structures such as phrases or subordinate clauses. (See 48.)

The Parks Department keeps the use of insecticides to a because the minimum/ The city is concerned about the environment.

The writer wanted to emphasize that the Parks Department minimizes its use of chemicals, so she put the reason in a subordinate clause beginning with *because*.

▶ The Chesapeake and Ohio Canal, is a 184-mile waterway

constructed in the 1800s/, It was a major source of

transportation for goods during the Civil War.

A minor idea is now expressed in an appositive phrase (a 184-mile waterway constructed in the 1800s).

Although subordination is ordinarily the most effective technique for combining short, choppy sentences, coordination is appropriate when the ideas are equal in importance.

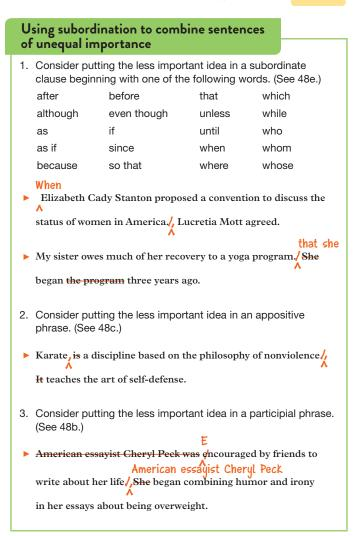
free e	emph	(S ==	> ww	w.ebo	ok777.com
236	14b	Emphasis			
250		LIIIpilasis			
		coordinatio Il importan	n to combine : ice	sentences]]
	1. Cons (See 3		comma and a coo	ordinating conju	unction.
	, and	, but	, or	, nor	
	, for	, so	, yet		
	 In Orthodox Jewish funeral ceremonies, the shroud is and the a simple linen vestment, The coffin is plain wood. 				
		ider using a s tional phrase	semicolon with a e. (See 34b.)	conjunctive ad	verb or
	also		however	next	
	as a r	esult	in addition	now	
	besid	es	in fact	of cours	se
	conse	equently	in other words	otherwi	se
	finally	,	in the first place	e still	
	for ex	ample	meanwhile	then	
	for in:	stance	moreover	therefor	re
	furthe	ermore	nevertheless	thus	
 Alicia scored well on the 				<mark>ddition, she</mark> also had excelle	ent
	grades and a record of community service.				
	3. Cons	ider using a s	semicolon alone.	(See 34a.)	
	In you	ith we learn.	Hn age we under	stand.	
L					

п



Choppy sentences







Multilingual

Emphasis

14b

238

Unlike some other languages, English does not repeat objects or adverbs in adjective clauses. The relative pronoun (*that, which, whom*) or relative adverb (*where*) in the adjective clause represents the object or adverb. See 30d.

▶ The apartment that we rented it needed repairs.

The pronoun *it* cannot repeat the relative pronoun *that*.

At 3:30 p.m., Forrest displayed a flag of truce/Forrest sent

in a demand for unconditional surrender.

Combining two short sentences by joining their predicates (*displayed . . . sent*) is an effective coordination technique.

EXERCISE 14–1 Use the coordination or subordination technique in brackets to combine each pair of independent clauses. Possible revisions appear in the back of the book. *More practice:*

Ted Williams was one of the best hitters in the history of baseball, but he baseball. He never won a World Series ring. [Use a comma and a coordinating conjunction.]

- a. Williams played for the Boston Red Sox from 1939 to 1960. He managed the Washington Senators and Texas Rangers for several years after retiring as a player. [Use a comma and a coordinating conjunction.]
- b. In 1941, Williams finished the season with a batting average of .406. No player has hit over .400 for a season since then. [*Use a semicolon.*]

hackerhandbooks.com/bedhandbook

Clear sentences > Exercises: 14-3 to 14-7

free ebooks ==> www.eboo

Ineffective or excessive coordination

- c. Williams acknowledged that Joe DiMaggio was a better all-around player. Williams felt that he was a better hitter than DiMaggio. [Use the subordinating conjunction although.]
- d. Williams was a stubborn man. He always refused to tip his cap to the crowd after a home run because he claimed that fans were fickle. [Use a semicolon and the transitional phrase for example.]
- Williams's relationship with the media was unfriendly at best. He sarcastically called baseball writers the "knights of the keyboard" in his memoir. [Use a semicolon.]

EXERCISE 14-2 Combine the following sentences by subordinating minor ideas or by coordinating ideas of equal importance. You must decide which ideas are minor because the sentences are given out of context. Possible revisions appear in the back of the book. *More practice:*

Agnes, was a girl I worked with/, She was a hyperactive child.

- The X-Men comic books and Japanese woodcuts of kabuki dancers were part of Marlena's research project on popular culture. They covered the tabletop and the chairs.
- b. Our waitress was costumed in a kimono. She had painted her face white. She had arranged her hair in a lacquered beehive.
- c. Students can apply for a spot in the leadership program. The program teaches thinking and communication skills.
- d. Shore houses were flooded up to the first floor. Beaches were washed away. Brant's Lighthouse was swallowed by the sea.
- e. Laura Thackray was an engineer at Volvo Car Corporation. She addressed women's safety needs. She designed a pregnant crash-test dummy.

14c Avoid ineffective or excessive coordination.

Coordinate structures are appropriate only when you intend to draw readers' attention equally to two or more ideas: *Professor Sakellarios praises loudly, and she criticizes softly.* If one idea is more important than another—or if a coordinating conjunction does not clearly signal the relationship between the ideas—you should subordinate the less important idea.

www.ebook777.com

239

14c

.COM



IMPROVED WITH Because closets were taxed as rooms, most colonists **SUBORDINATION** stored their clothes in chests or clothespresses.

The revision subordinates the less important idea (*closets were taxed as rooms*) by putting it in a subordinate clause. Notice that the subordinating conjunction *Because* signals the relation between the ideas more clearly than the coordinating conjunction *and*.

Because it is so easy to string ideas together with *and*, writers often rely too heavily on coordination in their rough drafts. The cure for excessive coordination is simple: Look for opportunities to tuck minor ideas into subordinate clauses or phrases.

When shareholders

Shareholders exchanged investment tips at the company's

annual meeting, and they learned that different approaches

can yield similar results.

The minor idea has become a subordinate clause beginning with *When*.

After four hours,

Four hours went by, and a rescue truck finally arrived, but

by that time we had been evacuated in a helicopter.

Three independent clauses were excessive. The least important idea has become a prepositional phrase.

EXERCISE 14–8 The following sentences (p. 241) show coordinated ideas (ideas joined with a coordinating conjunction or a semicolon). Restructure the sentences by subordinating minor ideas. You must decide which ideas are minor because the sentences are given out of context. Possible revisions appear in the back of the book. *More practice:*

hackerhandbooks.com/bedhandbook

Clear sentences > Exercises: 14-9



,COM

241

14d

Ineffective subordination

where they

The rowers returned to shore, and had a party on the beach to celebrate and celebrated the start of the season.

- These particles are known as "stealth liposomes," and they can a. hide in the body for a long time without detection.
- Irena is a competitive gymnast and majors in biochemistry; her b. goal is to apply her athletic experience and her science degree to a career in sports medicine.
- Students, textile workers, and labor unions have loudly protested c. sweatshop abuses, so apparel makers have been forced to examine their labor practices.
- d. IRC (Internet relay chat) was developed in a European university; it was created as a way for a group of graduate students to talk about projects from their dorm rooms.
- The cafeteria's new menu has an international flavor, and it ine. cludes everything from enchiladas and pizza to pad thai and sauerbraten.

14d Do not subordinate major ideas.

If a sentence buries its major idea in a subordinate construction, readers may not give the idea enough attention. Make sure to express your major idea in an independent clause and to subordinate any minor ideas.

defeated Thomas E. Dewey, ▶ Harry S. Truman, who was the unexpected winner of the 1948 presidential election /. defeated Thomas E. Dewey.

The writer wanted to focus on Truman's unexpected victory, but the original sentence buried this information in an adjective clause. The revision puts the more important idea in an independent clause and tucks the less important idea into an adjective clause (who defeated Thomas E. Dewey).





Ac

I was driving home from my new job, heading down

Ranchitos Road, when my car suddenly overheated.

The writer wanted to emphasize that the car overheated, not the fact of driving home. The revision expresses the major idea in an independent clause and places the less important idea in an adverb clause (As I was driving home from my new job).

14e Do not subordinate excessively.

In attempting to avoid short, choppy sentences, writers sometimes go to the opposite extreme, putting more subordinate ideas into a sentence than its structure can bear. If a sentence collapses of its own weight, occasionally it can be restructured. More often, however, such sentences must be divided.

▶ In Animal Liberation, Peter Singer argues that animals possess nervous systems and can feel pain. and that he believes that

"the ethical principle on which human equality rests

requires us to extend equal consideration to animals" (1).

Excessive subordination makes it difficult for the reader to focus on the quoted passage. By splitting the original sentence into two separate sentences, the writer draws attention to Peter Singer's main claim, that humans should give "equal consideration to animals." (See 56a on citing sources in MLA style.)

EXERCISE 14-10 In each of the following sentences (p. 243), the idea that the writer wished to emphasize is buried in a subordinate construction. Restructure each sentence so that the independent clause expresses the major idea, as indicated in brackets, and lesser ideas are subordinated. Possible revisions appear in the back of the book. More practice:

hackerhandbooks.com/bedhandbook

Clear sentences > Exercises: 14-11 and 14-12





Other techniques

.com

243

14f

Although

Catherine has weathered many hardships, although she has

rarely become discouraged. [Emphasize that Catherine has

rarely become discouraged.]

- Gina worked as an aide for the relief agency, distributing food and a. medical supplies. [Emphasize distributing food and medical supplies.]
- Janbir spent every Saturday learning tabla drumming, noticing b. with each hour of practice that his memory for complex patterns was growing stronger. [Emphasize Janbir's memory.]
- The rotor hit, gouging a hole about an eighth of an inch deep in c. my helmet. [Emphasize that the rotor gouged a hole in the helmet.]
- My grandfather, who raised his daughters the old-fashioned way. d. was born eighty years ago in Puerto Rico. [Emphasize how the grandfather raised his daughters.]
- The Narcan reversed the depressive effect of the drug, saving the e. patient's life. [Emphasize that the patient's life was saved.]

14f Experiment with techniques for gaining emphasis.

By experimenting with certain techniques, usually involving some element of surprise, you can draw attention to ideas that deserve special emphasis. Use such techniques sparingly, however, or they will lose their punch. The writer who tries to emphasize everything ends up emphasizing nothing.

Using sentence endings for emphasis

You can highlight an idea simply by withholding it until the end of a sentence. The technique works something like a punch line. In the following example, the sentence's meaning is not revealed until its very last word.

The only completely consistent people are the dead.

- Aldous Huxley



Two types of sentences that withhold information until the end are the inversion and the periodic sentence. The *inversion* reverses the normal subject-verb order, placing the subject at the end, where it receives unusual emphasis. (Also see 15c.)

In golden pots are hidden the most deadly poisons.

—Thomas Draxe

The *periodic* sentence opens with a pile-up of modifiers and withholds the subject and verb until the end. A *cumulative* sentence begins with the subject and verb and adds modifying elements at the end.

PERIODIC

Twenty-five years ago, at the age of thirteen, while hiking in the mountains near my hometown of Vancouver, Washington, I came face-to-face with a legend. — Tom Weitzel, student

CUMULATIVE

A metaphysician is one who goes into a dark cellar at midnight without a light, looking for a black cat that is not there.

- Baron Bowan of Colwood

Using parallel structure for emphasis

Parallel grammatical structure draws special attention to paired ideas or to items in a series. (See 9.) When parallel ideas are paired, the emphasis falls on words that underscore comparisons or contrasts, especially when they occur at the end of a phrase or clause.

We must *stop talking* about the *American dream* and *start listening* to the *dreams of Americans*. — Reubin Askew

In a parallel series, the emphasis falls at the end, so it is generally best to end with the most dramatic or climactic item in the series.



Sister Charity enjoyed passing out writing punishments: translate the Ten Commandments into Latin, type a thousand-word essay on good manners, copy the New Testament with a quill pen. — Marie Visosky, student

Using punctuation for emphasis

Obviously the exclamation point can add emphasis, but you should not overuse it. As a rule, the exclamation point is more appropriate in dialogue than in ordinary prose.

A dash or a colon may be used to draw attention to word groups worthy of special attention. (See 35a, 35b, and 39a.)

The middle of the road is where the white line is — and that's the worst place to drive. — Robert Frost

I turned to see what the anemometer read: The needle had pegged out at 106 knots. — Jonathan Shilk, student

Occasionally, a pair of dashes may be used to highlight a word or an idea.

They carried the land itself—Vietnam, the place, the soil—a powdery orange-red dust that covered their boots and fatigues and faces. —Tim O'Brien

15 Provide some variety.

When a rough draft is filled with too many sentences that begin the same way or have the same structure, try injecting some variety—as long as you can do so without sacrificing clarity or ease of reading.





15a Vary your sentence openings.

Most sentences in English begin with the subject, move to the verb, and continue to the object, with modifiers tucked in along the way or put at the end. For the most part, such sentences are fine. Put too many of them in a row, however, and they become monotonous.

Adverbial modifiers are easily movable when they modify verbs; they can often be inserted ahead of the subject. Such modifiers might be single words, phrases, or clauses.

Eventually a

A few drops of sap eventually began to trickle into the A

aluminum bucket.

Like most adverbs, *eventually* does not need to appear close to the verb it modifies (*began*).

Just as the sun was coming up, a

A pair of black ducks flew over the pond. just as the sun was
A

coming up.

The adverb clause, which modifies the verb *flew*, is as clear at the beginning of the sentence as it is at the end.

Adjectives and participial phrases can frequently be moved to the beginning of a sentence without loss of clarity.

Dejected and withdrawn,

Edward/dejected and withdrawn, nearly gave up his search

for a job.

TIP: When beginning a sentence with an adjective or a participial phrase, make sure that the subject of the sentence names the person or thing described in the introductory phrase. If it doesn't, the phrase will dangle. (See 12e.)





Inverted order

7.com

247

15c

15b Use a variety of sentence structures.

A writer should not rely too heavily on simple sentences and compound sentences, for the effect tends to be both monotonous and choppy. (See 14b and 14c.) Too many complex or compound-complex sentences, however, can be equally monotonous. If your style tends to one or the other extreme, try to achieve a better mix of sentence types.

The major sentence types are illustrated in the following sentences, all taken from Flannery O'Connor's "The King of the Birds," an essay describing the author's pet peafowl.

SIMPLE	Frequently the cock combines the lifting of his tail with the raising of his voice.
COMPOUND	Any chicken's dusting hole is out of place in a flower bed, but the peafowl's hole, being the size of a small crater, is more so.
COMPLEX	The peacock does most of his serious strutting in the spring and summer when he has a full tail to do it with.
COMPOUND- COMPLEX	The cock's plumage requires two years to attain its pattern, and for the rest of his life, this chicken will act as though he designed it himself.

For a fuller discussion of sentence types, see 49a.

15c Try inverting sentences occasionally.

A sentence is inverted if it does not follow the normal subject-verbobject pattern (see 47c). Many inversions sound artificial and should be avoided except in the most formal contexts. But if an inversion sounds natural, it can provide a welcome touch of variety.



Set at the top two corners of the stage were huge
 Huge lavender hearts outlined in bright white lights. were
 A

set at the top two corners of the stage.

In the revision, the subject, *hearts*, appears after the verb, *were set*. Notice that the two parts of the verb are also inverted—and separated from each other (*Set*...*were*)—without any awkwardness or loss of meaning.

Inverted sentences are used for emphasis as well as for variety (see 14f).

15d Consider adding an occasional question or quotation.

An occasional question can provide a change of pace, especially at the beginning of a paragraph, where it engages the reader's interest.

Virginia Woolf, in her book *A Room of One's Own*, wrote that in order for a woman to write fiction she must have two things, certainly: a room of her own (with key and lock) and enough money to support herself.

What then are we to make of Phillis Wheatley, a slave, who owned not even herself? This sickly, frail black girl who required a servant of her own at times—her health was so precarious—and who, had she been white, would have been easily considered the intellectual superior of all the women and most of the men in the society of her day. [Italics added.] — Alice Walker

Quotations can also provide variety by adding the voices of others to your own. These other voices might be bits of dialogue.

When we got back upstairs, Dr. Haney and Captain Shiller, the head nurse, were waiting for us by the elevator. As



Question or quotation

7.com

249

15d

the nurse hurried off, pushing Todd, the doctor explained to us what would happen next.

"Mrs. Barrus," he began, "this last test is one we do only when absolutely necessary. It is very painful and hard on the patient, but we have no other choice." Apologetically, he went on. "I cannot give him an anesthetic." He waited for the statement to sink in. — Celeste L. Barrus, student

Or they might be quotations from written sources.

Even when she enters the hospital on the brink of death, the anorexic will refuse help from anyone and will continue to deny needing help, especially from a doctor. At this point, reports Dr. Steven Levenkron, the anorexic is most likely "a frightened, cold, lonely, starved, and physically tortured, exhausted person—not unlike an actual concentration camp inmate" (29). In this condition she is ultimately force-fed through a tube inserted in the chest. — Jim Drew, student

Notice that the quotation from a written source is documented with a citation in parentheses. (See 56a.)

EXERCISE 15-1 Improve sentence variety in each of the following sentences by using the technique suggested in brackets. Possible revisions appear in the back of the book. *More practice:*

To protect endangered marine turtles, fishing Fishing crews place turtle excluder devices in fishing nets. A to protect endangered marine turtles. [Begin the sentence]

.....

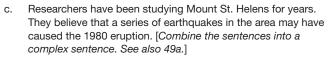
with the adverbial infinitive phrase.]

- a. The exhibits for insects and spiders are across the hall from the fossils exhibit. [*Invert the sentence*.]
- b. Sayuri becomes a successful geisha after growing up desperately poor in Japan. [Move the adverb phrase to the beginning of the sentence.]

hackerhandbooks.com/bedhandbook

Clear sentences > Exercises: 15–3





- d. Ice cream typically contains 10 percent milk fat. Premium ice cream may contain up to 16 percent milk fat and has considerably less air in the product. [*Combine the two sentences as a compound sentence.*]
- e. The economy may recover more quickly than expected if home values climb. [Move the adverb clause to the beginning of the sentence.]

EXERCISE 15-2 Edit the following paragraph to increase sentence variety. *More practice:*

Making architectural models is a skill that requires patience and precision. It is an art that illuminates a design. Architects come up with a grand and intricate vision. Draftspersons convert that vision into blueprints. The model maker follows the blueprints. The model maker builds a miniature version of the structure. Modelers can work in traditional materials like wood and clay and paint. Modelers can work in newer materials like Styrofoam and liquid polymers. Some modelers still use cardboard, paper, and glue. Other modelers prefer glue guns. deformable plastic, and thin aluminum and brass wire. The modeler may seem to be making a small mess in the early stages of model building. In the end the modeler has completed a small-scale structure. Architect Rem Koolhaas has insisted that plans reveal the logic of a design. He has argued that models expose the architect's vision. The model maker's art makes this vision real.

PART IV

Word Choice

- 16 Tighten wordy sentences. 252
- 17 Choose appropriate language. 257
- 18 Find the exact words. 269



16 Tighten wordy sentences.

Long sentences are not necessarily wordy, nor are short sentences always concise. A sentence is wordy if it can be tightened without loss of meaning.

16a Eliminate redundancies.

Writers often repeat themselves unnecessarily, thinking that expressions such as *cooperate together*, *yellow in color*, or *basic essentials* add emphasis to their writing. In reality, such redundancies do just the opposite. There is no need to say the same thing twice.

Works
 Daniel is now employed at a private rehabilitation center

working as a registered physical therapist.

Though modifiers ordinarily add meaning to the words they modify, occasionally they are redundant.

▶ Sylvia very hurriedly scribbled her name, address, and phone

number on a greasy napkin.

The word scribbled already suggests that Sylvia wrote very hurriedly.

16b Avoid unnecessary repetition of words.

Though words may be repeated deliberately, for effect, repetitions will seem awkward if they are clearly unnecessary. When a more concise version is possible, choose it.



7.com

253

16c

Empty or inflated phrases

- Our fifth patient, in room six, is a mentally ill. patient.
- arow The best teachers help each student become a better ► student both academically and emotionally.

16c Cut empty or inflated phrases.

An empty phrase can be cut with little or no loss of meaning. Common examples are introductory word groups that weaken the writer's authority by apologizing or hedging: in my opinion, I think that, it seems that, one must admit that, and so on.

• In my opinion, ϕ ur current immigration policy is misguided.

Readers understand without being told that they are hearing the writer's opinion.

Inflated phrases can be reduced to a word or two without loss of meaning.

INFLATED	CONCISE
along the lines of	like
as a matter of fact	in fact
at all times	always
at the present time	now, currently
at this point in time	now, currently
because of the fact that	because
by means of	by
due to the fact that	because
for the purpose of	for
have the ability to	be able to, can
in order to	to
in spite of the fact that	although, though
in the event that	if
in the final analysis	finally
in the neighborhood of	about



16d Wordy sentences

16d Simplify the structure.

If the structure of a sentence is needlessly indirect, try simplifying it. Look for opportunities to strengthen the verb.

The financial analyst claimed that because of volatile market

conditions she could not make an estimate of the company's

future profits.

The verb estimate is more vigorous and concise than make an estimate of.

The colorless verbs *is*, *are*, *was*, and *were* frequently generate excess words.

studied

▶ Investigators were involved in studying the effect of classical

music on unborn babies.

The revision is more direct and concise. The action (*studying*), originally appearing in a subordinate structure, has become a strong verb, studied.

The expletive constructions there is and there are (or there was and there were) can also lead to wordy sentences. The same is true of expletive constructions beginning with *it*. (See 47c.)

There is another module that tells the story of Charles

Darwin and introduces the theory of evolution.

Finally, verbs in the passive voice may be needlessly indirect. When the active voice expresses your meaning as effectively, use it. (See 8a.)



//.com

255

16e

Reducing clauses and phrases



Word groups functioning as modifiers can often be made more compact. Look for any opportunities to reduce clauses to phrases or phrases to single words.

• We took a side trip to Monticello, which was the home of

Thomas Jefferson.

thic ▶ In the essay, that follows, I argue against Immanuel problematic Kant's claim that we should not lie under any circumstances /. which is a problematic claim. ٨

EXERCISE 16-1 Edit the following sentences to reduce wordiness. Possible revisions appear in the back of the book. More practice:

even though The Wilsons moved into the house in spite of the fact that

the back door was only ten yards from the train tracks.

- Martin Luther King Jr. was a man who set a high standard for a. future leaders to meet.
- Alice has been deeply in love with cooking since she was b. little and could first peek over the edge of a big kitchen tabletop.
- In my opinion, Bloom's race for the governorship is a futile exercise. c.
- It is pretty important in being a successful graphic designer to d. have technical knowledge and at the same time an eye for color and balance.
- Your task will be the delivery of correspondence to all employees e. in the company.

hackerhandbooks.com/bedhandbook

C Word choice > Exercises: 16–3 to 16–7

Word choice > LearningCurve: Word choice and appropriate language



(s ==> www.ebook777.com

EXERCISE 16-2 Edit the following business memo to reduce wordiness. More practice: C

To:	District managers
From:	Margaret Davenport, Vice President
Subject:	Customer database

It has recently been brought to my attention that a percentage of our sales representatives have been failing to log reports of their client calls in our customer database each and every day. I have also learned that some representatives are not checking the database on a routine basis.

Our clients sometimes receive a multiple number of sales calls from us when a sales representative is not cognizant of the fact that the client has been contacted at a previous time. Repeated telephone calls from our representatives annoy our customers. These repeated telephone calls also portray our company as one that is lacking in organization.

Effective as of immediately, direct your representatives to do the following:

- Record each and every customer contact in the customer database at the end of each day, without fail.
- Check the database at the very beginning of each day to ensure that telephone communications will not be initiated with clients who have already been called.

Let me extend my appreciation to you for cooperating in this important matter.

hackerhandbooks.com/bedhandbook

- C Word choice > Exercises: 16–3 to 16–7
- Word choice > LearningCurve: Word choice and appropriate language



Language is appropriate when it suits your subject, engages your audience, and blends naturally with your own voice.

To some extent, your choice of language will be governed by the conventions of the genre in which you are writing. When in doubt about the conventions of a particular genre—lab reports, informal essays, business memos, and so on—consult your instructor or look at models written by experts in the field.

17a Stay away from jargon.

Jargon is special language used among members of a trade, profession, or group. Use jargon only when readers will be familiar with it and when plain English will not do as well.

JARGON	We outsourced the work to an outfit in Ohio because we didn't have the bandwidth to tackle it in-house.
REVISED	We hired a company in Ohio because we had too few employees to do the work.

Broadly defined, jargon includes puffed-up language designed more to impress readers than to inform them. The following are examples from business, government, higher education, and the military, with plain English alternatives in parentheses.

ameliorate (improve)	indicator (sign)
commence (begin)	optimal (best, most favorable)
components (parts)	parameters (boundaries, limits)
endeavor (try)	peruse (read, look over)
exit (leave)	prior to (before)
facilitate (help)	utilize (use)
impact (v.) (affect)	viable (workable)

Appropriate language

free e

258

^{appr} 175

Sentences filled with jargon are hard to read, and they are often wordy as well.

www.ebook777.com

 talk working
 The CEO should dialogue with investors about partnering buy ^ poor neighborhoods. ^ with clients to purchase land in economically deprived zones. ^ ^ ^

17b Avoid pretentious language, most euphemisms, and "doublespeak."

Hoping to sound profound or poetic, some writers embroider their thoughts with large words and flowery phrases. Such pretentious language is so ornate and wordy that it obscures the writer's meaning.

The writer of the original sentence had turned to a thesaurus (a dictionary of synonyms and antonyms) in an attempt to sound authoritative. When such a writer gains enough confidence to speak in his or her own voice, pretentious language disappears.

Euphemisms—nice-sounding words or phrases substituted for words thought to sound harsh or ugly—are sometimes appropriate. Many cultures, for example, accept euphemisms when speaking or writing about excretion (*I have to go to the bathroom*), sexual intercourse (*They did not sleep together*), and the like. We may also use euphemisms out of concern for someone's feelings. Telling parents, for example, that their daughter



Pretentious language, euphemisms, "doublespeak"

is "unmotivated" is more sensitive than saying she's lazy. Tact or politeness, then, can justify an occasional euphemism.

.com

259

17Ь

Most euphemisms, however, are needlessly evasive or even deceitful. Like pretentious language, they obscure the intended meaning.

EUPHEMISM PLAIN ENGLISH adult entertainment pornography preowned automobile used car economically deprived poor negative savings debts strategic withdrawal retreat, defeat revenue enhancers taxes chemical dependency drug addiction downsize lay off, fire correctional facility prison

The term *doublespeak* applies to any deliberately evasive or deceptive language, including euphemisms. Doublespeak is especially common in politics and business. A military retreat is described as *tactical redeployment*; *enhanced interrogation* is a euphemism for "torture"; and *downsizing* really means "firing employees."

EXERCISE 17–1 Edit the following sentences (p. 260) to eliminate jargon, pretentious or flowery language, euphemisms, and doublespeak. You may need to make substantial changes in some sentences. Possible revisions appear in the back of the book. *More practice:* \bigcirc \checkmark

After two weeks in the legal department, Sue has worked office performance has into the routine, of the office, and her functional and self-A A A A A

hackerhandbooks.com/bedhandbook

C Word choice > Exercises: 17-3 and 17-4

Vord choice > LearningCurve: Word choice and appropriate language



- a. In my youth, my family was under the constraints of difficult financial circumstances.
- b. In order that I may increase my expertise in the area of delivery of services to clients, I feel that participation in this conference will be beneficial.
- c. The prophetic meteorologist cautioned the general populace regarding the possible deleterious effects of the impending tempest.
- d. Governmentally sanctioned investigations into the continued value of after-school programs indicate a perceived need in the public realm at large.
- e. Passengers should endeavor to finalize the customs declaration form prior to exiting the aircraft.

EXERCISE 17-2 Edit the following e-mail message to eliminate jargon. *More practice:* € ✓

Dear Ms. Jackson:

We members of the Nakamura Reyes team value our external partnering arrangements with Creative Software, and I look forward to seeing you next week at the trade show in Fresno. Per Mr. Reyes, please let me know when you'll have some downtime there so that he and I can conduct a strategizing session with you concerning our production schedule. It's crucial that we all be on the same page re our 2013–2014 product release dates.

Before we have some face time, however, I have some findings to share. Our customer-centric approach to the new products will necessitate that user testing periods trend upward. The enclosed data should help you effectuate any adjustments to your timeline; let me know ASAP if you require any additional information to facilitate the above.

Before we convene in Fresno, Mr. Reyes and I will agendize any further talking points. Thanks for your help.

Sincerely,

Sylvia Nakamura

hackerhandbooks.com/bedhandbook

Word choice > Exercises: 17–3 and 17–4
 Word choice > LearningCurve: Word choice and appropriate language



Slang, regional expressions, nonstandard English

17c Avoid obsolete and invented words.

Although dictionaries list obsolete words such as *recomfort* and *reechy*, these words are not appropriate for current use. Invented words or expressions (called *neologisms*) are too recently created to be part of Standard English. Many fade out of use without becoming standard. *YOLO* and *MOOC* are neologisms that may not last. *Prequel* and *e-mail* are no longer neologisms; they have become Standard English. Avoid using invented words in formal writing unless they are given in the dictionary as standard or unless no other word expresses your meaning.

17d In most contexts, avoid slang, regional expressions, and nonstandard English.

Slang is an informal and sometimes private vocabulary that expresses the solidarity of a group such as teenagers, rap musicians, or sports fans; it is subject to more rapid change than Standard English. For example, the slang teenagers use to express approval changes every few years; *cool, groovy, neat, awesome, phat*, and *sick* have replaced one another within the last three decades. Sometimes slang becomes so widespread that it is accepted as standard vocabulary. *Jazz*, for example, started out as slang but is now a standard term for a style of music.

Although slang has a certain vitality, it is a code that not everyone understands, and it is very informal. Therefore, it is inappropriate in most written work.

When the server crashed unexpectedly, three hours of

unsaved data. went down the tubes.

disqust you.

7.com

261

17d

The government's "filth" guidelines for food will gross you

out.



Regional expressions are common to a group in a geographic area. *Let's talk with the bark off* (for *Let's speak frankly*) is an expression in the southern United States, for example. Regional expressions have the same limitations as slang and are therefore inappropriate in most writing.

- John was four blocks from the house before he remembered turn on to eut the headlights. on.
 ^
- Seamus wasn't for sure, but he thought the whales might

be migrating during his visit to Oregon.

Standard English is the language used in all academic, business, and professional fields. Nonstandard English is spoken by people with a common regional or social heritage. Although nonstandard English may be appropriate when spoken within a close group, it is out of place in most formal and informal writing.

doesn't

• The governor said he $\frac{\mathrm{don't}}{\Lambda}$ know if he will approve the

budget without the clean air provision.

If you speak a nonstandard dialect, try to identify the ways in which your dialect differs from Standard English. Look especially for the following features of nonstandard English, which commonly cause problems in writing.

Misusing verb forms such as *began* and *begun* (See 27a.) Leaving *-s* endings off verbs (See 27c.) Leaving *-ed* endings off verbs (See 27d.) Leaving out necessary verbs (See 27e.) Using double negatives (See 26e.)



Levels of formality

// .com

263

17e

17e Choose an appropriate level of formality.

In deciding on a level of formality, consider both your subject and your audience. Does the subject demand a dignified treatment, or is a relaxed tone more suitable? Will readers be put off if you assume too close a relationship with them, or might you alienate them by seeming too distant?

For most college and professional writing, some degree of formality is appropriate. In a job application letter, for example, it is a mistake to sound too breezy and informal.

TOO INFORMAL I'd like to get that sales job you've got in the paper.

MORE FORMAL I would like to apply for the position of sales associate advertised in the Peoria Journal Star.

Informal writing is appropriate for private letters, personal e-mail and text messages, and business correspondence between close associates. Like spoken conversation, informal writing allows contractions (don't, I'll) and colloquial words (kids, kinda). Vocabulary and sentence structure are rarely complex.

In choosing a level of formality, above all be consistent. When a writer's voice shifts from one level of formality to another, readers receive mixed messages.

 Once a pitcher for the Blue Jays, Jorge shared with me beqan the secrets of his trade. His lesson commenced with his thrown famous curveball, implemented by tucking the little finger revealed behind the ball. Next he elucidated the mysteries of the sucker pitch, a slow ball coming behind a fast windup.

Words such as *commenced* and *elucidated* are inappropriate for the subject matter, and they clash with informal terms such as sucker pitch and fast windup.



www.ebook777.com

Appropriate language

EXERCISE 17-5 Revise the following passage so that the level of formality is appropriate for a letter to the editor of a major newspaper.

In pop culture, college grads who return home to live with the folks are seen as good-for-nothing losers who mooch off their families. And many older adults seem to feel that the trend of moving back home after school, which was rare in their day, is becoming too commonplace today. But society must realize that times have changed. Most young adults want to live on their own ASAP, but they graduate with heaps of debt and need some time to get back on their feet. College tuition and the cost of housing have increased way more than salary increases in the past fifty years. Also, the job market is tighter and more jobs require advanced degrees than in the past. So before people go off on college graduates who move back into their parents' house for a spell, they'd better consider all the facts.

17f Avoid sexist language.

Sexist language is language that stereotypes or demeans women or men. Using nonsexist language is a matter of courtesy—of respect for and sensitivity to the feelings of others.

Recognizing sexist language

Some sexist language is easy to recognize because it reflects genuine contempt for women: referring to a woman as a "chick," for example, or calling a lawyer a "lady lawyer."

Other forms of sexist language are less blatant. The following practices, while they may not result from conscious sexism, reflect stereotypical thinking: referring to members of one profession as exclusively male or exclusively female (teachers as women or computer engineers as men, for instance) or using different conventions when naming or identifying women and men.



Sexist language

//.com

265

17f

STEREOTYPICAL LANGUAGE

After a nursing student graduates, *she* must face a difficult state board examination. [Not all nursing students are women.]

Running for city council are Boris Stotsky, an attorney, and *Mrs*. Cynthia Jones, a professor of English and *mother* of three. [The title *Mrs*. and the phrase *mother of three* are irrelevant.]

All executives' *wives* are invited to the welcome dinner. [Not all executives are men.]

Still other forms of sexist language result from outdated traditions. The pronouns *he*, *him*, and *his*, for instance, were traditionally used to refer generically to persons of either sex. Nowadays, to avoid that sexist usage, some writers use *she*, *her*, and *hers* generically or substitute the female pronouns alternately with the male pronouns.

GENERIC PRONOUNS

A journalist is motivated by his deadline.

A good interior designer treats her clients' ideas respectfully.

But both forms are sexist—for excluding one sex entirely and for making assumptions about the members of particular professions.

Similarly, the nouns *man* and *men* were once used to refer generically to persons of either sex. Current usage demands gender-neutral terms for references to both men and women.

INAPPROPRIATE	APPROPRIATE
chairman	chairperson, moderator, chair, head
clergyman	member of the clergy, minister, rabbi, imam
congressman	member of Congress, representative,
	legislator
fireman	firefighter
foreman	supervisor



Appropriate language

INAPPROPRIATE APPROPRIATE

S =

mailman	mail carrier, postal worker, letter carrier
to man	to operate, to staff
mankind	people, humans
manpower	personnel, staff
policeman	police officer
salesman	salesperson, sales associate, salesclerk
weatherman	forecaster, meteorologist

Revising sexist language

When revising sexist language, you may be tempted to substitute *he or she* and *his or her*. These terms are inclusive but wordy; fine in small doses, they can become awkward when repeated throughout an essay. A better revision strategy is to write in the plural; yet another strategy is to recast the sentence so that the problem does not arise.

SEXIST

free e appr

266

A journalist is motivated by *his* deadline.

A good interior designer treats her clients' ideas respectfully.

ACCEPTABLE BUT WORDY

A journalist is motivated by his or her deadline.

A good interior designer treats his or her clients' ideas respectfully.

BETTER: USING THE PLURAL

Journalists are motivated by their deadlines.

Good interior designers treat their clients' ideas respectfully.

BETTER: RECASTING THE SENTENCE

A journalist is motivated by *a* deadline.

A good interior designer treats clients' ideas respectfully.

For more examples of these revision strategies, see 22.



Sexist language

7.com

267

17f

EXERCISE 17-6 Edit the following sentences to eliminate sexist language or sexist assumptions. Possible revisions appear in the back of the book. More practice: 🖻 🗹

Scholarship athletes their A scholarship athlete must be as concerned about his they are their academic performance as he is about his athletic

performance.

- Mrs. Geralyn Farmer, who is the mayor's wife, is the chief sura. geon at University Hospital. Dr. Paul Green is her assistant.
- Every applicant wants to know how much he will earn. b.
- c. An elementary school teacher should understand the concept of nurturing if she intends to be effective.
- d. An obstetrician needs to be available to his patients at all hours.
- e. If man does not stop polluting his environment, mankind will perish.

EXERCISE 17-7 Eliminate sexist language or sexist assumptions in the following job posting for an elementary school teacher. More practice: 🖻 🗸

We are looking for gualified women for the position of elementary school teacher. The ideal candidate should have a bachelor's degree, a state teaching certificate, and one year of student teaching. She should be knowledgeable in all elementary subject areas, including science and math. While we want our new teacher to have a commanding presence in the classroom, we are also looking for motherly characteristics such as patience and trustworthiness. She must be able to both motivate an entire classroom and work with each student one-on-one to assess his individual needs. She must also be comfortable communicating with the parents of her students. For salary and benefits

hackerhandbooks.com/bedhandbook

Word choice > Exercises: 17–8 to 17–10

Vord choice > LearningCurve: Word choice and appropriate language



information, including maternity leave policy, please contact the Martin County School Board. Any qualified applicant should submit her résumé by March 15.

17g Revise language that may offend groups of people.

Your writing should be respectful and free of stereotypical, biased, or other offensive language. Be especially careful when describing or labeling people. Labels can become dated, and it is important to recognize when their continued use is not acceptable. When naming groups of people, choose labels that the groups currently use to describe themselves. For example, *Negro* is not an acceptable label for African Americans; instead of *Eskimo*, use *Inuit*; for other native peoples, name the specific group when possible.

Lakota

North Dakota takes its name from the Indian word meaning
 A

"friend" or "ally."

Asian

Many Oriental immigrants have recently settled in our
 town.

Negative stereotypes (such as "drives like a teenager" or "sour as a spinster") are of course offensive. But you should avoid stereotyping a person or a group even if you believe your generalization to be positive.

an excellent math and science student,
 It was no surprise that Greer, a Chinese American, was
 A selected for the honors chemistry program in her sophomore year.



Two reference works (or their online equivalents) will help you find words to express your meaning exactly: a good dictionary, such as *The American Heritage Dictionary* or *Merriam-Webster* online, and a collection of synonyms and antonyms, such as *Roget's International Thesaurus*.

TIP: Do not turn to a thesaurus in search of flowery or impressive words. Look instead for words that exactly express your meaning.

18a Select words with appropriate connotations.

In addition to their strict dictionary meanings (or *denotations*), words have *connotations*, emotional colorings that affect how readers respond to them. The word *steel* denotes "commercial iron that contains carbon," but it also calls up a cluster of images associated with steel. These associations give the word its connotations—cold, hard, smooth, unbending.

If the connotation of a word does not seem appropriate for your purpose, your audience, or your subject matter, you should change the word. When a more appropriate synonym does not come quickly to mind, consult a dictionary or a thesaurus.

 When American soldiers returned home after World War II, left many women abandoned their jobs in favor of marriage.

The word *abandoned* is too negative for the context.



www.ebook777.com

As I covered the boats with marsh grass, the perspiration I

had worked up evaporated in the wind, and the cold

morning air seemed even colder.

The term *perspiration* is too dainty for the context, which suggests vigorous exercise.

EXERCISE 18–1 Use a dictionary and a thesaurus to find at least four synonyms for each of the following words. Be prepared to explain any slight differences in meaning.

1.	decay (verb)	3.	hurry (verb)	5.	secret (adjective)
2.	difficult (adjective)	4.	pleasure (noun)	6.	talent (noun)

18b Prefer specific, concrete nouns.

Unlike general nouns, which refer to broad classes of things, specific nouns point to particular items. *Film*, for example, names a general class, *fantasy film* names a narrower class, and *The Golden Compass* is more specific still. Other examples: *team*, *football team*, *Denver Broncos*; *music*, *symphony*, *Beethoven's Ninth*.

Unlike abstract nouns, which refer to qualities and ideas (*justice, beauty, realism, dignity*), concrete nouns point to immediate, often sensory experience and to physical objects (*steeple, asphalt, lilac, stone, garlic*).

Specific, concrete nouns express meaning more vividly than general or abstract ones. Although general and abstract language is sometimes necessary to convey your meaning, use specific, concrete words whenever possible.

 The senator spoke about the challenges of the future: pollution, dwindling resources, and terrorism. the environment and world peace.



Misused words **18c**

7.com

271

Nouns such as thing, area, aspect, factor, and individual are especially dull and imprecise.

motherhood, and memory. Toni Morrison's Beloved is about slavery, among other things.

18c Do not misuse words.

If a word is not in your active vocabulary, you may find yourself misusing it, sometimes with embarrassing consequences. When in doubt, check the dictionary.

climbina The fans were migrating up the bleachers in search of seats.

permeated

The Internet has so diffused our culture that it touches all segments of society.

Also be alert for misused word forms-using a noun such as *absence* or *significance*, for example, when your meaning requires the adjective absent or significant.

Most dieters are not persistence enough to make a

permanent change in their eating habits.

EXERCISE 18-2 Edit the following sentences to correct misused words. Possible revisions appear in the back of the book. More practice: e 🗸

These days the training required for a ballet dancer is all-absorbing. all-absorbent.

a. We regret this delay; thank you for your patients.

hackerhandbooks.com/bedhandbook

Word choice > Exercises: 18–3 and 18–4

Word choice > LearningCurve: Word choice and appropriate language



- Ada's plan is to require education and experience to prepare herself for a position as property manager.
- c. Serena Williams, the penultimate competitor, has earned millions of dollars just in endorsements.
- d. Many people take for granite that public libraries have up-to-date computer systems.
- e. The affect of Gao Xingjian's novels on other Chinese exiles is hard to gauge.

18d Use standard idioms.

Idioms are speech forms that follow no easily specified rules. The English say "Bernice went *to hospital*," an idiom strange to American ears, which are accustomed to hearing *the* in front of *hospital*. Native speakers of a language seldom have problems with idioms, but prepositions (such as *with*, *to*, *at*, and *of*) sometimes cause trouble, especially when they follow certain verbs and adjectives. When in doubt, consult a dictionary.

UNIDIOMATIC

IDIOMATIC

abide with (a decision) according with agree to (an idea) angry at (a person) capable to comply to desirous to different than (a person or thing) intend on doing off of plan on doing preferable than prior than superior than sure and

abide by (a decision) according to agree with (an idea) angry with (a person) capable of comply with desirous of different from (a person or thing) intend to do off plan to do preferable to prior to superior to sure to





Clichés **18e**

273

7.com

UNIDIOMATIC

IDIOMATIC

think on	
try and	
type of a	

think of, about trv to type of

Multilingual

Because idioms follow no particular rules, you must learn them individually. You may find it helpful to keep a list of idioms that you frequently encounter in conversation and in reading.

EXERCISE 18-5 Edit the following sentences to eliminate errors in the use of idiomatic expressions. If a sentence is correct, write "correct" after it. Possible revisions appear in the back of the book. More practice: C

We agreed to abide with the decision of the judge.

- Queen Anne was so angry at Sarah Churchill that she refused to a. see her again.
- Jean-Pierre's ambitious travel plans made it impossible for him to b. comply with the residency requirement for in-state tuition.
- The parade moved off of the street and onto the beach. c.
- d. The frightened refugees intend on making the dangerous trek across the mountains.
- What type of a wedding are you planning? e.

18e Do not rely heavily on clichés.

The pioneer who first announced that he had "slept like a log" no doubt amused his companions with a fresh, unlikely comparison. Today, however, that comparison is a cliché, a saving that can no longer add emphasis or surprise.

hackerhandbooks.com/bedhandbook

- C Word choice > Exercises: 18–6 and 18–7
- Word choice > LearningCurve: Word choice and appropriate language



To see just how dully predictable clichés are, put your hand over the right-hand column in the following list and then finish the phrases on the left.

cool as a	cucumber
beat around	the bush
blind as a	bat
busy as a	bee, beaver
crystal	clear
dead as a	doornail
out of the frying pan and	into the fire
light as a	feather
like a bull	in a china shop
playing with	fire
selling like	hotcakes
starting out at the bottom	of the ladder
water under the	bridge
white as a	sheet, ghost
avoid clichés like the	plague

The solution for clichés is simple: Just delete them or rewrite them.

When I received a full scholarship from my second-choice felt pressured to settle for second best. school, I found myself between a rock and a hard place.

Sometimes you can write around a cliché by adding an element of surprise. One student revised a cliché about butterflies in her stomach like this:

If all of the action in my stomach is caused by butterflies, there must be a horde of them, with horseshoes on.

The image of butterflies wearing horseshoes is fresh and unlikely, not predictable like the original cliché.





7.com

275

18f

Figures of speech

18f Use figures of speech with care.

A figure of speech is an expression that uses words imaginatively (rather than literally) to make abstract ideas concrete. Most often, figures of speech compare two seemingly unlike things to reveal surprising similarities.

In a simile, the writer makes the comparison explicitly, usually by introducing it with like or as: By the time cotton had to be picked, Grandfather's neck was as red as the clay he plowed. In a *metaphor*, the *like* or *as* is omitted, and the comparison is implied. For example, in the Old Testament Song of Solomon, a young woman compares the man she loves to a fruit tree: With great delight I sat in his shadow, and his fruit was sweet to my taste.

Although figures of speech are useful devices, writers sometimes use them without thinking through the images they evoke. The result is sometimes a *mixed metaphor*, the combination of two or more images that don't make sense together.

• Crossing Utah's salt flats in his new convertible, my father flew at jet speed. under a full head of steam.

Flew suggests an airplane, whereas under a full head of steam suggests a steamboat or a train. To clarify the image, the writer should stick with one comparison or the other.

Our manager decided to put all controversial issues

in a holding pattern on a back burner until after the

annual meeting.

Here the writer is mixing airplanes and stoves. Simply deleting one of the images corrects the problem.



free e exact (S ==> www.ebook777.com

EXERCISE 18-8 Edit the following sentences to replace worn-out expressions and clarify mixed figures of speech. Possible revisions appear in the back of the book. More practice: C

the color drained from his face. When he heard about the accident, he turned white as a

sheet.

- John stormed into the room like a bull in a china shop. a.
- Some people insist that they'll always be there for you, even b. when they haven't been before.
- The Cubs easily beat the Mets, who were in the soup early in the C. game today at Wrigley Field.
- We ironed out the sticky spots in our relationship. d.
- My mother accused me of beating around the bush when in fact e. I was just talking off the top of my head.

hackerhandbooks.com/bedhandbook

C Word choice > Exercises: 18–9 and 18–10 Vord choice > LearningCurve: Word choice and appropriate language

PART V

Grammatical Sentences

19 Repair sentence fragments. 2	278
---------------------------------	-----

- 20 Revise run-on sentences. 286
- 21 Make subjects and verbs agree. 295
- 22 Make pronouns and antecedents agree. 307
- 23 Make pronoun references clear. 313
- 24 Distinguish between pronouns such as *I* and *me.* 319
- **25** Distinguish between who and whom. 326
- Choose adjectives and adverbs with care. 330
- 27 Choose appropriate verb forms, tenses, and moods in Standard English. 338

277



free e

278



Sentence fragments

19 Repair sentence fragments.

A sentence fragment is a word group that pretends to be a sentence. Sentence fragments are easy to recognize when they appear out of context, like these:

When the cat leaped onto the table.

Running for the bus.

When fragments appear next to related sentences, however, they are harder to spot.

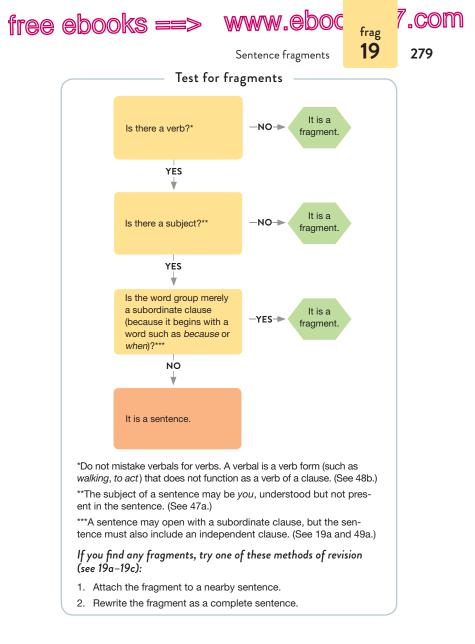
We had just sat down to dinner. When the cat leaped onto the table.

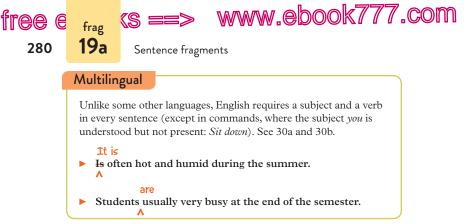
I tripped and twisted my ankle. Running for the bus.

Recognizing sentence fragments

To be a sentence, a word group must consist of at least one full independent clause. An independent clause includes a subject and a verb, and it either stands alone or could stand alone.

To test whether a word group is a complete sentence or a fragment, use the flowchart on page 279. By using the flowchart, you can see exactly why *When the cat leaped onto the table* is a fragment: It has a subject (*cat*) and a verb (*leaped*), but it begins with a subordinating word (*When*). *Running for the bus* is a fragment because it lacks a subject and a verb (*Running* is a verbal, not a verb). (See also 48b and 48e.)





Repairing sentence fragments

You can repair most fragments in one of two ways:

- Pull the fragment into a nearby sentence.
- Rewrite the fragment as a complete sentence.

when

► We had just sat down to dinner/When the cat leaped onto

the table.

Running for the bus,

I tripped and twisted my ankle. Running for the bus.

19a Attach fragmented subordinate clauses or turn them into sentences.

A subordinate clause is patterned like a sentence, with both a subject and a verb, but it begins with a word that marks it as subordinate. The following words commonly introduce subordinate clauses.

after	as	because	even though	if
although	as if	before	how	since



7.com

281

frag 19a

Subordinate clauses

so that	though	when	which	whom
than	unless	where	while	whose
that	until	whether	who	why

Subordinate clauses function within sentences as adjectives, as adverbs, or as nouns. They cannot stand alone. (See 48e.)

Most fragmented clauses beg to be pulled into a sentence nearby.

because Americans have come to fear the West Nile virus/Because

it is transmitted by the common mosquito.

Because introduces a subordinate clause, so it cannot stand alone. (For punctuation of subordinate clauses appearing at the end of a sentence, see 33f.)

Although psychiatrist Peter Kramer expresses concerns many about Prozac/, Many other doctors believe that the

benefits of antidepressants outweigh the risks.

Although introduces a subordinate clause, so it cannot stand alone. (For punctuation of subordinate clauses at the beginning of a sentence, see 32b.)

If a fragmented clause cannot be attached to a nearby sentence or if you feel that attaching it would be awkward, try turning the clause into a sentence. The simplest way to do this is to delete the opening word or words that mark it as subordinate.

Population increases and uncontrolled development are Across taking a deadly toll on the environment. So that across the globe, fragile ecosystems are collapsing.

> www.ebook777.com

Sentence fragments

tree e

282

frag **19b**

19b Attach fragmented phrases or turn them into sentences.

Like subordinate clauses, phrases function within sentences as adjectives, as adverbs, or as nouns. They cannot stand alone. Fragmented phrases are often prepositional or verbal phrases; sometimes they are appositives, words or word groups that rename nouns or pronouns. (See 48a, 48b, and 48c.)

Often a fragmented phrase may simply be pulled into a nearby sentence.

examining

The archaeologists worked slowly, Examining and

labeling every pottery shard they uncovered.

The word group beginning with *Examining* is a verbal phrase.

► The patient displayed symptoms of ALS/, A neuro-

degenerative disease.

A neurodegenerative disease is an appositive renaming the noun *ALS*. (For punctuation of appositives, see 32e.)

If a fragmented phrase cannot be pulled into a nearby sentence effectively, turn the phrase into a sentence. You may need to add a subject, a verb, or both.

 In the training session, Jamie explained how to access our She also taught us new database. Also how to submit expense reports and request vendor payments.

The revision turns the fragmented phrase into a sentence by adding a subject and a verb.



Other fragmented word groups

,COM

283

frag **19c**

19c Attach other fragmented word groups or turn them into sentences.

Other word groups that are commonly fragmented include parts of compound predicates, lists, and examples introduced by *for example*, *in addition*, or similar expressions.

Parts of compound predicates

A predicate consists of a verb and its objects, complements, and modifiers (see 47b). A compound predicate includes two or more predicates joined with a coordinating conjunction such as *and*, *but*, or *or*. Because the parts of a compound predicate have the same subject, they should appear in the same sentence.

The woodpecker finch of the Galápagos Islands carefully and selects a twig of a certain size and shape/And then uses this

tool to pry out grubs from trees.

The subject is *finch*, and the compound predicate is *selects* . . . *and* . . . *uses*. (For punctuation of compound predicates, see 33a.)

Lists

To correct a fragmented list, often you can attach it to a nearby sentence with a colon or a dash. (See 35a and 39a.)

 It has been said that there are only three indigenous musical American art forms/: Musical comedy, jazz, and soap opera.

Sometimes terms like *especially*, *namely*, *like*, and *such as* introduce fragmented lists. Such fragments can usually be attached to the preceding sentence.

www.ebook777.com

Sentence fragments

tree e

284

frag **19d**

In the twentieth century, the South produced some great
 Such
 American writers, Such as Flannery O'Connor, William
 Faulkner, Alice Walker, Tennessee Williams, and Thomas
 Wolfe.

Examples introduced by for example, in addition, or similar expressions

Other expressions that introduce examples or explanations can lead to unintentional fragments. Although you may begin a sentence with some of the following words or phrases, make sure that what follows has a subject and a verb.

also	for example	mainly
and	for instance	or
but	in addition	that is

Often the easiest solution is to turn the fragment into a sentence.

 In his memoir, Primo Levi describes the horrors of living he worked in a concentration camp. For example, working without suffered food and suffering emotional abuse.

The writer corrected this fragment by adding a subject—*he*—and substituting verbs for the verbals *working* and *suffering*.

19d Exception: A fragment may be used for effect.

Writers occasionally use sentence fragments for special purposes.

FOR EMPHASIS Following the dramatic Americanization of their children, even my parents grew more publicly confident. *Especially my mother*.

- Richard Rodriguez





7.com

285

frag 19d

Acceptable fragments

TO ANSWER A QUESTION	Are these new drug tests 100 percent reliable? <i>Not in the opinion of most experts.</i>
TRANSITIONS	And now the opposing arguments.
EXCLAMATIONS	Not again!
IN ADVERTISING	Fewer carbs. Improved taste.

Although fragments are sometimes appropriate, writers and readers do not always agree on when they are appropriate. That's why you will find it safer to write in complete sentences.

EXERCISE 19-1 Repair any fragment by attaching it to a nearby sentence or by rewriting it as a complete sentence. If a word group is correct, write "correct" after it. Possible revisions appear in the back of the book. More practice: C

One Greek island that should not be missed is Mykonos

vacation spot for Europeans and a playground for the rich

and famous.

- Listening to the CD her sister had sent, Mia was overcome with a a. mix of emotions. Happiness, homesickness, and nostalgia.
- Cortés and his soldiers were astonished when they looked b. down from the mountains and saw Tenochtitlán. The magnificent capital of the Aztecs.
- Although my spoken Spanish is not very good. I can read the c. language with ease.
- There are several reasons for not eating meat. One reason being d. that dangerous chemicals are used throughout the various stages of meat production.
- To learn how to sculpt beauty from everyday life. This is my e. intention in studying art and archaeology.

hackerhandbooks.com/bedhandbook

Grammatical sentences > Exercises: 19–3 to 19–7

Grammatical sentences > LearningCurve: Sentence fragments



EXERCISE 19–2 Repair each fragment in the following passage by attaching it to a sentence nearby or by rewriting it as a complete sentence. *More practice:* **C**

Digital technology has revolutionized information delivery. Forever blurring the lines between information and entertainment. Yesterday's readers of books and newspapers are today's readers of e-books and blogs. Countless readers have moved on from print information entirely. Choosing instead to point, click, and scroll their way through a text online or on an e-reader. Once a nation of people spoon-fed television commercials and the six o'clock evening news. We are now seemingly addicted to YouTube and social media. Remember the family trip when Dad or Mom wrestled with a road map? On the way to St. Louis or Seattle? No wrestling is required with a GPS device. Unless it's Mom and Dad wrestling over who gets to program the address. Accessing information now seems to be America's favorite pastime. John Horrigan, associate director for research at the Pew Internet and American Life Project, reports that nearly half of American adults are "elite" users of technology. Who are "highly engaged" with digital content. As a country, we embrace information and communication technologies. Which now include iPods, smartphones, and tablets. Among children and adolescents, social media and other technology use are well established. For activities like socializing, gaming, and information gathering.

20 Revise run-on sentences.

Run-on sentences are independent clauses that have not been joined correctly. An independent clause is a word group that can stand alone as a sentence. (See 49a.) When two independent clauses appear in one sentence, they must be joined in one of these ways:

hackerhandbooks.com/bedhandbook

Grammatical sentences > Exercises: 19–3 to 19–7

Grammatical sentences > LearningCurve: Sentence fragments



- with a comma and a coordinating conjunction (*and*, *but*, *or*, *nor*, *for*, *so*, *yet*)
- with a semicolon (or occasionally with a colon or a dash)

Recognizing run-on sentences

There are two types of run-on sentences. When a writer puts no mark of punctuation and no coordinating conjunction between independent clauses, the result is called a *fused sentence*.

FUSED INDEPENDENT CLAUSE Air pollution poses risks to all humans it can be INDEPENDENT CLAUSE deadly for asthma sufferers.

A far more common type of run-on sentence is the *comma splice*—two or more independent clauses joined with a comma but without a coordinating conjunction. In some comma splices, the comma appears alone.

COMMAAir pollution poses risks to all humans, it can beSPLICEdeadly for asthma sufferers.

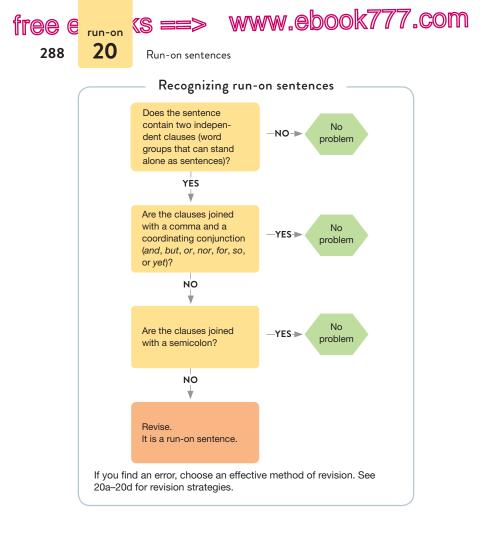
In other comma splices, the comma is accompanied by a joining word that is *not* a coordinating conjunction. There are only seven coordinating conjunctions in English: *and*, *but*, *or*, *nor*, *for*, *so*, and *yet*.

COMMAAir pollution poses risks to all humans, however, it canSPLICEbe deadly for asthma sufferers.

However is a transitional expression, not a coordinating conjunction, and cannot be used with only a comma to join two independent clauses (see 20b).

Revising run-on sentences

To revise a run-on sentence, you have four choices (see pp. 288–89).



- 1. Use a comma and a coordinating conjunction (*and*, *but*, *or*, *nor*, *for*, *so*, *yet*).
- Air pollution poses risks to all humans, it can be deadly for
 people with asthma.



,COM

289

20a

Revision with coordinating conjunction

- 2. Use a semicolon (or, if appropriate, a colon or a dash). A semicolon may be used alone; it can also be accompanied by a transitional expression.
- Air pollution poses risks to all humans, it can be deadly for people with asthma.
- however. Air pollution poses risks to all humans, it can be deadly for people with asthma.
- Make the clauses into separate sentences.
- It ▶ Air pollution poses risks to all humans, it can be deadly for people with asthma.
- 4. Restructure the sentence; try subordinating a clause.

Although air

Air pollution poses risks to all humans, it can be deadly for

people with asthma.

One of these revision techniques usually works better than the others for a particular sentence. The fourth technique, the one requiring the most extensive revision, is often the most effective.

20a Consider separating the clauses with a comma and a coordinating conjunction.

There are seven coordinating conjunctions in English: and, but, or, nor, for, so, and yet. When a coordinating conjunction joins independent clauses, it is usually preceded by a comma. (See 32a.)

Some lesson plans include exercises, completing them

should not be the focus of all class periods.

Run-on sentences

Many government officials privately admit that the polyyet graph is unreliable, however, they continue to use it as a

www.ebook777.com

security measure.

free e _{run-on} (s :

290

20b

However is a transitional expression, not a coordinating conjunction, so it cannot be used with only a comma to join independent clauses. (See also 20b.)

20b Consider separating the clauses with a semicolon, a colon, or a dash.

When the independent clauses are closely related and their relation is clear without a coordinating conjunction, a semicolon is an acceptable method of revision. (See 34a.)

Tragedy depicts the individual confronted with the fact

of death/; comedy depicts the adaptability of human nature.

A semicolon is required between independent clauses that have been linked with a transitional expression (such as *however*, *therefore*, *moreover*, *in fact*, or *for example*). For a longer list, see 34b.

- The timber wolf looks like a German shepherd, however, the wolf has longer legs, larger feet, and a wider head.
- In his film adaptation of the short story "Killings," director Todd Field changed key details of the plot, in fact, he added whole scenes that do not appear in the story.

A colon or a dash may be more appropriate if the first independent clause introduces the second or if the second clause



.com

291

20c

Revision by separating sentences

summarizes or explains the first. (See 35a and 39a.) In formal writing, the colon is usually preferred to the dash.

Nuclear waste is hazardous: this is an indisputable fact.

The female black widow spider is often a widow of her own making/she has been known to eat her partner after mating.

A colon is an appropriate method of revision if the first independent clause introduces a quoted sentence.

Nobel Peace Prize winner Al Gore had this to say about

climate change/: "The truth is that our circumstances are not only new; they are completely different than they

have ever been in all of human history."

20c Consider making the clauses into separate sentences.

▶ Why should we spend money on space exploration./? We we have enough underfunded programs here on Earth. A question and a statement should be separate sentences.

Some studies have suggested that sexual relationships According set bonobos apart from common chimpanzees, according to Stanford (1998), these differences have been exaggerated.

Using a comma alone to join two independent clauses creates a comma splice. (See also 61a on citing sources in APA style.)



NOTE: When two quoted independent clauses are divided by explanatory words, make each clause its own sentence.

"It's always smart to learn from your mistakes," quipped my "It's supervisor,! "it's even smarter to learn from the mistakes of A others."

20d Consider restructuring the sentence, perhaps by subordinating one of the clauses.

If one of the independent clauses is less important than the other, turn the less important clause into a subordinate clause or phrase. (For more about subordination, see 14, especially the chart on p. 237.)

One of the most famous advertising slogans is Wheaties which cereal's "Breakfast of Champions," it associated the cereal with famous athletes.

Although many

Many scholars dismiss the abominable snowman of the

Himalayas as a myth, some scientists claim it may be a

kind of ape.

Mary McLeod Bethune, was the seventeenth child of former slaves, she founded the National Council of Negro Women

in 1935.

Minor ideas in these sentences are now expressed in subordinate clauses or phrases.



"COM

293

20d

Revision by restructuring

EXERCISE 20-1 Revise the following run-on sentences using the method of revision suggested in brackets. Possible revisions appear in the back of the book. More practice: e

Because

Orville had been obsessed with his weight as a teenager, he

rarely ate anything sweet. [Restructure the sentence.]

- The city had one public swimming pool, it stayed packed with a. children all summer long. [Restructure the sentence.]
- The building is being renovated, therefore at times we have no b. heat, water, or electricity. [Use a comma and a coordinating conjunction.
- c. The view was not what the travel agent had described, where were the rolling hills and the shimmering rivers? [Make two sentences.]
- Walker's coming-of-age novel is set against a gloomy scientific d. backdrop, the Earth's rotation has begun to slow down. [Use a semicolon.1
- e. City officials had good reason to fear a major earthquake, most of the business district was built on landfill. [Use a colon.]

EXERCISE 20-2 Revise any run-on sentences using a technique that you find effective. If a sentence is correct, write "correct" after it. Possible revisions appear in the back of the book. More practice: 🖻 🗹

Crossing so many time zones on an eight-hour flight, I knew but I would be tired when I arrived, however, I was too excited

to sleep on the plane.

- Wind power for the home is a supplementary source of energy, it a. can be combined with electricity, gas, or solar energy.
- b. Aidan viewed Sofia Coppola's Lost in Translation three times and then wrote a paper describing the film as the work of a mysterious modern painter.

hackerhandbooks.com/bedhandbook

Grammatical sentences > Exercises: 20–4 to 20–9

Grammatical sentences > LearningCurve: Run-on sentences

free e run-on (S ==> www.ebook777.com

Run-on sentences

20d

294

- c. In the Middle Ages, the streets of London were dangerous places, it was safer to travel by boat along the Thames.
- d. "He's not drunk," I said, "he's in a state of diabetic shock."
- e. Are you able to endure extreme angle turns, high speeds, frequent jumps, and occasional crashes, then supermoto racing may be a sport for you.

EXERCISE 20-3 In the following rough draft, revise any run-on sentences. *More practice:* C

Some parents and educators argue that requiring uniforms in public schools would improve student behavior and performance. They think that uniforms give students a more professional attitude toward school, moreover, they believe that uniforms help create a sense of community among students from diverse backgrounds. But parents and educators should consider the drawbacks to requiring uniforms in public schools.

Uniforms do create a sense of community, they do this, however, by stamping out individuality. Youth is a time to express originality, it is a time to develop a sense of self. One important way young people express their identities is through the clothes they wear. The self-patrolled dress code of high school students may be stricter than any school-imposed code, nevertheless, trying to control dress habits from above will only lead to resentment or to mindless conformity.

If children are going to act like adults, they need to be treated like adults, they need to be allowed to make their own choices. Telling young people what to wear to school merely prolongs their childhood. Requiring uniforms undermines the educational purpose of public schools, which is not just to teach facts and figures but to help young people grow into adults who are responsible for making their own choices.

hackerhandbooks.com/bedhandbook

C Grammatical sentences > Exercises: 20-4 to 20-9

Grammatical sentences > LearningCurve: Run-on sentences



Words between subject and verb

Make subjects and verbs agree.

In the present tense, verbs agree with their subjects in number (singular or plural) and in person (first, second, third): I sing, you sing, she sings, we sing, they sing. Even if your ear recognizes the standard subject-verb combinations in 21a, you will no doubt encounter tricky situations such as those described in 21b-21k.

21a Learn to recognize standard subject-verb combinations.

This section describes the basic guidelines for making presenttense verbs agree with their subjects. The present-tense ending -s (or -es) is used on a verb if its subject is third-person singular (he, she, it, and singular nouns); otherwise the verb takes no ending. Consider, for example, the present-tense forms of the verbs love and try, given at the beginning of the chart on page 296.

The verb be varies from this pattern; it has special forms in *both* the present and the past tense (see the end of the chart).

If you aren't sure of the standard forms, use the charts on pages 296 and 297 as you proofread your work. See also 27c on -s endings of regular and irregular verbs.

21b Make the verb agree with its subject, not with a word that comes between.

Word groups often come between the subject and the verb. Such word groups, usually modifying the subject, may contain a noun that at first appears to be the subject. By mentally stripping away such modifiers, you can isolate the noun that is in fact the subject.

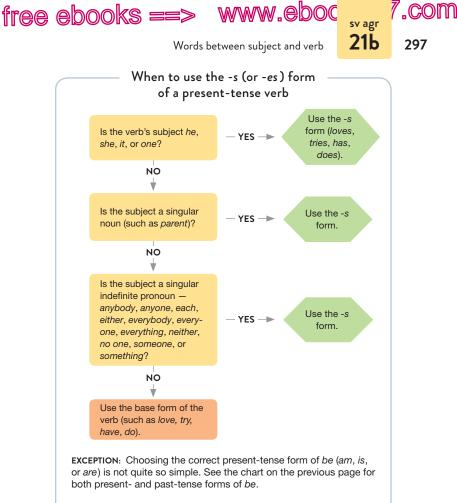
free e svage (S ==> www.ebook777.com

296



Subject-verb agreement

Subject-verb agreement at a glance				
Present-tense forms of <i>love</i> and <i>try</i> (typical verbs)				
FIRST PERSON SECOND PERSON THIRD PERSON	SINGULAR I you he/she/it*	love love loves	PLURAL we you they**	love love love
FIRST PERSON SECOND PERSON THIRD PERSON	SINGULAR I you he/she/it*	try try tries	PLURAL we you they**	try try try
Present-tense forms of have				
FIRST PERSON SECOND PERSON THIRD PERSON	SINGULAR you he/she/it*	have have has	PLURAL we you they**	have have have
Present-tense forms of do (including negative forms)				
FIRST PERSON SECOND PERSON THIRD PERSON	SINGULAR I you he/she/it*	do/don't do/don't does/doesn'	PLURA we you t they**	do/don't do/don't
Present-tense and past-tense forms of be				
FIRST PERSON SECOND PERSON THIRD PERSON *And singular nouns **And plural nouns (c			PLURAL we you they**	are/were are/were are/were



ESL TIP: Do not use the -s form of a verb if it follows a modal verb such as *can*, *must*, or *should* or another helping verb. (See 28c.)



The samples on the tray in the lab need testing.

▶ High levels of air pollution causes damage to the respiratory

tract.

The subject is *levels*, not *pollution*. Strip away the phrase *of air pollution* to hear the correct verb: *levels cause*.

has
 The slaughter of pandas for their pelts have caused the

panda population to decline drastically.

The subject is *slaughter*, not *pandas* or *pelts*.

NOTE: Phrases beginning with the prepositions as well as, in addition to, accompanied by, together with, and along with do not make a singular subject plural. The governor as well as his press secretary was on the plane. To emphasize that two people were on the plane, the writer could use and instead: The governor and his press secretary were on the plane.

21c Treat most subjects joined with and as plural.

A subject with two or more parts is said to be compound. If the parts are connected with *and*, the subject is nearly always plural.



The Supreme Court's willingness to hear the case and have its affirmation of the original decision has set a new precedent.



Subjects joined with or, nor, either/or, neither/nor

EXCEPTIONS: When the parts of the subject form a single unit or when they refer to the same person or thing, treat the subject as singular.

21d

299

Fish and chips was a last-minute addition to the menu.

Sue's friend and adviser was surprised by her decision.

When a compound subject is preceded by *each* or *every*, treat it as singular.

Each tree, shrub, and vine needs to be sprayed.

Every car, truck, and van is required to pass inspection.

This exception does not apply when a compound subject is followed by *each*: *Alan and Marcia each have different ideas*.

21d With subjects joined with or or nor (or with either . . . or or neither . . . nor), make the verb agree with the part of the subject nearer to the verb.

A driver's *license* or credit *card* is required.

A driver's *license* or two credit *cards are* required.

has

▶ If an infant or a child have a high fever, call a doctor.

 Neither the chief financial officer nor the marketing were managers was able to convince the client to reconsider.

The verb must be matched with the part of the subject closer to it: *child has* in the first sentence, *managers were* in the second.

NOTE: If one part of the subject is singular and the other is plural, put the plural one last to avoid awkwardness.



Subject-verb agreement

21e Treat most indefinite pronouns as singular.

Indefinite pronouns are pronouns that do not refer to specific persons or things. The following commonly used indefinite pronouns are singular.

anybody	each	everyone	nobody	somebody
anyone	either	everything	no one	someone
anything	everybody	neither	nothing	something

Many of these words appear to have plural meanings, and they are often treated as such in casual speech. In formal written English, however, they are nearly always treated as singular.

Everyone on the team supports the coach. has Each of the essays have been graded. was Nobody who participated in the clinical trials were given a

placebo.

tree e

300

^{sv agr} 21e

The subjects of these sentences are *Each* and *Nobody*. These indefinite pronouns are third-person singular, so the verbs must be *has* and *was*.

A few indefinite pronouns (*all, any, none, some*) may be singular or plural depending on the noun or pronoun they refer to.



SINGULAR *Some* of our *luggage was* lost.

None of his advice makes sense.

PLURAL

Some of the rocks are slippery.

None of the eggs were broken.



Collective nouns

(<u>COM</u>

301

21f

NOTE: When the meaning of *none* is emphatically "not one," *none* may be treated as singular: *None* [meaning "Not one"] *of the eggs was broken*. Using *not one* is sometimes clearer: *Not one of the eggs was broken*.

21f Treat collective nouns as singular unless the meaning is clearly plural.

Collective nouns such as *jury*, *committee*, *audience*, *crowd*, *troop*, *family*, and *couple* name a class or a group. In American English, collective nouns are nearly always treated as singular: They emphasize the group as a unit. Occasionally, when there is some reason to draw attention to the individual members of the group, a collective noun may be treated as plural. (See also 22b.)

SINGULAR The *class respects* the teacher.

PLURAL The *class are* debating among themselves.

To underscore the notion of individuality in the second sentence, many writers would add a clearly plural noun.

PLURAL

The class *members are* debating among themselves.

meets

▶ The board of trustees meet in Denver twice a year.

The board as a whole meets; there is no reason to draw attention to its individual members.

were

A young couple was arguing about politics while holding

hands.

The meaning is clearly plural. Only separate individuals can argue and hold hands.

www.ebook777.com

ffee e<mark>svagr</mark> (S = 302



Subject-verb agreement

NOTE: The phrase the number is treated as singular, a number as plural.

The number of school-age children is declining. SINGULAR

A number of children are attending the wedding. PLURAL

NOTE: In general, when fractions or units of measurement are used with a singular noun, treat them as singular; when they are used with a plural noun, treat them as plural.

SINGULAR	Three-fourths of the salad has been eaten.
SINGULAR	Twenty inches of wallboard was covered with mud.
PLURAL	One-fourth of the drivers were texting.
PLURAL	Two <i>pounds</i> of blueberries <i>were</i> used to make the pie.

21g Make the verb agree with its subject even when the subject follows the verb.

Verbs ordinarily follow subjects. When this normal order is reversed, it is easy to become confused. Sentences beginning with there is or there are (or there was or there were) are inverted; the subject follows the verb.

There are surprisingly few honeybees left in southern China.

were

There was a social worker and a journalist at the meeting.

The subject, worker and journalist, is plural, so the verb must be were.



21h

303

Subject, not subject complement

Occasionally you may decide to invert a sentence for variety or effect. When you do so, check to make sure that your subject and verb agree.

are

▶ Of particular concern is penicillin and tetracycline,

antibiotics used to make animals more resistant to

disease.

The subject, penicillin and tetracycline, is plural, so the verb must be are.

21h Make the verb agree with its subject, not with a subject complement.

One basic sentence pattern in English consists of a subject, a linking verb, and a subject complement: *fack is a lawyer*. Because the subject complement (lawyer) names or describes the subject (fack), it is sometimes mistaken for the subject. (See 47b on subject complements.)

These exercises are a way to test your ability to perform under pressure.

are • A tent and a sleeping bag is the required equipment.

Tent and bag is the subject, not equipment.

ic

▶ A major force in today's economy are children—as

consumers, decision makers, and trend spotters.

Force is the subject, not *children*. If the corrected version seems too awkward, make children the subject: Children are a major force in today's economy—as consumers, decision makers, and trend spotters.

free e (s ==> www.ebook777.com

Subject-verb agreement

PN

21i Who, which, and that take verbs that agree with their antecedents.

Like most pronouns, the relative pronouns *who*, *which*, and *that* have antecedents, nouns or pronouns to which they refer. Relative pronouns used as subjects of subordinate clauses take verbs that agree with their antecedents.

Take a *course that prepares* you for classroom management.

One of the

21i

304

Constructions such as *one of the students who* [or *one of the things that*] cause problems for writers. Do not assume that the antecedent must be *one*. Instead, consider the logic of the sentence.

Our ability to use language is one of the things that sets us

apart from animals.

The antecedent of *that* is *things*, not *one*. Several things set us apart from animals.

Only one of the

When the word *only* comes before *one*, you are safe in assuming that *one* is the antecedent of the relative pronoun.

Veronica was the only one of the first-year Spanish
 students who were fluent enough to apply for the exchange
 program.

The antecedent of *who* is *one*, not *students*. Only one student was fluent enough.





Titles, company names, etc.

21j Words such as athletics, economics, mathematics, physics, politics, statistics, measles, and news are usually singular, despite their plural form.

ic Politics are among my mother's favorite pastimes.

EXCEPTIONS: Occasionally some of these words, especially *math*ematics, economics, politics, and statistics, have plural meanings: Office politics often sway decisions about hiring and promotion. The economics of the building plan are prohibitive.

21k Titles of works, company names, words mentioned as words, and gerund phrases are singular.

describes

Lost Cities describe the discoveries of fifty ancient

civilizations.

specializes

Delmonico Brothers specialize in organic produce and additive-free meats.

is

Controlled substances are a euphemism for illegal drugs.

A gerund phrase consists of an *-ing* verb form followed by any objects, complements, or modifiers (see 48b). Treat gerund phrases as singular.

makes Encountering long hold times make customers impatient

with telephone tech support.





www.ebook777.com

Subject-verb agreement

EXERCISE 21–1 Edit the following sentences to eliminate problems with subject-verb agreement. If a sentence is correct, write "correct" after it. Answers appear in the back of the book. *More practice:* \bigcirc \checkmark

were

Jack's first days in the infantry was grueling.

- a. One of the main reasons for elephant poaching are the profits received from selling the ivory tusks.
- b. Not until my interview with Dr. Hwang were other possibilities opened to me.
- c. A number of students in the seminar was aware of the importance of joining the discussion.
- d. Batik cloth from Bali, blue and white ceramics from Delft, and a bocce ball from Turin has made Angelie's room the talk of the dorm.
- e. The board of directors, ignoring the wishes of the neighborhood, has voted to allow further development.

EXERCISE 21-2 For each sentence in the following passage, underline the subject (or compound subject) and then select the verb that agrees with it. (If you have trouble identifying the subject, consult 47a.) *More practice:* \bigcirc

Loggerhead sea turtles (migrate / migrates) thousands of miles before returning to their nesting location every two to three years. The nesting season for loggerhead turtles (span / spans) the hottest months of the summer. Although the habitat of Atlantic loggerheads (range / ranges) from Newfoundland to Argentina, nesting for these turtles (take / takes) place primarily along the southeastern coast of the United States. Female turtles that have reached sexual maturity (crawl / crawls) ashore at night to lay their eggs. The cavity that serves as a nest for the eggs (is / are) dug out with the female's strong flippers. Deposited into each nest (is / are) anywhere from fifty to two hundred spherical eggs, also known as a *clutch*. After a two-month incubation period, all eggs in the clutch (begin / begins) to hatch, and within a few days the young turtles attempt to make their way

hackerhandbooks.com/bedhandbook

C Grammatical sentences > Exercises: 21−3 to 21−6 Grammatical sentences > LearningCurve: Subject-verb agreement



,COM

307

pn agr 22

Pronoun-antecedent agreement

into the ocean. A major cause of the loggerhead's decreasing numbers (is / are) natural predators such as raccoons, birds, and crabs. Beach erosion and coastal development also (threaten / threatens) the turtles' survival. For example, a crowd of curious humans or lights from beachfront residences (is / are) enough to make the female abandon her nesting plans and return to the ocean. Since only one in one thousand loggerheads survives to adulthood, special care should be taken to protect this threatened species.

22 Make pronouns and antecedents agree.

A pronoun is a word that substitutes for a noun. (See 46b.) Many pronouns have antecedents, nouns or pronouns to which they refer. A pronoun and its antecedent agree when they are both singular or both plural.

SINGULAR

Dr. Ava Berto finished her rounds.

The hospital *interns* finished *their* rounds. PLURAL

Multilingual

The pronouns he, his, she, her, it, and its must agree in gender (masculine, feminine, or neuter) with their antecedents, not with the words they modify.

Steve visited his [not her] sister in Seattle.



22a Do not use plural pronouns to refer to singular antecedents.

Writers are frequently tempted to use plural pronouns to refer to two kinds of singular antecedents: indefinite pronouns and generic nouns.

Indefinite pronouns

Indefinite pronouns refer to nonspecific persons or things. Even though some of the following indefinite pronouns may seem to have plural meanings, treat them as singular in formal English.



Everyone performs at his or her [not their] own fitness level.

When a plural pronoun refers mistakenly to a singular indefinite pronoun, you can usually choose one of three options for revision:

- 1. Replace the plural pronoun with he or she (or his or her).
- 2. Make the antecedent plural.
- 3. Rewrite the sentence so that no problem of agreement exists.
- When someone travels outside the United States for the he or she needs

first time, they need to apply for a passport.

people travel

► When someone travels outside the United States for the ∧

first time, they need to apply for a passport.





Singular with singular, plural with plural

Anyone who

 When someone travels outside the United States for the needs first time/they need to apply for a passport.

Because the *he or she* construction is wordy, often the second or third revision strategy is more effective. Using *he* (or *his*) to refer to persons of either sex, while less wordy, is considered sexist, as is using *she* (or *her*) for all persons. Some writers alternate male and female pronouns throughout a text, but the result is often awkward. See 17f and the chart on page 311 for strategies that avoid sexist usage.

NOTE: If you change a pronoun from singular to plural (or vice versa), check to be sure that the verb agrees with the new pronoun (see 21e).

Generic nouns

A generic noun represents a typical member of a group, such as a typical student, or any member of a group, such as any lawyer. Although generic nouns may seem to have plural meanings, they are singular.

Every *runner* must train rigorously if *he or she wants* [not *they want*] to excel.

When a plural pronoun refers mistakenly to a generic noun, you will usually have the same three revision options as mentioned on page 308 for indefinite pronouns.

he or she wants

A medical student must study hard if they want to succeed.

Medical students

- A medical student must study hard if they want to succeed.
- A medical student must study hard if they want to succeed.



Pronoun-antecedent agreement

22b Treat collective nouns as singular unless the meaning is clearly plural.

Collective nouns such as *jury*, *committee*, *audience*, *crowd*, *class*, *troop*, *family*, *team*, and *couple* name a group. Ordinarily the group functions as a unit, so the noun should be treated as singular; if the members of the group function as individuals, however, the noun should be treated as plural. (See also 21f.)

AS A UNIT	The <i>committee</i> granted <i>its</i> permission to build.
AS INDIVIDUALS	The <i>committee</i> put <i>their</i> signatures on the document.

When treating a collective noun as plural, many writers prefer to add a clearly plural antecedent such as *members* to the sentence: *The members of the committee put their signatures on the document.*

Defense attorney Clarence Darrow surprisingly urged the

jury to find his client, John Scopes, guilty so that he could

appeal the case to a higher court. The jury complied,

22b

310

returning their verdict in only nine minutes.

There is no reason to draw attention to the individual members of the jury, so *jury* should be treated as singular.

22c Treat most compound antecedents joined with *and* as plural.

In 1987, *Reagan and Gorbachev* held a summit where *they* signed the Intermediate-Range Nuclear Forces Treaty.



22c Antecedents joined with and

7.com 311

Choosing a revision strategy that avoids sexist language

Because many readers object to sexist language, avoid using he, him, and his (or she, her, and hers) to refer to both men and women. Also try to avoid the wordy expressions he or she and his or her. More graceful alternatives are usually possible.

Use an occasional he or she (or his or her).

his or her

In our office, everyone works at their own pace.

Make the antecedent plural.

Employees

An employee on extended disability leave may continue their

life insurance.

Recast the sentence.

The amount of vacation time a federal worker may

accrue depends on their length of service.

has If a child is born to parents who are both tall/they

have a high chance of being tall.

to being

A year later someone finally admitted that they were

involved in the kidnapping.

In his autobiography, Benjamin Franklin suggests that anyone by living can achieve success as long as they live a virtuous life and working work hard. ۸



22d With compound antecedents joined with or or nor (or with either . . . or or neither . . . nor), make the pronoun agree with the nearer antecedent.

Either Bruce or Tom should receive first prize for his poem.

Neither the *mouse* nor the *rats* could find *their* way through the maze.

NOTE: If one of the antecedents is singular and the other plural, as in the second example, put the plural one last to avoid awkwardness.

EXCEPTION: If one antecedent is male and the other female, do not follow the traditional rule. The sentence *Either Bruce or Elizabeth should receive first prize for her short story* makes no sense. The best solution is to recast the sentence: *The prize for best short story should go to either Bruce or Elizabeth.*

EXERCISE 22–1 Edit the following sentences to eliminate problems with pronoun-antecedent agreement. Most of the sentences can be revised in more than one way, so experiment before choosing a solution. If a sentence is correct, write "correct" after it. Possible revisions appear in the back of the book. *More practice:* C

Recruiters The recruiter may tell the truth, but there is much that they A choose not to tell.

- a. Every presidential candidate must appeal to a wide variety of ethnic and social groups if they want to win the election.
- b. David lent his motorcycle to someone who allowed their friend to use it.

hackerhandbooks.com/bedhandbook

C Grammatical sentences > Exercises: 22-3 to 22-6

Grammatical sentences > LearningCurve: Pronoun agreement and reference

free ebooks ==> www.eboo

Pronoun reference

7.com

313

23

- The aerobics teacher motioned for everyone to move their arms C. in wide, slow circles.
- d. The parade committee was unanimous in its decision to allow all groups and organizations to join the festivities.
- The applicant should be bilingual if they want to qualify for this e. position.

EXERCISE 22-2 Edit the following paragraph to eliminate problems with pronoun-antecedent agreement or sexist language. More practice: C

A common practice in businesses is to put each employee in their own cubicle. A typical cubicle resembles an office, but their walls don't reach the ceiling. Many office managers feel that a cubicle floor plan has its advantages. Cubicles make a large area feel spacious. In addition, they can be moved around so that each new employee can be accommodated in his own work area. Of course, the cubicle model also has problems. Typically, an employee is not as happy with a cubicle as they would be with a traditional office. Also, productivity can suffer. Neither a manager nor a frontline worker can ordinarily do their best work in a cubicle because of noise and lack of privacy. Each worker can hear his neighbors tapping on computer keyboards, making telephone calls, and muttering under their breath.

73 Make pronoun references clear.

Pronouns substitute for nouns; they are a kind of shorthand. In a sentence like After Andrew intercepted the ball, he kicked it as hard as he could, the pronouns he and it substitute for the nouns Andrew and *ball*. The word a pronoun refers to is called its *antecedent*.

www.ebook777.com

314

tree e

Pronoun reference

23a Avoid ambiguous or remote pronoun reference.

Ambiguous pronoun reference occurs when a pronoun could refer to two possible antecedents.

The pitcher broke when Gloria set it When Gloria set the pitcher on the glass-topped table, it

broke.

ref 23a

'You have Tom told James, that he had won the lottery."

What broke-the pitcher or the table? Who won the lottery-Tom or James? The revisions eliminate the ambiguity.

Remote pronoun reference occurs when a pronoun is too far away from its antecedent for easy reading.

After the court ordered my ex-husband to pay child support,

he refused. Eight months later, the judge ordered him to make

payments directly to the court, which would in turn pay me.

my ex-husband After six months, payments stopped. Again he was

summoned to appear in court.

The pronoun he was too distant from its antecedent, ex-husband, which appeared several sentences earlier.

23b Generally, avoid broad reference of this, that, which, and it.

For clarity, the pronouns this, that, which, and it should ordinarily refer to specific antecedents rather than to whole ideas or sentences. When a pronoun's reference is needlessly broad,



Implied antecedents

7.com

315

23c

either replace the pronoun with a noun or supply an antecedent to which the pronoun clearly refers.

By advertising on television, pharmaceutical companies

gain exposure for their prescription drugs. Patients the ads respond to this by requesting drugs they might not need.

The writer substituted the noun *ads* for the pronoun *this*, which referred broadly to the idea expressed in the preceding sentence.

Romeo and Juliet were both too young to have acquired a fact much wisdom, and that accounts for their rash actions.

The writer added an antecedent (*fact*) that the pronoun *that* clearly refers to.

23c Do not use a pronoun to refer to an implied antecedent.

A pronoun should refer to a specific antecedent, not to a word that is implied but not present in the sentence.

After braiding Ann's hair, Sue decorated them with

ribbons.

The pronoun *them* referred to Ann's braids (implied by the term *braiding*), but the word *braids* did not appear in the sentence.

Modifiers, such as possessives, cannot serve as antecedents. A modifier may strongly imply the noun that a pronoun might logically refer to, but it is not itself that noun.

www.ebook777.com

Pronoun reference

Jamaica Kincaid

▶ In Jamaica Kincaid's "Girl," she describes the advice a

mother gives her daughter, including the mysterious

warning not to be "the kind of woman who the baker won't

let near the bread" (454).

tree e

316

_{ref} 23d

Using the possessive form of an author's name to introduce a source leads to a problem later in this sentence: The pronoun *she* cannot refer logically to a possessive modifier (*Jamaica Kincaid's*). The revision substitutes the noun *Jamaica Kincaid* for the pronoun *she*, thereby eliminating the problem. (For more on writing with sources in MLA style, see 55.)

23d Avoid the indefinite use of they, it, and you.

Do not use the pronoun *they* to refer indefinitely to persons who have not been specifically mentioned. *They* should always refer to a specific antecedent.

```
    the school board
    In June, they voted to charge a fee for students to
```

participate in sports and music programs.

The word *it* should not be used indefinitely in constructions such as *It is said on television*... or *In the article, it says that*....

The

In the encyclopedia it states that male moths can smell

female moths from several miles away.

The pronoun *you* is appropriate only when the writer is addressing the reader directly: *Once you have kneaded the dough*, *let it rise in a warm place*. Except in informal contexts, however, *you* should not be used to mean "anyone in general." Use a noun instead.



who for persons, which or that for things

a quest

23e

7.com

317

▶ Ms. Pickersgill's Guide to Etiquette stipulates that you should not arrive at a party too early or leave too late.

23e To refer to persons, use who, whom, or whose, not which or that.

In most contexts, use who, whom, or whose to refer to persons, and use which or that to refer to animals or things. Which is reserved only for animals or things, so it is impolite to use it to refer to persons.

whom > All thirty-two women in the study, half of which were unemployed for more than six months, reported higher self-esteem after job training.

Although *that* is sometimes used to refer to persons, many readers will find such references dehumanizing. It is more polite to use a form of *who*—a word reserved for people.

During the two-day festival El Día de los Muertos (Day of the Dead), Mexican families celebrate loved ones that have ٨ died.

NOTE: Occasionally whose may be used to refer to animals and things to avoid the awkward of which construction.

whose A local school, the name of which will be in tomorrow's

paper, has received the Governor's Gold Medal for

outstanding community service.







Pronoun reference

EXERCISE 23-1 Edit the following sentences to correct errors in pronoun reference. In some cases, you will need to decide on an antecedent that the pronoun might logically refer to. Possible revisions appear in the back of the book. *More practice*: \bigcirc

Although Apple makes the most widely recognized MP3

player, other companies have gained a share of the market. The competition This has kept prices from skyrocketing. A

- a. They say that engineering students should have hands-on experience with dismantling and reassembling machines.
- b. She had decorated her living room with posters from chamber music festivals. This led her date to believe that she was interested in classical music. Actually she preferred rock.
- c. In my high school, you didn't need to get all A's to be considered a success; you just needed to work to your ability.
- d. Marianne told Jenny that she was worried about her mother's illness.
- e. Though Lewis cried for several minutes after scraping his knee, eventually it subsided.

EXERCISE 23–2 Edit the following passage to correct errors in pronoun reference. In some cases, you will need to decide on an antecedent that the pronoun might logically refer to. *More practice:*

Since its launch in the 1980s, the Internet has grown to be one of the largest communications forums in the world. The Internet was created by a team of academics who were building on a platform that government scientists had started developing in the 1950s. They initially viewed it as a noncommercial enterprise that would serve only the needs of the academic and technical communities. But with the introduction of user-friendly browser technology in the 1990s, it expanded tremendously. By the late 1990s, many businesses were connecting to the Internet with high-speed broadband and fiber-optic connections, which is

hackerhandbooks.com/bedhandbook

- C Grammatical sentences > Exercises: 23-3 to 23-6
- Grammatical sentences > LearningCurve: Pronoun agreement and reference



.COM

319

24

I vs. me, he vs. him, they vs. them, etc.

also true of home users today. Accessing information, shopping, gaming, and communicating are easier than ever before. This, however, can lead to some possible drawbacks. You forfeit privacy when you search, shop, game, and communicate. They say that avoiding disclosure of personal information and routinely adjusting your privacy settings on social media sites are the best ways to protect yourself on the Internet.

Distinguish between pronouns 74 such as I and me.

The personal pronouns in the following chart change what is known as *case form* according to their grammatical function in a sentence. Pronouns functioning as subjects or subject complements appear in the subjective case; those functioning as objects appear in the *objective* case; and those showing ownership appear in the *possessive* case.

	SUBJECTIVE	OBJECTIVE	POSSESSIVE
	CASE	CASE	CASE
SINGULAR	I	me	my
	you	you	your
	he/she/it	him/her/it	his/her/its
PLURAL	we	us	our
	you	you	your
	they	them	their

Pronouns in the subjective and objective cases are frequently confused. Most of the rules in this section specify when to use one or the other of these cases (I or me, he or him, and so on). Section 24g explains a special use of pronouns and nouns in the possessive case.

www.ebook777.com

Case of personal pronouns

(s =

case 24a

tree e

320

24a Use the subjective case (1, you, he, she, it, we, they) for subjects and subject complements.

When personal pronouns are used as subjects, ordinarily your ear will tell you the correct pronoun. Problems sometimes arise, however, with compound word groups containing a pronoun, so it is not always safe to trust your ear.

Joel ran away because his stepfather and him had quarreled.

His stepfather and he is the subject of the verb *had quarreled*. If we strip away the words *his stepfather and*, the correct pronoun becomes clear: *he had quarreled* (not *him had quarreled*).

When a pronoun is used as a subject complement (a word following a linking verb), your ear may mislead you, since the incorrect form is frequently heard in casual speech. (See "subject complement," 47b.)

 During the Lindbergh trial, Bruno Hauptmann repeatedly he.
 denied that the kidnapper was him.

If kidnapper was he seems too stilted, rewrite the sentence: During the Lindbergh trial, Bruno Hauptmann repeatedly denied that he was the kidnapper.

24b Use the objective case (*me*, you, him, her, it, us, them) for all objects.

When a personal pronoun is used as a direct object, an indirect object, or the object of a preposition, ordinarily your ear will lead you to the correct pronoun. When an object is compound, however, you may occasionally become confused.

 Janice was indignant when she realized that the salesclerk her.
 was insulting her mother and she.



Appositives 24c

,com

321

Her mother and her is the direct object of the verb was insulting. Strip away the words her mother and to hear the correct pronoun: was insulting her (not was insulting she).

The most traumatic experience for her father and I occurred

long after her operation.

Her father and me is the object of the preposition *for*. Strip away the words *her father and* to test for the correct pronoun: *for me* (not *for I*).

When in doubt about the correct pronoun, some writers try to avoid making the choice by using a reflexive pronoun such as *myself*. Using a reflexive pronoun in such situations is nonstandard.

```
    Nidra gave my cousin and myself some good tips on
    A
```

traveling in New Delhi.

My cousin and me is the indirect object of the verb *gave*. For correct uses of *myself*, see the glossary of usage at the back of the book.

24c Put an appositive and the word to which it refers in the same case.

Appositives are noun phrases that rename nouns or pronouns. A pronoun used as an appositive has the same function (usually subject or object) as the word(s) it renames.

The managers, Dr. Bell and me, could not agree on a plan.

The appositive *Dr. Bell and I* renames the subject, *managers*. Test: *I could not agree* (not *me could not agree*).

The reporter found only two witnesses, the bicyclist and I.

The appositive *the bicyclist and me* renames the direct object, *witnesses.* Test: *found me* (not *found I*).

www.ebook777.com

Case of personal pronouns

S:

24d

24d Following than or as, choose the pronoun that expresses your meaning.

When a comparison begins with *than* or *as*, your choice of a pronoun will depend on your intended meaning. To test for the correct pronoun, mentally complete the sentence: *My roommate likes football more than I* [*do*].

 In our report on nationalized health care in the United We.
 States, we argued that Canadians are better off than us.

We is the subject of the verb *are*, which is understood: *Canadians*

We is the subject of the verb *are*, which is understood: *Canadians are better off than we* [*are*]. If the correct English seems too formal, you can always add the verb.

We respected no other candidate as much as she.

This sentence means that we respected no other candidate as much as we respected her. Her is the direct object of the understood verb respected.

24e For we or us before a noun, choose the pronoun that would be appropriate if the noun were omitted.

We

free e case

322

- Us tenants would rather fight than move. \wedge
- Management is shortchanging we tenants.

No one would say Us would rather fight than move or Management is shortchanging we.

24f Use the objective case for subjects and objects of infinitives.

An infinitive is the word *to* followed by the base form of a verb. (See 48b.) Subjects of infinitives are an exception to the rule that



7.com

323

24ø

Pronoun modifying a gerund

subjects must be in the subjective case. Whenever an infinitive has a subject, it must be in the objective case. Objects of infinitives also are in the objective case.

her me Sue asked John and I to drive the mayor and she to the

airport.

John and me is the subject of the infinitive to drive; mayor and her is the direct object of the infinitive.

24g Use the possessive case to modify a gerund.

A pronoun that modifies a gerund or a gerund phrase should be in the possessive case (my, our, your, his, her, its, their). A gerund is a verb form ending in -ing that functions as a noun. Gerunds frequently appear in phrases; when they do, the whole gerund phrase functions as a noun. (See 48b.)

your ▶ The chances of you being hit by lightning are about two

million to one.

Your modifies the gerund phrase being hit by lightning.

Nouns as well as pronouns may modify gerunds. To form the possessive case of a noun, use an apostrophe and an -s (victim's) or just an apostrophe (victims'). (See 36a.)

aristocracy's The old order in France paid a high price for the aristocracy exploiting the lower classes.

The possessive noun aristocracy's modifies the gerund phrase exploiting the lower classes.



Gerund phrases should not be confused with participial phrases, which function as adjectives, not as nouns: *We saw him driving a yellow convertible*. Here *driving a yellow convertible* is a participial phrase modifying the pronoun *him*. (See 48b.)

The choice between the objective case and the possessive case depends on the meaning you intend; sometimes the distinction is subtle.

We watched *them* dancing. We watched *their* dancing.

In the first sentence, the emphasis is on the people; we watched *them*, and they happened to be dancing. In the second sentence, the emphasis is on the dancing; we watched the *dancing*—a noun form modified by the possessive *their*.

NOTE: Do not use the possessive if it creates an awkward effect. Try to reword the sentence instead.

AWKWARD	The president agreed to the applications' being reviewed by a faculty committee.
REVISED	The president agreed that the applications could be reviewed by a faculty committee.
REVISED	The president agreed that a faculty committee could review the applications.

EXERCISE 24–1 Edit the following sentences (p. 325) to eliminate errors in pronoun case. If a sentence is correct, write "correct" after it. Answers appear in the back of the book. *More practice:*

Grandfather cuts down trees for neighbors much younger he. than him.

hackerhandbooks.com/bedhandbook

Grammatical sentences > Exercises: 24–3 to 24–5, 24/25–6 and 24/25–7 (pronoun case review)

free ebooks ==> www.eboo

Pronoun modifying a gerund

7.com

325

24ø

- a. Rick applied for the job even though he heard that other candidates were more experienced than he.
- b. The volleyball team could not believe that the coach was she.
- c. She appreciated him telling the truth in such a difficult situation.
- d. The director has asked you and I to draft a proposal for a new recycling plan.
- e. Five close friends and myself rented a station wagon, packed it with food, and drove two hundred miles to Mardi Gras.

EXERCISE 24–2 In the following paragraph, choose the correct pronoun in each set of parentheses. *More practice:*

We may blame television for the number of products based on characters in children's TV shows - from Big Bird to SpongeBob - but in fact merchandising that capitalizes on a character's popularity started long before television. Raggedy Ann began as a child's rag doll, and a few years later books about (she / her) and her brother, Raggedy Andy, were published. A cartoonist named Johnny Gruelle painted a cloth face on a family doll and applied for a patent in 1915. Later Gruelle began writing and illustrating stories about Raggedv Ann. and in 1918 (he/him) and a publisher teamed up to publish the books and sell the dolls. He was not the only one to try to sell products linked to children's stories. Beatrix Potter published the first of many Peter Rabbit picture books in 1902, and no one was better than (she / her) at making a living from spin-offs. After Peter Rabbit and Benjamin Bunny became popular, Potter began putting pictures of (they/them) and their little animal friends on merchandise. Potter had fans all over the world, and she understood (them / their) wanting to see Peter Rabbit not only in books but also on teapots and plates and lamps and other furnishings for the nursery. Potter and Gruelle, like countless others before and since, knew that entertaining children could be a profitable business.



25

ree e

326



Case of who and whom

25 Distinguish between who and whom.

The choice between *who* and *whom* (or *whoever* and *whomever*) occurs primarily in subordinate clauses and in questions. *Who* and *whoever*, subjective-case pronouns, are used for subjects and subject complements. *Whom* and *whomever*, objective-case pronouns, are used for objects. (See 25a and 25b.)

An exception to this general rule occurs when the pronoun functions as the subject of an infinitive (see 25c). See also 24f.

Consult the chart on page 329 for a summary of the trouble spots with *who* and *whom*.

25a Use who and whom correctly in subordinate clauses.

When who and whom (or whoever and whomever) introduce subordinate clauses, their case is determined by their function within the clause they introduce.

In the following two examples, the pronouns *who* and *who*-*ever* function as the subjects of the clauses they introduce.

who

► First prize goes to the runner whom earns the most points.

The subordinate clause is *who earns the most points*. The verb of the clause is *earns*, and its subject is *who*.

Maya Angelou's I Know Why the Caged Bird Sings should be whoever

read by whomever is interested in the effects of racial \bigwedge

prejudice on children.



In subordinate clauses

,COM

327

25a

The writer selected the pronoun *whomever*, thinking that it was the object of the preposition *by*. However, the object of the preposition is the entire subordinate clause *whoever is interested in the effects of racial prejudice on children*. The verb of the clause is *is*, and the subject of the verb is *whoever*.

When functioning as an object in a subordinate clause, *whom* (or *whomever*) also appears out of order, before the subject and verb. To choose the correct pronoun, you can mentally restructure the clause.

whom

► You will work with our senior traders, who you will meet

later.

The subordinate clause is *whom you will meet later*. The subject of the clause is *you*, and the verb is *will meet. Whom* is the direct object of the verb. The correct choice becomes clear if you mentally restructure the clause: *you will meet whom*.

When functioning as the object of a preposition in a subordinate clause, *whom* is often separated from its preposition.

whom

► The tutor who I was assigned to was very supportive.

Whom is the object of the preposition to. In this sentence, the writer might choose to drop whom: The tutor I was assigned to was very supportive.

NOTE: Inserted expressions such as *they know*, *I think*, and *she says* should be ignored in determining whether to use *who* or *whom*.

The speech pathologist reported a particularly difficult who session with a stroke patient whom she knew was suffering

from aphasia.

Who is the subject of was suffering, not the object of knew.

www.ebook777.com



25b c

Case of who and whom

(S ==>

25b Use who and whom correctly in questions.

When *who* and *whom* (or *whoever* and *whomever*) are used to open questions, their case is determined by their function within the question.

Who

Whom was responsible for creating that computer virus? ^

Who is the subject of the verb was.

When *whom* functions as the object of a verb or the object of a preposition in a question, it appears out of normal order. To choose the correct pronoun, mentally restructure the question.

Whom

Who did the Democratic Party nominate in 1952? A

Whom is the direct object of the verb *did nominate*. This becomes clear if you restructure the question: *The Democratic Party did nominate whom in 1952?*

25c Use whom for subjects or objects of infinitives.

An infinitive is the word *to* followed by the base form of a verb. (See 48b.) Subjects of infinitives are an exception to the rule that subjects must be in the subjective case. The subject of an infinitive must be in the objective case. Objects of infinitives also are in the objective case.

whom

▶ When it comes to money, I know who to believe.

The infinitive phrase *whom to believe* is the direct object of the verb *know*, and *whom* is the subject of the infinitive *to believe*.

NOTE: In spoken English, *who* is often used when the correct *whom* sounds too stuffy. Although some readers will accept constructions like *Who* [not *Whom*] *did Senator Boxer replace?* in informal written English, it is safer to use *whom* in formal English.



As subjects or objects of infinitives



Checking for problems with who and whom

In subordinate clauses (25a)

Isolate the subordinate clause. Then read its subject, verb, and any objects, restructuring the clause if necessary. Some writers find it helpful to substitute he for who and him for whom.

Samuels hoped to become the business partner of (whoever/ whomever) found the treasure.

TEST: ... whoever found the treasure. [... he found the treasure.1

Ada always seemed to be bestowing a favor on (whoever/ whomever) she worked for.

TEST: ... she worked for *whomever*. [... she worked for *him*.]

In questions (25b)

Read the subject, verb, and any objects, rearranging the sentence structure if necessary.

(Who/Whom) conferred with Roosevelt and Stalin at Yalta in 1945?

TEST: Who conferred?

(Who/Whom) did the committee nominate?

TEST: The committee did nominate whom?

EXERCISE 25-1 Edit the following sentences to eliminate errors in the use of who and whom (or whoever and whomever). If a sentence is correct, write "correct" after it. Answers appear in the back of the book. More practice: 仺

whom

What is the address of the artist who Antonio hired?

Arriving late for rehearsal, we had no idea who was supposed to a. dance with whom.

hackerhandbooks.com/bedhandbook

C Grammatical sentences > Exercises: 25-2 and 25-3. 24/25-6 and 24/25-7 (pronoun case review)





Adjectives and adverbs

- The environmental policy conference featured scholars who I had b. never heard of.
- Whom did you support in last month's election for student c. government president?
- d. Daniel always gives a holiday donation to whomever needs it.
- So many singers came to the audition that Natalia had trouble e. deciding who to select for the choir.

26 Choose adjectives and adverbs with care.

Adjectives modify nouns or pronouns. They usually come before the word they modify; occasionally they function as complements following the word they modify. Adverbs modify verbs, adjectives, or other adverbs. (See 46d and 46e.)

Many adverbs are formed by adding -ly to adjectives (nor*mal, normally; smooth, smoothly*). But don't assume that all words ending in -lv are adverbs or that all adverbs end in -lv. Some adjectives end in -ly (lovely, friendly), and some adverbs don't (always, here, there). When in doubt, consult a dictionary.

Multilingual

Placement of adjectives and adverbs can be a tricky matter for multilingual writers. See 30f and 30h.

26a Use adjectives to modify nouns.

Adjectives ordinarily precede the nouns they modify. But they can also function as subject complements or object complements, following the nouns they modify.



.com

331

adj, adv 26a

Adjectives to modify nouns

Multilingual

In English, adjectives are not pluralized to agree with the words they modify: The red [not reds] roses were a surprise.

Subject complements

A subject complement follows a linking verb and completes the meaning of the subject. (See 47b.) When an adjective functions as a subject complement, it describes the subject.



Problems can arise with verbs such as smell, taste, look, and *feel*, which sometimes, but not always, function as linking verbs. If the word following one of these verbs describes the subject, use an adjective; if the word following the verb modifies the verb, use an adverb.

ADJECTIVE The detective looked *cautious*.

ADVERB The detective looked *cautiously* for fingerprints.

The adjective cautious describes the detective; the adverb cautiously modifies the verb looked.

Linking verbs suggest states of being, not actions. Notice, for example, the different meanings of *looked* in the preceding examples. To look cautious suggests the state of being cautious; to look cautiously is to perform an action in a cautious way.

sweet ▶ The lilacs in our backyard smell especially sweetly this

vear.

The verb smell suggests a state of being, not an action. Therefore, it should be followed by an adjective, not an adverb.



Adjectives and adverbs

pood

▶ The drawings looked well after the architect made changes.

The verb *looked* is a linking verb suggesting a state of being, not an action. The adjective *good* is appropriate following the linking verb to describe *drawings*. (See also 26c.)

Object complements

free e _{adj, adv} (S

332

26b

An object complement follows a direct object and completes its meaning. (See 47b.) When an adjective functions as an object complement, it describes the direct object.

Sorrow makes us wise.

Object complements occur with verbs such as *call, consider, create, find, keep,* and *make.* When a modifier follows the direct object of one of these verbs, use an adjective to describe the direct object; use an adverb to modify the verb.

ADJECTIVE	The referee called the plays <i>perfect</i> .
ADVERB	The referee called the plays <i>perfectly</i> .

The first sentence means that the referee considered the plays to be perfect; the second means that the referee did an excellent job of calling the plays.

26b Use adverbs to modify verbs, adjectives, and other adverbs.

When adverbs modify verbs (or verbals), they nearly always answer the question When? Where? How? Why? Under what conditions? How often? or To what degree? When adverbs modify adjectives or other adverbs, they usually qualify or intensify the meaning of the word they modify. (See 46e.)

Adjectives are often used incorrectly in place of adverbs in casual or nonstandard speech.



good and well, bad and badly

þerfectly

.com

333

adj, adv 26c

- ▶ The travel arrangement worked out perfect for everyone.
- smoothlu ▶ The manager must see that the office runs smooth and efficiently. efficient.

The adverb *perfectly* modifies the verb *worked out*; the adverbs smoothly and efficiently modify the verb runs.

really The chance of recovering lost property looks real slim.

Only adverbs can modify adjectives or other adverbs. Really intensifies the meaning of the adjective slim.

26c Distinguish between good and well, bad and badly.

Good is an adjective (good performance). Well is an adverb when it modifies a verb (speak well). The use of the adjective good in place of the adverb well to modify a verb is nonstandard and especially common in casual speech.

well

We were glad that Sanya had done good on the CPA exam.

The adverb well modifies the verb had done.

Confusion can arise because *well* is an adjective when it modifies a noun or pronoun and means "healthy" or "satisfactory" (The babies were well and warm).

well.

Adrienne did not feel good, but she performed anyway.

As an adjective following the linking verb did feel, well describes Adrienne's health.



Bad is always an adjective and should be used to describe a noun; *badly* is always an adverb and should be used to modify a verb. The adverb *badly* is often used inappropriately to describe a noun, especially following a linking verb.

The sisters felt badly when they realized they had left their
 A

brother out of the planning.

The adjective *bad* is used after the linking verb *felt* to describe the noun *sisters*.

26d Use comparatives and superlatives with care.

Most adjectives and adverbs have three forms: the positive, the comparative, and the superlative.

POSITIVE	COMPARATIVE	SUPERLATIVE
soft	softer	softest
fast	faster	fastest
friendly	friendlier	friendliest
carefully	more carefully	most carefully
bad	worse	worst
good	better	best

Comparative versus superlative

Use the comparative to compare two things, the superlative to compare three or more.

- Which of these two low-carb drinks is best?
 A
- Though Shaw and Jackson are impressive, Zhao is the most more qualified of the three candidates running for state A senator.



Comparatives and superlatives

Forming comparatives and superlatives

To form comparatives and superlatives of most one- and twosyllable adjectives, use the endings -er and -est: smooth, smoother, smoothest; easy, easier, easiest. With longer adjectives, use more and most (or less and least for downward comparisons): exciting, more exciting, most exciting; helpful, less helpful, least helpful.

Some one-syllable adverbs take the endings *-er* and *-est (fast, faster*, *fastest*), but longer adverbs and all of those ending in *-ly* form the comparative and superlative with *more* and *most* (or *less* and *least*).

The comparative and superlative forms of some adjectives and adverbs are irregular: good, better, best; well, better, best; bad, worse, worst; badly, worse, worst.

most talented

- The Kirov is the talentedest ballet company we have seen.
- According to our projections, sales at local businesses will worse be worser than those at the chain stores this winter.

Double comparatives or superlatives

Do not use double comparatives or superlatives. When you have added -er or -est to an adjective or adverb, do not also use more or most (or less or least).

- Of all her family, Julia is the most happiest about the move.
- likely All the polls indicated that Gore was more likelier to win than Bush.

Absolute concepts

Avoid expressions such as more straight, less perfect, very round, and most unique. Either something is unique or it isn't. It is illogical to suggest that absolute concepts come in degrees.

free e adj, adv (S ==> www.ebook777.com

unusual

Adjectives and adverbs

That is the most unique wedding gown I have ever seen.

valuable
 The painting is priceless because it is signed.

26e Avoid double negatives.

26e

336

Standard English allows two negatives only if a positive meaning is intended: *The orchestra was not unhappy with its performance* (meaning that the orchestra was happy). Using a double negative to emphasize a negative meaning is nonstandard.

Negative modifiers such as *never*, *no*, and *not* should not be paired with other negative modifiers or with negative words such as *neither*, *none*, *no one*, *nobody*, and *nothing*.

The city is not doing nothing to see that the trash is

collected during the strike.

The double negative not . . . nothing is nonstandard.

The modifiers *hardly*, *barely*, and *scarcely* are considered negatives in Standard English, so they should not be used with negatives such as *not*, *no one*, or *never*.

can

Maxine is so weak that she can't hardly climb stairs.

EXERCISE 26-1 Edit the following sentences (p. 337) to eliminate errors in the use of adjectives and adverbs. If a sentence is correct, write "correct" after it. Answers appear in the back of the book. *More practice:* \bigcirc

well

We weren't surprised by how good the sidecar racing team

flowed through the tricky course.

hackerhandbooks.com/bedhandbook

C Grammatical sentences > Exercises: 26–3 to 26–5



Double negatives

(<mark>,COM</mark>

337

adj, adv 26e

- Do you expect to perform good on the nursing board exam next a. week?
- b. With the budget deadline approaching, our office hasn't hardly had time to handle routine correspondence.
- When I worked in a flower shop, I learned that some flowers C. smell surprisingly bad.
- The customer complained that he hadn't been treated nice by the d. agent on the phone.
- Of all the smart people in my family, Uncle Roberto is the most e. cleverest.

EXERCISE 26-2 Edit the following passage to eliminate errors in the use of adjectives and adverbs. More practice:

Doctors recommend that to give skin the most fullest protection from ultraviolet rays, people should use plenty of sunscreen, limit sun exposure, and wear protective clothing. The commonest sunscreens today are known as "broad spectrum" because they block out both UVA and UVB rays. These lotions don't feel any differently on the skin from the old UVA-only types, but they work best at preventing premature aging and skin cancer.

Many sunscreens claim to be waterproof, but they won't hardly provide adequate coverage after extended periods of swimming or perspiring. To protect good, even waterproof sunscreens should be reapplied liberal and often. All areas of exposed skin, including ears, backs of hands, and tops of feet, need to be coated good to avoid burning or damage. Some people's skin reacts bad to PABA, or para-aminobenzoic acid, so PABA-free (hypoallergenic) sunscreens are widely available. In addition to recommending sunscreen, doctors almost unanimously agree that people should stay out of the sun when rays are the most strongest - between 10:00 a.m. and 3:00 p.m. and should limit time in the sun. They also suggest that people wear long-sleeved shirts, broad-brimmed hats, and long pants whenever possible.



27

free e

338



Standard English verb forms

Choose appropriate verb 27 forms, tenses, and moods in Standard English.

In speech, some people use verb forms and tenses that match a home dialect or variety of English. In writing, use Standard English verb forms unless you are quoting nonstandard speech or using alternative forms for literary effect. (See 17d.)

Except for the verb be, all verbs in English have five forms. The following list shows the five forms and provides a sample sentence in which each might appear.

BASE FORM	Usually I (walk, ride).
PAST TENSE	Yesterday I (walked, rode).
PAST PARTICIPLE	I have (walked, ridden) many times before.
PRESENT PARTICIPLE	I am (walking, riding) right now.
-S FORM	He/she/it (walks, rides) regularly.

The verb be has eight forms instead of the usual five: be, am, is, are, was, were, being, been.

27a Choose Standard English forms of irregular verbs.

For all regular verbs, the past-tense and past-participle forms are the same (ending in -ed or -d), so there is no danger of confusion. This is not true, however, for irregular verbs, such as the following.

BASE FORM	PAST TENSE	PAST PARTICIPLE
go	went	gone
break	broke	broken
fly	flew	flown



Irregular verbs

The past-tense form always occurs alone, without a helping verb. It expresses action that occurred entirely in the past: I rode to work yesterday. I walked to work last Tuesday. The past participle is used with a helping verb. It forms the perfect tenses with has, have, or had; it forms the passive voice with be, am, is, are, was, were, being, or been. (See 46c for a complete list of helping verbs and 27f for a survey of tenses.)

PAST TENSE	Last July, we went to Seoul.
HELPING VERB + PAST PARTICIPLE	We have gone to Seoul twice.

The list of common irregular verbs beginning on the next page will help you distinguish between the past tense and the past participle. Choose the past-participle form if the verb in your sentence requires a helping verb; choose the past-tense form if the verb does not require a helping verb. (See verb tenses in 27f.)

saw

> Yesterday we seen a documentary about Isabel Allende.

The past-tense saw is required because there is no helping verb.

stolen

The pickup truck was apparently stole while the driver

ate lunch.

fallen

▶ By Friday, the stock market had fell two hundred points.

Because of the helping verbs was and had, the past-participle forms are required: was stolen, had fallen.

When in doubt about the Standard English forms of irregular verbs, consult the list on pages 340-42 or look up the base form of the verb in the dictionary, which also lists any irregular forms. (If no additional forms are listed in the dictionary, the verb is regular, not irregular.)

www.ebook777.com

340

free e 🔒

27a

Standard English verb forms

Common irregular verbs

BASE FORM	PAST TENSE	PAST PARTICIPLE
arise	arose	arisen
awake	awoke, awaked	awaked, awoke, awoken
be	was, were	been
beat	beat	beaten, beat
become	became	become
begin	began	begun
bend	bent	bent
bite	bit	bitten, bit
blow	blew	blown
break	broke	broken
bring	brought	brought
build	built	built
burst	burst	burst
buy	bought	bought
catch	caught	caught
choose	chose	chosen
cling	clung	clung
come	came	come
cost	cost	cost
deal	dealt	dealt
dig	dug	dug
dive	dived, dove	dived
do	did	done
draw	drew	drawn
dream	dreamed, dreamt	dreamed, dreamt
drink	drank	drunk
drive	drove	driven
eat	ate	eaten
fall	fell	fallen
fight	fought	fought
find	found	found
fly	flew	flown
forget	forgot	forgotten, forgot
freeze	froze	frozen
get	got	gotten, got



Irregular verbs

341

27a

7.com

BASE FORM	PAST TENSE	PAST PARTICIPLE
give	gave	given
go	went	gone
grow	grew	grown
hang (execute)	hanged	hanged
hang (suspend)	hung	hung
have	had	had
hear	heard	heard
hide	hid	hidden
hurt	hurt	hurt
keep	kept	kept
know	knew	known
lay (put)	laid	laid
lead	led	led
lend	lent	lent
let (allow)	let	let
lie (recline)	lay	lain
lose	lost	lost
make	made	made
prove	proved	proved, proven
read	read	read
ride	rode	ridden
ring	rang	rung
rise (get up)	rose	risen
run	ran	run
say	said	said
see	saw	seen
send	sent	sent
set (place)	set	set
shake	shook	shaken
shoot	shot	shot
shrink	shrank	shrunk
sing	sang	sung
sink	sank	sunk
sit (be seated)	sat	sat
slay	slew	slain
sleep	slept	slept
speak	spoke	spoken



342

^{∨ь} 27Ь

free e

Standard English verb forms

BASE FORM	PAST TENSE	PAST PARTICIPLE
spin	spun	spun
spring	sprang	sprung
stand	stood	stood
steal	stole	stolen
sting	stung	stung
strike	struck	struck, stricken
swear	swore	sworn
swim	swam	swum
swing	swung	swung
take	took	taken
teach	taught	taught
throw	threw	thrown
wake	woke, waked	waked, woken
wear	wore	worn
win	won	won
wring	wrung	wrung
write	wrote	written

27b Distinguish among the forms of *lie* and *lay*.

Writers and speakers frequently confuse the various forms of *lie* (meaning "to recline or rest on a surface") and *lay* (meaning "to put or place something"). *Lie* is an intransitive verb; it does not take a direct object: *The tax forms lie on the table*. The verb *lay* is transitive; it takes a direct object: *Please lay the tax forms on the table*. (See 47b.)

In addition to confusing the meaning of *lie* and *lay*, writers and speakers are often unfamiliar with the Standard English forms of these verbs.

BASE FORM	PAST TENSE	PAST PARTICIPLE	PRESENT PARTICIPLE
lie ("recline")	lay	lain	lying
lay ("put")	laid	laid	laying





lie vs. lay **27b**



lau

Sue was so exhausted that she laid down for a nap.

The past-tense form of lie ("to recline") is lay.

lain

▶ The patient had laid in an uncomfortable position all night.

The past-participle form of *lie* ("to recline") is *lain*. If the correct English seems too stilted, recast the sentence: The patient had been lying in an uncomfortable position all night.

laid

▶ The prosecutor lay the pistol on a table close to the jurors.

The past-tense form of lay ("to place") is laid.

Letters dating from 1915 were laying in a corner of the chest.

The present participle of *lie* ("to rest on a surface") is *lying*.

EXERCISE 27-1 Edit the following sentences to eliminate problems with irregular verbs. If a sentence is correct, write "correct" after it. Answers appear in the back of the book. More practice: C

saw The ranger seen the forest fire ten miles away.

- When I get the urge to exercise, I lay down until it passes. а.
- Grandmother had drove our new hybrid to the sunrise church b. service, so we were left with the station wagon.
- A pile of dirty rags was laying at the bottom of the stairs. c.
- How did the game know that the player had went from the room d. with the blue ogre to the hall where the gold was heaped?
- Abraham Lincoln took good care of his legal clients; the contracts e. he drew for the Illinois Central Railroad could never be broke.

hackerhandbooks.com/bedhandbook

- Grammatical sentences > Exercises: 27-2 to 27-4
- Grammatical sentences > LearningCurve: Verbs

www.ebook777.com

344

27c Standard English verb forms

(S ==

27c Use -s (or -*es*) endings on present-tense verbs that have third-person singular subjects.

All singular nouns (*child*, *tree*) and the pronouns *he*, *she*, and *it* are third-person singular; indefinite pronouns such as *everyone* and *neither* are also third-person singular. When the subject of a sentence is third-person singular, its verb takes an *-s* or *-es* ending in the present tense. (See also 21.)

	SINGULAR		PLURAL	
FIRST PERSON	Ι	know	we	know
SECOND PERSON	you	know	you	know
THIRD PERSON	he/she/it child	knows knows	they parents	know know
	everyone	knows	-	

drives

 My neighbor drive to Marco Island every weekend in the summer.

The subjects *neighbor* and *sulfur dioxide* are third-person singular, so the verbs must end in *-s*.

TIP: Do not add the -s ending to the verb if the subject is not third-person singular. The writers of the following sentences, knowing they sometimes dropped -s endings from verbs, over-corrected by adding the endings where they don't belong.

▶ I prepares system specifications for every installation.

The writer mistakenly concluded that the *-s* ending belongs on present-tense verbs used with *all* singular subjects, not just *third-person* singular subjects. The pronoun *I* is first-person singular, so its verb does not require the *-s*.



▶ The wood floors requires continual sweeping.

The writer mistakenly thought that the verb needed an *-s* ending because of the plural subject. But the *-s* ending is used only on present-tense verbs with third-person *singular* subjects.

Has versus have

In the present tense, use *has* with third-person singular subjects; all other subjects require *have*.

	SINGULAR		PLURAL	
FIRST PERSON	Ι	have	we	have
SECOND PERSON	you	have	you	have
THIRD PERSON	he/she/it	has	they	have

has

This respected musician almost always have a message to

convey in his work.

The subject, *musician*, is third-person singular, so the verb should be *has*.

have

▶ My law classes has helped me understand contracts.

The subject, *classes*, is third-person plural, so Standard English requires the verb *have*. *Has* is used only with third-person singular subjects.

Does versus do and doesn't versus don't

In the present tense, use *does* and *doesn't* with third-person singular subjects; all other subjects require *do* and *don't*.

	SINGULAR		PLURAL	
FIRST PERSON	Ι	do/don't	we	do/don't
SECOND PERSON	you	do/don't	you	do/don't
THIRD PERSON	he/she/it	does/doesn't	they	do/don't

(s ==> www.ebook777.com

Standard English verb forms

doesn't

Grandfather really don't have a place to call home.

Grandfather is third-person singular, so the verb should be doesn't.

Am, is, and are; was and were

The verb *be* has three forms in the present tense (*am*, *is*, *are*) and two in the past tense (*was*, *were*).

	SINGULAR		PLURA	AL.
FIRST PERSON	Ι	am/was	we	are/were
SECOND PERSON	you	are/were	you	are/were
THIRD PERSON	he/she/it	is/was	they	are/were

were

Did you think you was going to drown?

The subject you is second-person singular, so the verb should be were.

27d Do not omit -ed endings on verbs.

Speakers who do not fully pronounce *-ed* endings sometimes omit them unintentionally in writing. Failure to pronounce *-ed* endings is common in many dialects and in informal speech even in Standard English. In the following frequently used words and phrases, for example, the *-ed* ending is not always fully pronounced.

advised	developed	prejudiced	supposed to
asked	fixed	pronounced	used to
concerned	frightened	stereotyped	

When a verb is regular, both the past tense and the past participle are formed by adding -ed (or -d) to the base form of the verb.

Past tense

Use the ending *-ed* or *-d* to express the past tense of regular verbs. The past tense is used when the action occurred entirely in the past.

346

e

27d





-ed endings 27d

.com

fixed

• Over the weekend. Ed fix his brother's skateboard and tuned up his mother's 1991 Fiat.

advised

Last summer, my counselor advise me to ask my graphic

arts instructor for help.

Past participles

Past participles are used in three ways: (1) following have, has, or had to form one of the perfect tenses; (2) following be, am, is, are, was, were, being, or been to form the passive voice; and (3) as adjectives modifying nouns or pronouns. The perfect tenses are listed on page 350, and the passive voice is discussed in 8a. For a discussion of participles as adjectives, see 48b.

asked

Robin has ask the Office of Student Affairs for more

housing staff for next year.

Has asked is present perfect tense (have or has followed by a past participle).

> Though it is not a new phenomenon, domestic violence is publicized

now publicize more than ever.

Is publicized is a verb in the passive voice (a form of be followed by a past participle).

All kickboxing classes end in a cool-down period to stretch tightened tighten muscles.

The past participle *tightened* functions as an adjective modifying the noun *muscles*.

www.ebook777.com

tree e 27e 348

vh

Standard English verb forms

27e Do not omit needed verbs.

(S ==

Although Standard English allows some linking verbs and helping verbs to be contracted in informal contexts, it does not allow them to be omitted.

Linking verbs, used to link subjects to subject complements, are frequently a form of be: be, am, is, are, was, were, being, been. (See 47b.) Some of these forms may be contracted (I'm, she's, we're, you're, they're), but they should not be omitted altogether.

- When we quiet in the evening, we can hear the crickets. ۸
- ic Sherman Alexie a Native American author whose stories have been made into a film.

Helping verbs, used with main verbs, include forms of be, do, and have and the modal verbs can, will, shall, could, would, should, may, might, and must. (See 46c.) Some helping verbs may be contracted (he's leaving, we'll celebrate, they've been told), but they should not be omitted altogether.

have

We been in Chicago since last Thursday. ۸

would

Do you know someone who be good for the job?

Multilingual

Some languages do not require a linking verb between a subject and its complement. English, however, requires a verb in every sentence. See 30a.

am

Every night, I read a short book to my daughter. When I

too busy, my husband reads to her.



Verb tense **27f**

7.com

349

EXERCISE 27-5 Edit the following sentences to eliminate problems with -s and -ed verb forms and with omitted verbs. If a sentence is correct, write "correct" after it. Answers appear in the back of the book. More practice: C

covers

The Pell Grant sometimes cover the student's full tuition.

- The glass sculptures of the Swan Boats was prominent in the a. brightly lit lobby.
- Visitors to the glass museum were not suppose to touch the exhibits. b.
- Our church has all the latest technology, even a close-circuit C. television.
- Christos didn't know about Marlo's promotion because he never d. listens. He always talking.
- Most psychologists agree that no one performs well under stress. e.

27f Choose the appropriate verb tense.

Tenses indicate the time of an action in relation to the time of the speaking or writing about that action.

The most common problem with tenses-shifting confusingly from one tense to another-is discussed in section 13. Other problems with tenses are detailed in this section, after the following survey of tenses.

Survey of tenses

Tenses are classified as present, past, and future, with simple, perfect, and progressive forms for each.

Simple tenses The simple tenses indicate relatively simple time relations. The simple present tense is used primarily for

hackerhandbooks.com/bedhandbook

C Grammatical sentences > Exercises: 27–6 to 27–8

Grammatical sentences > LearningCurve: Verbs



actions occurring at the same time they are being discussed or for actions occurring regularly. The *simple past* tense is used for actions completed in the past. The *simple future* tense is used for actions that will occur in the future. In the following table, the simple tenses are given for the regular verb *walk*, the irregular verb *ride*, and the highly irregular verb *be*.

SIMPLE PF SINGULAR		PLURA	AL.
I	walk, ride, am	we	walk, ride, are
you	walk, ride, are	you	walk, ride, are
he/she/it	walks, rides, is	they	walk, ride, are
SIMPLE PA SINGULAR		PLURA	AL.
I	walked, rode, was	we	walked, rode, were
you	walked, rode, were	you	walked, rode, were
he/she/it	walked, rode, was	they	walked, rode, were

SIMPLE FUTURE

I, you, he/she/it, we, they will walk, ride, be

Perfect tenses More complex time relations are indicated by the perfect tenses. A verb in one of the perfect tenses (a form of *have* plus the past participle) expresses an action that was or will be completed at the time of another action.

PRESENT PERFECT

I, you, we, they he/she/it	have walked, ridden, been has walked, ridden, been
PAST PERFECT	
I, you, he/she/it, we, they	had walked, ridden, been
FUTURE PERFECT	
I, you, he/she/it, we, they	will have walked, ridden, been



Verb tense

Progressive forms The simple and perfect tenses have progressive forms that describe actions in progress. A progressive verb consists of a form of be followed by a present participle. The progressive forms are not normally used with certain verbs, such as believe, know, hear, and seem.

PRESENT PROGRESSIVE

I he/she/it you, we, they	am walking, riding, being is walking, riding, being are walking, riding, being
PAST PROGRESSIVE	
I, he/she/it you, we, they	was walking, riding, being were walking, riding, being
FUTURE PROGRESSIVE	
I, you, he/she/it, we, they	will be walking, riding, being
PRESENT PERFECT PROGRESSIVE	
I, you, we, they he/she/it	have been walking, riding, being has been walking, riding, being
PAST PERFECT PROGRESSIVE	
I, you, he/she/it, we, they	had been walking, riding, being
FUTURE PERFECT PROGRESSIVE	
I, you, he/she/it, we, they	will have been walking, riding, being

Multilingual

See 28a for more specific examples of verb tenses that can be challenging for multilingual writers.

(s ==> www.ebook777.com

Standard English verb forms

Special uses of the present tense

e e

352

vh **27f**

Use the present tense when expressing general truths, when writing about literature, and when quoting, summarizing, or paraphrasing an author's views.

General truths or scientific principles should appear in the present tense unless such principles have been disproved.

revolves

• Galileo taught that the earth revolved around the sun.

Because Galileo's teaching has not been discredited, the verb should be in the present tense. The following sentence, however, is acceptable: Ptolemy taught that the sun revolved around the earth.

When writing about a work of literature, you may be tempted to use the past tense. The convention in the humanities, however, is to describe fictional events in the present tense.

reaches ▶ In Masuji Ibuse's Black Rain, a child reached for a

pomegranate in his mother's garden, and a moment later is

he was dead, killed by the blast of the atomic bomb.

When you are quoting, summarizing, or paraphrasing the author of a nonliterary work, use present-tense verbs such as writes, reports, asserts, and so on to introduce the source. This convention is usually followed even when the author is dead (unless a date or the context specifies the time of writing).

argues

Dr. Jerome Groopman argued that doctors are

"susceptible to the subtle and not so subtle efforts of the

pharmaceutical industry to sculpt our thinking" (9).

In MLA style, signal phrases are written in the present tense, not the past tense. (See also 55b.)



APA NOTE: When you are documenting a paper with the APA (American Psychological Association) style of in-text citations, use past tense verbs such as *reported* or *demonstrated* or present perfect verbs such as *has reported* or *has demonstrated* to introduce the source. (See 60b.)

The past perfect tense

The past perfect tense consists of a past participle preceded by *had* (*had worked*, *had gone*). This tense is used for an action already completed by the time of another past action or for an action already completed at some specific past time.

Everyone had spoken by the time I arrived.

I pleaded my case, but Paula had made up her mind.

Writers sometimes use the simple past tense when they should use the past perfect.

By the time dinner was served, the guest of honor left.

The past perfect tense is needed because the action of leaving was already completed at a specific past time (when dinner was served).

Some writers tend to overuse the past perfect tense. Do not use the past perfect if two past actions occurred at the same time.

When Ernest Hemingway lived in Cuba, he had written

For Whom the Bell Tolls.

Sequence of tenses with infinitives and participles

An infinitive is the base form of a verb preceded by *to*. (See 48b.) Use the present infinitive to show action at the same time as or later than the action of the verb in the sentence.

ks ==> www.ebook777.com



Standard English verb forms

Barb had hoped to have paid the bill by May 1.

The action expressed in the infinitive (*to pay*) occurred later than the action of the sentence's verb (*had hoped*).

Use the perfect form of an infinitive (*to have* followed by the past participle) for an action occurring earlier than that of the verb in the sentence.

have joined
 Dan would like to join the navy, but he could not swim.

The liking occurs in the present; the joining would have occurred in the past.

Like the tense of an infinitive, the tense of a participle is governed by the tense of the sentence's verb. Use the present participle (ending in *-ing*) for an action occurring at the same time as that of the sentence's verb.

Hiking the Appalachian Trail, we spotted many wildflowers.

Use the past participle (such as *given* or *helped*) or the present perfect participle (*having* plus the past participle) for an action occurring before that of the verb.

Discovered off the coast of Florida, the Spanish galleon yielded many treasures.

Having worked her way through college, Lee graduated debt-free.

27g Use the subjunctive mood in the few contexts that require it.

There are three moods in English: the *indicative*, used for facts, opinions, and questions; the *imperative*, used for orders or advice; and the *subjunctive*, used in certain contexts to express wishes, requests, or conditions contrary to fact. For many writers, the subjunctive causes the most problems.





Subjunctive mood

7.com

355

27g

Forms of the subjunctive

In the subjunctive mood, present-tense verbs do not change form to indicate the number and person of the subject (see 21). Instead, the subjunctive uses the base form of the verb (*be*, *drive*, employ) with all subjects. Also, in the subjunctive mood, there is only one past-tense form of be: were (never was).

It is important that you be [not are] prepared for the interview.

We asked that she *drive* [not *drives*] more slowly.

If I were [not was] you, I'd try a new strategy.

Uses of the subjunctive

The subjunctive mood appears only in a few contexts: in contrary-to-fact clauses beginning with if or expressing a wish; in that clauses following verbs such as ask, insist, recommend, request, and suggest; and in certain set expressions.

In contrary-to-fact clauses beginning with if When a subordinate clause beginning with *if* expresses a condition contrary to fact, use the subjunctive *were* in place of *was*.

were

- If I was a member of Congress, I would vote for that bill.
- > The astronomers would be able to see the moons of Jupiter tonight if the weather was clearer.

The writer is not a member of Congress, and the weather is not clear.

Do not use the subjunctive mood in *if* clauses expressing conditions that exist or may exist.

If Dana wins the contest, she will leave for Barcelona in June.



free e 🗤

356



27g Standard English verb forms

In contrary-to-fact clauses expressing a wish In formal English, use the subjunctive *were* in clauses expressing a wish or desire.

INFORMAL	I wish that Dr. Vaughn was my professor.
FORMAL	I wish that Dr. Vaughn were my professor.

In that clauses following verbs such as ask, insist, request, and

suggest Because requests have not yet become reality, they are expressed in the subjunctive mood.

bе Professor Moore insists that her students are on time.

file

▶ We recommend that Lambert files form 1050 soon.

In certain set expressions The subjunctive mood, once more widely used, remains in certain set expressions: Be that as it may, as it were, far be it from me, and so on.

EXERCISE 27-9 Edit the following sentences to eliminate errors in verb tense or mood. If a sentence is correct, write "correct" after it. Answers appear in the back of the book. More practice: C

had been

After the path was plowed, we were able to walk in the park.

- The palace of Knossos in Crete is believed to have been a. destroyed by fire around 1375 BCE.
- Watson and Crick discovered the mechanism that controlled b. inheritance in all life: the workings of the DNA molecule.
- When city planners proposed rezoning the waterfront, did they c. know that the mayor promised to curb development in that neighborhood?
- d. Tonight's concert begins at 9:30. If it was earlier, I'd consider going.
- The math position was filled by the woman who had been running e. the tutoring center.

hackerhandbooks.com/bedhandbook

C Grammatical sentences > Exercises: 27–10 to 27–12

Grammatical sentences > LearningCurve: Verbs

PART VI

Multilingual Writers and ESL Challenges

- 28 Verbs 358
- 29 Articles (a, an, the) 375
- 30 Sentence structure 386
- Prepositions and idiomatic expressions 396

357



This part of *The Bedford Handbook* is primarily for multilingual writers. You may find this section helpful if you learned English as a second language (ESL) or if you speak a language other than English with your friends and family.

www.ebook777.com

Besides concentrating on specific points of grammar and usage, you can strengthen your English-language skills by reading, writing, listening to, and speaking English in a variety of settings.

- **Reading:** To familiarize yourself with the ways in which other writers use the language, you can read textbooks, with a focus on vocabulary and sentence patterns, or read fiction or nonfiction books, newspapers, magazines, and Web sites to absorb popular uses of language.
- Writing: You will write in your college courses, but you also can practice your skills by writing e-mail messages or blog posts for various audiences or by keeping a personal journal.
- **Listening:** Paying attention to and following directions in class can help you focus on academic conversation. Listening to speakers on campus, to friends, or to TV or radio programs can help you understand colloquial usage.
- **Speaking:** Conversing with English-speaking friends privately or in class discussions can help you develop an "ear" for pronunciation and appropriate usage in various situations.

28 Verbs

Both native and nonnative speakers of English encounter challenges with verbs. Section 28 focuses on specific challenges that



,COM

359

FSI 28a

Appropriate form and tense

multilingual writers sometimes face. You can find more help with verbs in other sections in the book:

making subjects and verbs agree (21) using irregular verb forms (27a, 27b) leaving off verb endings (27c, 27d) choosing the correct verb tense (27f) avoiding inappropriate uses of the passive voice (8a)

28a Use the appropriate verb form and tense.

This section offers a brief review of English verb forms and tenses. For additional help, see 27 and 46c.

Basic verb forms

Every main verb in English has five forms, which are used to create all of the verb tenses in Standard English. The following chart shows these forms for the regular verb *help* and the irregular verbs give and be. See 27a for a list of other common irregular verbs.

Basic verb forms			
	REGULAR VERB HELP	IRREGULAR VERB GIVE	IRREGULAR VERB <i>BE</i> *
BASE FORM	help	give	be
PAST TENSE	helped	gave	was, were
PAST PARTICIPLE	helped	given	been
PRESENT PARTICIPLE	helping	giving	being
-S FORM	helps	gives	is
*Be also has the forms am	and are, which are u	used in the pres	ent tense.





Verb tenses commonly used in the active voice

For descriptions and examples of all verb tenses, see 27f. For verb tenses commonly used in the passive voice, see the chart beginning on page 363.

Simple tenses

For general facts, states of being, habitual actions

Simple present	Base form or -s form
 general facts 	College students often study late at night.
 states of being 	Water <i>becomes</i> steam at 100 degrees centigrade.
 habitual, repetitive actions 	We donate to a different charity each year.
 scheduled future events 	The train arrives tomorrow at 6:30 p.m.
NOTE: For uses of the present page 352.	t tense in writing about literature, see
Simple past	Base form + -ed or -d or irregular form
 completed actions at a specific time in the past 	The storm <i>destroyed</i> their property. She <i>drove</i> to Montana three years ago.
 facts or states of being in the past 	When I was young, I usually walked to school with my sister.
Simple future	will + base form
 future actions, 	I will exercise tomorrow. The snowfall will

uture actions. promises, or predictions

w. The showfall begin around midnight.

Simple progressive forms For continuing actions

Present progressive	am, is, are + present participle
 actions in progress at the present time, not continuing indefinitely 	The students <i>are taking</i> an exam in Room 105. The valet <i>is parking</i> the car.
 future actions (with <i>leave</i>, go, come, move, etc.) 	I am leaving tomorrow morning.



was, were + present participle

Appropriate form and tense

VERB TENSES COMMONLY USED IN THE ACTIVE VOICE (cont.)

Past progressive

- actions in progress at a specific time in the past
- was going to, were going to for past plans that did not happen

They were swimming when the storm struck.

7.com

361

ESL 28a

We were going to drive to Florida for spring break, but the car broke down.

NOTE: Some verbs are not normally used in the progressive: appear, believe, belong, contain, have, hear, know, like, need, see, seem, taste, understand, and want.

want

I am wanting to see August Wilson's Radio Golf.

Perfect tenses

For actions that happened before another present or past time

 Present perfect repetitive or constant actions that began in the past and continue to the present 	has, have + past participle I have loved cats since I was a child. Alicia has worked in Kenya for ten years.	
 actions that happened at an unknown or unspecific time in the past 	Stephen has visited Wales three times.	
Past perfect	had + past participle	
 actions that began or occurred before another time in the past 	She <i>had</i> just <i>crossed</i> the street when the runaway car crashed into the building.	
NOTE: For more on the past perfect, see 27f. For uses of the past perfect in conditional sentences, see 28e. →		





VERB TENSES COMMONLY USED IN THE ACTIVE VOICE (cont.)		
Perfect progressive forms For continuous past actions before another present or past time		
Present perfect progressive	has, have + been + present participle	
 continuous actions that began in the past and continue to the present 	Yolanda <i>has been trying</i> to get a job in Boston for five years.	
Past perfect progressive	had + been + present participle	
 actions that began and continued in the past until another past action 	By the time I moved to Georgia, I <i>had been supporting</i> myself for five years.	

Verb tenses

Section 27f describes all the verb tenses in English, showing the forms of a regular verb, an irregular verb, and the verb *be* in each tense. The chart beginning on page 360 provides more details about the tenses commonly used in the active voice in writing; the chart beginning on page 363 gives details about tenses commonly used in the passive voice.

28b To write a verb in the passive voice, use a form of *be* with the past participle.

When a sentence is written in the passive voice, the subject receives the action instead of doing it. (See 47c.)

The solution was measured by the lab assistant.

Melissa was taken to the theater.

To form the passive voice, use a form of *be*—*am*, *is*, *are*, *was*, *were*, *being*, *be*, or *been*—followed by the past participle of the



Passive voice **28b**



-	ed in the passive voice
For details about verb tenses in t	the active voice, see pages 360–62.
Simple tenses (passive voice)	
Simple present	am, is, are + past participle
 general facts 	Breakfast is served daily.
 habitual, repetitive actions 	The receipts are counted every night.
Simple past	was, were + past participle
 completed past actions 	He was punished for being late.
Simple future	will be + past participle
 future actions, promises, or predictions 	The decision <i>will be made</i> by the committee next week.
Simple progressive forms (pas	ssive voice)
Present progressive	am, is, are + being + past participle
 actions in progress at the present time 	The new stadium <i>is being built</i> with private money.
• future actions (with <i>leave</i> , <i>go</i> , <i>come</i> , <i>move</i> , etc.)	Jo <i>is being moved</i> to a new class nex month.
Past progressive	was, were + being + past participle
 actions in progress at a specific time in the past 	We thought we were being followed.
Perfect tenses (passive voice)	
Present perfect	has, have + been + past participle
 actions that began in the past and continue to the present 	The flight <i>has been delayed</i> because of storms in the Midwest.
 actions that happened at an unknown or un-specific time in the past 	Wars <i>have been fought</i> throughout history.





VERB TENSES COMMONLY USED IN THE PASSIVE VOICE (cont.)

Past perfect

 actions that began or occurred before another time in the past had + been + past participle

He *had been given* all the hints he needed to complete the puzzle.

NOTE: Future progressive, future perfect, and perfect progressive forms are not used in the passive voice.

main verb: *was chosen, are remembered.* (Sometimes a form of *be* follows another helping verb: *will be considered, could have been broken.*)

written

Dreaming in Cuban was writing by Cristina García.

In the passive voice, the past participle *written*, not the present participle *writing*, must follow *was* (the past tense of *be*).

tested.

The child is being test.

The past participle *tested*, not the base form *test*, must be used with *is being* to form the passive voice.

For details on forming the passive in various tenses, consult the chart on pages 363–64. (The active voice is generally stronger and more direct than the passive voice. The passive voice does have appropriate uses; see 8a and 47c.)

NOTE: Only transitive verbs, those that take direct objects, may be used in the passive voice. Intransitive verbs such as *occur*, *happen*, *sleep*, *die*, *become*, and *fall* are not used in the passive. (See 47b.)

▶ The accident was happened suddenly.





Base form after a modal

EXERCISE 28-1 Revise the following sentences to correct errors in verb forms and tenses in the active and the passive voice. You may need to look at 27a for the correct form of some irregular verbs and at 27f for help with tenses. Answers appear in the back of the book. More practice: 🖻 🗸

begins The meeting begin tonight at 7:30.

- In the past, tobacco companies deny any connection between a. smoking and health problems.
- b. The volunteer's compassion has touch many lives.
- I am wanting to register for a summer tutoring session. c.
- d. By the end of the year, the state will have test 139 birds for avian flu.
- The golfers were prepare for all weather conditions. e.

28c Use the base form of the verb after a modal.

The modal verbs are can, could, may, might, must, shall, should, will, and would. (Ought to is also considered a modal verb.) The modals are used with the base form of a verb to show ability, certainty, necessity, permission, obligation, or possibility.

Modals and the verbs that follow them do not change form to indicate tense. For a summary of modals and their meanings, see the chart on pages 366–67. (See also 27e.)

launch

The art museum will launches its fundraising campaign

next month.

The modal will must be followed by the base form launch, not the present tense launches.

hackerhandbooks.com/bedhandbook

Multilingual/ESL > Exercises: 28–2 and 28–3

Multilingual/ESL > LearningCurve: Verbs for multilingual writers





Modals and their mear	nings
can	
 general ability (present) 	Ants <i>can surviv</i> e anywhere, even in space. Jorge <i>can run</i> a marathon faster than his brother.
 informal requests or permission 	<i>Can</i> you <i>tell</i> me where the light is? Sandy <i>can borrow</i> my calculator.
could	
 general ability (past) 	Lea <i>could read</i> when she was only three years old.
 polite, informal requests or permission 	Could you give me that pen?
may	
 formal requests or permission 	May I see the report? Students may park only in the yellow zone.
 possibility 	I <i>may try</i> to finish my homework tonight, or I <i>may wake up</i> early and <i>finish</i> it tomorrow.
might	
 possibility 	Funding for the language lab <i>might double</i> by 2017.
NOTE: Might usually express	ses a stronger possibility than <i>may</i> .
must	
 necessity (present or future) 	To be effective, welfare-to-work programs must provide access to job training.
 strong probability 	Amy <i>must be</i> nervous. [She is probably nervous.]
 near certainty (present or past) 	I <i>must have left</i> my wallet at home. [I almost certainly left my wallet at home.]



7.com 28c 367

ESL

Base form after a modal

MODALS AND THEIR MEANINGS (cont.)			
should			
 suggestions or advice 	Diabetics <i>should drink</i> plenty of water every day.		
 obligations or duties 	The government <i>should protect</i> citizens' rights.		
 expectations 	The books <i>should arrive</i> soon. [We expect the books to arrive soon.]		
will			
 certainty 	If you don't leave now, you <i>will be</i> late for your rehearsal.		
• requests	<i>Will</i> you <i>help</i> me study for my psychology exam?		
 promises and offers 	Jonah <i>will arrange</i> the carpool.		
would			
 polite requests 	<i>Would</i> you <i>help</i> me carry these books? I <i>would like</i> some coffee. [<i>Would like</i> is more polite than <i>want</i> .]		
 habitual or repeated actions (in the past) 	Whenever Elena needed help with sewing, she <i>would call</i> her aunt.		

speak

▶ The translator could spoke many languages, so the

ambassador hired her for the European tour.

The modal *could* must be followed by the base form *speak*, not the past tense spoke.

TIP: Do not use to before a main verb that follows a modal.

Gina can to drive us home if we miss the last train.

For the use of modals in conditional sentences, see 28e.



EXERCISE 28-4 Edit the following sentences to correct errors in the use of verb forms with modals. You may find it helpful to consult the chart on pages 366–67. If a sentence is correct, write "correct" after it. Answers appear in the back of the book. *More practice:* C

We should to order pizza for dinner.

- a. A major league pitcher can to throw a baseball more than ninetyfive miles per hour.
- b. The writing center tutor will helps you revise your essay.
- c. A reptile must adjusted its body temperature to its environment.
- d. In some states, individuals may renew a driver's license online.
- e. My uncle, a cartoonist, could sketched a face in less than a minute.

28d To make negative verb forms, add *not* in the appropriate place.

If the verb is the simple present or past tense of *be* (*am*, *is*, *are*, *was*, *were*), add *not* after the verb.

Gianna is not a member of the club.

For simple present-tense verbs other than *be*, use *do* or *does* plus *not* before the base form of the verb. (For the correct forms of *do* and *does*, see the chart on p. 378.)

does Mariko not want more dessert.

Mariko does not wants more dessert.

For simple past-tense verbs other than *be*, use *did* plus *not* before the base form of the verb.

plant I not planted o

They did not planted corn this year.

hackerhandbooks.com/bedhandbook

- C Multilingual/ESL > Exercises: 28–5, 28–6, and 28–13
- Multilingual/ESL > LearningCurve: Verbs for multilingual writers



,COM

369

FSI 28e

Verbs in conditional sentences

In a verb phrase consisting of one or more helping verbs and a present or past participle (is watching, were living, has played, could have been driven), use the word not after the first helping verb.

not Inna should have not gone dancing last night.

not

Bonnie is no singing this weekend.

NOTE: English allows only one negative in an independent clause to express a negative idea; using more than one is an error known as a double negative (see 26e for more on double negatives to express a positive idea).

any

• We could not find $\frac{1}{100}$ books about the history of our school.

28e In a conditional sentence, choose verb tenses according to the type of condition expressed in the sentence.

Conditional sentences contain two clauses: a subordinate clause (usually starting with if, when, or unless) and an independent clause. The subordinate clause (sometimes called the if or unless clause) states the condition or cause; the independent clause states the result or effect. In each example in this section, the subordinate clause (if clause) is marked SUB, and the independent clause is marked IND. (See 48e on subordinate clauses.)

Factual

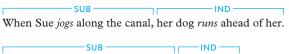
Factual conditional sentences express relationships based on facts. If the relationship is a scientific truth, use the present tense in both clauses.

SUB If water cools to 32 degrees Fahrenheit, it freezes.



If the sentence describes a condition that is (or was) habitually true, use the same tense in both clauses.

www.ebook777.com



Whenever the coach asked for help, I volunteered.

Predictive

Predictive conditional sentences are used to predict the future or to express future plans or possibilities. To form a predictive sentence, use a present-tense verb in the subordinate clause; in the independent clause, use the modal *will*, *can*, *may*, *should*, or *might* plus the base form of the verb.



TIP: In all types of conditional sentences (factual, predictive, and speculative), *if* or *unless* clauses do not use the modal verb *will*.

Passes
If Liv will pass her history test, she will graduate this year.

Speculative

Speculative conditional sentences express unlikely, contrary-to-fact, or impossible conditions. English uses the past or past perfect tense in the *if* clause, even for conditions in the present or the future.

Unlikely possibilities If the condition is possible but unlikely in the present or the future, use the past tense in the subordinate clause; in the independent clause, use *would*, *could*, or *might* plus the base form of the verb.



// .com

371

FSL 28e

Verbs in conditional sentences

If I won the lottery, I would travel to Egypt.

The writer does not expect to win the lottery. Because this is a possible but unlikely present or future situation, the past tense is used in the subordinate clause.

Conditions contrary to fact In conditions that are currently unreal or contrary to fact, use the past-tense verb were (not was) in the if clause for all subjects. (See also 27g, on the subjunctive mood.)

were

▶ If I was president, I would make children's issues a priority.

The writer is not president, so were is correct in the *if* clause.

Events that did not happen In a conditional sentence that speculates about an event that did not happen or was impossible in the past, use the past perfect tense in the *if* clause; in the independent clause, use would have, could have, or might have with the past participle. (See also past perfect tense, p. 361.)



The writer did not save more money and did not travel to Laos. This sentence shows a possibility that did not happen.

EXERCISE 28-7 Edit the following sentences (p. 372) to correct problems with verbs. In some cases, more than one revision is possible. Possible revisions appear in the back of the book. More practice: C

had If I have time, I would study both French and Russian next Λ semester.

hackerhandbooks.com/bedhandbook

- C Multilingual/ESL > Exercises: 28-8, 28-9, and 28-13
- Multilingual/ESL > LearningCurve: Verbs for multilingual writers



a. The electrician might have discovered the broken circuit if she went through the modules one at a time.

www.ebook777.com

- b. If Verena wins a scholarship, she would go to graduate school.
- c. Whenever a rainbow appears after a storm, everybody came out to see it.
- d. Sarah did not understood the terms of her internship.
- e. If I live in Budapest with my cousin Szusza, she would teach me Hungarian cooking.

28f Become familiar with verbs that may be followed by gerunds or infinitives.

A gerund is a verb form that ends in *-ing* and is used as a noun: *sleeping*, *dreaming*. An infinitive is the word *to* plus the base form of the verb: *to sleep*, *to dream*. The word *to* is an infinitive marker, not a preposition, in this use. (See 48b.)

A few verbs may be followed by either a gerund or an infinitive; others may be followed by a gerund but not by an infinitive; still others may be followed by an infinitive but not by a gerund.

Verb + gerund or infinitive (no change in meaning)

The following commonly used verbs may be followed by a gerund or an infinitive, with little or no difference in meaning:

begin	hate	love
continue	like	start

I love skiing. I love to ski.

Verb + gerund or infinitive (change in meaning)

With a few verbs, the choice of a gerund or an infinitive changes the meaning dramatically:

forget remember stop try



Verbs followed by gerunds or infinitives



She stopped *speaking* to Lucia. [She no longer spoke to Lucia.]

She stopped to speak to Lucia. [She paused so that she could speak to Lucia.]

Verb + gerund

These verbs may be followed by a gerund but not by an infinitive:

admit	discuss	imagine	put off	risk
appreciate	enjoy	miss	quit	suggest
avoid	escape	postpone	recall	tolerate
deny	finish	practice	resist	

Bill enjoys *playing* [not to play] the piano.

Jamie quit smoking.

Verb + infinitive

These verbs may be followed by an infinitive but not by a gerund:

agree	decide	manage	plan	wait
ask	expect	mean	pretend	want
beg	help	need	promise	wish
claim	hope	offer	refuse	would like

Jill has offered to water [not watering] the plants while we are away.

Joe finally managed to find a parking space.

A few of these verbs may be followed either by an infinitive directly or by a noun or pronoun plus an infinitive:

ask would like help promise need expect want

We asked to speak to the congregation.

We asked Rabbi Abrams to speak to our congregation.





Verb + noun or pronoun + infinitive

With certain verbs in the active voice, a noun or pronoun must come between the verb and the infinitive that follows it. The noun or pronoun usually names a person who is affected by the action of the verb.

advise	convince	order	tell
allow	encourage	persuade	urge
cause	have ("own")	remind	warn
command	instruct	require	

V N LINEJ

The class encouraged Luis to tell the story of his escape.

The counselor advised Haley to take four courses instead of five.

Verb + noun or pronoun + unmarked infinitive

An unmarked infinitive is an infinitive without *to*. A few verbs (often called *causative verbs*) may be followed by a noun or pronoun and an unmarked infinitive.

have ("cause")	let ("allow")
help	make ("force")

- Rose had the attendant to wash the windshield.
- Frank made me to carry his book for him.

Help can be followed by a noun or pronoun and either an unmarked or a marked infinitive.

Emma helped Brian wash the dishes.

Emma helped Brian to wash the dishes.

NOTE: The infinitive is used in some typical constructions with *too* and *enough*.

TOO + ADJECTIVE + INFINITIVE

The gift is too large to wrap.



29aArticles and other noun markers

7.com

375

FSI

ENOUGH + NOUN + INFINITIVE

Our emergency pack has *enough bottled water to last* a week.

ADJECTIVE + ENOUGH + INFINITIVE

Some of the hikers felt strong enough to climb another thousand feet.

EXERCISE 28-10 Form sentences by adding gerund or infinitive constructions to the following sentence openings. In some cases, more than one kind of construction is possible. Possible answers appear in the back of the book. More practice: C

Please remind your sister to call me.

- I enjoy а.
- The tutor told Samantha b.
- C. The team hopes
- Ricardo and his brothers miss d.
- Jon remembered e.

79 Articles (a, an, the)

Articles (a, an, the) are part of a category of words known as noun markers or determiners.

29a Be familiar with articles and other noun markers.

Standard English uses noun markers to help identify the nouns that follow. In addition to articles (a, an, and the), noun markers include the following:

hackerhandbooks.com/bedhandbook

- C Multilingual/ESL > Exercises: 28-11 to 28-13
- Multilingual/ESL > LearningCurve: Verbs for multilingual writers



- possessive nouns, such as *Elena's* (See 36a.)
- possessive pronoun/adjectives: *my*, *your*, *his*, *her*, *its*, *our*, *their* (See 46b.)
- demonstrative pronoun/adjectives: *this, that, these, those* (See 46b.)
- quantifiers: *all, any, each, either, every, few, many, more, most, much, neither, several, some,* and so on (See 29d.)
- numbers: one, twenty-three, and so on

Using articles and other noun markers

Articles and other noun markers always appear before nouns; sometimes other modifiers, such as adjectives and adverbs, come between a noun marker and a noun.

ART N Felix is reading a book about mythology. ART ADJ N

We took an exciting trip to Alaska last summer.

NOUN MARKER ADV ADJ N

That very delicious meal was expensive.

In most cases, do not use an article with another noun marker.

• The Natalie's older brother lives in Wisconsin.

Expressions like *a few*, *the most*, and *all the* are exceptions: *a few potatoes*, *all the rain*. See also 29d.

Types of articles and types of nouns

To choose an appropriate article for a noun, you must first determine whether the noun is *common* or *proper*, *count* or



When to use the

"COM

ESL 29b

noncount, singular or *plural*, and *specific* or *general*. The chart on pages 378–79 describes the types of nouns.

Articles are classified as *indefinite* and *definite*. The indefinite articles, *a* and *an*, are used with general nouns. The definite article, *the*, is used with specific nouns. (The last section of the chart on p. 379 explains general and specific nouns.)

A and an both mean "one" or "one among many." Use a before a consonant sound: a banana, a vacation, a happy child, a united family. Use an before a vowel sound: an eggplant, an uncle, an honorable person. (See also a, an in the glossary of usage.)

The shows that a noun is specific; use *the* with one or more than one specific thing: *the newspaper*, *the soldiers*.

29b Use the with most specific common nouns.

The definite article, *the*, is used with most nouns—both count and noncount—that the reader can identify specifically. Usually the identity will be clear to the reader for one of the following reasons. (See the chart on pp. 378–79.)

1. The noun has been previously mentioned.

the

► A truck cut in front of our van. When truck skidded a few

seconds later, we almost crashed into it.

The article A is used before *truck* when the noun is first mentioned. When the noun is mentioned again, it needs the article *the* because readers can now identify which truck skidded—the one that cut in front of the van.

2. A phrase or clause following the noun restricts its identity.

the

▶ Bryce warned me that GPS in his car was not working.

The phrase in his car identifies the specific GPS.

free e est

(s ==> www.ebook777.com

378 **29b** Articles (a, an, the)

Types of nouns		
Common or proper		
 Common nouns name general persons, places, things, or ideas begin with lowercase 	Examples religion knowledge rain	beauty student country
 Proper nouns name specific persons, places, things, or ideas begin with capital letter 	Examples Hinduism Philip New Jersey Vietnam	President Adams Washington Monument Supreme Court Renaissance
Count or noncount (comr	non nouns o	nly)
 Count nouns name persons, places, things, or ideas that can be counted have plural forms 	Examples girl, girls city, cities goose, gees philosophy,	e philosophies
 Noncount nouns name things or abstract ideas that cannot be counted cannot be made plural 	Examples water silver furniture	patience knowledge air

 $\operatorname{\texttt{NOTE:}}$ See the chart on page 383 for lists of commonly used noncount nouns.





When to use the

7.com 379

29Ь

TYPES OF NOUNS (cont.)					
Singular or plural (both common and proper)					
Singular nouns (count and noncount)	Examples				
 represent one person, place, thing, or idea 	backpack country woman achievement	rain beauty Nile River Block Island			
 Plural nouns (count only) represent more than one person, place, thing, or idea must be count nouns 	Examples backpacks countries women	Ural Mountains Falkland Islands achievements			
Specific (definite) or gene	ral (indefinite) (d	count and noncount)			
 Specific nouns name persons, places, things, or ideas that can be identified within a group of the same type 	Examples The students in Professor Martin's class should study. The airplane carrying the senator was late. The furniture in the truck was damaged.				
 General nouns name categories of persons, places, things, or ideas (often plural) 	Examples Students should study. Books bridge gaps between cultures. The airplane has made commuting between cities easy.				



NOTE: Descriptive adjectives do not necessarily make a noun specific. A specific noun is one that readers can identify within a group of nouns of the same type.

If I win the lottery, I will buy the brand-new bright red

sports car.

The reader cannot identify which specific brand-new bright red sports car the writer will buy. Even though *car* has many adjectives in front of it, it is a general noun in this sentence.

3. A superlative adjective such as *best* or *most intelligent* makes the noun's identity specific. (See also 26d.)

the

Our petite daughter dated tallest boy in her class.

The superlative *tallest* makes the noun *boy* specific. Although there might be several tall boys, only one boy can be the tallest.

- 4. The noun describes a unique person, place, or thing.
 - the
- During an eclipse, one should not look directly at sun.

There is only one sun in our solar system, so its identity is clear.

5. The context or situation makes the noun's identity clear.

the

Please don't slam door when you leave.

Both the speaker and the listener know which door is meant.

6. The noun is singular and refers to a scientific class or category of items (most often animals, musical instruments, and inventions).

The tin

Tin whistle is common in traditional Irish music.

The writer is referring to the tin whistle as a class of musical instruments.



.com

381

FSI 29d

When not to use a or an

29c Use a (or an) with common singular count nouns that refer to "one" or "any."

If a count noun refers to one unspecific item (not a whole category), use the indefinite article, a or an. A and an usually mean "one among many" but can also mean "any one." (See the chart on p. 382.)

My English professor asked me to bring dictionary to class.

The noun *dictionary* refers to "one unspecific dictionary" or "any dictionary."

We want to rent apartment close to the lake.

The noun apartment refers to "any apartment close to the lake," not a specific apartment.

29d Use a quantifier such as some or more, not a or an, with a noncount noun to express an approximate amount.

Do not use a or an with noncount nouns. Also do not use numbers or words such as several or many; they must be used with plural nouns, and noncount nouns do not have plural forms. (See the chart on p. 383 for lists of commonly used noncount nouns.)

- Dr. Snyder gave us an information about the Peace Corps.
- Do you have many money with you?

You can use quantifiers such as enough, less, and some to suggest approximate amounts or nonspecific quantities of noncount nouns: a little salt, any homework, enough wood, less information, much pollution.



Articles (a, an, the)

<u> </u>		- 1 I I I I I I I I I I I I I I I I I I	c		
Choosi	nø ar	ticles	tor	common	nouns

Use the

free e _{Esl}

382

29d

 if the reader has enough information to identify the 	COUNT : Please turn on <i>the lights</i> . We're going to <i>the zoo</i> tomorrow.
noun specifically	NONCOUNT: The food throughout Italy is excellent.

Use a or an

 if the noun refers to one item and if the item is singular but not specific
 count: Bring a pencil to class. Charles wrote an essay about his first job.

NOTE: Do not use a or an with plural or noncount nouns.

Use a quantifier (enough, many, some, etc.)

•	if the noun represents an unspecified amount of something	COUNT (PLURAL): Amir showed us <i>some photos</i> of India. <i>Many turtles</i> return to the same nesting site each year.
•	if the amount is more than one but not all items in a category	NONCOUNT: We didn't get <i>enough rain</i> this summer.

NOTE: Sometimes no article conveys an unspecified amount: *Amir* showed us photos of India.

Use no article	
 if the noun represents all items in a category 	COUNT (PLURAL): Students can attend the show for free.
 if the noun represents a category in general 	NONCOUNT: Coal is a natural resource.
	d sub-sec a strand second a sum wefere to all

NOTE: The is occasionally used when a singular count noun refers to all items in a class or a specific category: The bald eagle is no longer endangered in the United States.



No articles with general nouns



FSL

Commonly used noncount nouns

Food and drink

beef, bread, butter, candy, cereal, cheese, cream, meat, milk, pasta, rice, salt, sugar, water, wine

Nonfood substances

air, cement, coal, dirt, gasoline, gold, paper, petroleum, plastic, rain, silver, snow, soap, steel, wood, wool

Abstract nouns

advice, anger, beauty, confidence, courage, employment, fun, happiness, health, honesty, information, intelligence, knowledge, love, poverty, satisfaction, wealth

Other

biology (and other areas of study), clothing, equipment, furniture, homework, jewelry, luggage, machinery, mail, money, news, poetry, pollution, research, scenery, traffic, transportation, violence, weather, work

NOTE: A few noncount nouns (such as love) can also be used as count nouns: He had two loves: music and archery.

29e Do not use articles with nouns that refer to all of something or something in general.

When a noncount noun refers to all of its type or to a concept in general, it is not marked with an article.

Kindness

The kindness is a virtue.

The noun represents kindness in general; it does not represent a specific type of kindness, such as the kindness he showed me after my mother's death.



▶ In some places, the rice is preferred to all other grains.

The noun *rice* represents rice in general. To refer to a specific type or serving of rice, the definite article is appropriate: *The rice my husband served last night is the best I've ever tasted.*

In most cases, when you use a count noun to represent a general category, make the noun plural. Do not use unmarked singular count nouns to represent whole categories.

Fountains are Fountain is an expensive element of landscape design.

Fountains is a count noun that represents fountains in general.

EXCEPTION: In some cases, *the* can be used with singular count nouns to represent a class or specific category: *The Chinese alligator is smaller than the American alligator*. See also number 6 in 29b.

29f Do not use articles with most singular proper nouns. Use *the* with most plural proper nouns.

Since singular proper nouns are already specific, they typically do not need an article: *Prime Minister Cameron, Jamaica, Lake Huron, Mount Etna.*

There are, however, many exceptions. In most cases, if the proper noun consists of a common noun with modifiers (adjectives or an *of* phrase), use *the* with the proper noun.

the

▶ We visited Great Wall of China last year.

the

Rob wants to be a translator for Central Intelligence Agency.

The is used with most plural proper nouns: the McGregors, the Bahamas, the Finger Lakes, the United States.

Geographic names create problems because there are so many exceptions to the rules. When in doubt, consult the chart on page 385, check a dictionary, or ask a native speaker.

free ebooks ==> www.eboc

Articles with proper nouns



ESL

Using the with geographic	c nouns
When to omit the	
streets, squares, parks	Ivy Street, Union Square, Denali National Park
cities, states, counties	Miami, New Mexico, Bee County
most countries, continents	Italy, China, South America, Africa
bays, single lakes	Tampa Bay, Lake Geneva
single mountains, islands	Mount Everest, Crete
When to use <i>the</i>	
country names with <i>of</i> phrase	the United States (of America), the People's Republic of China
large regions, deserts	the East Coast, the Sahara
peninsulas	the Baja Peninsula, the Sinai Peninsula
oceans, seas, gulfs	the Pacific Ocean, the Dead Sea, the Persian Gulf
canals and rivers	the Panama Canal, the Amazon
mountain ranges	the Rocky Mountains, the Alps
groups of islands	the Solomon Islands

EXERCISE 29–1 Edit the following sentences for proper use of articles and nouns. If a sentence is correct, write "correct" after it. Answers appear in the back of the book. More practice: C

The Josefina's dance routine was flawless.

- a. Doing volunteer work often brings a satisfaction.
- As I looked out the window of the plane. I could see the Cape Cod. b.
- C. Melina likes to drink her coffees with lots of cream.
- d. Recovering from abdominal surgery requires patience.
- I completed the my homework assignment quickly. e.

hackerhandbooks.com/bedhandbook

C Multilingual/ESL > Exercises: 29-3 to 29-6

Multilingual/ESL > LearningCurve: Articles and nouns for multilingual writers



free e

386

ESL 30



Sentence structure

EXERCISE 29–2 Articles have been omitted from the following description of winter weather. Insert the articles *a*, *an*, and *the* where English requires them and be prepared to explain the reasons for your choices. *More practice:* \bigcirc

Many people confuse terms *hail*, *sleet*, and *freezing rain*. Hail normally occurs in thunderstorm and is caused by strong updrafts that lift growing chunks of ice into clouds. When chunks of ice, called hailstones, become too heavy to be carried by updrafts, they fall to ground. Hailstones can cause damage to crops, windshields, and people. Sleet occurs during winter storms and is caused by snowflakes falling from layer of cold air into warm layer, where they become raindrops, and then into another cold layer. As they fall through last layer of cold air, raindrops freeze and become small ice pellets, forming sleet. When it hits car windshield or windows of house, sleet can make annoying racket. Driving and walking can be hazardous when sleet accumulates on roads and sidewalks. Freezing rain is basically rain that falls onto ground and then freezes after it hits ground. It causes icy glaze on trees and any surface that is below freezing.

30 Sentence structure

Although their structure can vary widely, sentences in English generally flow from subject to verb to object or complement: *Bears eat fish.* This section focuses on the major challenges that multilingual students face when writing sentences in English. For more details on the parts of speech and the elements of sentences, consult sections 46–49.

hackerhandbooks.com/bedhandbook

C Multilingual/ESL > Exercises: 29–3 to 29–6 Multilingual/ESL > LearningCurve: Articles and nouns for multilingual writers



Subject in every sentence

.com

387

ESL 30b

30a Use a linking verb between a subject and its complement.

Some languages, such as Russian and Turkish, do not use linking verbs (*is, are, was, were*) between subjects and complements (nouns or adjectives that rename or describe the subject). Every English sentence, however, must include a verb. For more on linking verbs, see 27e.

- Jim intelligent.
 - are
- Many streets in San Francisco very steep.

30b Include a subject in every sentence.

Some languages, such as Spanish and Japanese, do not require a subject in every sentence. Every English sentence, however, needs a subject. Commands are an exception: The subject *you* is understood but not present in the sentence ([*You*] *Give me the book*).

She seems
 Your aunt is very energetic. Seems young for her age.

The word it is used as the subject of a sentence describing the weather or temperature, stating the time, indicating distance, or suggesting an environmental fact.

```
It is

Is raining in the valley and snowing in the mountains.

It is

Is 9:15 a.m.

A
```

In most English sentences, the subject appears before the verb. Some sentences, however, are inverted: The subject comes after the verb. In these sentences, a placeholder called an *expletive* (*there* or it) often comes before the verb.





EXP V r — S — _____ S ____

There are many people here today. (Many people are here today.)

There is

FSI 30c

388

Is an apple pie in the refrigerator.

there are

As you know, many religious sects in India.

Notice that the verb agrees with the subject that follows it: apple pie is, sects are. (See 21g.)

Sometimes an inverted sentence has an infinitive (to work) or a noun clause (that she is intelligent) as the subject. In such sentences, the placeholder *it* is needed before the verb. (Also see 48b and 48e.)

EXP V

It is important to study daily. (To study daily is important.)

it Because the road is flooded, is necessary to change our route.

TIP: The words *here* and *there* are not used as subjects. When they mean "in this place" (here) or "in that place" (there), they are adverbs, which are never subjects.

T†

there. I just returned from Japan. There is very beautiful/

This school

that school

Here offers a master's degree in physical therapy; there has

only a bachelor's program.

30c Do not use both a noun and a pronoun to perform the same grammatical function in a sentence.

English does not allow a subject to be repeated in its own clause.

The doctor she advised me to cut down on salt.

The pronoun she cannot repeat the subject, doctor.



Do not add a pronoun even when a word group comes between the subject and the verb.

▶ The watch that I lost on vacation it was in my backpack.

The pronoun *it* cannot repeat the subject, *watch*.

Some languages allow "topic fronting," placing a word or phrase (a "topic") at the beginning of a sentence and following it with an independent clause that explains something about the topic. This form is not allowed in English because the sentence seems to start with one subject but then introduces a new subject in an independent clause.

INCORRECT The seeds I planted them last fall.

The sentence can be corrected by bringing the topic (*seeds*) into the independent clause.

The seeds
 The seeds I planted them last fall.

30d Do not repeat a subject, an object, or an adverb in an adjective clause.

Adjective clauses begin with relative pronouns (*who*, *whom*, *whose*, *which*, *that*) or relative adverbs (*when*, *where*). Relative pronouns usually serve as subjects or objects in the clauses they introduce; another word in the clause cannot serve the same function. Relative adverbs should not be repeated by other adverbs later in the clause.

The cat ran under the car that was parked on the street.

▶ The cat ran under the car that it was parked on the street.

The relative pronoun *that* is the subject of the adjective clause, so the pronoun *it* cannot be added as a subject.

www.ebook777.com



Myrna enjoyed the investment seminars that she attended

them last week.

(S ==

ESL 30d

free e

390

The relative pronoun *that* is the object of the verb *attended*. The pronoun *them* cannot also serve as an object.

Sometimes the relative pronoun is understood but not present in the sentence. In such cases, do not add another word with the same function as the omitted pronoun.

Myrna enjoyed the investment seminars she attended them

last week.

The relative pronoun *that* is understood after *seminars* even though it is not present in the sentence.

If the clause begins with a relative adverb, do not use another adverb with the same meaning later in the clause.

▶ The office where I work there is one hour from the city.

The adverb there cannot repeat the relative adverb where.

EXERCISE 30-1 In the following sentences, add needed subjects or expletives and delete any repeated subjects, objects, or adverbs. Answers appear in the back of the book. *More practice:* \bigcirc \checkmark

The new geology professor is the one whom we saw him on TV.

- a. Are some cartons of ice cream in the freezer.
- b. I don't use the subway because am afraid.
- c. The prime minister she is the most popular leader in my country.
- d. We tried to get in touch with the same manager whom we spoke to him earlier.
- e. Recently have been a number of earthquakes in Turkey.

hackerhandbooks.com/bedhandbook

C Multilingual/ESL > Exercises: 30–2 and 30–3

Multilingual/ESL > LearningCurve: Sentence structure for multilingual writers



Mixed constructions with although or because

7.com

391

ESL 30e

30e Avoid mixed constructions beginning with *although* or *because*.

A word group that begins with *although* cannot be linked to a word group that begins with *but* or *however*. The result is an error called a *mixed construction* (see also 11a). Similarly, a word group that begins with *because* cannot be linked to a word group that begins with *so* or *therefore*.

If you want to keep *although* or *because*, drop the other linking word.

Although Nikki Giovanni is best known for her poetry for

adults, but she has written several books for children.

▶ Because German and Dutch are related languages, therefore

tourists from Berlin can usually read a few signs in

Amsterdam.

If you want to keep the other linking word, omit *although* or *because*.

- Although Nikki Giovanni is best known for her poetry for adults, but she has written several books for children.

For advice about using commas and semicolons with linking words, see 32a and 34b.

www.ebook777.com

Sentence structure

(S =

ESL 30f

tree e

392

30f Do not place an adverb between a verb and its direct object.

Adverbs modifying verbs can appear in various positions: at the beginning or end of a sentence, before or after a verb, or between a helping verb and its main verb.

Slowly, we drove along the rain-slick road.

Mia handled the teapot very carefully.

Martin always wins our tennis matches.

Christina is rarely late for our lunch dates.

My daughter has often spoken of you.

The election results were being *closely* followed by analysts.

However, an adverb cannot appear between a verb and its direct object.

carefully

Mother wrapped carefully the gift.

The adverb *carefully* cannot appear between the verb, *wrapped*, and its direct object, *the gift*.

EXERCISE 30-4 Edit the following sentences for proper sentence structure. If a sentence is correct, write "correct" after it. Possible revisions appear in the back of the book. *More practice:* C

She peeled slowly the banana.

- a. Although freshwater freezes at 32 degrees Fahrenheit, however ocean water freezes at 28 degrees Fahrenheit.
- Because we switched cable packages, so our channel lineup has changed.

hackerhandbooks.com/bedhandbook

C Multilingual/ESL > Exercises: 30–5 and 30–6

Multilingual/ESL > LearningCurve: Sentence structure for multilingual writers



30g Present and past participles

//.com

FSI

- The competitor mounted confidently his skateboard. C.
- d. My sister performs well the legong, a Balinese dance.
- Because product development is behind schedule, we will have e. to launch the product next spring.

30g Distinguish between present participles and past participles used as adjectives.

Both present and past participles may be used as adjectives. The present participle always ends in -ing. Past participles usually end in -ed, -d, -en, -n, or -t. (See 27a.)

PRESENT PARTICIPLES	confusing, speaking, boring
PAST PARTICIPLES	confused, spoken, bored

Like all other adjectives, participles can come before nouns; they also can follow linking verbs, in which case they describe the subject of the sentence. (See 47b.)

Use a present participle to describe a person or thing causing or stimulating an experience.

The *boring lecture* put us to sleep. [The lecture caused boredom.]

Use a past participle to describe a person or thing undergoing an experience.

The audience was bored and restless. [The audience experienced boredom.]

Participles that describe emotions or mental states often cause the most confusion.

annoying/annoyed boring/bored confusing/confused depressing/depressed exciting/excited

exhausting/exhausted fascinating/fascinated frightening/frightened satisfying/satisfied surprising/surprised







Sentence structure

EXERCISE 30-7 Edit the following sentences for proper use of present and past participles. If a sentence is correct, write "correct" after it. Answers appear in the back of the book. *More practice:*

excited

Danielle and Monica were very exciting to be going to a

Broadway show for the first time.

- a. Listening to everyone's complaints all day was irritated.
- b. The long flight to Singapore was exhausted.
- c. His skill at chess is amazing.
- d. After a great deal of research, the scientist made a fascinated discovery.
- e. Surviving that tornado was one of the most frightened experiences I've ever had.

30h Place cumulative adjectives in an appropriate order.

Adjectives usually come before the nouns they modify and may also come after linking verbs. (See 46d and 47b.)

ADJ N V ADJ

Janine wore a new necklace. Janine's necklace was new.

Cumulative adjectives, which cannot be joined by the word *and* or separated by commas, must come in a particular order. If you use cumulative adjectives before a noun, see the chart on page 395. The chart is only a guide; don't be surprised if you encounter exceptions. (See also 33d.)

stained red plastic

My dorm room has only a desk and a plastic red stained chair.

hackerhandbooks.com/bedhandbook

C Multilingual/ESL > Exercises: 30-8 and 30-9

Multilingual/ESL > LearningCurve: Sentence structure for multilingual writers



30h 395

ESL

7.com

Order of cumulative adjectives

Ord	er of cumulative adjectives	
FIRST	ARTICLE OR OTHER NOUN MARKER a, an, the, her, Joe's, two, many, some	
	EVALUATIVE WORD attractive, dedicated, delicious, ugly, disgusting	
	SIZE large, enormous, small, little	
	LENGTH OR SHAPE long, short, round, square	
	AGE new, old, young, antique	
	COLOR yellow, blue, crimson	
	NATIONALITY French, Peruvian, Vietnamese	
	RELIGION Catholic, Protestant, Jewish, Muslim	
♦	MATERIAL silver, walnut, wool, marble	
LAST	NOUN/ADJECTIVE tree (as in <i>tree</i> house), kitchen (as in <i>kitchen</i> table)	
THE NOUN MODIFIED house, coat, bicycle, bread, woman, coin		
My large blue wool coat is in the attic.		

EXERCISE 30-10 Using the chart on this page as necessary, arrange the following modifiers and nouns in their proper order. Answers appear in the back of the book. More practice: C

two new French racing bicycles new, French, two, bicycles, racing

- sculptor, young, an, Vietnamese, intelligent а.
- dedicated, a, priest, Catholic b.
- old, her, sweater, blue, wool C.
- delicious, Joe's, Scandinavian, bread d.
- many, boxes, jewelry, antique, beautiful e.

hackerhandbooks.com/bedhandbook

C Multilingual/ESL > Exercises: 30–11 and 30–12

Multilingual/ESL > LearningCurve: Sentence structure for multilingual writers





Prepositions and idiomatic expressions

31 Prepositions and idiomatic expressions

31a Become familiar with prepositions that show time and place.

The most frequently used prepositions in English are *at*, *by*, *for*, *from*, *in*, *of*, *on*, *to*, and *with*. Prepositions can be difficult to master because the differences among them are subtle and idiomatic. The chart on page 398 is limited to three troublesome prepositions that show time and place: *at*, *on*, and *in*.

Not every possible use is listed in the chart, so don't be surprised when you encounter exceptions and idiomatic uses that you must learn one at a time. For example, in English a person rides *in* a car but *on* a bus, plane, train, or subway.

at

My first class starts on 8:00 a.m.

on

▶ The farmers go to market in Wednesday.

EXERCISE 31–1 In the following sentences, replace prepositions that are not used correctly. You may need to refer to the chart on page 398. If a sentence is correct, write "correct" after it. Answers appear in the back of the book. *More practice*:

The play begins on 7:20 p.m.

- a. Whenever we eat at the Centerville Café, we sit at a small table on the corner of the room.
- b. In the 1990s, entrepreneurs created new online businesses in record numbers.

hackerhandbooks.com/bedhandbook

C Multilingual/ESL > Exercises: 31-2 and 31-3



,COM

397

FSI **31b**

Noun after a preposition

- In Thursday, Nancy will attend her first home repair class at the C. community center.
- d. Alex began looking for her lost mitten in another location.
- We decided to go to a restaurant because there was no fresh e. food on the refrigerator.

31b Use nouns (including -ing forms) after prepositions.

In a prepositional phrase, use a noun (not a verb) after the preposition. Sometimes the noun will be a gerund, the -ing verb form that functions as a noun (see 48b).

saving Our student government is good at save money.

Distinguish between the preposition to and the infinitive marker to. If to is a preposition, it should be followed by a noun or a gerund.

helping We are dedicated to help the poor.

If to is an infinitive marker, it should be followed by the base form of the verb.

hel⊅ We want to helping the poor.

To test whether to is a preposition or an infinitive marker, insert a word that you know is a noun after the word to. If the noun makes sense in that position, to is a preposition. If the noun does not make sense after to, then to is an infinitive marker.

Zoe is addicted to _____ They are planning to _____

In the first sentence, a noun (such as *magazines*) makes sense after to, so to is a preposition and should be followed by a noun or a gerund: Zoe is addicted to magazines. Zoe is addicted to running.



Prepositions and idiomatic expressions

(S ==>

free e

398

ESL 31c

At, on, and in to show time and place	
Showing time	
AT	at a specific time: at 7:20, at dawn, at dinner
ON	on a specific day or date: on Tuesday, on June 4
IN	<i>in</i> a part of a 24-hour period: <i>in</i> the afternoon, <i>in</i> the daytime [but <i>at</i> night]
	in a year or month: in 2008, in July
	in a period of time: finished in three hours
Showing place	
AT	at a meeting place or location: at home, at the club
	at the edge of something: sitting at the desk
	at the corner of something: turning at the intersection
	at a target: throwing the snowball at Lucy
ON	on a surface: placed on the table, hanging on the wall
	on a street: the house on Spring Street
	on an electronic medium: on television, on the Internet
IN	in an enclosed space: in the garage, in an envelope
	in a geographic location: in San Diego, in Texas
	<i>in</i> a print medium: <i>in</i> a book, <i>in</i> a magazine

In the second sentence, a noun (such as *magazines*) does not make sense after *to*, so *to* is an infinitive marker and must be followed by the base form of the verb: They are planning *to build* a new school.

31c Become familiar with common adjective + preposition combinations.

Some adjectives appear only with certain prepositions. These expressions are idiomatic and may be different from the combinations used in your native language.



.com

399

FSL 31d

Verb + preposition combinations

to Paula is married with Ion.

Check an ESL dictionary for combinations that are not listed in the chart at the bottom of this page.

31d Become familiar with common verb + preposition combinations.

on

Many verbs and prepositions appear together in idiomatic phrases. Pay special attention to the combinations that are different from the combinations used in your native language.

Your success depends of your effort.

Check an ESL dictionary for combinations that are not listed in the chart on page 400.

Adjective + preposition combinations				
Adjective + pre accustomed to addicted to afraid of angry with ashamed of aware of committed to	connected to covered with dedicated to devoted to different from engaged in engaged to	guilty of interested in involved in involved with known as known for made of (<i>or</i>	preferable to proud of responsible for satisfied with scared of similar to tired of	
concerned about concerned with	excited about familiar with full of	made from) married to opposed to	tired of worried about	

www.ebook777.com

Prepositions and idiomatic expressions

Verb + preposition combinations

free e

400

ESL **31d**

agree with	compare with	forget about	speak to (or
apply to	concentrate on	happen to	speak with)
approve of	consist of	hope for	stare at
arrive at	count on	insist on	succeed at
arrive in	decide on	listen to	succeed in
ask for	depend on	participate in	take advantage of
believe in	differ from	rely on	take care of
belong to	disagree with	reply to	think about
0	0		think of
care about	dream about	respond to	11 f
care for	dream of	result in	wait for
compare to	feel like	search for	wait on

PART VII

Punctuation

- 32 The comma 402
- 33 Unnecessary commas 417
- 34 The semicolon 422
- 35 The colon 427
- 36 The apostrophe 429
- 37 Quotation marks 434
- **38** End punctuation 442
- 39 Other punctuation marks 444

401



32 The comma

The comma was invented to help readers. Without it, sentence parts can collide into one another unexpectedly, causing misreadings.

CONFUSING	If you cook Elmer will do the dishes.
CONFUSING	While we were eating a rattlesnake approached our campsite.

Add commas in the logical places (after *cook* and *eating*), and suddenly all is clear. No longer is Elmer being cooked, the rattlesnake being eaten.

Various rules have evolved to prevent such misreadings and to speed readers along through complex grammatical structures. Those rules are detailed in this section. (Section 33 explains when not to use commas.)

32a Use a comma before a coordinating conjunction joining independent clauses.

When a coordinating conjunction connects two or more independent clauses — word groups that could stand alone as separate sentences — a comma must precede the conjunction. There are seven coordinating conjunctions in English: *and*, *but*, *or*, *nor*, *for*, *so*, and *yet*.

A comma tells readers that one independent clause has come to a close and that another is about to begin.

▶ The department sponsored a seminar on college survival

skills, and it also hosted a barbecue for new students. \bigwedge



Introductory clauses or phrases

EXCEPTION: If the two independent clauses are short and there is no danger of misreading, the comma may be omitted.

The plane took off and we were on our way.

TIP: As a rule, do *not* use a comma with a coordinating conjunction that joins only two words, phrases, or subordinate clauses. (See 33a. See also 32c for commas with coordinating conjunctions joining three or more elements.)

A good money manager controls expenses/and invests

surplus dollars to meet future needs.

The word group following *and* is not an independent clause; it is the second half of a compound predicate (*controls . . . and invests*).

32b Use a comma after an introductory clause or phrase.

The most common introductory word groups are clauses and phrases functioning as adverbs. Such word groups usually tell when, where, how, why, or under what conditions the main action of the sentence occurred. (See 48a, 48b, and 48e.)

A comma tells readers that the introductory clause or phrase has come to a close and that the main part of the sentence is about to begin.

▶ When Irwin was ready to iron, his cat tripped on the cord.

Without the comma, readers may think that Irwin is ironing his cat. The comma signals that *his cat* is the subject of a new clause, not part of the introductory one.

EXCEPTION: The comma may be omitted after a short adverb clause or phrase if there is no danger of misreading. *In no time we were at 2,800 feet.*



Sentences also frequently begin with participial phrases that function as adjectives, describing the noun or pronoun immediately following them. The comma tells readers that they are about to learn the identity of the person or thing described; therefore, the comma is usually required even when the phrase is short. (See 48b.)

Buried under layers of younger rocks, the earth's oldest

rocks contain no fossils.

NOTE: Other introductory word groups include transitional expressions and absolute phrases (see 32f).

EXERCISE 32-1 Add or delete commas where necessary in the following sentences. If a sentence is correct, write "correct" after it. Answers appear in the back of the book. *More practice:* \bigcirc

Because we had been saving molding for a few weeks, we had

enough wood to frame all thirty paintings.

- a. Alisa brought the injured bird home, and fashioned a splint out of Popsicle sticks for its wing.
- Considered a classic of early animation *The Adventures of Prince Achmed* used hand-cut silhouettes against colored backgrounds.
- c. If you complete the evaluation form and return it within two weeks you will receive a free breakfast during your next stay.
- d. After retiring from the New York City Ballet in 1965, legendary dancer Maria Tallchief went on to found the Chicago City Ballet.
- e. Roger had always wanted a handmade violin but he couldn't afford one.

EXERCISE 32-2 Add or delete commas where necessary in the following sentences (p. 405). If a sentence is correct, write "correct" after it. Answers appear in the back of the book. *More practice:* \bigcirc

hackerhandbooks.com/bedhandbook

- Punctuation > Exercises: 32–3, 32–4, 32–13 to 32–17 (comma review)
- Punctuation > LearningCurve: Commas





Items in a series

The car had been sitting idle for a month, so the battery was

completely dead.

- J. R. R. Tolkien finished writing his draft of The Lord of the Rings a. triloav in 1949 but the first book in the series wasn't published until 1954.
- In the first two minutes of its ascent the space shuttle had broken the b. sound barrier and reached a height of over twenty-five miles.
- German shepherds can be gentle guide dogs or they can be c. fierce attack dogs.
- Some former professional cyclists admit that the use of d. performance-enhancing drugs is widespread in cycling but they argue that no rider can be competitive without doping.
- e. As an intern, I learned most aspects of the broadcasting industry but I never learned about fundraising.

32c Use a comma between all items in a series.

When three or more items are presented in a series, those items should be separated from one another with commas. Items in a series may be single words, phrases, or clauses.

Langston Hughes's poetry is concerned with racial pride,

social justice, and the diversity of the African American experience.

Although some writers view the last comma in a series as optional, most experts advise using the comma because its omission can result in ambiguity or misreading.

▶ My uncle willed me all of his property, houses, and boats.

Did the uncle will his property and houses and boats - or simply his property, consisting of houses and boats? If the former meaning is intended, a comma is necessary to prevent ambiguity.







32d Use a comma between coordinate adjectives not joined with *and*. Do not use a comma between cumulative adjectives.

When two or more adjectives each modify a noun separately, they are coordinate.

Roberto is a warm, gentle, affectionate father.

If the adjectives can be joined with *and*, the adjectives are coordinate, so you should use commas: *warm* and *gentle* and *affectionate* (*warm*, *gentle*, *affectionate*).

Adjectives that do not modify the noun separately are cumulative.

Three large gray shapes moved slowly toward us.

Beginning with the adjective closest to the noun *shapes*, these modifiers lean on one another, piggyback style, with each modifying a larger word group. *Gray* modifies *shapes*, *large* modifies *gray shapes*, and *three* modifies *large gray shapes*. Cumulative adjectives cannot be joined with *and* (not *three* and *large* and *gray shapes*).

COORDINATE ADJECTIVES

Should patients with severe, irreversible brain damage be nut on life support systems?

Adjectives are coordinate if they can be connected with *and*: *severe and irreversible*.

CUMULATIVE ADJECTIVES

▶ Ira ordered a rich/ chocolate/ layer cake.

Ira didn't order a cake that was rich and chocolate and layer. He ordered a *layer cake* that was *chocolate*, a *chocolate layer cake* that was *rich*.



,COM

32d

Coordinate adjectives

EXERCISE 32-5 Add or delete commas where necessary in the following sentences. If a sentence is correct, write "correct" after it. Answers appear in the back of the book. More practice: 🕒 🏹

We gathered our essentials, took off for the great outdoors,

and ignored the fact that it was Friday the 13th.

- a. The cold impersonal atmosphere of the university was unbearable.
- An ambulance threaded its way through police cars, fire trucks b. and irate citizens.
- C. The *1812 Overture* is a stirring, magnificent piece of music.
- d. After two broken arms, three cracked ribs and one concussion, Ken guit the varsity football team.
- My cat's pupils had constricted to small black shining slits. e.

EXERCISE 32-6 Add or delete commas where necessary in the following sentences. If a sentence is correct, write "correct" after it. Answers appear in the back of the book. More practice: C

Good social workers excel in patience, diplomacy, and

positive thinking.

- a. NASA's rovers on Mars are equipped with special cameras that can take close-up high-resolution pictures of the terrain.
- b. A baseball player achieves the triple crown by having the highest batting average, the most home runs, and the most runs batted in during the regular season.
- If it does not get enough sunlight, a healthy green lawn can turn c. into a shriveled brown mess within a matter of days.
- Love, vengeance, greed and betrayal are common themes in d. Western literature.
- Many experts believe that shark attacks on surfers are a result of e. the sharks' mistaking surfboards for small, injured seals.

hackerhandbooks.com/bedhandbook

Punctuation > Exercises: 32-7, 32-8, 32-13 to 32-17 (comma review)

Punctuation > LearningCurve: Commas



32e Use commas to set off nonrestrictive (nonessential) elements. Do not use commas to set off restrictive (essential) elements.

The comma

Certain word groups that modify nouns or pronouns can be restrictive or nonrestrictive—that is, essential or not essential to the meaning of a sentence. These word groups are usually adjective clauses, adjective phrases, or appositives.

Restrictive elements

32e

free

408

A restrictive element defines or limits the meaning of the word it modifies; it is therefore essential to the meaning of the sentence and is not set off with commas. If you remove a restrictive modifier from a sentence, the meaning changes significantly, becoming more general than you intended.

RESTRICTIVE (NO COMMAS)

The campers need clothes that are durable.

Scientists who study the earth's structure are called geologists.

The first sentence does not mean that the campers need clothes in general. The intended meaning is more limited: The campers need durable clothes. The second sentence does not mean that scientists in general are called geologists; only those scientists who specifically study the earth's structure are called geologists. The italicized word groups are essential and are therefore not set off with commas.

Nonrestrictive elements

A nonrestrictive modifier describes a noun or pronoun whose meaning has already been clearly defined or limited. Because the modifier contains nonessential or parenthetical information, it is set off with commas. If you remove a nonrestrictive element from a sentence, the meaning does not change dramatically. Some meaning may be lost, but the defining characteristics of the person or thing described remain the same.





Nonrestrictive elements

NONRESTRICTIVE (WITH COMMAS)

The campers need sturdy shoes, which are expensive.

The scientists, who represented eight different universities, met to review applications for the prestigious Advancements in Science Award.

In the first sentence, the campers need sturdy shoes, and the shoes happen to be expensive. In the second sentence, the scientists met to review applications for the award; that they represented eight different universities is informative but not critical to the meaning of the sentence. The nonessential information in both sentences is set off with commas.

NOTE: Often it is difficult to tell whether a word group is restrictive or nonrestrictive without seeing it in context and considering the writer's meaning. Both of the following sentences are grammatically correct, but their meaning is slightly different.

The dessert made with fresh raspberries was delicious.

The dessert, made with fresh raspberries, was delicious.

In the first example, the phrase made with fresh raspberries tells readers which of two or more desserts the writer is referring to. In the example with commas, the phrase merely adds information about one dessert.

Adjective clauses

Adjective clauses are patterned like sentences, containing subjects and verbs, but they function within sentences as modifiers of nouns or pronouns. They always follow the word they modify, usually immediately. Adjective clauses begin with a relative pronoun (who, whom, whose, which, that) or with a relative adverb (where, when). (See also 48e.)

Nonrestrictive adjective clauses are set off with commas; restrictive adjective clauses are not.

ks ==> www.ebook777.com

The comma

NONRESTRICTIVE CLAUSE (WITH COMMAS)

Ed's house, which is located on thirteen acres, was

completely furnished with bats in the rafters and mice in

the kitchen.

, 32e

410

The adjective clause *which is located on thirteen acres* does not restrict the meaning of *Ed's house*; the information is nonessential and is therefore set off with commas.

RESTRICTIVE CLAUSE (NO COMMAS)

▶ The giant panda/ that was born at the San Diego Zoo in

2003/ was sent to China in 2007.

Because the adjective clause *that was born at the San Diego Zoo in 2003* identifies one particular panda out of many, the information is essential and is therefore not set off with commas.

NOTE: Use *that* only with restrictive (essential) clauses. Many writers prefer to use *which* only with nonrestrictive (nonessential) clauses, but usage varies.

Adjective phrases

Prepositional or verbal phrases functioning as adjectives may be restrictive or nonrestrictive. Nonrestrictive phrases are set off with commas; restrictive phrases are not.

NONRESTRICTIVE PHRASE (WITH COMMAS)

► The helicopter, with its million-candlepower spotlight

illuminating the area, circled above.

The *with* phrase is nonessential because its purpose is not to specify which of two or more helicopters is being discussed. The phrase is not required for readers to understand the meaning of the sentence.



.com

Nonrestrictive elements

RESTRICTIVE PHRASE (NO COMMAS)

One corner of the attic was filled with newspapers, dating

from the early 1900s.

Dating from the early 1900s restricts the meaning of newspapers, so the comma should be omitted.

Appositives

An appositive is a noun or noun phrase that renames a nearby noun. Nonrestrictive appositives are set off with commas; restrictive appositives are not.

NONRESTRICTIVE APPOSITIVE (WITH COMMAS)

Darwin's most important book, On the Origin of Species,

was the result of many years of research.

Most important restricts the meaning to one book, so the appositive On the Origin of Species is nonrestrictive and should be set off with commas.

RESTRICTIVE APPOSITIVE (NO COMMAS)

The song/"Viva la Vida/" was blasted out of huge

amplifiers at the concert.


Once they've read song, readers still don't know precisely which song the writer means. The appositive following song restricts its meaning, so the appositive should not be set off with commas.

EXERCISE 32-9 Add or delete commas where necessary in the following sentences (p. 412). If a sentence is correct, write "correct" after it. Answers appear in the back of the book. More practice: 😫 🗹

hackerhandbooks.com/bedhandbook

C Punctuation > Exercises: 32–10, 32–13 to 32–17 (comma review)

Punctuation > LearningCurve: Commas



www.ebook777.com

The comma

My sister, who plays center on the Sparks, now lives at

The Sands, a beach house near Los Angeles.

- a. Choreographer Alvin Ailey's best-known work *Revelations* is more than just a crowd-pleaser.
- b. Twyla Tharp's contemporary ballet *Push Comes to Shove* was made famous by the Russian dancer Baryshnikov. [*Tharp has written more than one contemporary ballet.*]
- c. The glass sculptor sifting through hot red sand explained her technique to the other glassmakers. [*There is more than one glass sculptor.*]
- d. A member of an organization, that provides job training for teens, was also appointed to the education commission.
- e. Brian Eno who began his career as a rock musician turned to meditative compositions in the late 1970s.

32f Use commas to set off transitional and parenthetical expressions, absolute phrases, and word groups expressing contrast.

Transitional expressions

Transitional expressions serve as bridges between sentences or parts of sentences. They include conjunctive adverbs such as *however*, *therefore*, and *moreover* and transitional phrases such as *for example, as a matter of fact*, and *in other words*. (For complete lists of these expressions, see 34b.)

When a transitional expression appears between independent clauses in a compound sentence, it is preceded by a semicolon and is usually followed by a comma. (See 34b.)

Minh did not understand our language; moreover, he was

unfamiliar with our customs.



Transitions, parenthetical expressions, etc.

When a transitional expression appears at the beginning of a sentence or in the middle of an independent clause, it is usually set off with commas.

Natural foods are not always salt free; celery, for example, contains more sodium than most people think.

EXCEPTION: If a transitional expression blends smoothly with the rest of the sentence, calling for little or no pause in reading, it does not need to be set off with a comma. Expressions such as *also, at least, certainly, consequently, indeed, of course, moreover, no doubt, perhaps, then,* and *therefore* do not always call for a pause.

Alice's bicycle is broken; therefore you will need to borrow Sue's.

Parenthetical expressions

Expressions that are distinctly parenthetical, providing only supplemental information, should be set off with commas. They interrupt the flow of a sentence or appear at the end as afterthoughts.

Evolution, as far as we know, doesn't work this way.

Absolute phrases

An absolute phrase, which modifies the whole sentence, usually consists of a noun followed by a participle or participial phrase. (See 48d.) Absolute phrases may appear at the beginning or at the end of a sentence and should be set off with commas.

ABSOLUTE PHRASE

The sun appearing for the first time in a week, we were at last able to begin the archaeological dig.

Elvis Presley made music industry history in the 1950s, his

records having sold more than ten million copies.



(S ==> WWW.ebook777.com The comma

NOTE: Do not insert a comma between the noun and the participle in an absolute construction.

The next contestant/being five years old, the host adjusted

the height of the microphone.

Word groups expressing contrast

Sharp contrasts beginning with words such as *not*, *never*, and *unlike* are set off with commas.

Unlike Robert, Celia loved dance contests.

32g Use commas to set off nouns of direct address, the words *yes* and *no*, interrogative tags, and mild interjections.

- ► Forgive me, Angela, for forgetting your birthday.
- ► The film was faithful to the book, wasn't it?

32h Use commas with expressions such as *he said* to set off direct quotations.

▶ In his "Letter from Birmingham Jail," Martin Luther

King Jr. wrote, "We know through painful experience that freedom is never voluntarily given by the oppressor; it

must be demanded by the oppressed" (225).

See 37 on the use of quotation marks and pages 594–95 on citing literary sources in MLA style.



.com

Dates, addresses, titles, numbers

32i Use commas with dates, addresses, titles, and numbers.

Dates

In dates, set off the year with a pair of commas.

• On December 12, 1890, orders were sent out for the arrest \bigwedge^{\land} of Sitting Bull.

EXCEPTIONS: Commas are not needed if the date is inverted or if only the month and year are given: 15 April 2009; January 2008.

Addresses

The elements of an address or a place name are separated with commas. A zip code, however, is not preceded by a comma.

Please send the package to Greg Tarvin at 708 Spring

```
Street, Washington, IL 61571.
```

Titles

If a title follows a name, set off the title with a pair of commas.

Ann Hall, MD, has been appointed to the board of trustees.

Numbers

In numbers more than four digits long, use commas to separate the numbers into groups of three, starting from the right. In numbers four digits long, a comma is optional.

```
3,500 [or 3500] 100,000 5,000,000
```

EXCEPTIONS: Do not use commas in street numbers, zip codes, telephone numbers, or years with four or fewer digits.



www.ebook777.com

EXERCISE 32–11 This exercise covers the major uses of the comma described in 32a–32e. Add or delete commas where necessary. If a sentence is correct, write "correct" after it. Answers appear in the back of the book. *More practice:* **C**

Even though our brains actually can't focus on two tasks

at a time, many people believe they can multitask.

- a. Cricket which originated in England is also popular in Australia, South Africa and India.
- b. At the sound of the starting pistol the horses surged forward toward the first obstacle, a sharp incline three feet high.
- c. After seeing an exhibition of Western art Gerhard Richter escaped from East Berlin, and smuggled out many of his notebooks.
- d. Corrie's new wet suit has an intricate, blue pattern.
- e. We replaced the rickety, old, spiral staircase with a sturdy, new ladder.

EXERCISE 32–12 This exercise covers all uses of the comma. Add or delete commas where necessary in the following sentences. If a sentence is correct, write "correct" after it. Answers appear in the back of the book. *More practice*:

"Yes, dear, you can have dessert," my mother said. \bigwedge

- a. On January 15, 2012 our office moved to 29 Commonwealth Avenue, Mechanicsville VA 23111.
- b. The coach having bawled us out thoroughly, we left the locker room with his harsh words ringing in our ears.
- c. Ms. Carlson you are a valued customer whose satisfaction is very important to us.
- d. Mr. Mundy was born on July 22, 1939 in Arkansas, where his family had lived for four generations.
- e. Her board poised at the edge of the half-pipe, Nina waited her turn to drop in.

hackerhandbooks.com/bedhandbook

Punctuation > Exercises: 32–13 to 32–17 (comma review)

Punctuation > LearningCurve: Commas



7.com

33b

No comma between a verb and its subject or object

33 Unnecessary commas

Many common misuses of the comma result from a misunderstanding of the major comma rules presented in 32.

33a Do not use a comma with a coordinating conjunction that joins only two words, phrases, or subordinate clauses.

Though a comma should be used before a coordinating conjunction joining independent clauses (see 32a) or with a series of three or more elements (see 32c), these rules should not be extended to other compound word groups.

Ron discovered a leak/ and came back to fix it.

The coordinating conjunction and links two verbs in a compound predicate: discovered and came.

▶ We knew that she had won, but that the election was close.

The coordinating conjunction but links two subordinate clauses, each beginning with that.

33b Do not use a comma to separate a verb from its subject or object.

A sentence should flow from subject to verb to object without unnecessary pauses. Commas may appear between these major sentence elements only when a specific rule calls for them.



Unnecessary commas

Zoos large enough to give the animals freedom to roam/

are becoming more popular.

33c

418

The comma should not separate the subject, *Zoos*, from the verb, *are becoming*.

33c Do not use a comma before the first or after the last item in a series.

Though commas are required between items in a series (32c), do not place them either before or after the whole series.

 Other causes of asthmatic attacks are, stress, change in temperature, and cold air

temperature, and cold air.

Ironically, even novels that focus on horror, evil, and

alienation/often have themes of spiritual renewal and

redemption as well.

33d Do not use a comma between cumulative adjectives, between an adjective and a noun, or between an adverb and an adjective.

Commas are required between coordinate adjectives (those that can be joined with *and*), but they do not belong between cumulative adjectives (those that cannot be joined with *and*). (For a full discussion, see 32d.)

▶ In the corner of the closet, we found an old / maroon hatbox.

A comma should never be used between an adjective and the noun that follows it.

▶ It was a senseless, dangerous / mission.



Before concluding adverbial elements

7.com

419

33f

Nor should a comma be used between an adverb and an adjective that follows it.

▶ The Hillside is a good home for severely, disturbed youths.

33e Do not use commas to set off restrictive elements.

Restrictive elements are modifiers or appositives that restrict the meaning of the nouns they follow. Because they are essential to the meaning of the sentence, they are not set off with commas. (For a full discussion of restrictive and nonrestrictive elements, see 32e.)

Drivers/ who think they own the road/ make cycling a

dangerous sport.

The modifier *who think they own the road* restricts the meaning of *Drivers* and is essential to the meaning of the sentence. Putting commas around the *who* clause falsely suggests that all drivers think they own the road.

Margaret Mead's book/ Coming of Age in Samoa/ stirred up

considerable controversy when it was published in 1928.

Since Mead wrote more than one book, the appositive contains information essential to the meaning of the sentence.

33f Do not use a comma to set off a concluding adverb clause that is essential for meaning.

When adverb clauses introduce a sentence, they are nearly always followed by a comma (see 32b). When they conclude a sentence, however, they are not set off by commas if their content is essential to the meaning of the earlier part of the sentence. Adverb clauses beginning with *after*, *as soon as*, *because*, *before*, *if*, *since*, *unless*, *until*, and *when* are usually essential.



Don't visit Paris at the height of the tourist season/ unless

you have booked hotel reservations.

Without the *unless* clause, the meaning of the sentence might at first seem broader than the writer intended.

When a concluding adverb clause is nonessential, it should be preceded by a comma. Clauses beginning with *although*, *even though*, *though*, and *whereas* are usually nonessential.

The lecture seemed to last only a short time, although the

clock said it had gone on for more than an hour.

33g Do not use a comma after a phrase that begins an inverted sentence.

Though a comma belongs after most introductory phrases (see 32b), it does not belong after phrases that begin an inverted sentence. In an inverted sentence, the subject follows the verb, and a phrase that ordinarily would follow the verb is moved to the beginning (see 47c).

• At the bottom of the hill / sat the stubborn mule.

33h Avoid other common misuses of the comma.

Do not use a comma in the following situations.

AFTER A COORDINATING CONJUNCTION (AND, BUT, OR, NOR, FOR, SO, YET)

Occasionally TV talk shows are performed live, but/ more

often they are taped.





Other misuses **33h**

7.com

421

AFTER SUCH AS OR LIKE

Shade-loving plants such as begonias, impatiens, and coleus can add color to a shady garden.

AFTER ALTHOUGH

▶ Although/ the air was balmy, the water was cold.

BEFORE A PARENTHESIS

Though Sylvia's ACT score was low/(only 15), her admissions essay was superior.

TO SET OFF AN INDIRECT (REPORTED) OUOTATION

Samuel Goldwyn once said, that a verbal contract isn't worth the paper it's written on.

WITH A QUESTION MARK OR AN EXCLAMATION POINT

"Why don't you try it?/" she coaxed. "You can't do any

worse than the rest of us."

EXERCISE 33-1 Delete any unnecessary commas in the following sentences. If a sentence is correct, write "correct" after it. Answers appear in the back of the book. More practice:

In his Silk Road Project, Yo-Yo Ma incorporates work by

musicians such as, Kayhan Kahlor and Richard Danielpour.

After the morning rains cease, the swimmers emerge from a. their cottages.

hackerhandbooks.com/bedhandbook

Punctuation > Exercises: 33–3 to 33–5



www.ebook777.com

- b. Tricia's first artwork was a bright, blue, clay dolphin.
- Some modern musicians, (trumpeter John Hassell is an example) blend several cultural traditions into a unique sound.
- d. Myra liked hot, spicy foods such as, chili, kung pao chicken, and buffalo wings.
- e. On the display screen, was a soothing pattern of light and shadow.

EXERCISE 33-2 Delete unnecessary commas in the following passage. *More practice:*

Each spring since 1970, New Orleans has hosted the Jazz and Heritage Festival, an event that celebrates the music, food, and culture, of the region. Although, it is often referred to as "Jazz Fest," the festival typically includes a wide variety of musical styles such as, gospel, Cajun, blues, zydeco, and, rock and roll. Famous musicians who have appeared regularly at Jazz Fest, include Dr. John, B. B. King, and Aretha Franklin. Large stages are set up throughout the fairgrounds in a way, that allows up to ten bands to play simultaneously without any sound overlap. Food tents are located throughout the festival, and offer popular, local dishes like crawfish Monica, jambalaya, and fried, green tomatoes. Following Hurricane Katrina in 2005, Jazz Fest revived quickly, and attendance has steadily increased each year. Fans, who cannot attend the festival, still enjoy the music by downloading MP3 files, and watching performances online.

34 The semicolon

The semicolon is used to connect major sentence elements of equal grammatical rank.



,COM

34b

With independent clauses and transitional expressions

34a Use a semicolon between closely related independent clauses not joined with a coordinating conjunction.

When two independent clauses appear in one sentence, they are usually linked with a comma and a coordinating conjunction (and, but, or, nor, for, so, yet). If the clauses are closely related and the relation is clear without a conjunction, they may be linked with a semicolon instead.

In film, a low-angle shot makes the subject look powerful; a high-angle shot does just the opposite.

A semicolon must be used whenever a coordinating conjunction has been omitted between independent clauses. To use merely a comma creates a type of run-on sentence known as a *comma splice*. (See 20.)

▶ In 1800, a traveler needed six weeks to get from New York

to Chicago/; in 1860, the trip by train took only two days.

34b Use a semicolon between independent clauses linked with a transitional expression.

Transitional expressions include conjunctive adverbs and transitional phrases.

CONJUNCTIVE ADVERBS

accordingly	furthermore	moreover	still
also	hence	nevertheless	subsequently
anyway	however	next	then
besides	incidentally	nonetheless	therefore
certainly	indeed	now	thus
consequently	instead	otherwise	
conversely	likewise	similarly	
finally	meanwhile	specifically	





The semicolon

TRANSITIONAL PHRASES

after all	even so	in fact
as a matter of fact	for example	in other words
as a result	for instance	in the first place
at any rate	in addition	on the contrary
at the same time	in conclusion	on the other hand

When a transitional expression appears between independent clauses, it is preceded by a semicolon and usually followed by a comma.

▶ Many corals grow very gradually/; in fact, the creation of a coral reef can take centuries.

When a transitional expression appears in the middle or at the end of the second independent clause, the semicolon goes between the clauses.

Biologists have observed laughter in primates other than

humans/; chimpanzees, however, sound more like they are panting than laughing.

Transitional expressions should not be confused with the coordinating conjunctions and, but, or, nor, for, so, and yet, which are preceded by a comma when they link independent clauses. (See 32a.)

34c Use a semicolon between items in a series containing internal punctuation.

 Classic science fiction sagas are Star Trek, with Mr. Spock/; Battlestar Galactica, with its Cylons, and Star Wars, with Han Solo, Luke Skywalker, and Darth Vader.



Without the semicolons, the reader would have to sort out the major groupings, distinguishing between important and less important pauses according to the logic of the sentence. By inserting semicolons at the major breaks, the writer does this work for the reader.

34d Avoid common misuses of the semicolon.

Do not use a semicolon in the following situations.

BETWEEN A SUBORDINATE CLAUSE AND THE REST OF THE SENTENCE

Although children's literature was added to the National

Book Awards in 1969, it has had its own award, the Newbery

Medal, since 1922.

BETWEEN AN APPOSITIVE AND THE WORD IT REFERS TO

▶ The scientists were fascinated by the species Argyroneta

aquatica; a spider that lives underwater.

TO INTRODUCE A LIST

Some of my favorite celebrities have their own blogs/:

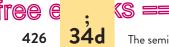
Ashton Kutcher, Beyoncé, and Zach Braff.

BETWEEN INDEPENDENT CLAUSES JOINED BY AND, BUT, OR, NOR, FOR, SO, OR YET

Five of the applicants had worked with spreadsheets, but

only one was familiar with database management.

EXCEPTION: If one or both of the independent clauses contains a comma, you may use a semicolon with a coordinating conjunction between the clauses.



www.ebook777.com

The semicolon

EXERCISE 34-1 Add commas or semicolons where needed in the following well-known quotations. If a sentence is correct, write "correct" after it. Answers appear in the back of the book. More practice:

If an animal does something, we call it instinct; if we do

the same thing, we call it intelligence. - Will Cuppy

- a. Do not ask me to be kind just ask me to act as though I were. - Jules Renard
- When men talk about defense they always claim to be protectb. ing women and children but they never ask the women and children what they think. - Pat Schroeder
- When I get a little money I buy books if any is left I buy food and c. clothes. Desiderius Frasmus
- America is a country that doesn't know where it is going but is d. determined to set a speed record getting there.

- Lawrence J. Peter

Wit has truth in it wisecracking is simply calisthenics with words. e. - Dorothy Parker

EXERCISE 34-2 Edit the following sentences to correct errors in the use of the comma and the semicolon. If a sentence is correct, write "correct" after it. Answers appear in the back of the book. More practice: 😫

Love is blind; envy has its eyes wide open.

- Strong black coffee will not sober you up, the truth is that time is а. the only way to get alcohol out of your system.
- Margaret was not surprised to see hail and vivid lightning, b. conditions had been right for violent weather all day.
- There is often a fine line between right and wrong; good and c. bad; truth and deception.
- d. My mother always says that you can't learn common sense; either you're born with it or you're not.
- e. Severe, unremitting pain is a ravaging force; especially when the patient tries to hide it from others.

hackerhandbooks.com/bedhandbook

Punctuation > Exercises: 34–3 to 34–6



.com

35a

Before a list, an appositive, a quotation, or a summary

35 The colon

The colon is used primarily to call attention to the words that follow it. In addition, the colon has some conventional uses.

35a Use a colon after an independent clause to direct attention to a list, an appositive, a quotation, or a summary or an explanation.

A LIST

The daily exercise routine should include at least the following: twenty knee bends, fifty sit-ups, and five minutes of running in place.

AN APPOSITIVE

My roommate is guilty of two of the seven deadly sins: gluttony and sloth.

A QUOTATION

Consider the words of Benjamin Franklin: "There never was a good war or a bad peace."

A SUMMARY OR AN EXPLANATION

Faith is like love: It cannot be forced.

The novel is clearly autobiographical: The author even gives his own name to the main character.

NOTE: For other ways of introducing quotations, see "Introducing quoted material" on pages 438-40. When an independent clause



(s ==> www.ebook777.com

follows a colon, begin with a capital letter. Some disciplines use a lowercase letter instead. See 45f for variations.

35b Use a colon according to convention.

SALUTATION IN A LETTER Dear Editor: HOURS AND MINUTES 5:30 p.m. PROPORTIONS The ratio of women to men was 2:1. TITLE AND SUBTITLE The Glory of Hera: Greek Mythology and the Greek Family BIBLIOGRAPHIC ENTRIES Boston: Bedford, 2012 CHAPTER AND VERSE IN SACRED TEXT Luke 2:14, Qur'an 67:3

35c Avoid common misuses of the colon.

A colon must be preceded by a full independent clause. Therefore, avoid using it in the following situations.

BETWEEN A VERB AND ITS OBJECT OR COMPLEMENT

Some important vitamins found in vegetables are / vitamin

A, thiamine, niacin, and vitamin C.

BETWEEN A PREPOSITION AND ITS OBJECT

The heart's two pumps each consist of / an upper chamber, or atrium, and a lower chamber, or ventricle.

AFTER SUCH AS, INCLUDING, OR FOR EXAMPLE

The NCAA regulates college athletic teams, including/ basketball, baseball, softball, and football.





Possessive nouns

36a

EXERCISE 35-1 Edit the following sentences to correct errors in the use of the comma, the semicolon, or the colon. If a sentence is correct, write "correct" after it. Answers appear in the back of the book. More practice: 🖻

Lifting the cover gently, Luca found the source of the odd

sound /: a marble in the gears.

- We always looked forward to Thanksgiving in Vermont: It was our a. only chance to see our Grady cousins.
- If we have come to fight, we are far too few, if we have come to b. die, we are far too many.
- The travel package includes: a round-trip ticket to Athens, a c. cruise through the Cyclades, and all hotel accommodations.
- The news article portrays the land use proposal as reckless; d. although 62 percent of the town's residents support it.
- Psychologists Kindlon and Thompson (2000) offer parents a e. simple starting point for raising male children, "Teach boys that there are many ways to be a man" (p. 256).

36 The apostrophe

36a Use an apostrophe to indicate that a noun is possessive.

Possessive nouns usually indicate ownership, as in Tim's hat or the lawyer's desk. Frequently, however, ownership is only loosely implied: the tree's roots, a day's work. If you are not sure whether a noun is possessive, try turning it into an of phrase: the roots of the tree, the work of a day. (Pronouns also have possessive forms. See 36b and 36e.)

hackerhandbooks.com/bedhandbook Punctuation > Exercises: 35-2 and 35-3

www.ebook777.com

The apostrophe

When to add -'s

, 36a

430

1. If the noun does not end in -s, add -'s.

Luck often propels a rock musician's career.

The Children's Defense Fund is a nonprofit organization that supports programs for poor and minority children.

2. If the noun is singular and ends in *-s* or an *s* sound, add *-'s* to indicate possession.

Lois's sister spent last year in India.

Her article presents an overview of Marx's teachings.

NOTE: To avoid potentially awkward pronunciation, some writers use only the apostrophe with a singular noun ending in *-s*: *Sophocles*'.

When to add only an apostrophe

If the noun is plural and ends in -s, add only an apostrophe.

Both diplomats' briefcases were searched by guards.

Joint possession

To show joint possession, use -'s or (-s') with the last noun only; to show individual possession, make all nouns possessive.

Have you seen Joyce and Greg's new camper?

John's and Marie's expectations of marriage couldn't have been more different.

Joyce and Greg jointly own one camper. John and Marie individually have different expectations.

Compound nouns

If a noun is compound, use -'s (or -s') with the last element.

My father-in-law's memoir about his childhood in Sri Lanka was published in October.



Not for plural numbers, letters, abbreviations, etc.

, COM

36d

36b Use an apostrophe and -s to indicate that an indefinite pronoun is possessive.

Indefinite pronouns refer to no specific person or thing: *everyone*, *someone*, *no one*, *something*. (See 46b.)

Someone's raincoat has been left behind.

36c Use an apostrophe to mark omissions in contractions and numbers.

In a contraction, the apostrophe takes the place of one or more missing letters. *It's* stands for *it is, can't* for *cannot*.

It's a shame that Frank can't go on the tour.

The apostrophe is also used to mark the omission of the first two digits of a year (*the class of '12*) or years (*the '60s generation*).

36d Do not use an apostrophe in certain situations.

An apostrophe typically is not used to pluralize numbers, letters, abbreviations, and words mentioned as words. Note the few exceptions and be consistent throughout your paper.

Plural of numbers

Do not use an apostrophe in the plural of any numbers.

Oksana skated nearly perfect figure 8s.

The 1920s are known as the Jazz Age.

Plural of letters

Italicize the letter and use roman (regular) font style for the *-s* ending. (Do not italicize academic grades.)

Two large Ps were painted on the door.

He received two Ds for the first time in his life.



(s ==> www.ebook777.com

EXCEPTIONS: To avoid misreading, use an apostrophe to form the plural of lowercase letters and the capital letters A and I.

Beginning readers often confuse b's and d's.

Students with straight A's earn high honors.

MLA NOTE: MLA recommends using an apostrophe for the plural of single capital and lowercase letters: H's, p's.

Plural of abbreviations

Do not use an apostrophe to pluralize an abbreviation.

Harriet has thirty DVDs on her desk.

Marco earned two PhDs before his thirtieth birthday.

Plural of words mentioned as words

Generally, omit the apostrophe to form the plural of words mentioned as words. If the word is italicized, the -s ending appears in roman (regular) type.

We've heard enough *maybes*.

Words mentioned as words may also appear in quotation marks. When you choose this option, use the apostrophe.

We've heard enough "maybe's."

36e Avoid common misuses of the apostrophe.

Do not use an apostrophe with nouns that are not possessive or with the possessive pronouns its, whose, his, hers, ours, yours, and theirs.

outpatients Some outpatient's have special parking permits. ٨





Misuses 36e

its

Each area has it's own conference room.

It's means "it is." The possessive pronoun its contains no apostrophe despite the fact that it is possessive.

whose

▶ We attended a reading by Junot Díaz, who's work focuses

on the Dominican immigration experience.

Who's means "who is." The possessive pronoun is whose.

EXERCISE 36-1 Edit the following sentences to correct errors in the use of the apostrophe. If a sentence is correct, write "correct" after it. Answers appear in the back of the book. More practice: 🤤 🗹

Richard's Our favorite barbecue restaurant is Poor Richards Ribs.

- This diet will improve almost anyone's health. a.
- b. The innovative shoe fastener was inspired by the designers young son.
- Each days menu features a different European country's dish. c.
- Sue worked overtime to increase her families earnings. d.
- Ms. Jacobs is unwilling to listen to students complaints about e. computer failures.

EXERCISE 36-2 Edit the following passage to correct errors in the use of the apostrophe. More practice:

Its never too soon to start holiday shopping. In fact, some people choose to start shopping as early as January, when last seasons leftover's are priced at their lowest. Many stores try to lure customers in with promise's of savings up to 90 percent. Their main objective, of course, is to make way for next years inventory. The big problem with postholiday shopping, though, is that there isn't much left to choose from. Store's shelves have

hackerhandbooks.com/bedhandbook

- Punctuation > Exercises: 36–3 to 36–5
- Punctuation > LearningCurve: Apostrophes



been picked over by last-minute shoppers desperately searching for gifts. The other problem is that its hard to know what to buy so far in advance. Next year's hot items are anyones guess. But proper timing, mixed with lot's of luck and determination, can lead to good purchases at great price's.

37 Quotation marks

Writers use quotation marks primarily to enclose direct quotations of another person's spoken or written words. You will also find these other uses and exceptions:

- for quotations within quotations (single quotation marks: 37b)
- for titles of short works (37c)
- for words used as words (37d)
- with other marks of punctuation (37e)
- with brackets and ellipsis marks (39c–39d)
- no quotation marks for indirect quotations, paraphrases, and summaries (p. 435)
- no quotation marks for long quotations (p. 435)

37a Use quotation marks to enclose direct quotations.

Direct quotations of a person's words, whether spoken or written, must be in quotation marks.

"Twitter," according to social media researcher Jameson Brown, "is the best social network for brand to customer engagement."



Direct quotations

In dialogue, begin a new paragraph to mark a change in speaker.

"Mom, his name is Willie, not William. A thousand times I've told you, it's Willie."

"Willie is a derivative of William, Lester. Surely his birth certificate doesn't have Willie on it, and I like calling people by their proper names."

"Yes, it does, ma'am. My mother named me Willie K. Mason."

- Gloria Naylor

37a

435

If a single speaker utters more than one paragraph, introduce each paragraph with a quotation mark, but do not use a closing quotation mark until the end of the speech.

Exception: indirect quotations

Do not use quotation marks around indirect quotations. An indirect quotation reports someone's ideas without using that person's exact words. In academic writing, indirect quotation is called *paraphrase* or *summary*. (See 51c.)

Social media researcher Jameson Brown finds Twitter the best social media tool for companies that want to reach their consumers.

Exception: long quotations

Long quotations of prose or poetry are generally set off from the text by indenting. Quotation marks are not used because the indented format tells readers that the quotation is taken wordfor-word from the source.

After making an exhaustive study of the historical record, James Horan evaluates Billy the Kid like this:

> The portrait that emerges of [the Kid] from the thousands of pages of affidavits, reports, trial transcripts, his letters, and his testimony is neither the mythical Robin Hood nor the



stereotyped adenoidal moron and pathological killer. Rather Billy appears as a disturbed, lonely young man, honest, loyal to his friends, dedicated to his beliefs, and betrayed by our institutions and the corrupt, ambitious, and compromising politicians in his time. (158)

The number in parentheses is a citation handled according to MLA style (see 56a). (For details about citing long quotations from poetry, see "Citing quotations" in 7f.)

MLA, APA, and *Chicago* have specific guidelines for what constitutes a long quotation and how it should be indented (see pp. 573, 673, and 749, respectively).

37b Use single quotation marks to enclose a quotation within a quotation.

Megan Marshall notes that Elizabeth Peabody's school focused on "not merely 'teaching' but 'educating children morally and spiritually as well as intellectually from the first'" (107).

37c Use quotation marks around the titles of short works.

Short works include newspaper and magazine articles, poems, short stories, songs, episodes of television and radio programs, and chapters or subdivisions of books.

James Baldwin's story "Sonny's Blues" tells the story of two brothers who come to understand each other's suffering.

NOTE: Titles of long works such as books, plays, television and radio programs, films, magazines, and so on are put in italics. (See 42a.)



7.com

437

37e

With other punctuation marks

37d Quotation marks may be used to set off words used as words.

Although words used as words are ordinarily italicized (see 42d), quotation marks are also acceptable. Be consistent throughout your paper.

The words "accept" and "except" are frequently confused.

The words accept and except are frequently confused.

37e Use punctuation with quotation marks according to convention.

This section describes the conventions American publishers use in placing various marks of punctuation inside or outside quotation marks. It also explains how to punctuate when introducing quoted material. (For the use of quotation marks in MLA, APA, and Chicago styles, see 56a, 61a, and 63d, respectively. The examples in this section show MLA style.)

Periods and commas

Place periods and commas inside quotation marks.

"I'm here as part of my service-learning project," I told the classroom teacher. "I'm hoping to become a reading specialist."

This rule applies to single quotation marks as well as double quotation marks. (See 37b.) It also applies to all uses of quotation marks: for quoted material, for titles of works, and for words used as words.

EXCEPTION: In the MLA and APA styles of parenthetical in-text citations, the period follows the citation in parentheses.



James M. McPherson comments, approvingly, that the Whigs "were not averse to extending the blessings of American liberty, even to Mexicans and Indians" (48).

Colons and semicolons

Put colons and semicolons outside quotation marks.

Harold wrote, "I regret that I am unable to attend the fundraiser for AIDS research"; his letter, however, came with a substantial contribution.

Question marks and exclamation points

Put question marks and exclamation points inside quotation marks unless they apply to the whole sentence.

Dr. Abram's first question on the first day of class was "What three goals do you have for the course?"

Have you heard the old proverb "Do not climb the hill until you reach it"?

In the first sentence, the question mark applies only to the quoted question. In the second sentence, the question mark applies to the whole sentence.

NOTE: In MLA and APA styles for a quotation that ends with a question mark or an exclamation point, the parenthetical citation and a period should follow the entire quotation.

Rosie Thomas asks, "Is nothing in life ever straight and clear, the way children see it?" (77).

Introducing quoted material

After a word group introducing a quotation, choose a colon, a comma, or no punctuation at all, whichever is appropriate in context.



With other punctuation marks

,COM

439

37e

Formal introduction If a quotation is formally introduced, a colon is appropriate. A formal introduction is a full independent clause, not just an expression such as *he writes* or *she remarked*.

Thomas Friedman provides a challenging yet optimistic view of the future: "We need to get back to work on our country and on our planet. The hour is late, the stakes couldn't be higher, the project couldn't be harder, the payoff couldn't be greater" (25).

Expression such as *he writes* If a quotation is introduced with an expression such as *he writes* or *she remarked*—or if it is followed by such an expression—a comma is needed.

"With regard to air travel," Stephen Ambrose notes, "Jefferson was a full century ahead of the curve" (53).

"Unless another war is prevented it is likely to bring destruction on a scale never before held possible and even now hardly conceived," Albert Einstein wrote in the aftermath of the atomic bomb (29).

Blended quotation When a quotation is blended into the writer's own sentence, either a comma or no punctuation is appropriate, depending on the way in which the quotation fits into the sentence structure.

The future champion could, as he put it, "float like a butterfly and sting like a bee."

Virginia Woolf wrote in 1928 that "a woman must have money and a room of her own if she is to write fiction" (4).

Beginning of sentence If a quotation appears at the beginning of a sentence, use a comma after it unless the quotation ends with a question mark or an exclamation point.

"I've always thought of myself as a reporter," American poet Gwendolyn Brooks has stated (162).

"What is it?" she asked, bracing herself.



Interrupted quotation If a quoted sentence is interrupted by explanatory words, use commas to set off the explanatory words. If two successive quoted sentences from the same source are interrupted by explanatory words, use a comma before the explanatory words and a period after them.

"Everyone agrees journalists must tell the truth," Bill Kovach and Tom Rosenstiel write. "Yet people are befuddled about what 'the truth' means" (37).

37f Avoid common misuses of quotation marks.

Do not use quotation marks to draw attention to familiar slang, to disown trite expressions, or to justify an attempt at humor.

▶ The economist estimated that single-family home prices

would decline another 5 percent by the end of the year,

emphasizing that this was only a **/** ballpark figure. **/**

Do not use quotation marks around the title of your own essay.

EXERCISE 37–1 Add or delete quotation marks as needed and make any other necessary changes in punctuation in the following sentences. If a sentence is correct, write "correct" after it. Answers appear in the back of the book. *More practice:* \bigcirc

Gandhi once said, [®]An eye for an eye only ends up making the whole world blind.

- As for the advertisement "Sailors have more fun", if you consider chipping paint and swabbing decks fun, then you will have plenty of it.
- b. Even after forty minutes of discussion, our class could not agree on an interpretation of Robert Frost's poem "The Road Not Taken."

hackerhandbooks.com/bedhandbook

Punctuation > Exercises: 37–3 to 37–5



Misuses

37f

,COM

- c. After winning the lottery, Juanita said that "she would give half the money to charity."
- d. After the movie, Vicki said, "The reviewer called this flick "trash of the first order." I guess you can't believe everything you read."
- e. "Cleaning your house while your kids are still growing," said Phyllis Diller, "is like shoveling the walk before it stops snowing."

EXERCISE 37-2 Add or delete quotation marks as needed and make any other necessary changes in punctuation in the following passage. Citations should conform to MLA style (see 56a). *More practice:* **C**

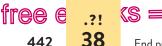
In his article The Moment of Truth, former vice president Al Gore argues that global warming is a genuine threat to life on Earth and that we must act now to avoid catastrophe. Gore calls our situation a "true *planetary emergency*" and cites scientific evidence of the greenhouse effect and its consequences (170-71). "What is at stake, Gore insists, is the survival of our civilization and the habitability of the Earth (197)." With such a grim predicament at hand, Gore questions why so many political and economic leaders are reluctant to act. "Is it simply more convenient to ignore the warnings," he asks (171)?

The crisis, of course, will not go away if we just pretend it isn't there. Gore points out that in Chinese two symbols form the character for the word crisis. The first of those symbols means "danger", and the second means "opportunity." The danger we face, he claims, is accompanied by "unprecedented opportunity." (172) Gore contends that throughout history we have won battles against seemingly unbeatable evils such as slavery and fascism and that we did so by facing the truth and choosing the moral high ground. Gore's final appeal is to our humanity:

> "Ultimately, [the fight to end global warming] is not about any scientific discussion or political dialogue; it is about who we are as human beings. It is about our capacity to transcend our limitations, to rise to this new occasion. To see with our hearts, as well as our heads, the response that is now called for." (244)

Gore feels that the fate of our world rests in our own hands, and his hope is that we will make the choice to save the planet.

Source of quotations: Al Gore; "The Moment of Truth"; *Vanity Fair* May 2006: 170+; print.



442

(s ==> www.ebook777.com

End punctuation

38 End punctuation

38a The period

Use a period to end all sentences except direct questions or genuine exclamations. Also use periods in abbreviations according to convention.

To end sentences

Most sentences should end with a period. A sentence that reports a question instead of asking it directly (an indirect question) should end with a period, not a question mark.

The professor asked whether talk therapy was more

beneficial than antidepressants?.

If a sentence is not a genuine exclamation, it should end with a period, not an exclamation point. (See also 38c.)

After years of working her way through school, Geeta

finally graduated with high honors.

In abbreviations

A period is conventionally used in abbreviations of titles and Latin words or phrases, including the time designations for morning and afternoon.

Mr.	i.e.	a.m. (or AM)
Ms.	e.g.	p.m. (or PM)
Dr.	etc.	



The exclamation point **38c**

NOTE: If a sentence ends with a period marking an abbreviation, do not add a second period.

Do not use a period with US Postal Service abbreviations for states: MD, TX, CA.

Current usage is to omit the period in abbreviations of organization names, academic degrees, and designations for eras.

NATO	UNESCO	UCLA	BS	BC
IRS	AFL-CIO	NIH	PhD	BCE

38b The question mark

A direct question should be followed by a question mark.

What is the horsepower of a 777 engine?

TIP: Do not use a question mark after an indirect question, one that is reported rather than asked directly. Use a period instead.

▶ He asked me who was teaching the math course this year .

38c The exclamation point

Use an exclamation point after a word group or sentence to express exceptional feeling or to provide special emphasis. The exclamation point is rarely appropriate in academic writing.

When Gloria entered the room, I switched on the lights, and we all yelled, "Surprise!"

TIP: Do not overuse the exclamation point.

▶ In the fisherman's memory, the fish lives on, increasing in

length and weight with each passing year, until at last it is

big enough to shade a fishing boat !.

This sentence doesn't need to be pumped up with an exclamation point. It is emphatic enough without it.

(S ==> WWW.ebook777.com

free

444

39

EXERCISE 38-1 Add appropriate end punctuation in the following paragraph. *More practice:*

Although I am generally rational, I am superstitious I never walk under ladders or put shoes on the table If I spill the salt, I go into frenzied calisthenics picking up the grains and tossing them over my left shoulder As a result of these curious activities, I've always wondered whether knowing the roots of superstitions would quell my irrational responses Superstition has it, for example, that one should never place a hat on the bed This superstition arises from a time when head lice were common and placing a guest's hat on the bed stood a good chance of spreading lice through the host's bed Doesn't this make good sense And doesn't it stand to reason that, if I know that my guests don't have lice, I shouldn't care where their hats go Of course it does It is fair to ask, then, whether I have changed my ways and place hats on beds Are you kidding I wouldn't put a hat on a bed if my life depended on it

39 Other punctuation marks

39a The dash

When typing, use two hyphens to form a dash (--). Do not put spaces before or after the dash. If your word processing program has what is known as an "em-dash" (—), you may use it instead, with no space before or after it.

Use a dash to set off parenthetical material that deserves emphasis.

Everything that went wrong—from the peeping Tom at her window last night to my head-on collision today—we blamed on our move.

hackerhandbooks.com/bedhandbook

C Punctuation > Exercises: 38-2



Use a dash to set off appositives that contain commas. An appositive is a noun or noun phrase that renames a nearby noun. Ordinarily most appositives are set off with commas (32e), but when the appositive itself contains commas, a pair of dashes helps readers see the relative importance of all the pauses.

In my hometown, people's basic needs—food, clothing, and shelter—are less costly than in a big city like Los Angeles.

A dash can also be used to introduce a list, a restatement, an amplification, or a dramatic shift in tone or thought.

Along the wall are the bulk liquids—sesame seed oil, honey, safflower oil, and that half-liquid "peanuts only" peanut butter.

In his last semester, Peter tried to pay more attention to his priorities—applying to graduate school and getting financial aid.

Everywhere we looked there were little kids—a bag of Skittles in one hand and their mommy or daddy's sleeve in the other.

Kiere took a few steps back, came running full speed, kicked a mighty kick—and missed the ball.

In the first two examples, the writer could also use a colon. (See 35a.) The colon is more formal than the dash and not quite as dramatic.

TIP: Unless there is a specific reason for using the dash, avoid it. Unnecessary dashes create a choppy effect.

39b Parentheses

Use parentheses to enclose supplemental material, minor digressions, and afterthoughts.

Nurses record patients' vital signs (temperature, pulse, and blood pressure) several times a day.

Use parentheses to enclose letters or numbers labeling items in a series.



Regulations stipulated that only the following equipment could be used on the survival mission: (1) a knife, (2) thirty feet of parachute line, (3) a book of matches, (4) two ponchos, (5) an E tool, and (6) a signal flare.

TIP: Rough drafts are likely to contain unnecessary parentheses. As writers head into a sentence, they often think of additional details, using parentheses to work them in as best they can. Such sentences usually can be revised to add the details without parentheses.

From
 Researchers have said that seventeen million (estimates runto as high as twenty-three million) Americans have diabetes.

39c Brackets

Use brackets to enclose any words or phrases that you have inserted into an otherwise word-for-word quotation.

Audubon reports that "if there are not enough young to balance deaths, the end of the species [California condor] is inevitable" (4).

The sentence quoted from the *Audubon* article did not contain the words *California condor* (since the context of the full article made clear what species was meant), so the writer needed to add the name in brackets.

The Latin word "sic" in brackets indicates that an error in a quoted sentence appears in the original source.

According to the review, Nelly Furtado's performance was brilliant, "exceding [sic] the expectations of even her most loyal fans."

Do not overuse "sic," however, since calling attention to others' mistakes can appear snobbish. The preceding quotation, for example, might have been paraphrased instead: According to the review, even Nelly Furtado's most loyal fans were surprised by the brilliance of her performance.

NOTE: For advice on using "sic" in MLA, APA, and Chicago styles, see 55a, 60a, and 63c, respectively.



39d The ellipsis mark

The ellipsis mark consists of three spaced periods. Use an ellipsis mark to indicate that you have deleted words from an otherwise word-for-word quotation.

Shute acknowledges that treatment for autism can be expensive: "Sensory integration therapy ... can cost up to \$200 an hour" (82).

If you delete a full sentence or more in the middle of a quoted passage, use a period before the three ellipsis dots.

"If we don't properly train, teach, or treat our growing prison population," says Luis Rodríguez, "somebody else will.... This may well be the safety issue of the new century" (16).

TIP: Ordinarily, do not use the ellipsis mark at the beginning or at the end of a quotation. Readers will understand that the quoted material is taken from a longer passage. (If you have cut some words from the end of the final quoted sentence, however, MLA requires an ellipsis mark.)

In quoted poetry, use a full line of ellipsis dots to indicate that you have dropped a line or more from the poem, as in this example from "To His Coy Mistress" by Andrew Marvell:

Had we but world enough, and time, This coyness, lady, were no crime. But at my back I always hear Time's wingèd chariot hurrying near; (1-2, 21-22)

39e The slash

Use the slash to separate two or three lines of poetry that have been run into your text. Add a space both before and after the slash.

In the opening lines of "Jordan," George Herbert pokes gentle fun at popular poems of his time: "Who says that fictions only and false hair / Become a verse? Is there in truth no beauty?" (1-2).



Four or more lines of poetry should be handled as an indented quotation. (See p. 191.)

The slash may occasionally be used to separate paired terms such as *pass/fail* and *producer/director*. Do not use a space before or after the slash. Be sparing in this use of the slash. In particular, avoid the use of *and/or*, *he/she*, and *his/her*. Instead of using *he/she* and *his/her* to solve sexist language problems, you can usually find more graceful alternatives. (See 17f and 22a.)

EXERCISE 39–1 Edit the following sentences to correct errors in punctuation, focusing especially on appropriate use of the dash, parentheses, brackets, the ellipsis mark, and the slash. If a sentence is correct, write "correct" after it. Answers appear in the back of the book. *More practice:*

Social insects/__bees, for example/__are able to

communicate complicated messages to one another.

- a. A client left his/her cell phone in our conference room after the meeting.
- b. The films we made of Kilauea on our trip to Hawaii Volcanoes National Park – illustrate a typical spatter cone eruption.
- c. Although he was confident in his course selections, Greg chose the pass/fail option for Chemistry 101.
- d. Of three engineering fields, chemical, mechanical, and materials, Keegan chose materials engineering for its application to toy manufacturing.
- e. The writer Chitra Divakaruni explained her work with other Indian American immigrants: "Many women who came to Maitri [a women's support group in San Francisco] needed to know simple things like opening a bank account or getting citizenship.... Many women in Maitri spoke English, but their English was functional rather than emotional. They needed someone who understands their problems and speaks their language."

PART VIII

Mechanics

- 40 Abbreviations 450
- 41 Numbers 454
- 42 Italics 456
- 43 Spelling 459
- 44 The hyphen 468
- 45 Capitalization 472

449



In the text of a paper, use abbreviations only when they are clearly appropriate and universally understood (such as *Dr.*, *a.m.*, *PhD*, and so on). This section provides details about common abbreviations and about how to handle abbreviations that might not be familiar to your readers.

40a Use standard abbreviations for titles immediately before and after proper names.

TITLES BEFORE	TITLES AFTER
PROPER NAMES	PROPER NAMES
Mr. Rafael Zabala	William Albert Sr.
Ms. Nancy Linehan	Thomas Hines Jr.
Dr. Margaret Simmons	Robert Simkowski, MD
Rev. John Stone	Mia Chin, LLD

Do not abbreviate a title if it is not used with a proper name. My history professor (not prof.) is an expert on race relations in South Africa.

Avoid redundant titles such as *Dr. Amy Day, MD.* Choose one title or the other: *Dr. Amy Day* or *Amy Day, MD.*

40b Use abbreviations only when you are sure your readers will understand them.

Familiar abbreviations for the names of organizations, companies, countries, academic degrees, and common terms, written without periods, are generally acceptable.



CIA	FBI	MD	NAACP
NBA	CEO	PhD	DVD

Talk show host Conan O'Brien is a Harvard graduate with a BA in history.

When using an unfamiliar abbreviation (such as *NASW* for National Association of Social Workers) or a potentially ambiguous abbreviation (such as *AMA*, which can refer to either the American Medical Association or the American Management Association), write the full name followed by the abbreviation in parentheses at the first mention of the name. Then use just the abbreviation throughout the rest of the paper.

NOTE: An abbreviation that can be pronounced as a word is called an *acronym*: *NATO*, *MADD*, *OPEC*.

40c Use *BC*, *AD*, *a.m.*, *p.m.*, *No.*, and \$ only with specific dates, times, numbers, and amounts.

The abbreviation BC ("before Christ") follows a date, and AD ("anno Domini") precedes a date. Acceptable alternatives are BCE ("before the common era") and CE ("common era"), both of which follow a date.

```
40 BC (or 40 BCE) 4:00 a.m. (or AM) No. 12 (or no. 12)
AD 44 (or 44 CE) 6:00 p.m. (or PM) $150
```

Avoid using *a.m.*, *p.m.*, *No.*, or *\$* when not accompanied by a specific numeral: *in the morning* (not *in the a.m.*).

40d Units of measurement

The following are typical abbreviations for units of measurement. Most social sciences and related fields use metric units (km, mg), but in other fields and in everyday use, US standard units (mi, lb)



are typical. Generally, use abbreviations for units when they appear with numerals; spell out the units when they are used alone or when they are used with spelled-out numbers (see also 41a).

METRIC UNITS	US STANDARD UNITS
m, cm, mm	yd, ft, in.
km, kph	mi, mph
kg, g, mg	lb, oz

Results were measured in pounds.

Runners in the 5-km race had to contend with a stiff headwind.

Use no periods after abbreviations for units of measurement, except the abbreviation for "inch" (in.), to distinguish it from the preposition in.

40e Be sparing in your use of Latin abbreviations.

Latin abbreviations are acceptable in notes and bibliographies.

cf. (Latin *confer*, "compare") e.g. (Latin *exempli gratia*, "for example") et al. (Latin *et alia*, "and others") etc. (Latin *et cetera*, "and so forth") i.e. (Latin *id est*, "that is") N.B. (Latin *nota bene*, "note well")

In the text of a paper in most academic fields, use the appropriate English phrases.

40f Plural of abbreviations

To form the plural of most abbreviations, add -s, without an apostrophe: *PhDs*, *DVDs*. Do not add -s to indicate the plural of units of measurement: *mm* (not *mms*), *lb* (not *lbs*), *in*. (not *ins*.).





Inappropriate abbreviations

40g Avoid inappropriate abbreviations.

In academic writing, abbreviations for the following are not commonly accepted.

PERSONAL NAMES Charles (not Chas.) DAYS OF THE WEEK Monday (not Mon.) HOLIDAYS Christmas (not Xmas) MONTHS January, February, March (not Jan., Feb., Mar.) COURSES OF STUDY political science (not poli. sci.) **DIVISIONS OF WRITTEN WORKS** chapter, page (not ch., p.) STATES AND COUNTRIES Massachusetts (not MA or Mass.) PARTS OF A BUSINESS NAME Adams Lighting Company (not Adams Lighting Co.); Kim and Brothers (not Kim and Bros.)

NOTE: Use abbreviations for units of measurement when they are preceded by numerals (13 cm). Do not abbreviate them when they are used alone. See 40d.

EXCEPTION: Abbreviate states and provinces in complete addresses, and always abbreviate DC when used with Washington.

EXERCISE 40-1 Edit the following sentences to correct errors in abbreviations. If a sentence is correct, write "correct" after it. Answers appear in the back of the book. More practice:

Christmas Tuesday. This year Xmas will fall on a Tues.

- Since its inception, the BBC has maintained a consistently high а. standard of radio and television broadcasting.
- Some combat soldiers are trained by govt. diplomats to be sensib. tive to issues of culture, history, and religion.

hackerhandbooks.com/bedhandbook

C Mechanics > Exercises: 40-2 and 40-3



- c. Mahatma Gandhi has inspired many modern leaders, including Martin Luther King Jr.
- d. How many lb have you lost since you began running four miles a day?
- e. Denzil spent all night studying for his psych. exam.

41 Numbers

41a Follow the conventions in your discipline for spelling out or using numerals to express numbers.

In the humanities, which generally follow Modern Language Association (MLA) style, use numerals only for specific numbers larger than one hundred: 353; 1,020. Spell out numbers one hundred and below and large round numbers: *eleven*, *thirty-five*, *fifteen million*. Treat related numbers in a passage consistently: *The survey found that 9 of the 157 students had not taken a course on alcohol use*.

The social sciences and other disciplines that follow American Psychological Association (APA) style use numerals for all but the numbers one through nine. Spell out numbers from one to nine even when they are used with related numerals in a passage: *The survey found that nine of the 157 respondents had not taken a course on alcohol use.* (An exception is the abstract of a paper, where numerals are used for all numbers. See 62a.)

If a sentence begins with a number, spell out the number or rewrite the sentence.

One hundred fifty
 150 children in our program need expensive dental
 A

treatment.

Rewriting the sentence may be less awkward if the number is long: In our program, 150 children need expensive dental treatment.





Using numerals **41b**

7.com

455

41b Use numerals according to convention in dates, addresses, and so on.

DATES July 4, 1776; 56 BC; AD 30 ADDRESSES 77 Latches Lane, 519 West 42nd Street **PERCENTAGES** 55 percent (or 55%) FRACTIONS, DECIMALS 7/8, 0.047 SCORES 7 to 3, 21–18 STATISTICS average age 37, average weight 180 SURVEYS 4 out of 5 EXACT AMOUNTS OF MONEY \$105.37, \$106,000 **DIVISIONS OF BOOKS** volume 3, chapter 4, page 189 DIVISIONS OF PLAYS act 3, scene 3 (or act III, scene iii) TIME OF DAY 4:00 p.m., 1:30 a.m.

NOTE: When not using *a.m.* or *p.m.*, write out the time in words (two o'clock in the afternoon, twelve noon, seven in the morning).

EXERCISE 41-1 Edit the following sentences to correct errors in the use of numbers. If a sentence is correct, write "correct" after it. Answers appear in the back of the book. More practice:

\$3.06 By the end of the evening, Ashanti had only three dollars

and six cents left.

- The carpenters located 3 maple timbers, 21 sheets of cherry, and a. 10 oblongs of polished ebony for the theater set.
- The program's cost is well over one billion dollars. b.
- The score was tied at 5-5 when the momentum shifted and carc. ried the Standards to a decisive 12-5 win.
- 8 students in the class had been labeled "learning disabled." d.

hackerhandbooks.com/bedhandbook

C Mechanics > Exercises: 41-2 and 41-3



e. The Vietnam Veterans Memorial in Washington, DC, had fifty-eight thousand one hundred thirty-two names inscribed on it when it was dedicated in 1982.



This section describes conventional uses for italics. (If your instructor prefers underlining, simply substitute underlining for italics in the examples in this section.)

Some computer and online applications do not allow for italics. To indicate words that should be italicized, you can use underscore marks or asterisks before and after the words.

I am planning to write my senior thesis on _The Hunger Games_.

NOTE: Excessive use of italics to emphasize words or ideas, especially in academic writing, is distracting and should be avoided.

42a Italicize the titles of works according to convention.

Titles of the following types of works should be italicized.

TITLES OF BOOKS The Color Purple, The Round House MAGAZINES Time, Scientific American, Slate NEWSPAPERS the Baltimore Sun, the Orlando Sentinel PAMPHLETS Common Sense, Facts about Marijuana LONG POEMS The Waste Land, Paradise Lost PLAYS 'Night Mother, Wicked FILMS Casablanca, Argo



Foreign words **42c**

7.com

ital

TELEVISION PROGRAMS The Voice, Frontline **RADIO PROGRAMS** All Things Considered MUSICAL COMPOSITIONS Porgy and Bess CHOREOGRAPHIC WORKS Brief Fling WORKS OF VISUAL ART American Gothic **VIDEO GAMES** Everquest, Call of Duty DATABASES [MLA] ProQuest WEB SITES [MLA] Salon, Google COMPUTER SOFTWARE OR APPS [MLA] Photoshop, Instagram

The titles of other works-including short stories, essays, episodes of radio and television programs, songs, and short poems — are enclosed in quotation marks. (See 37c.)

NOTE: Do not use italics when referring to the Bible, titles of books in the Bible (Genesis, not Genesis), or titles of legal documents (the Constitution, not the Constitution).

42b Italicize the names of specific ships, spacecraft, and aircraft.

Queen Mary 2, Endeavour, Wright Flyer

The success of the Soviets' Sputnik energized the US space program.

42c Italicize foreign words used in an English sentence.

Shakespeare's Falstaff is a comic character known for both his excessive drinking and his general joie de vivre.

EXCEPTION: Do not italicize foreign words that have become a standard part of the English language-"laissez-faire," "fait accompli," "modus operandi," and "per diem," for example.





42d Italicize words mentioned as words, letters mentioned as letters, and numbers mentioned as numbers.

Tomás assured us that the chemicals could probably be safely mixed, but his *probably* stuck in our minds.

Some toddlers have trouble pronouncing the letters f and s.

A big 3 was painted on the stage door.

NOTE: Quotation marks may be used instead of italics to set off words mentioned as words. (See 37d.)

EXERCISE 42–1 Edit the following sentences to correct errors in the use of italics. If a sentence is correct, write "correct" after it. Answers appear in the back of the book. *More practice*:

We had a lively discussion about Gini Alhadeff's memoir

The Sun at Midday. Correct

- a. Howard Hughes commissioned the Spruce Goose, a beautifully built but thoroughly impractical wooden aircraft.
- b. The old man *screamed* his anger, *shouting* to all of us, "I will not leave my money to you worthless layabouts!"
- c. I learned the Latin term ad infinitum from an old nursery rhyme about fleas: "Great fleas have little fleas upon their back to bite 'em, / Little fleas have lesser fleas and so on ad infinitum."
- d. Cinema audiences once gasped at hearing the word *damn* in *Gone with the Wind*.
- e. Neve Campbell's lifelong interest in ballet inspired her involvement in the film "The Company," which portrays a season with the Joffrey Ballet.



43 Spelling

You learned to spell from repeated experience with words in both reading and writing. As you proofread, you can probably tell if a word doesn't look quite right. In such cases, the solution is simple: Look up the word in the dictionary. (See 43b.)

43a Become familiar with the major spelling rules.

i before e except after c

In general, use *i* before *e* except after *c* and except when sounded like *ay*, as in *neighbor* and *weigh*.

I BEFORE E	relieve, believe, sieve, niece, fierce, frieze
E BEFORE I	receive, deceive, sleigh, freight, eight
EXCEPTIONS	seize, either, weird, height, foreign, leisure

Suffixes

Final silent -*e* Generally, drop a final silent -*e* when adding a suffix that begins with a vowel. Keep the final -*e* if the suffix begins with a consonant.

combine, combination	achieve, achievement
desire, desiring	care, careful
prude, prudish	entire, entirety
remove, removable	gentle, gentleness

Words such as *changeable*, *judgment*, *argument*, and *truly* are exceptions.



Final -y When adding -s or -d to words ending in -y, ordinarily change -y to -ie when the -y is preceded by a consonant but not when it is preceded by a vowel.

comedy, comedies	monkey, monkeys
dry, dried	play, played

With proper names ending in -*y*, however, do not change the -*y* to -*ie* even if it is preceded by a consonant: *the Doughertys*.

Final consonants If a final consonant is preceded by a single vowel *and* the consonant ends a one-syllable word or a stressed syllable, double the consonant when adding a suffix beginning with a vowel.

bet, betting	occur, occurrence
commit, committed	

Plurals

-s or -es Add -s to form the plural of most nouns; add -es to singular nouns ending in -s, -sh, -ch, and -x.

table, tables	church, churches
paper, papers	dish, dishes

Ordinarily add -*s* to nouns ending in -*o* when the -*o* is preceded by a vowel. Add -*es* when it is preceded by a consonant.

radio, radios	hero, heroes
video, videos	tomato, tomatoes

Other plurals To form the plural of a hyphenated compound word, add *-s* to the chief word even if it does not appear at the end.

mother-in-law, mothers-in-law





The dictionary

7.com

461

43b

English words derived from other languages such as Latin, Greek, or French sometimes form the plural as they would in their original language.

medium, media criterion, criteria chateau, chateaux

Multilingual

Spelling varies slightly among English-speaking countries. Variations can be confusing for some multilingual students in the United States. Following is a list of some common words with different American and British spellings. Consult a dictionary for others.

AMERICAN	BRITISH
canceled, traveled	cancelled, travelled
color, humor	colour, humour
judgment	judgement
check	cheque
realize, apologize	realise, apologise
defense	defence
anemia, anesthetic	anaemia, anaesthetic
theater, center	theatre, centre
fetus	foetus
mold, smolder	mould, smoulder
civilization	civilisation
connection, inflection	connexion, inflexion
licorice	liquorice

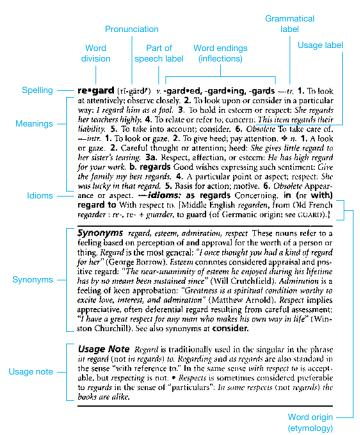
43b Become familiar with your dictionary.

A good dictionary, whether print or online-such as The Random House College Dictionary or Merriam-Webster online-is an indispensable writer's aid.



A sample print dictionary entry, taken from *The American Heritage Dictionary of the English Language*, appears on this page. A sample online dictionary entry, taken from *Merriam-Webster* online, appears on page 463.

PRINT DICTIONARY ENTRY



Source: The American Heritage Dictionary of the English Language, 4th ed. (Boston: Houghton, 2010).




7.com **43b**

The dictionary

463

ONLINE DICTIONARY ENTRY



Source: Merriam-Webster, www.Merriam-Webster.com (2010).



www.ebook777.com

Spelling, word division, pronunciation

The main entry (*re·gard* in the sample entries) shows the correct spelling of the word. When there are two correct spellings of a word (as in *collectible*, *collectable*), both are given, with the preferred spelling usually appearing first.

The dot between *re* and *gard* separates the two syllables and indicates where the word should be divided if it can't fit at the end of a typed line (see 44f). When a word is compound, the main entry shows how to write it: as one word (*crossroad*), as a hyphenated word (*cross-stitch*), or as two words (*cross section*).

The word's pronunciation is given just after the main entry. The accents indicate which syllables are stressed; the other marks are explained in the dictionary's pronunciation key. Many online entries include an audio link to a voice pronouncing the word.

Word endings and grammatical labels

When a word takes endings to indicate grammatical functions (called *inflections*), the endings are listed in boldface, as with *-garded*, *-garding*, and *-gards* in the sample print entry (p. 462).

Labels for the parts of speech and for other grammatical terms are sometimes abbreviated, as they are in the print entry. The most commonly used abbreviations are these:

n.	noun	adj.	adjective
pl.	plural	adv.	adverb
sing.	singular	pron.	pronoun
V.	verb	prep.	preposition
tr.	transitive verb	conj.	conjunction
intr.	intransitive verb	interj.	interjection

Meanings, word origin, synonyms, and antonyms

Sometimes a word can be used as more than one part of speech (*regard*, for instance, can be used as either a verb or a noun). In such



Words that sound alike

.com

43c

a case, all the meanings for one part of speech are given before all the meanings for another, as in the sample entries.

The origin of the word, called its *etymology*, appears in brackets after all the meanings in the print and online versions.

Synonyms, words similar in meaning to the main entry, are frequently listed. In the sample print entry, the dictionary draws distinctions in meaning among the various synonyms. In the online entry, synonyms appear as hyperlinks. Antonyms, which do not appear in the sample entries, are words having a meaning opposite from that of the main entry.

Usage

Usage labels indicate when, where, or under what conditions a particular meaning for a word is appropriately used. Common labels are *informal* (or *colloquial*), *slang*, *archaic*, *poetic*, *nonstandard*, *dialect*, *obsolete*, and *British*. In the sample print entry, two meanings of *regard* are labeled *obsolete* because they are no longer in use. The sample online entry (p. 463) has one meaning labeled *archaic*.

Dictionaries sometimes include usage notes as well. Advice in the notes is based on the opinions of many experts and on actual usage in current publications.

43c Discriminate between words that sound alike but have different meanings.

Words that sound alike or nearly alike but have different meanings and spellings are called *homophones*. The following sets of words are commonly confused. A careful writer will double-check their every use. (See also the glossary of usage at the back of the book.)

affect (verb: to exert an influence) effect (verb: to accomplish; noun: result) its (possessive pronoun: of or belonging to it) it's (contraction of *it is* or *it has*)



www.ebook777.com

loose (adjective: free, not securely attached) lose (verb: to fail to keep, to be deprived of)

principal (adjective: most important; noun: head of a school) principle (noun: a fundamental guideline or truth)

their (possessive pronoun: belonging to them) they're (contraction of *they are*) there (adverb: that place or position)

who's (contraction of *who is* or *who has*) whose (possessive form of *who*)

your (possessive pronoun: belonging to you) you're (contraction of *you are*)

43d Be alert to commonly misspelled words.

absence accidentally accommodate achievement acknowledge acquaintance acquire address all right amateur analyze answer apparently appearance arctic argument arithmetic arrangement

ascend athlete attendance basically beautiful beginning believe benefited bureau business calendar cemetery changeable column commitment committed committee competitive

conceivable conscience conscientious conscious criticism criticize decision definitely descendant desperate different disastrous eighth eligible embarrass emphasize environment especially

exaggerated exercise exhaust existence extraordinary familiar fascinate February foreign forty fourth friend government grammar harass height humorous incidentally





Commonly misspelled words

incredible independence indispensable inevitable intelligence irrelevant irresistible knowledge library license lightning loneliness maintenance maneuver marriage mathematics mischievous necessarv noticeable

occasion occurred occurrence pamphlet parallel particularly pastime permanent permissible perseverance phenomenon physically practically precede preference preferred prejudice presence prevalent

privilege proceed pronunciation publicly quiet quite auizzes receive recognize referred restaurant rhvthm roommate sandwich schedule seize separate sergeant

similar sincerely sophomore strictly subtly succeed surprise thorough tomorrow tragedy transferred trulv unnecessarily usually vacuum villain weird whether writing

43d

,COM

EXERCISE 43-1 The following memo has been run through a spell checker. Proofread it carefully, editing the spelling and typographical errors that remain. More practice:

siege

November 2, 2012

To:	Patricia Wise
From:	Constance Mayhew
Subject:	Express Tours annual report

Thank you for agreeing to draft the annual report for Express Tours. Before you begin you're work, let me outline the initial steps.

First, its essential for you to include brief profiles of top management. Early next week, I'll provide profiles for all manages accept Samuel Heath, who's biographical information

hackerhandbooks.com/bedhandbook

Mechanics > Exercises: 43–2



ks ==> www.ebook777.com

is being revised. You should edit these profiles carefully and than format them according to the enclosed instructions. We may ask you to include other employee's profiles at some point.

Second, you should arrange to get complete financial information for fiscal year 2012 from our comptroller, Richard Chang. (Helen Boyes, to, can provide the necessary figures.) When you get this information, precede according to the plans we discuss in yesterday's meeting. By the way, you will notice from the figures that the sale of our Charterhouse division did not significantly effect net profits.

Third, you should e-mail first draft of the report by December 14. Of coarse, you should proofread you writing.

I am quiet pleased that you can take on this project. If I can answers questions, don't hesitate to call.

44 The hyphen

In addition to the guidelines in this section, a dictionary will help you make decisions about hyphenation.

44a Consult the dictionary to determine how to treat a compound word.

The dictionary indicates whether to treat a compound word as hyphenated (*water-repellent*), as one word (*waterproof*), or as two words (*water table*). If the compound word is not in the dictionary, treat it as two words.

▶ The prosecutor chose not to cross-examine any witnesses.





Fractions and compound numbers

- > All students are expected to record their data in a small note book.
- Alice walked through the looking glass into a backward world.

44b Hyphenate two or more words used together as an adjective before a noun.

Today's teachers depend on both traditional textbook

material and Web-delivered content.

Richa Gupta is not yet a well-known candidate. ►

Generally, do not use a hyphen when such compounds follow the noun.

After our television campaign, Richa Gupta will be

well/known.

Do not use a hyphen to connect -ly adverbs to the words they modify.

A slowly/moving truck tied up traffic.

44c Hyphenate fractions and certain numbers when they are spelled out.

For numbers written as words, use a hyphen in all fractions (twothirds) and in all forms of compound numbers from twenty-one to ninety-nine (thirty-five, sixty-seventh).





44d Use a hyphen with the prefixes all-, ex- (meaning "former"), and self- and with the suffix -elect.

The private foundation is funneling more money into

self-help projects.

The Student Senate bylaws require the president-elect to attend all senate meetings before the transfer of office.

44e Use a hyphen in certain words to avoid ambiguity.

Without the hyphen, there would be no way to distinguish between words such as re-creation and recreation.

Bicycling in the city has always been my favorite form of recreation.

The film was praised for its astonishing re-creation of nineteenth-century London.

Hyphens are sometimes used to separate awkward double or triple letters in compound words (anti-intellectual, cross-stitch).

44f Check for correct word breaks when words must be divided at the end of a line.

Some word processing programs and other computer applications automatically generate word breaks at the ends of lines. In academic writing, it's best to set your computer application



not to hyphenate automatically. This setting will ensure that only words already containing a hyphen (such as *long-distance*, *pre-Roman*) will be hyphenated at the ends of lines.

E-mail addresses and URLs need special attention when they occur at the end of a line of text or in bibliographic citations. You must make a decision about hyphenation in each case.

Do not insert a hyphen to divide electronic addresses. Instead, break an e-mail address after the @ symbol or before a period. It is common practice to break a URL before most marks of punctuation. (For variations in MLA, APA, and *Chicago* styles, see 57a, 62a, and 63e, respectively.)

I repeatedly e-mailed Janine at janine.r.rose@dunbaracademy .org before I gave up and called her cell phone.

To avoid standing in line, I now order stamps online at http://www .usps.com.

EXERCISE 44–1 Edit the following sentences to correct errors in hyphenation. If a sentence is correct, write "correct" after it. Answers appear in the back of the book. *More practice:*

Émile Zola's first readers were scandalized by his slice-of-life novels.

- a. Gold is the seventy-ninth element in the periodic table.
- b. The swiftly-moving tugboat pulled alongside the barge and directed it away from the oil spill in the harbor.
- c. The Moche were a pre-Columbian people who established a sophisticated culture in ancient Peru.
- d. Your dog is well-known in our neighborhood.
- e. Road-blocks were set up along all the major highways leading out of the city.

hackerhandbooks.com/bedhandbook

C Mechanics > Exercises: 44–2 and 44–3



45 Capitalization

In addition to the rules in this section, a good dictionary can tell you when to use capital letters.

45a Capitalize proper nouns and words derived from them; do not capitalize common nouns.

Proper nouns are the names of specific persons, places, and things. All other nouns are common nouns. The following types of words are usually capitalized: names of deities, religions, religious followers, sacred books; words of family relationship used as names; particular places; nationalities and their languages, races, tribes; educational institutions, departments, particular courses; government departments, organizations, political parties; historical movements, periods, events, documents; and trade names.

PROPER NOUNS	COMMON NOUNS
God (used as a name)	a god
Book of Common Prayer	a sacred book
Uncle Pedro	my uncle
Father (used as a name)	my father
Lake Superior	a picturesque lake
the Capital Center	a center for advanced studies
the South	a southern state
Wrigley Field	a baseball stadium
University of Wisconsin	a state university
Geology 101	geology
the Democratic Party	a political party
the Enlightenment	the eighteenth century
Advil	a painkiller



Titles of persons **45b**

//.com

Months, holidays, and days of the week are treated as proper nouns; the seasons and numbers of the days of the month are not.

Our academic year begins on a Tuesday in early September, right after Labor Day.

Graduation is in late spring, on the second of June.

EXCEPTION: Capitalize Fourth of July (or July Fourth) when referring to the holiday.

Names of school subjects are capitalized only if they are names of languages. Names of particular courses are capitalized.

This semester Lee is taking math, physics, French, and English.

Professor Obembe offers Modern American Fiction 501 to graduate students.

The terms *Web* and *Internet* are typically capitalized, but related common nouns are not: *home page, operating system*. Usage varies widely, however, so check with your instructor about whether you should follow the guidelines for MLA, APA, or *Chicago* style (57a, 62a, or 63e, respectively).

CAUTION: Do not capitalize common nouns to make them seem important.

45b Capitalize titles of persons when used as part of a proper name but usually not when used alone.

Professor Margaret Barnes; Dr. Sinyee Sein; John Scott Williams Jr.

District Attorney Marshall was reprimanded for badgering the witness.

The district attorney was elected for a two-year term.

Usage varies when the title of an important public figure is used alone: *The president* [or *President*] *vetoed the bill.*



45c Capitalize titles according to convention.

In both titles and subtitles of works mentioned in the text of a paper, major words such as nouns, pronouns, verbs, adjectives, and adverbs should be capitalized. Minor words such as articles, prepositions, and coordinating conjunctions are not capitalized unless they are the first or last word of a title or subtitle. (In APA style, also capitalize all words of four or more letters. See 62a.)

Capitalize the second part of a hyphenated term in a title if it is a major word but not if it is a minor word. Capitalize chapter titles and the titles of other major divisions of a work following the same guidelines used for titles of complete works.

Seizing the Enigma: The Race to Break the German U-Boat Codes A River Runs through It "I Want to Hold Your Hand" The Canadian Green Page

To see why some of the titles in the list are italicized and some are put in quotation marks, see 42a and 37c.

Titles of works are handled differently in the APA reference list. See "Preparing the list of references" in 62a.

45d Capitalize the first word of a sentence.

The first word of a sentence should be capitalized. When a sentence appears within parentheses, capitalize its first word unless the parentheses appear within another sentence.

Early detection of breast cancer significantly increases survival rates. (See table 2.)

Early detection of breast cancer significantly increases survival rates (see table 2).



45f

.com

First word after a colon

45e Capitalize the first word of a quoted sentence but not a quoted word or phrase.

Loveless writes, "If failing schools are ever to be turned around, much more must be learned about how schools age as institutions" (25).

Russell Baker has written that in this country, sports are "the opiate of the masses" (46).

If a quoted sentence is interrupted by explanatory words, do not capitalize the first word after the interruption. (See also 37e.)

"If you want to go out," he said, "tell me now."

When quoting poetry, copy the poet's capitalization exactly. Many poets capitalize the first word of every line of poetry; a few contemporary poets dismiss capitalization altogether.

it was the week that i felt the city's narrow breezes rush about - Don L. Lee me

45f Capitalize the first word after a colon if it begins an independent clause.

If a group of words following a colon could stand on its own as a complete sentence, capitalize the first word.

Clinical trials called into question the safety profile of the drug: A high percentage of participants reported hypertension and kidney problems.

Preferences vary among academic disciplines. See 57a, 62a, and 63e.



Always use lowercase for a list or an appositive that follows a colon (see 35a).

Students were divided into two groups: residents and commuters.

EXERCISE 45-1 Edit the following sentences to correct errors in capitalization. If a sentence is correct, write "correct" after it. Answers appear in the back of the book. *More practice:* C

On our trip to the West, we visited the grand canyon and the $\begin{array}{ccc} & & \\ &$

- a. Assistant dean Shirin Ahmadi recommended offering more world language courses.
- b. We went to the Mark Taper Forum to see a production of *Angels in America*.
- c. Kalindi has an ambitious semester, studying differential calculus, classical hebrew, brochure design, and greek literature.
- d. Lydia's Aunt and Uncle make modular houses as beautiful as modernist works of art.
- e. We amused ourselves on the long flight by discussing how Spring in Kyoto stacks up against Summer in London.

hackerhandbooks.com/bedhandbook

C Mechanics > Exercises: 45–2 and 45–3

Mechanics > LearningCurve: Capitalization

PART IX

Grammar Basics

46 Parts of speech	478
--------------------	-----

- 47 Sentence patterns 490
- 48 Subordinate word groups 499
- 49 Sentence types 509



Traditional grammar recognizes eight parts of speech: noun, pronoun, verb, adjective, adverb, preposition, conjunction, and interjection. Many words can function as more than one part of speech. For example, depending on its use in a sentence, the word *paint* can be a noun (*The paint is wet*) or a verb (*Please paint the ceiling next*).

46a Nouns

Ν

A noun is the name of a person, place, thing, or concept.

The *lion* in the *cage* growled at the *zookeeper*.

Ν

Nouns sometimes function as adjectives modifying other nouns. Because of their dual roles, nouns used in this manner may be called *noun/adjectives*.

N/ADJ

N/ADJ

Ν

The leather notebook was tucked in the student's backpack.

Nouns are classified in a variety of ways. *Proper* nouns are capitalized, but *common* nouns are not (see 45a). For clarity, writers choose between *concrete* and *abstract* nouns (see 18b). The distinction between *count* nouns and *noncount* nouns can be especially helpful to multilingual writers (see 29a). Most nouns have singular and plural forms; *collective* nouns may be either singular or plural, depending on how they are used (see 21f and 22b). *Possessive* nouns require an apostrophe (see 36a).



Pronouns **46b** 479

//.com

EXERCISE 46-1 Underline the nouns (and noun/adjectives) in the following sentences. Answers appear in the back of the book. More practice: e

The best part of dinner was the chef's newest dessert.

- The stage was set for a confrontation of biblical proportions. а.
- The courage of the mountain climber was an inspiration to the b. rescuers.
- The need to arrive before the guest of honor motivated us to C. navigate the thick fog.
- d. The defense attorney made a final appeal to the jury.
- e. A national museum dedicated to women artists opened in 1987.

46b Pronouns

A pronoun is a word used in place of a noun. Usually the pronoun substitutes for a specific noun, known as its antecedent.

ANT PN When the *battery* wears down, we recharge *it*.

Although most pronouns function as substitutes for nouns, some can function as adjectives modifying nouns. Such pronouns may be called pronoun/adjectives.

PN/ADJ

That bird was at the same window yesterday morning.

Pronouns are classified in the following ways.

Personal pronouns Personal pronouns refer to specific persons or things. They always function as substitutes for nouns.

Singular: I, me, you, she, her, he, him, it

Plural: we, us, you, they, them

hackerhandbooks.com/bedhandbook

C Grammar basics > Exercises: 46-2 to 46-4, 46-19 and 46-20 (all parts of speech) Grammar basics > LearningCurve: Nouns and pronouns



Possessive pronouns Possessive pronouns indicate ownership.

Singular: my, mine, your, yours, her, hers, his, its *Plural:* our, ours, your, yours, their, theirs

Some of these possessive pronouns function as adjectives modifying nouns: *my*, *your*, *his*, *her*, *its*, *our*, *their*.

Intensive and reflexive pronouns Intensive pronouns emphasize a noun or another pronoun (The senator *herself* met us at the door). Reflexive pronouns name a receiver of an action identical with the doer of the action (Paula cut *herself*).

Singular: myself, yourself, himself, herself, itself *Plural:* ourselves, yourselves, themselves

Relative pronouns Relative pronouns introduce subordinate clauses functioning as adjectives (The writer *who won the award* refused to accept it). The relative pronoun, in this case *who*, also points back to a noun or pronoun that the clause modifies (*writer*). (See 48e.)

who, whom, whose, which, that

The pronouns *whichever*, *whoever*, *whomever*, *what*, and *whatever* are sometimes considered relative pronouns, but they introduce noun clauses and do not point back to a noun or pronoun. (See "Noun clauses" in 48e.)

Interrogative pronouns Interrogative pronouns introduce questions (*Who* is expected to win the election?).

who, whom, whose, which, what

Demonstrative pronouns Demonstrative pronouns identify or point to nouns. Frequently they function as adjectives (*This*



chair is my favorite), but they may also function as substitutes for nouns (*This* is my favorite chair).

this, that, these, those

Indefinite pronouns Indefinite pronouns refer to nonspecific persons or things. Most are always singular (*everyone, each*); some are always plural (*both, many*); a few may be singular or plural (see 21e). Most indefinite pronouns function as substitutes for nouns (*Something* is burning), but some can also function as adjectives (*All* campers must check in at the lodge).

all	anything	everyone	nobody	several
another	both	everything	none	some
any	each	few	no one	somebody
anybody	either	many	nothing	someone
anyone	everybody	neither	one	something

Reciprocal pronouns Reciprocal pronouns refer to individual parts of a plural antecedent (By turns, the penguins fed *one another*).

each other, one another

NOTE: See also pronoun-antecedent agreement (22), pronoun reference (23), distinguishing between pronouns such as I and me (24), and distinguishing between *who* and *whom* (25).

EXERCISE 46-5 Underline the pronouns (and pronoun/adjectives) in the following sentences. Answers appear in the back of the book. *More practice:* C

We were intrigued by the video that the fifth graders produced

as their final project.

a. The governor's loyalty was his most appealing trait.

hackerhandbooks.com/bedhandbook

Grammar basics > Exercises: 46–6 to 46–8, 46–19 and 46–20 (all parts of speech)
✓ Grammar basics > LearninoCurve: Nouns and pronouns



- b. In the fall, the geese that fly south for the winter pass through our town in huge numbers.
- c. As Carl Sandburg once said, even he himself did not understand some of his poetry.
- d. I appealed my parking ticket, but you did not get one.
- e. Angela did not mind gossip as long as no one gossiped about her.

46c Verbs

The verb of a sentence usually expresses action (*jump*, *think*) or being (*is*, *become*). It is composed of a main verb possibly preceded by one or more helping verbs.

MV

The horses exercise every day.

HV MV

The task force report was not completed on schedule.

HV HV MV

No one has been defended with more passion than our pastor.

Notice that words, usually adverbs, can intervene between the helping verb and the main verb (was *not* completed). (See 46e.)

Helping verbs

There are twenty-three helping verbs in English: forms of *have*, *do*, and *be*, which may also function as main verbs; and nine modals, which function only as helping verbs. *Have*, *do*, and *be* change form to indicate tense; the nine modals do not.

FORMS OF HAVE, DO, AND BE have, has, had do, does, did be, am, is, are, was, were, being, been



MODALS

can, could, may, might, must, shall, should, will, would

The verb phrase ought to is often classified as a modal as well.

Main verbs

The main verb of a sentence is always the kind of word that would change form if put into these test sentences:

BASE FORM	Usually I (walk, ride).
PAST TENSE	Yesterday I (walked, rode).
PAST PARTICIPLE	I have (walked, ridden) many times before.
PRESENT PARTICIPLE	I am (walking, riding) right now.
-S FORM	Usually he/she/it (walks, rides).

If a word doesn't change form when slipped into the test sentences, you can be certain that it is not a main verb. For example, the noun *revolution*, though it may seem to suggest an action, can never function as a main verb. Just try to make it behave like one (*Today I revolution*...) *Yesterday I revolutioned*...) and you'll see why.

When both the past-tense and the past-participle forms of a verb end in *-ed*, the verb is regular (*walked*, *walked*). Otherwise, the verb is irregular (*rode*, *ridden*). (See 27a.)

The verb *be* is highly irregular, having eight forms instead of the usual five: the base form *be*; the present-tense forms *am*, *is*, and *are*; the past-tense forms *was* and *were*; the present participle *being*; and the past participle *been*. Helping verbs combine with main verbs to create tenses. See 28a.

NOTE: Some verbs are followed by words that look like prepositions but are so closely associated with the verb that they are a part of its meaning. These words are known as *particles*. Common



verb-particle combinations include *bring up, call off, drop off, give in, look up, run into,* and *take off.*

TIP: For more information about using verbs, see these sections of the handbook: active verbs (8), subject-verb agreement (21), Standard English verb forms (27), verb tense and mood (27f and 27g), and multilingual/ESL challenges with verbs (28).

EXERCISE 46-9 Underline the verbs in the following sentences, including helping verbs and particles. If a verb is part of a contraction (such as *is* in *isn't* or *would* in *I'd*), underline only the letters that represent the verb. Answers appear in the back of the book. *More practice:* \bigcirc

The ground under the pine trees wasn't wet from the rain.

- a. My grandmother always told me a soothing story before bed.
- b. There were fifty apples on the tree before the frost killed them.
- c. Morton brought down the box of letters from the attic.
- d. Stay on the main road and you'll arrive at the base camp before us.
- e. The fish struggled vigorously but was trapped in the net.

46d Adjectives

An adjective is a word used to modify, or describe, a noun or pronoun. An adjective usually answers one of these questions: Which one? What kind of? How many?

ADJ the *frisky* horse [Which horse?]

ADJ ADJ cracked old plates [What kind of plates?]

hackerhandbooks.com/bedhandbook

Gerammar basics > Exercises: 46–10 to 46–12, 46–19 and 46–20 (all parts of speech) Grammar basics > LearningCurve: Verbs, adjectives, and adverbs





Adverbs **46e**

7.com

ADJ

nine months [How many months?]

ADI

qualified applicants [What kind of applicants?]

Adjectives usually precede the words they modify. They may also follow linking verbs, in which case they describe the subject. (See 47b.)

ADJ

The decision was unpopular.

The definite article *the* and the indefinite articles *a* and *an* are also classified as adjectives.

ART ART ART A defendant should be judged on the evidence provided to the jury, not on hearsay.

Some possessive, demonstrative, and indefinite pronouns can function as adjectives: their, its, this, all (see 46b). And nouns can function as adjectives when they modify other nouns: apple pie (the noun *apple* modifies the noun *pie*; see 46a).

TIP: You can find more details about using adjectives in 26. If you are a multilingual writer, you may find help with articles and specific uses of adjectives in 29, 30g, and 30h.

46e Adverbs

An adverb is a word used to modify, or qualify, a verb (or verbal), an adjective, or another adverb. It usually answers one of these questions: When? Where? How? Why? Under what conditions? To what degree?

Pull *firmly* on the emergency handle. [Pull how?]



Read the text *first* and *then* complete the exercises. [Read when? Complete when?]

Place the flowers here. [Place where?]

Adverbs modifying adjectives or other adverbs usually intensify or limit the intensity of the word they modify.

ADV

Be extremely kind, and you will have many friends.

ADV

We proceeded very cautiously in the dark house.

The words *not* and *never* are classified as adverbs. A word such as *cannot* contains the helping verb *can* and the adverb *not*. The word *can't* contains the helping verb *can* and a contracted form of *not* (see 36c).

TIP: You can find more details about using adverbs in 26b–26d. Multilingual writers can find more about the placement of adverbs in 30f.

EXERCISE 46–13 Underline the adjectives and circle the adverbs in the following sentences. If a word is a noun or pronoun functioning as an adjective, underline it and mark it as a noun/adjective or pronoun/ adjective. Also treat the articles *a*, *an*, and *the* as adjectives. Answers appear in the back of the book. *More practice:* \bigcirc

Finding an available room during the convention was not easy.

- a. Generalizations lead to weak, unfocused essays.
- b. The Spanish language is wonderfully flexible.
- c. The wildflowers smelled especially fragrant after the steady rain.
- d. I'd rather be slightly hot than bitterly cold.
- e. The cat slept soundly in its wicker basket.

hackerhandbooks.com/bedhandbook

- C Grammar basics > Exercises: 46–14 to 46–18, 46–19 and 46–20 (all parts of speech)
- Grammar basics > LearningCurve: Verbs, adjectives, and adverbs



Prepositions

46f

487

46f Prepositions

A preposition is a word placed before a noun or a pronoun to form a phrase that modifies another word in the sentence. The prepositional phrase functions as an adjective or an adverb.

P

Ρ Ρ The winding road to the summit travels past craters from an extinct volcano.

To the summit functions as an adjective modifying the noun road; past craters functions as an adverb modifying the verb travels; from an extinct volcano functions as an adjective modifying the noun craters. (For more on prepositional phrases, see 48a.)

English has a limited number of prepositions. The most common are included in the following list.

about	beside	from	outside	toward
above	besides	in	over	under
across	between	inside	past	underneath
after	beyond	into	plus	unlike
against	but	like	regarding	until
along	by	near	respecting	unto
among	concerning	next	round	up
around	considering	of	since	upon
as	despite	off	than	with
at	down	on	through	within
before	during	onto	throughout	without
behind	except	opposite	till	
below	for	out	to	

Some prepositions are more than one word long. Along with, as well as, in addition to, next to, and rather than are examples.

TIP: Prepositions are used in idioms such as *capable of* and *dig up* (see 18d). For specific issues for multilingual writers, see 31.



free e basic (S ==> www.ebook777.com

46g Conjunctions

Conjunctions join words, phrases, or clauses, and they indicate the relation between the elements joined.

Coordinating conjunctions A coordinating conjunction is used to connect grammatically equal elements. (See 9b and 14a.) The coordinating conjunctions are *and*, *but*, *or*, *nor*, *for*, *so*, and *yet*.

The sociologist interviewed children but not their parents.

Write clearly, and your readers will appreciate your efforts.

In the first sentence, *but* connects two noun phrases; in the second, *and* connects two independent clauses.

Correlative conjunctions Correlative conjunctions come in pairs; they connect grammatically equal elements.

either . . . or neither . . . nor not only . . . but also whether . . . or both . . . and

Either the painting was brilliant or it was a forgery.

Subordinating conjunctions A subordinating conjunction introduces a subordinate clause and indicates the relation of the clause to the rest of the sentence. (See 48e.) The most common subordinating conjunctions are *after*, *although*, *as*, *as if*, *because*, *before*, *if*, *in order that*, *once*, *since*, *so that*, *than*, *that*, *though*,

hackerhandbooks.com/bedhandbook

C Grammar basics > Exercises: 46–19 and 46–20 (all parts of speech)

Grammar basics > LearningCurve: Prepositions and conjunctions



unless, until, when, where, whether, and while. (For a complete list, see p. 507.)

When the fundraiser ends, we expect to have raised more than half a million dollars.

Conjunctive adverbs Conjunctive adverbs connect independent clauses and indicate the relation between the clauses. They can be used with a semicolon to join two independent clauses in one sentence, or they can be used alone with an independent clause. The most common conjunctive adverbs are *finally*, *furthermore*, *however*, *moreover*, *nevertheless*, *similarly*, *then*, *therefore*, and *thus*. (For a complete list, see p. 423.)

The photographer failed to take a light reading; *therefore*, all the pictures were underexposed.

During the day, the kitten sleeps peacefully. *However*, when night falls, the kitten is wide awake and ready to play.

Conjunctive adverbs can appear at the beginning or in the middle of a clause.

When night falls, *however*, the kitten is wide awake and ready to play.

TIP: The ability to distinguish between conjunctive adverbs and coordinating conjunctions will help you avoid run-on sentences and make punctuation decisions (see 20, 32a, and 32f). The ability to recognize subordinating conjunctions will help you avoid sentence fragments (see 19).

46h Interjections

An interjection is a word used to express surprise or emotion (*Oh! Hey! Wow!*).



490



Sentence patterns

47 Sentence patterns

The vast majority of English sentences conform to one of these five patterns:

subject/verb/subject complement subject/verb/direct object subject/verb/indirect object/direct object subject/verb/direct object/object complement subject/verb

Adverbial modifiers (single words, phrases, or clauses) may be added to any of these patterns, and they may appear nearly anywhere—at the beginning, in the middle, or at the end.

Predicate is the grammatical term given to the verb plus its objects, complements, and adverbial modifiers.

47a Subjects

The subject of a sentence names whom or what the sentence is about. The simple subject is always a noun or pronoun; the complete subject consists of the simple subject and any words or word groups modifying the simple subject.

The complete subject

To find the complete subject, ask Who? or What?, insert the verb, and finish the question. The answer is the complete subject.

COMPLETE SUBJECT -

The devastating effects of famine can last for many years.



Who or what can last for many years? The devastating effects of famine.

COMPLETE SUBJECT __________ Adventure novels that contain multiple subplots are often made into successful movies.

Who or what are often made into movies? Adventure novels that contain multiple subplots.

COMPLETE — SUBJECT —

In our program, student teachers work full-time for ten months.

Who or what works full-time for ten months? *Student teachers*. Notice that *In our program, student teachers* is not a sensible answer to the question. (It is not safe to assume that the subject must always appear first in a sentence.)

The simple subject

To find the simple subject, strip away all modifiers in the complete subject. This includes single-word modifiers such as *the* and *devastating*, phrases such as *of famine*, and subordinate clauses such as *that contain multiple subplots*.

 $rac{SS}{}$ The devastating effects of famine can last for many years.

∟ ss ⊐

Adventure novels that contain multiple subplots are often made into successful movies.

A sentence may have a compound subject containing two or more simple subjects joined with a coordinating conjunction such as *and*, *but*, or *or*.

Great commitment and a little luck make a successful actor.



free e basic (S ==> www.ebook777.com

Understood subjects

In imperative sentences, which give advice or issue commands, the subject is understood but not actually present in the sentence. The subject of an imperative sentence is understood to be *you*.

[You] Put your hands on the steering wheel.

Subject after the verb

Although the subject ordinarily comes before the verb (*The planes took off*), occasionally it does not. When a sentence begins with *There is* or *There are* (or *There was* or *There were*), the subject follows the verb. In such inverted constructions, the word *There* is an expletive, an empty word serving merely to get the sentence started.

^{SS} ¬ There are *eight planes waiting to take off.*

Occasionally a writer will invert a sentence for effect.

Joyful is the child whose school closes for snow.

Joyful is an adjective, so it cannot be the subject. Turn this sentence around and its structure becomes obvious.

The child whose school closes for snow is joyful.

In questions, the subject frequently appears between the helping verb and the main verb.

HV _____SS ____ MV Do *Kenyan marathoners* train year-round?

TIP: The ability to recognize the subject of a sentence will help you edit for fragments (19), subject-verb agreement (21), pronouns such as I and me (24), missing subjects (30b), and repeated subjects (30c).



,COM

47b

Verbs, objects, complements

EXERCISE 47-1 In the following sentences, underline the complete subject and write SS above the simple subject(s). If the subject is an understood you, insert you in parentheses. Answers appear in the back of the book. More practice:

- 55 --55-Parents and their children often look alike.

- The hills and mountains seemed endless, and the snow atop а. them glistened.
- In foil fencing, points are scored by hitting an electronic target. b.
- Do not stand in the aisles or sit on the stairs. c.
- d. There were hundreds of fireflies in the open field.
- e. The evidence against the defendant was staggering.

47b Verbs, objects, and complements

Section 46c explains how to find the verb of a sentence. A sentence's verb is classified as linking, transitive, or intransitive, depending on the kinds of objects or complements the verb can (or cannot) take.

Linking verbs and subject complements

Linking verbs connect the subject to a subject complement, a word or word group that completes the meaning of the subject by renaming or describing it.

If the subject complement renames the subject, it is a noun or noun equivalent (sometimes called a predicate noun).

S-A phone call requesting personal information may be a scam.

hackerhandbooks.com/bedhandbook

Grammar basics > Exercises: 47-2 to 47-4

Sentence patterns

47h

494

If the subject complement describes the subject, it is an adjective or adjective equivalent (sometimes called a *predicate adjective*).

free e basic (S ==> www.ebook777.com

S V SC Last month's temperatures were mild.

Whenever they appear as main verbs (rather than helping verbs), the forms of *be—be*, *am*, *is*, *are*, *was*, *were*, *being*, *been*—usually function as linking verbs. In the preceding examples, for instance, the main verbs are *be* and *were*.

Verbs such as *appear*, *become*, *feel*, *grow*, *look*, *make*, *seem*, *smell*, *sound*, and *taste* are linking when they are followed by a word or word group that renames or describes the subject.

As it thickens, the sauce will look unappealing.

Transitive verbs and direct objects

A transitive verb takes a direct object, a word or word group that names a receiver of the action.

The hungry cat clawed the bag of dry food.

The simple direct object is always a noun or pronoun, in this case *bag*. To find it, simply strip away all modifiers.

Transitive verbs usually appear in the active voice, with the subject doing the action and a direct object receiving the action. Active-voice sentences can be transformed into passive, with the subject receiving the action. (See 47c.)

Transitive verbs, indirect objects, and direct objects

The direct object of a transitive verb is sometimes preceded by an indirect object, a noun or pronoun telling to whom or for whom the action of the sentence is done.

S V 10 DO S V 10 DO You give her some yarn, and she will knit you a scarf.



Verbs, objects, complements

The simple indirect object is always a noun or pronoun. To test for an indirect object, insert the word to or for before the word or word group in question. If the sentence makes sense, the word or word group is an indirect object.

You give [to] her some yarn, and she will knit [for] you a scarf.

An indirect object may be turned into a prepositional phrase using to or for: You give some yarn to her, and she will knit a scarf for you.

Only certain transitive verbs take indirect objects. Some examples are ask, bring, find, get, give, hand, lend, make, offer, pay, promise, read, send, show, teach, tell, throw, and write.

Transitive verbs, direct objects, and object complements

The direct object of a transitive verb is sometimes followed by an object complement, a word or word group that renames or describes the object.

DO _____OC _____ S People often consider chivalry a thing of the past.

The kiln makes clay firm and strong.

When the object complement renames the direct object, it is a noun or pronoun (such as *thing*). When it describes the direct object, it is an adjective (such as *firm* and *strong*).

Intransitive verbs

— S — _ _

Intransitive verbs take no objects or complements.

— S — _ _ _ V The audience laughed.

The driver accelerated in the straightaway.



Nothing receives the actions of laughing and accelerating in these sentences, so the verbs are intransitive. Notice that such verbs may or may not be followed by adverbial modifiers. In the second sentence, *in the straightaway* is an adverbial prepositional phrase modifying *accelerated*.

NOTE: The dictionary will tell you whether a verb is transitive or intransitive. Some verbs can be both transitive and intransitive.

TRANSITIVE Sandra *flew* her small plane over the canyon.

INTRANSITIVE A flock of migrating geese *flew* overhead.

In the first example, *flew* has a direct object that receives the action: *her small plane*. In the second example, the verb is followed by an adverb (*overhead*), not by a direct object.

EXERCISE 47-5 Label the subject complements and direct objects in the following sentences, using the labels *SC* and *DO*. If a subject complement or a direct object consists of more than one word, bracket and label all of it. Answers appear in the back of the book. *More practice:*

The sharp right turn confused most drivers.

- a. Textbooks are expensive.
- b. Samurai warriors never fear death.
- c. Successful coaches always praise their players' efforts.
- d. St. Petersburg was the capital of the Russian Empire for two centuries.
- e. The medicine tasted bitter.

EXERCISE 47-6 Each of the following sentences (p. 497) has either an indirect object followed by a direct object or a direct object followed by an object complement. Label the objects and complements, using the labels *IO*, *DO*, and *OC*. If an object or a complement consists of more than one word, bracket and label all of it. Answers appear in the back of the book. *More practice*:

hackerhandbooks.com/bedhandbook

Grammar basics > Exercises: 47–7 to 47–12





7.com

Pattern variations **47c**

— DO — — — OC — Most people consider their own experience normal.

- Stress can make adults and children weary. а.
- The dining hall offered students healthy meal choices. b.
- Consider the work finished. C.
- d. We showed the agent our tickets, and she gave us boarding passes.
- Zita has made community service her priority this year. e.

47c Pattern variations

Although most sentences follow one of the five patterns listed on page 490, variations of these patterns commonly occur in questions, commands, sentences with delayed subjects, and passive transformations.

Questions and commands

Questions are sometimes patterned in normal word order, with the subject preceding the verb.

s r v m

Who will have the most hits this season?

Often, the pattern of a question is inverted, with the subject appearing between the helping verb and the main verb or after the verb.

HV S MV Will he have the most hits this season?

V _____ S ____ Why is the number of hits an important statistic?

In commands, the subject of the sentence is an understood you.

S

[You] Pay attention to the road.



e e basic (S ==> WWW.ebook777.com

V _____S _____

Sentence patterns

Sentences with delayed subjects

Writers sometimes choose to delay the subject of a sentence to achieve a special effect such as suspense or humor.

Behind the phony tinsel of Hollywood lies the real tinsel.

The subject of the sentence is also delayed in sentences opening with the expletive There or It. When used as expletives, the words *There* and *It* have no strict grammatical function; they serve merely to get the sentence started.

_____S _____ There are thirty thousand spectators in the stadium.

_____S _____ It is best to avoid trans fats.

The subject in the second example is an infinitive phrase. (See 48b.)

Passive transformations

Transitive verbs, those that can take direct objects, usually appear in the active voice. In the active voice, the subject does the action, and a direct object receives the action.

_____S _____ V ____DO ____ The fireworks display dazzled the viewers on the ACTIVE Esplanade.

Sentences in the active voice may be transformed into the passive voice, with the subject receiving the action instead.

The viewers on the Esplanade were dazzled by the fireworks display.

PASSIVE



Prepositional phrases

48a

What was once the direct object (*the viewers on the Esplanade*) has become the subject in the passive-voice transformation, and the original subject appears in a prepositional phrase beginning with *by*. The *by* phrase is frequently omitted in passive-voice constructions.

PASSIVE The viewers on the Esplanade were dazzled.

Verbs in the passive voice can be identified by their form alone. The main verb is always a past participle, such as *dazzled* (see 46c), preceded by a form of *be* (*be*, *am*, *is*, *are*, *was*, *were*, *being*, *been*): *were dazzled*. Sometimes adverbs intervene (*were usually dazzled*).

TIP: Avoid using the passive voice when the active voice would be more appropriate (see 8a).

48 Subordinate word groups

Subordinate word groups include phrases and clauses. Phrases are subordinate because they lack a subject and a verb; they are classified as prepositional, verbal, appositive, and absolute (see 48a–48d). Subordinate clauses have a subject and a verb, but they begin with a word (such as *although*, *that*, or *when*) that marks them as subordinate (see 48e).

48a Prepositional phrases

A prepositional phrase begins with a preposition such as *at*, *by*, *for*, *from*, *in*, *of*, *on*, *to*, or *with* (see 46f) and usually ends with a noun or noun equivalent: *on the table*, *for him*, *by sleeping late*. The noun or noun equivalent is known as the *object of the preposition*.



500

Subordinate word groups

Prepositional phrases function as adjectives or as adverbs. As an adjective, a prepositional phrase nearly always appears immediately following the noun or pronoun it modifies.

The hut had walls of mud.

Adjective phrases usually answer one or both of the questions Which one? and What kind of? If we ask Which walls? or What kind of walls? we get a sensible answer: walls of mud.

Adverbial prepositional phrases usually modify the verb, but they can also modify adjectives or other adverbs. When a prepositional phrase modifies the verb, it can appear nearly anywhere in a sentence.



During a mudslide, the terrain can change drastically.

If a prepositional phrase is movable, you can be certain that it is adverbial.

In the cave, the explorers found well-preserved prehistoric drawings.

The explorers found well-preserved prehistoric drawings in the cave.

Adverbial word groups usually answer one of these questions: When? Where? How? Why? Under what conditions? To what degree?

James walked his dog how? On a leash.

Sabrina will adjust to life in Ecuador when? In time.



Verbal phrases **48b**

7.com

501

The terrain can change drastically *under what conditions? During a mudslide.*

In questions and subordinate clauses, a preposition may appear after its object.

What are you afraid of?

We avoided the bike trail that John had warned us about.

EXERCISE 48-1 Underline the prepositional phrases in the following sentences. Tell whether each one is an adjective phrase or an adverb phrase and what it modifies in the sentence. Answers appear in the back of the book. *More practice:*

Flecks of mica glittered in the new granite floor. (Adjective phrase modifying "Flecks"; adverb phrase modifying "glittered")

- a. In northern Italy, we met many people who speak German as their first language.
- b. William completed the three-mile hike through the thick forest with ease.
- c. To my boss's dismay, I was late for work again.
- d. The traveling exhibit of Mayan artifacts gave viewers new insight into pre-Columbian culture.
- e. In 2002, the euro became the official currency in twelve European countries.

48b Verbal phrases

A verbal is a verb form that does not function as the verb of a clause. Verbals include infinitives (the word *to* plus the base form of the verb), present participles (the *-ing* form of the verb), and past participles (the verb form usually ending in *-d*, *-ed*, *-n*, *-en*, or *-t*). (See 27a and 46c.)

hackerhandbooks.com/bedhandbook Grammar basics > Exercises: 48-2 to 48-5



Subordinate word groups

48b

502

	PRESENT	PAST
INFINITIVE	PARTICIPLE	PARTICIPLE
to dream	dreaming	dreamed
to choose	choosing	chosen
to build	building	built
to grow	growing	grown

Instead of functioning as the verb of a clause, a verbal functions as an adjective, a noun, or an adverb.

ADJECTIVE	Broken promises cannot be fixed.
NOUN	Constant complaining becomes wearisome.
ADVERB	Can you wait to celebrate?

Verbals with objects, complements, or modifiers form verbal phrases.

In my family, singing loudly is more appreciated than singing well.

Governments exist to protect the rights of minorities.

Like verbals, verbal phrases function as adjectives, nouns, or adverbs. Verbal phrases are ordinarily classified as participial, gerund, and infinitive.

Participial phrases

Participial phrases always function as adjectives. Their verbals are either present participles (such as *dreaming*, *asking*) or past participles (such as *stolen*, *reached*).

Participial phrases frequently appear immediately following the noun or pronoun they modify.

Congress shall make no law abridging the freedom of speech

or of the press.

Participial phrases are often movable. They can precede the word they modify.





Verbal phrases **48b**

503

Being a weight-bearing joint, the knee is among the most frequently injured.

They may also appear at some distance from the word they modify.

Last night we saw a *play* that affected us deeply, written with

profound insight into the lives of immigrants.

Gerund phrases

Gerund phrases are built around present participles (verb forms that end in -ing), and they always function as nouns: usually as subjects, subject complements, direct objects, or objects of a preposition.

_____S _____ Rationalizing a fear can eliminate it.

The key to good sauce is browning the mushrooms.

_____DO _____ Lizards usually enjoy sunning themselves.

The American Heart Association has documented the benefits OBJ OF PREP of diet and exercise in reducing the risk of heart attack.

_____ SC _____

Infinitive phrases

Infinitive phrases, usually constructed around to plus the base form of the verb (to call, to drink), can function as nouns, as adjectives, or as adverbs. When functioning as a noun, an infinitive phrase may appear in almost any noun slot in a sentence, usually as a subject, subject complement, or direct object.

www.ebook777.com

Subordinate word groups

KS E

basic **48b**

tree e

504

To live without health insurance is risky.

The orchestra wanted to make its premier season memorable.

_____ DO -

Infinitive phrases functioning as adjectives usually appear immediately following the noun or pronoun they modify.

The Nineteenth Amendment gave women the right to vote.

The infinitive phrase modifies the noun *right*. Which right? *The right to vote*.

Adverbial infinitive phrases usually qualify the meaning of the verb, telling when, where, how, why, under what conditions, or to what degree an action occurred.

Volunteers rolled up their pants to wade through the flood waters.

NOTE: In some constructions, the infinitive is unmarked; that is, the *to* does not appear. (See 28f.)

Graphs and charts can help researchers [to] present complex data.

EXERCISE 48-6 Underline the verbal phrases in the following sentences. Tell whether each phrase is participial, gerund, or infinitive and how each is used in the sentence. Answers appear in the back of the book. *More practice*:

Do you want to watch that documentary? (Infinitive phrase

used as direct object of "Do want")

- a. Updating your software will fix the computer glitch.
- b. The challenge in decreasing the town budget is identifying nonessential services.

hackerhandbooks.com/bedhandbook

C Grammar basics > Exercises: 48-7 to 48-9



7.com

505

48e

Subordinate clauses

- C. Cathleen tried to help her mother by raking the lawn.
- d. Understanding little, I had no hope of passing my biology final.
- Working with animals gave Steve a sense of satisfaction. e.

48c Appositive phrases

Appositive phrases describe nouns or pronouns. Instead of modifying nouns or pronouns, however, appositive phrases rename them. In form they are nouns or noun equivalents.

Bloggers, conversationalists at heart, are the online equivalent of radio talk show hosts.

Appositives are said to be "in apposition to" the nouns or pronouns they rename. Conversationalists at heart is in apposition to the noun Bloggers.

48d Absolute phrases

An absolute phrase modifies a whole clause or sentence, not just one word. It consists of a noun or noun equivalent usually followed by a participial phrase.

Her words reverberating in the hushed arena, the senator urged the crowd to support her former opponent.

48e Subordinate clauses

Subordinate clauses are patterned like sentences, having subjects and verbs and sometimes objects or complements. But they function within sentences as adjectives, adverbs, or nouns. They cannot stand alone as complete sentences.

A subordinate clause usually begins with a subordinating conjunction or a relative pronoun. The chart on page 507 classifies these words according to the kinds of clauses (adjective, adverb, or noun) they introduce.







Subordinate word groups

Adjective clauses

Adjective clauses modify nouns or pronouns, usually answering the question Which one? or What kind of? Most adjective clauses begin with a relative pronoun (who, whom, whose, which, or that). In addition to introducing the clause, the relative pronoun points back to the noun that the clause modifies.

The coach chose players who would benefit from intense drills.

A book that goes unread is a writer's worst nightmare.

Relative pronouns are sometimes "understood."

The things [that] we cherish most are the things [that] we might lose.

Occasionally an adjective clause is introduced by a relative adverb, usually when, where, or why.

The aging actor returned to the stage where he had made his debut as Hamlet half a century earlier.

The parts of an adjective clause are often arranged as in sentences (subject/verb/object or complement).

S DO Sometimes it is our closest friends who disappoint us.

Frequently, however, the object or complement appears first, out of the normal order of subject/verb/object.

DO S They can be the very friends whom we disappoint.

TIP: For punctuation of adjective clauses, see 32e and 33e. For advice about avoiding repeated words in adjective clauses, see 30d.



.COM

507

48e

Subordinate clauses

Words that introduce subordinate clauses

Words introducing adjective clauses

Relative pronouns: that, which, who, whom, whose Relative adverbs: when, where, why

Words introducing adverb clauses

Subordinating conjunctions: after, although, as, as if, because, before, even though, if, in order that, since, so that, than, that, though, unless, until, when, where, whether, while

Words introducing noun clauses

Relative pronouns: which, who, whom, whose

Other pronouns: what, whatever, whichever, whoever, whomever

Other subordinating words: how, if, that, when, whenever, where, wherever, whether, why

Adverb clauses

Adverb clauses modify verbs, adjectives, or other adverbs, usually answering one of these questions: When? Where? Why? How? Under what conditions? To what degree? They always begin with a subordinating conjunction (such as after, although, because, that, though, unless, or when). (For a complete list, see the chart on this page.)



Kate would have made the team if she hadn't broken her ankle.

Adverb clauses are usually movable when they modify a verb. In the preceding examples, for instance, the adverb clauses can be moved without affecting the meaning of the sentences.



The hikers prepared their camp *when the sun went down*. If she hadn't broken her ankle, Kate would have made the team.

When an adverb clause modifies an adjective or an adverb, it is not movable; it must appear next to the word it modifies. In the following examples, the *when* clause modifies the adjective *Uncertain*, and the *than* clause modifies the adverb *better*.

Uncertain when the baby would be born, Ray and Leah stayed close to home.

Jackie can dance better than I can walk.

Adverb clauses are sometimes elliptical, with some of their words being understood but not appearing in the sentence.

When [it is] renovated, the dorm will hold six hundred students.

Noun clauses

A noun clause functions just like a single-word noun, usually as a subject, a subject complement, a direct object, or an object of a preposition. It usually begins with one of the following words: *how, if, that, what, whatever, when, where, whether, which, who, whoever, whom, whomever, whose, why.* (For a complete list, see the chart on p. 507.)

Whoever leaves the house last must double-lock the door.

Copernicus argued that the sun is the center of the universe.

- DO -

The subordinating word introducing the clause may or may not play a significant role in the clause. In the preceding examples, *Whoever* is the subject of its clause, but *that* does not perform a function in its clause.

As with adjective clauses, the parts of a noun clause may appear in normal order (subject/verb/object or complement) or out of their normal order.





Sentence types

// com

509

basic **49**

S V _ DO _ ___ Loyalty is what keeps a friendship strong.

> DO s v

New Mexico is where we live.

EXERCISE 48–10 Underline the subordinate clauses in the following sentences. Tell whether each clause is an adjective clause, an adverb clause, or a noun clause and how it is used in the sentence. Answers appear in the back of the book. More practice:

Show the committee the latest draft before you print the

final report. (Adverb clause modifying "Show")

- The city's electoral commission adjusted the voting process so а. that every vote would count.
- b. A marketing campaign that targets baby boomers may not appeal to young professionals.
- After the Tambora volcano erupted in the southern Pacific in c. 1815, no one realized that it would contribute to the "year without a summer" in Europe and North America.
- The concept of peak oil implies that at a certain point there will d. be no more oil to extract from the earth.
- Details are easily overlooked when you are rushing. e.

Sentence types

Sentences are classified in two ways: according to their structure (simple, compound, complex, and compound-complex) and according to their purpose (declarative, imperative, interrogative, and exclamatory).

hackerhandbooks.com/bedhandbook Grammar basics > Exercises: 48-11 to 48-15





49a Sentence structures

Depending on the number and the types of clauses they contain, sentences are classified as simple, compound, complex, or compound-complex.

Clauses come in two varieties: independent and subordinate. An independent clause contains a subject and a predicate, and it either stands alone or could stand alone as a sentence. A subordinate clause also contains a subject and a predicate, but it functions within a sentence as an adjective, an adverb, or a noun; it cannot stand alone. (See 48e.)

Simple sentences

A simple sentence is one independent clause with no subordinate clauses.

-INDEPENDENT CLAUSE -Without a passport, Eva could not visit her grandparents in

Hungary.

A simple sentence may contain compound elements-a compound subject, verb, or object, for example-but it does not contain more than one full sentence pattern. The following sentence is simple because its two verbs (*comes in and goes out*) share a subject (Spring).

-INDEPENDENT CLAUSE -Spring comes in like a lion and goes out like a lamb.

Compound sentences

A compound sentence is composed of two or more independent clauses with no subordinate clauses. The independent clauses are



, COM

511

49a

Sentence structures

usually joined with a comma and a coordinating conjunction (and, but, or, nor, for, so, yet) or with a semicolon. (See 14a.)

INDEPENDENT		INDEPENDENT
CLAUSE	Г	CLAUSE
The car broke down,	but a	rescue van arrived within minutes.

A shark was spotted near shore; people left immediately.

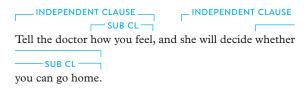
Complex sentences

A complex sentence is composed of one independent clause with one or more subordinate clauses. (See 48e.)

	SUBORDINATE
ADJECTIVE	The pitcher who won the game is a rookie.
ADVERB	SUBORDINATE CLAUSE
	SUBORDINATE
NOUN	What matters most to us is a quick commute.

Compound-complex sentences

A compound-complex sentence contains at least two independent clauses and at least one subordinate clause. The following sentence contains two independent clauses, each of which contains a subordinate clause.







Writers use declarative sentences to make statements, imperative sentences to issue requests or commands, interrogative sentences to ask questions, and exclamatory sentences to make exclamations.

DECLARATIVE	The echo sounded in our ears.
IMPERATIVE	Love your neighbor.
INTERROGATIVE	Did the better team win tonight?
EXCLAMATORY	We're here to save you!

EXERCISE 49-1 Identify the following sentences as simple, compound, complex, or compound-complex. Identify the subordinate clauses and classify them according to their function: adjective, adverb, or noun. (See 48e.) Answers appear in the back of the book. *More practice*:

The deli in Courthouse Square was crowded with lawyers

at lunchtime. (Simple)

- a. Fires that are ignited in dry areas spread especially quickly.
- b. The early Incas were advanced; they used a calendar and developed a decimal system.
- c. Elaine's jacket was too thin to block the wintry air.
- d. Before we leave for the station, we always check the Amtrak Web site.
- e. Decide when you want to leave, and I will be there to pick you up.

hackerhandbooks.com/bedhandbook

Grammar basics > Exercises: 49-2 and 49-3

PART X

Researched Writing

- 50 Thinking like a researcher; gathering sources 515
- 51 Managing information; taking notes responsibly 530
- 52 Evaluating sources 538

WRITING MLA PAPERS

- 53 Supporting a thesis 557
- 54 Citing sources; avoiding plagiarism 563
- 55 Integrating sources 570
- 56 MLA documentation style 582
- 57 MLA manuscript format; sample research paper 652

WRITING APA PAPERS

- 58 Supporting a thesis 663
- 59 Citing sources; avoiding plagiarism 666
- 60 Integrating sources 671
- 61 APA documentation style 680
- 62 APA manuscript format; sample research paper 723

WRITING CHICAGO PAPERS

63 Chicago papers 739

513

www.ebook777.com Becoming a College Writer

curiosity engagement responsibility reflection

Join a research conversation

"Pursue your research with passion and energy. Find out what has been written about your topic, but also what's missing from the conversation." - Stephen Thacker, University of Alabama

You probably have conducted research in the past – perhaps to seek information or report what others have said about a topic.

For college research, you'll be asked to go beyond reporting the views of others; you'll develop your own authority by stating your positions and *contributing* your ideas to ongoing conversations. Becoming a college writer requires you to engage with, learn from, and question the ideas of experts in order to shape your own ideas.

One approach is to start with your own curiosity: What problems interest you? What topics do you want to learn more about? Read and view a wide range of sources, and try to understand not only what has been written about an issue but also, as Thacker suggests, "what's missing from the conversation." Asking such questions can help you find entry points in a debate.

 Think about issues you care about—either because you have strong opinions about them or because they affect you, your family, or your community. Write briefly about one issue: What new angle might you bring? What's "missing from the conversation"?



MORE

Assessing the writing situation, 1a Asking a research question, 50b

514



7.com

515

50a

Managing the research project

50 Thinking like a researcher; gathering sources

A college research assignment asks you to pose questions worth exploring, read widely in search of possible answers, interpret what you read, draw reasoned conclusions, and support those conclusions with evidence. In short, it asks you to enter a research conversation by being in conversation with other writers and thinkers who have explored and studied your topic. As you listen to and learn from the voices already in the conversation-paying attention to the evidence presented and countered-you may begin to realize what hasn't been said and needs to be said, and you'll find entry points where you can add your own insights and ideas.

Becoming a confident researcher means figuring out how to respond to and engage with ideas, find your own voice, and present your ideas alongside other people's thoughts. It also requires embracing the idea that writing with sources is a process that takes time. As your ideas evolve, you may find that the process leads you in unexpected directions-perhaps new questions in the conversation require you to create a new search strategy, find additional sources, and challenge your initial assumptions. Keep an open mind throughout the process, be curious, and enjoy the work of finding answers to questions that matter to you.

50a Manage the project.

When you get started on a research project, you need to understand the assignment, choose what direction to head in, and quickly get the big picture for the topic you choose. You then have to fit all of these tasks into an already crowded schedule. The following tips will help you manage the beginning phase of research.

(S ==> WW

www.ebook777.com

Thinking like a researcher; gathering sources

Managing time

res 50b

free e

516

When you receive your assignment, set a realistic schedule of deadlines. Think about how much time you might need for each step on the way to your final draft. One student created a calendar to map out her tasks for a research paper assigned on October 3 and due October 31, keeping in mind that some tasks might overlap or need to be repeated. Notice that at the beginning of her project she started a research log to keep accurate records of the sources she read and her ideas about them. Notice, too, that she has budgeted more than a week for drafting and revising the paper.

Getting the big picture

As you consider a possible research topic, set aside some time to learn what people are saying about it by skimming sources on the Web or in library databases recommended by an instructor or a librarian. Ask yourself what aspects of the topic are generating the most debate. Why and how are people disagreeing? Which approaches seem the most intriguing? Think of this process as taking an aerial view of the topic. Once you have a sense of the landscape of the topic, you can zoom in closer to examine subtopics that look interesting. You may have to zoom in and out several times before you decide where to focus. If you zoom in too close, you may have difficulty finding sources or identifying the debate. You may have to zoom out to get a slightly broader view.

50b Pose questions worth exploring.

Working within the guidelines of your assignment, come up with a few preliminary questions that seem worth researching questions that you are interested in exploring, that you feel would engage your audience, and about which there is substantial debate. You'll find the research process more rewarding and meaningful if you choose questions that you care about.



Posing questions **50b**

517

res 7.COM

SAMPLE CALENDAR FOR A RESEARCH ASSIGNMENT

2	3	4	5	6	7	8
	Receive and analyze the	Pose questions you might explore.	Talk with a	Start research log. reference	Settle on a topic; narrow the	Revise research questions.
	assign- ment.		librarian; p search stra		focus.	Locate sources.
9	10	11	12	13	14	15
Read, take compile a v	notes, and working bibli	ography.		Draft a working thesis and an	Draft the pa	 aper. ———
				outline.		
16	17	18	19 Visit the	20	21	22
	t the paper	>	writing	Do addition		
P Diu	t the puper.		center for feedback.	research if	neeaea.	
23	24	25	26	27	28	29
Ask peers for feedback.				Prepare a l works cited		Proof- read the final draft.
Revise the if necessar	paper; ry, revise the	thesis.				urun.
30 Proof- read the final draft.	31 Submit the final draft.					



Thinking like a researcher; gathering sources

Thinking like a researcher

50b

free e

518

To develop your authority as a researcher, you need to think like a researcher - asking interesting questions, becoming well informed through reading and evaluating sources, and citing sources to acknowledge other researchers.

Be curious. What makes you angry, concerned, or perplexed? What topics and debates do you care about? What problems do you want to help solve? Explore your topic from multiple perspectives, and let your curiositv drive vour project.

Be engaged. Talk with a librarian and learn how to use your library's research tools and resources. Once you find promising sources, let one source lead you to another; follow bibliographic clues to learn who else has written about your topic. Listen to the key voices in the research conversation you've joined - and then respond.

Be responsible. Use sources to develop and support your ideas rather than patching them together to let them speak for you. From the start of your research project, keep careful track of sources you read or view (see 51), place quotation marks around words copied from sources, and maintain accurate records for all bibliographic information.

Be reflective. Keep a research log, and use your log to explore various points you are developing and to pose counterarguments to your research argument. Research is never a straightforward path, so use your log to reflect on the evolution of your project as well as your evolution as a researcher.

Here, for example, are some preliminary questions jotted down by students enrolled in a variety of college courses.

- Why are boys diagnosed with attention deficit disorder • more often than girls are?
- Do nutritional food labels inform consumers or confuse them? .
- Should states require public schools to adopt antibullying • policies?
- Why was amateur archaeologist Heinrich Schliemann such a controversial figure in his own time?



7.com

519

50b

Posing questions

As you think about possible questions, choose those that are focused (not too broad), challenging (not just factual), and grounded (not too speculative) as possible entry points in a conversation.

Choosing a focused question

If your initial question is too broad, given the length of the paper you plan to write, look for ways to restrict your focus (see also "Subject" on p. 14). Here, for example, is how two students refined their initial questions.

TOO BROAD	FOCUSED
What are the benefits of stricter auto emissions standards?	How will stricter auto emissions standards create new auto industry jobs and make US carmakers more competitive in the world market?
What causes depression?	How has the widespread use of antidepressant drugs affected teenage suicide rates?

Choosing a challenging question

Your research paper will be more interesting to both you and vour audience if you base it on an intellectually challenging line of inquiry. Avoid factual questions that fail to provoke thought or engage readers in a debate; such questions lead to reports or lists of facts, not to researched arguments.

TOO FACTUAL	CHALLENGING
Is autism on the rise?	Why is autism so difficult to treat?
Where is wind energy	What makes wind farms economically
being used?	viable?

You will need to address a factual question in the course of answering a more challenging one. For example, if you were writing about promising treatments for autism, you would no



doubt answer the question "What is autism?" at some point in your paper and even analyze competing definitions of autism to help support your arguments about the challenges of treating the condition. It would be unproductive, however, to use the factual question as the focus for the entire paper.

Choosing a grounded question

Make sure that your research question is grounded, not too speculative. Although speculative questions—such as those that address morality or beliefs—are worth asking in a research paper, they are unsuitable central questions. For most college courses, the central argument of a research paper should be grounded in facts and should not be based entirely on beliefs.

GROUNDED

TOO SPECULATIVE

Is it wrong to share pornographic personal photos by cell phone? What role should the US government play in regulating mobile content?

Do medical scientists have the right to experiment on animals? How have technical breakthroughs made medical experiments on animals increasingly unnecessary?

Finding an entry point in a research conversation

As you pose preliminary research questions, you may wonder where and how to step into a research conversation. You may need to ask Who are the major writers or thinkers in the debate? What are the major arguments? What are the background and the scope of the problem? As you orient yourself, the following statements may help you find points of entry in a research conversation.

On one side of the debate is position X, on the other side is Y, but there is a middle position, Z.

hackerhandbooks.com/bedhandbook

Researched writing > Exercise: Research: 50–1

C Researched writing > As you write: Asking a research question



Mapping out a search strategy

7.com

521

50c

The conventional view about the problem or issue needs to be challenged because . . .

Key details in this debate that have been overlooked are . . .

Researchers have drawn conclusion X from the evidence, but one could also draw conclusion Y.

50c Map out a search strategy.

A search strategy is a systematic plan for locating sources. To create a search strategy appropriate for your research question, it may help to consult a librarian and take a look at your library's Web site, which will give you an overview of available resources.

Keep in mind that no single search strategy works for every topic. For some topics, it may be useful to search for information in popular newspapers, magazines, and Web sites. For others, the best sources might be found in scholarly journals and books. Still other topics might be enhanced by field research—interviews, surveys, or direct observation.

With the help of a librarian, each of the students whose research essays can be found in this handbook constructed a search strategy appropriate for his or her research question.

Anna Orlov (see her full paper in 57b). Anna Orlov's topic, Internet surveillance in the workplace, was current and influenced by technological changes, so she relied heavily on recent sources, especially those online. To find information on her topic, Orlov decided to

- search the Web to locate current news, government publications, and information from organizations that focus on the issues surrounding technology and privacy
- · check a library database for current research articles
- use the library catalog to search for a recently published book mentioned on several Web sites



(s ==> www.ebook777.com

Thinking like a researcher; gathering sources

Luisa Mirano (see her full paper in 62b). Luisa Mirano's topic, the limitations of medication for childhood obesity, is the subject of psychological studies as well as articles in newspapers and magazines aimed at the general public. Thinking that both scholarly and popular sources would be appropriate, Mirano decided to

- search the Web to see what issues about childhood obesity might be interesting
- refine her search to focus on medications reported in newspaper and magazine articles, advocacy Web sites, and government sites
- search specialized databases related to psychology and medicine for recent scholarly and scientific articles
- track down an article that several of her sources cited as an influential study

Ned Bishop (see pages from his paper in 63f). Ned Bishop's topic, Nathan Bedford Forrest's role in the Fort Pillow massacre during the Civil War, has been investigated and debated by historians. Given the nature of his historical topic, Bishop consulted a reference librarian and decided to

- locate books through the library's online catalog
- locate scholarly articles by searching a database specializing in history sources
- locate newspaper articles from 1864 by searching a historical newspaper database
- use the Web to track down additional primary documents mentioned in his sources

See 52a for more on assessing how different sources might contribute to your paper.

hackerhandbooks.com/bedhandbook

C Researched writing > As you write: Mapping out a search strategy



Searching efficiently

7.com

523

50d

NOTE FOR DISTANCE LEARNERS: Even if you are unable to visit the library, as an enrolled student you can still use its resources. Most libraries offer chat reference services and access to online databases, though you may have to follow special procedures to use them. Check your library's Web site for information.

50d Search efficiently; master a few shortcuts to finding good sources.

Most students use a combination of library databases and the Web in their research. You can save yourself a lot of time by becoming an efficient searcher.

Using the library

The Web site hosted by your college library is full of useful information. In addition to dozens of databases and links to other references, many libraries offer online subject guides as well as one-on-one help from reference librarians through e-mail or chat. You can save yourself a lot of time if you get advice from your instructor, a librarian, or your library's Web site about the best place to start your search for good sources.

Visiting your library can also be helpful. You can consult personally with reference librarians, who can show you what resources are available, help you refine your keywords for catalog or database searches, or suggest ways to narrow your search.

Savvy searchers cut down on the clutter of a broad search by adding additional search terms, limiting a search to recent publications, or clicking on a database option to look at only one type of source, such as peer-reviewed articles, if that's what is needed. When looking for books, you can broaden a catalog search by asking "What kind of book might contain the information I need?" After you've identified a promising book on the library shelves, looking through the books on nearby shelves can also be valuable.



For her paper on Internet surveillance in the workplace, student writer Anna Orlov conducted a keyword search in a library database. She typed *"internet use"* and *employee* and *surveillance*. She also restricted the date of publication to the last five years to keep search results current. This search brought up twenty possible articles, some of which looked promising. Orlov e-mailed several full-text articles to herself and printed citations for others so that she could locate them in the library.

Using the Web

When using a search engine, it's a good idea to use terms that are as specific as possible and to enclose search phrases in quotation marks. You can refine your search by date or domain; for example, *autism site:.gov* will search for information about autism on government Web sites. Use clues in what you find (such as organizations or government agencies that seem particularly informative) to refine your search.

For her paper on Internet surveillance in the workplace, Anna Orlov had difficulty restricting the number of hits. When she typed the words *internet*, *surveillance*, *workplace*, and *privacy* into a search engine, she got more than 80,000 matches. After examining the first page of results and viewing some that looked promising, Orlov grouped her search terms into the phrases *"internet surveillance"* and *"workplace privacy"* and added the term *employee* to narrow the focus. The result was 422 matches. To refine her search further, Orlov clicked on Advanced Search and restricted her search to sites with URLs ending in .org and to those updated in the last three months.

As you examine sites, look for "about" links to learn about the site's author or sponsoring agency. Examine URLs for clues. Those that contain .k12 may be intended for young audiences; URLs ending in .gov lead to official information from US government entities. URLs may also offer clues about the country of origin: .au for Australia, .uk for United Kingdom, .in for India, and so on.



Searching efficiently

If you aren't sure where a page originated, erase everything in the URL after the first slash in your address bar; the result should be the root page of the site, which may offer useful information about the site's purpose and audience (see p. 526). Avoid sites that provide information but no explanation of who the authors are or why the site was created. They may simply be advertising platforms attracting visitors with commonly sought information that is not original or substantial. For more on evaluating Web sites, see 52e.

Using bibliographies and citations as shortcuts

Scholarly books and articles list the works the author has cited, usually at the end. These lists are useful shortcuts to

additional reliable sources on your topic. For example, most of the scholarly articles that student writer Luisa Mirano consulted contained citations to related research studies, selected by experts in the field. Through these citations, she quickly located other sources related to her topic, treatments for childhood obesity. Even

MAKING THE MOST OF YOUR HANDBOOK

50d

,COM

525

Freewriting, listing, and clustering can help you come up with additional search terms.

Exploring your subject: 1b

popular sources such as news articles, videos, and interviews may refer to additional relevant sources that may be worth tracking down.

Using a variety of online tools and databases

You will probably find that your instructor, your librarian, or your library's Web site can be helpful in pointing you in the right direction once you have a topic and a research question. If you are still seeking some guidance about which Web sites, directories, databases, and other sources might yield useful searches, see the URL at the bottom of the page; follow the path for a list of sources that might provide a jump start.

hackerhandbooks.com/bedhandbook

Researched writing > Finding research help: Locating sources using online tools and databases

free e res (S ==>




Thinking like a researcher; gathering sources

CHECK URLS FOR CLUES ABOUT SPONSORSHIP

50d

526



This source, from an internal page of a Web site, provides no indication of an author or a sponsor. Shortening the URL to http://twain.lib.virginia.edu/ leads to a main page that lists a university literature professor as the author and the University of Virginia Library as the sponsor.



7.com

527

50d

Searching efficiently

Tips for smart searching

For currency. If you need current information, news outlets such as the New York Times and the BBC, think tanks, government agencies, and advocacy groups may provide appropriate sources for your research. When using Google, you can limit a search to the most recent year, month. week. or day.

For authority. As you search, keep an eye out for any experts being cited in sources you examine. Following the trail of citation may lead you to sources by those experts - or the organizations they represent - that may be even more helpful. You can limit a Google search by type of Web site and type of source. Add site: gov to focus on government sources or filetype:pdf to zero in on reports and research papers as PDF files.

For scholarship. When you need scholarly or peer-reviewed articles, use a library database to look for reports of original research written by the people who conducted it. Scholarly articles provide information about where the authors work (such as universities or research centers), use a formal writing style, and include footnotes or a bibliography. Articles that are only one or two pages long are probably not scholarly. In the sciences, peer-reviewed articles can be as short as three or four pages; in other disciplines, articles may be thirty or forty pages long. Don't rule out an article just because it's long. Read the abstract or the introductory paragraphs and the conclusion to see if the source is worth further investigation.

For context. Books are important sources in many fields such as history, philosophy, and sociology, and they often do a better job than scholarly articles of putting ideas in context. Don't be put off by their length. You don't have to read every book cover to cover. You may find a single chapter or even a few pages that are just what you need.

For firsthand authenticity. Some projects can benefit from primary sources; in some fields, primary sources may be required. In historical research, a primary source is one that originated in the historical period under discussion or is a firsthand account from a witness. In the sciences, a primary source (sometimes called a primary article) is a published report of research written by the scientist who conducted it. For more information, see page 546.



†ГСС С 528

Thinking like a researcher; gathering sources

50e Conduct field research, if appropriate.

Your own field research can enhance or be the focus of a writing project. For a composition class, for example, you might want to interview a local politician about a current issue, such as the use of alternative energy sources. For a sociology class, you might decide to conduct a survey regarding campus trends in community service.

NOTE: Colleges and universities often require researchers to submit projects to an institutional review board (IRB) if the research involves human subjects outside a classroom setting. Before administering a survey or conducting other fieldwork, check with your instructor to see if IRB approval is required.

Interviewing

50e

Interviews can often shed new light on a topic. Look for an expert who has firsthand knowledge of the subject, or seek out someone whose personal experience provides a valuable perspective on your topic.

When asking for an interview, be clear about who you are, what the purpose of the interview is, and how you would prefer to conduct it: via e-mail, over the phone, or in person. Plan for the interview by writing down a series of questions. Try to avoid questions with yes or no answers. Instead, ask questions that lead to facts, anecdotes, and opinions that will add a meaningful dimension to your paper.

INEFFECTIVE INTERVIEW QUESTIONS

How many years have you spent studying childhood obesity?

Is your work interesting?

EFFECTIVE INTERVIEW QUESTIONS

What are some current interpretations of the causes of child-hood obesity?

What treatments have you found to be most effective? Why do you think they work?



"COM

529

50e

Conducting field research

When quoting your source (the interviewee) in your paper, be accurate and fair. To ensure accuracy, you might want to ask permission to record the interview or conduct it by e-mail.

Surveying opinion

For some topics, you may find it useful to survey opinions through written questionnaires, telephone or e-mail polls, or questions posted on a social media site. Many people are reluctant to fill out long questionnaires, so for a good response rate, limit your questions with your purpose in mind.

When possible, ask yes/no questions or give multiple-choice options. Surveys with such queries can be completed quickly, and the results are easy to tally. You may also want to ask a few open-ended questions to elicit more individual responses, some of which may be worth quoting in your paper.

SAMPLE YES/NO QUESTION

Do you favor the use of Internet surveillance in the workplace?

SAMPLE OPEN-ENDED QUESTION

What, if any, experiences have you had with Internet surveillance in the workplace?

Other field methods

Your firsthand visits to and observations of significant places, people, or events can enhance a paper in a variety of disciplines. If you aren't able to visit an organization, a company, or a historic site, you may find useful information on an official Web site or a phone number or e-mail address to use to contact a representative.



Managing information; taking notes responsibly

51 Managing information; taking notes responsibly

free e

530

res 51

An effective researcher is a good record keeper. Whether you decide to keep records in your research log or in a file on your computer, you will need methods for managing information: maintaining a working bibliography (see 51a), keeping track of source materials (see 51b), and taking notes without plagiarizing your sources (see 51c). (For more on avoiding plagiarism, see 54 for MLA style, 59 for APA style, and 63b for *Chicago* style.)

51a Maintain a working bibliography.

Keep a record of any sources you read or view. This record, called a *working bibliography*, will help you compile the list of sources that will appear at the end of your paper. The format of this list depends on the documentation style you are using (for MLA style, see 56b; for APA style, see 61b; for *Chicago* style, see 63d). Using the proper style in your working bibliography will ensure that you have all the information you need to correctly cite any sources you use. (See 52f for advice on using your working bibliography as the basis for an annotated bibliography.)

Most researchers save bibliographic information from the library's catalog and databases and from the Web. The information you need is given in the chart on pages 532–33. If you download a visual, gather the same information as for a print source.

For Web sources, some bibliographic information may not be available, but spend time looking for it before assuming that it doesn't exist. When information isn't available on the home page, you may have to drill into the site, following links to interior

Research writing > Choosing a documentation style



Avoiding unintentional plagiarism

(<u>COM</u>

531

51c

pages. (See also pp. 524 and 549 for more details about finding bibliographic information in online sources.)

51b Keep track of source materials.

The best way to keep track of source materials is to save a copy of each potential source as you conduct your research. Many database services will allow you to e-mail, save, or print citations or full texts of articles, and you can easily download, copy, or take screen shots of information from the Web.

Working with photocopies, printouts, and electronic files—as opposed to relying on memory or hastily written notes—has several benefits. You can highlight key passages, perhaps even color-coding them to reflect topics in your outline. You can get a head start on note taking. Finally, you reduce the chances of unintentional plagiarism since you will be able to compare your use of a source in your paper with the actual source, not just with your notes.

51c As you take notes, avoid unintentional plagiarism.

When you take notes and jot down ideas, be careful not to borrow exact language from your sources. Even if you half-copy the author's sentences—either by mixing the author's phrases with your own without using quotation marks or by plugging your synonyms into the author's sentence structure—you are committing plagiarism, a serious academic offense. (For examples of this kind of plagiarism, sometimes referred to as *patchwriting*, see 54b, 59b, and 63b.)

To take notes responsibly, resist the temptation to look at the source as you take notes—except when you are quoting. Keep the source close by so that you can check for accuracy, but don't try to put ideas in your own words with the source's sentences



ks ==> www.ebook777.com

Managing information; taking notes responsibly

Information to collect for a working bibliography

For an entire book

51c

tree e

532

- All authors; any editors or translators
- Title and subtitle
- Edition (if not the first)
- Publication information: city, publisher, and date
- Medium: print, Web, and so on
- Date you retrieved the source (for an online source)

For an article

- All authors of the article
- Title and subtitle of the article
- Title of the journal, magazine, or newspaper
- Date; volume, issue, and page numbers
- Medium: print, Web, DVD, and so on
- Date you retrieved the source (for an online source)

For an article retrieved from a database (in addition to preceding information)

- Name of the database
- Accession number or other number assigned by the database
- Digital object identifier (DOI), if there is one
- URL of the journal's home page, if there is no DOI
- Date you retrieved the source

NOTE: Use particular care when printing or saving articles in PDF files. The files themselves may not include some of the elements you need to cite the source properly. You may need to record additional information from the database or Web site where you retrieved the PDF file.



7.com

533

51c

Avoiding unintentional plagiarism

INFORMATION TO COLLECT FOR A WORKING BIBLIOGRAPHY (cont.)

For a Web source (including visual, audio, and multimedia sources)

- All authors, editors, or composers of the source
- Editor or compiler of the Web source, if there is one
- Title and subtitle of the source
- Title of the longer work, if the source is contained in a longer work
- Title of the Web site
- Print publication information for the source, if available
- Online page or paragraph numbers, if any
- Date of online publication (or latest update)
- Sponsor of the site
- Date you accessed the source
- The site's URL

NOTE: For the exact bibliographic format to use in your working bibliography and in the final paper, see 56b (MLA), 61b (APA), or 63d (Chicago).

TIP: Your school may provide citation software, which automatically formats citations in any style using bibliographic information submitted by researchers. Many databases format citations with a mouse click, and some Web sites offer fill-in-the-blank forms for generating formatted citations. You must carefully proofread the results from these programs, however, because the citations sometimes include errors.



in front of you. When you need to quote the exact words of a source, make sure you copy the words precisely and put quotation marks around them.

For strategies for avoiding plagiarism when using sources from the Web, see pages 536–37.

USING SOURCES RESPONSIBLY: Be especially careful when using copy-and-paste functions in electronic files. Some researchers plagiarize their sources because they lose track of which words came from sources and which are their own. To prevent unintentional plagiarism, put quotation marks around any source text that you copy during your research.

There are three kinds of note taking: summarizing, paraphrasing, and quoting. Be sure to keep track of exact page references for all three types of notes; you will need the page numbers later if you use the information in your paper.

Summarizing without plagiarizing

A summary condenses information, perhaps reducing a chapter to a short paragraph or a paragraph to a single sentence. A summary should be written in your own words; if you use phrases from the source, put them in quotation marks.

Academic English

Even in the early stages of note taking, it is important to keep in mind that in the United States written texts are considered an author's property. (This "property" isn't a physical object, so it is often referred to as *intellectual property*.) The author (or the publisher) owns the language as well as any original ideas contained in the writing, whether the source is published in print, online, or in electronic form. When you use another author's property in your own writing, you are required to follow certain conventions for citing the material, or you risk committing *plagiarism*.



Avoiding unintentional plagiarism

, COM

535

51c

Here is a passage about marine pollution from a National Oceanic and Atmospheric Administration (NOAA) Web site. Following the passage is the student's summary. (The bibliographic information is recorded in MLA style.)

ORIGINAL SOURCE

A question that is often posed to the NOAA Marine Debris Program (MDP) is "How much debris is actually out there?" The MDP has recognized the need for this answer as well as the growing interest and value of citizen science. To that end, the MDP is developing and testing two types of monitoring and assessment protocols: 1) rigorous scientific survey and 2) volunteer at-sea visual survey. These types of monitoring programs are necessary in order to compare marine debris, composition, abundance, distribution, movement, and impact data on national and global scales.

— NOAA Marine Debris Program. "Efforts and Activities Related to the 'Garbage Patches." *Marine Debris*. NOAA Marine Debris Program, 2012. Web. 28 Nov. 2012.

SUMMARY

Source: NOAA Marine Debris Program. "Efforts and Activities Related to the 'Garbage Patches." *Marine Debris*. NOAA Marine Debris Program, 2012. Web. 28 Nov. 2012.

Having to field citizens' questions about the size of debris fields in Earth's oceans, the Marine Debris Program, an arm of the US National Oceanic and Atmospheric Administration, is currently implementing methods to monitor and draw conclusions about our oceans' patches of pollution (NOAA Marine Debris Program).

Paraphrasing without plagiarizing

Like a summary, a paraphrase is written in your own words; but whereas a summary reports significant information in fewer words than the source, a paraphrase retells the information in roughly the same number of words. If you retain occasional



choice phrases from the source, use quotation marks so that later you will know which phrases are not your own. If you paraphrase a source, you must still cite the source.

As you read the following paraphrase of the original source (see p. 535), notice that the language is significantly different from that in the original.

PARAPHRASE

Source: NOAA Marine Debris Program. "Efforts and Activities Related to the 'Garbage Patches." *Marine Debris*. NOAA Marine Debris Program, 2012. Web. 28 Nov. 2012.

Citizens concerned and curious about the amount, makeup, and locations of debris patches in our oceans have been pressing NOAA's Marine Debris Program for answers. In response, the organization is preparing to implement plans and standards for expert study and nonexpert observation, both of which will yield results that will be helpful in determining the significance of the pollution problem (NOAA Marine Debris Program).

Using quotation marks to avoid plagiarizing

A quotation consists of the exact words from a source. In your notes, put all quoted material in quotation marks; do not assume that you will remember later which words, phrases, and passages you have quoted and which are your own. When you quote, be sure to copy the words of your source exactly, including punctuation and capitalization.

QUOTATION

Source: NOAA Marine Debris Program. "Efforts and Activities Related to the 'Garbage Patches." *Marine Debris*. NOAA Marine Debris Program, 2012. Web. 28 Nov. 2012.

The NOAA Marine Debris Program has noted that, as our oceans become increasingly polluted, surveillance is "necessary in order to compare marine debris, composition, abundance, distribution, movement, and impact data on national and global scales."

free ebooks ==> www.eboo

Avoiding unintentional plagiarism

,COM

537

51c

Avoiding plagiarism from the Web

Understand what plagiarism is. When you use another author's intellectual property—language, visuals, or ideas—in your own writing without giving proper credit, you commit a kind of academic theft called *plagiarism*.

Treat Web sources the same way you treat print sources. Any language that you find on the Web must be carefully cited, even if the material is in the public domain (which generally includes older works no longer protected by copyright law) or is publicly accessible on free sites. When you use material from Web sites sponsored by federal, state, or municipal governments (.gov sites) or by nonprofit organizations (.org sites), you must acknowledge that material, too, as intellectual property owned by those agencies.

Keep track of which words come from sources and which are your own. To prevent unintentional plagiarism when you copy and paste passages from Web sources to an electronic file, put quotation marks around any text that you have inserted into your own work. During note taking and drafting you might use a different color font or highlighting to draw attention to text taken from sources—so that material from articles, Web sites, and other sources stands out unmistakably as someone else's words.

Avoid Web sites that bill themselves as "research services" and sell essays. When you use Web search engines to research a topic, you will often see links to sites that appear to offer legitimate writing support but that actually sell college essays. Of course, submitting a paper that you have purchased is cheating, but even using material from such a paper is considered plagiarism.

For details on avoiding plagiarism while working with sources, see 54b (MLA), 59b (APA), and 63b (*Chicago*).



res 52

free e

538

ks ==> www.ebook777.com

Evaluating sources

52 Evaluating sources

For a college writing assignment in any discipline, you can often locate dozens or even hundreds of potential sources for your topic—far more than you will have time to read. Your challenge will be to determine what kinds of sources you need and to zero in on a reasonable number of quality sources. This kind of decision making is referred to as evaluating sources. When you evaluate a source, you make a judgment about how useful the source is to your project. Evaluating requires you to ask critical questions about sources as you plan, as you search, as you read, and as you write—all the while keeping an open mind.

Evaluating sources isn't something you do in one sitting. Being an effective researcher doesn't mean following a formula (find some sources > evaluate those sources > write the paper). Rather, it means looking at the process as more dynamic. After you do some planning, searching, and reading, for example, you may reflect on the information you have and conclude that you need to rethink your research question-and so you may return to assessing the kinds of sources you need. Or you may be midway through drafting your paper when you begin to question a particular source's credibility, at which point you return to searching and reading.

52a Think about how sources might contribute to your writing.

How you plan to use sources in your paper will affect how you evaluate them. Not every source must directly support your



Determining how sources might contribute to your writing

Viewing evaluation as a process

When you use sources in your writing, make a habit of evaluating, or judging the value of, those sources at each stage of your project. The following questions may help.

Evaluate as you PLAN

What kinds of sources do I need?

What do I need these sources to help me do: Define? Persuade? Inform?



Evaluate as you READ

What positions do these sources take in the debate on my topic? What are their biases?

How do these sources inform my own understanding of the topic and the position I will take?

Evaluate as you SEARCH

How can I find reliable sources that help me answer my research question?

Which sources will help me build my credibility as a researcher?

Evaluate as you WRITE

How do the sources I've chosen help me make my point?

How do my own ideas fit into the conversation on my research topic?

thesis; sources can have a range of functions in a paper. They can do any of the following:

- provide background information or context for your topic
- · explain terms or concepts that your readers might not understand
- provide evidence for your argument
- lend authority to your argument •
- identify a gap or contradiction in the conversation
- offer counterarguments and alternative interpretations to • your argument

www.ebook777.com

539

52a

7.com



As you plan, you will need to think through the kinds of sources that will help you fulfill your purpose. The following are notes that one student took as she planned a paper.

Purpose: to persuade

My argument: that public funding for the arts should be granted on artistic merit alone and not on so-called decency standards Sources I could use for background/context:

- 1998 Supreme Court decision (*National Endowment for the Arts v. Finley*)
- First Amendment

Sources that support my argument:

- interviews of controversial artists Karen Finley and Tim Miller Source that represents an alternative viewpoint:
 - passages from a profile of conservative North Carolina senator Jesse Helms

With her overall purpose in mind, the student judged each source according to the specific role it would play in her argument. For more examples of how student writers use sources for a variety of purposes, see 53c and 58c.

52b Select sources worth your time and attention.

As you search for sources in databases, the library catalog, and search engines, you're likely to get many more results than you can read or use. This section explains how to scan through the results for the most promising sources, and how to evaluate them as you preview them, to see whether they meet your needs.

Scanning search results

As you scan through a list of search results, watch for clues indicating whether a source might be useful for your purposes or not



Selecting sources worth your time

7.com

541

52b

worth pursuing. You will need to use somewhat different strategies when scanning search results from a database, a library catalog, and a Web search engine.

Databases Most databases list at least the following information, which can help you decide if a source is relevant, current, and scholarly (see the chart on p. 544).

Title and brief description (How relevant?) Date (How current?) Name of periodical or other publication (How scholarly?) Length (How extensive in coverage?)

Many databases allow you to sort your list of results by relevance or date; sorting may help you scan the information more efficiently.

Library catalogs The library's catalog usually lists basic information about books, periodicals, DVDs, and other material—enough to give you a first impression (see also p. 523). As in database search results, the title and date of publication of books and other sources listed in the catalog will often be your first clues about whether the source is worth consulting. If a title looks interesting, you can click on it for information about the subject matter and length. For books or other long sources, such as reports, a table of contents may also be available.

Web search engines Reliable and unreliable sources live sideby-side online. As you scan through search results, look for the following clues about the probable relevance, currency, and reliability of a Web site.

The title, keywords, headings, and lead-in text (How relevant?) A date (How current?)



An indication of the site's sponsor or purpose (How reliable?)

The URL, especially the domain name extension: for example, .com, .edu, .gov, or .org (How relevant? How reliable?)

At the bottom of this page are a few of the results that student writer Luisa Mirano retrieved after typing the keywords *childhood obesity* into a search engine; she limited her search to works with those words in the title.

Mirano found the first site, sponsored by a research-based organization, promising enough to explore for her paper. The second and fourth sites held less promise because they seemed to offer popular rather than scholarly information. In addition, the second site was full of distracting advertisements. Mirano rejected the third source not because she doubted its reliability in fact, research from the National Institutes of Health was what she hoped to find—but because a skim of its contents revealed that the information was too general for her purposes.

Content from a	American Obesity Association - Childhood Obesity
research-based	Childhood Obesity. Obesity in children Note: The term "childhood obesity" may refer
organization.	to both children and adolescents. In general, we
Promising.	www.obesity.org/subs/childhood/ - 17k - Jan 8, 2005 - Cached - Similar pages
Popular rather	Childhood Obesity
than scholarly	KS Logo, Childhood Obesity. advertisement. Source. ERIC Clearinghouse on Teaching and
source. Not	Teacher Education. Contents Back to the Top Causes of Childhood Obesity
relevant.	www.kidsource.com/kidsource/content2/obesity.html - 18k - <u>Cached</u> - <u>Similar pages</u>
Content too general. Not relevant.	Childhood Obesity, June 2002 Word on Health - National Institutes Childhood Obesity on the Rise, an article in the June 2002 edition of The NIH Word on Health - Consumer Information Based on Research from the National www.nih.gov/news/WordonHealth/jun2002/childhoodobesity.htm - 22k - Cached - Similar pages
Popular and too general. Not relevant.	MayoClinic.com - Childhood obesity. Parenting advice Childhood obesity: Parenting advice By Mayo Clinic staff Here are some other tips to help your obese child — and yourself. Be a positive role model www.mayoclinic.com/invoke.cfm?id=FL00058 - 42k - Jan 8, 2005 - <u>Cached</u> - <u>Similar pages</u>

EVALUATING SEARCH RESULTS: INTERNET SEARCH ENGINE



Selecting sources worth your time

"COM

52b

Previewing sources

Once you have decided that a source looks promising, preview it quickly to see whether it lives up to its promise. If you can evaluate as you search, rejecting irrelevant or unreliable sources before actually reading them, you will save yourself time.

PREVIEWING AN ARTICLE

- Consider the publication in which the article is printed. Is it a scholarly journal (see the chart on p. 545)? A popular magazine? A newspaper with a national reputation?
- For a magazine or journal article, look for an abstract or a statement of purpose at the beginning; also look for a summary at the end.
- For a newspaper article, focus on the headline and the opening paragraphs for relevance.
- Scan any headings and look at any visuals—charts, graphs, diagrams, or illustrations—that might indicate the article's focus and scope.

PREVIEWING A BOOK

- Glance through the table of contents, keeping your research question in mind. Even if the entire book is not relevant, parts of it may prove useful.
- Scan the preface in search of a statement of the author's purposes.
- Use the index to look up a few words related to your topic.
- If a chapter looks useful, read its opening and closing paragraphs and skim any headings.

www.ebook777.com

 Image: figure figure
 Image: figure figure

 544
 52c

 Evaluating sources

PREVIEWING A WEB SITE

- Check to see if the sponsor is a reputable organization, a government agency, or a university. Is the group likely to look at only one side of a debatable issue?
- If you have landed on an internal page of a site and no author or sponsor is evident, try navigating to the home page, either through a link or by truncating the URL (see p. 526).
- Try to determine the purpose of the Web site. Is the site trying to sell a product? Promote an idea? Inform the public? Is the purpose consistent with your research?
- If the Web site includes statistical data (tables, graphs, charts), can you tell how and by whom the statistics were compiled? Is research cited?
- Find out when the site was created or last updated. Is it current enough for your purposes?

52c Select appropriate versions of online sources.

An online source may appear as an abstract, an excerpt, or a fulltext work. It is important to distinguish among these versions of sources and to use a complete version of a source, preferably one with page numbers, for your research.

Abstracts and excerpts are shortened versions of complete works. An abstract—a summary of a work's contents—might appear in a database record for a source and can give you clues about the usefulness of the source for your paper. Abstracts are brief (usually fewer than five hundred words) and often do not contain enough information to function alone as sources in a research paper. Reading the complete article is the best way to understand the author's argument before referring to it in your own writing. If you cannot access the complete article electronically, ask a librarian if the library has a print copy.

An excerpt is the first few sentences or paragraphs of a newspaper or magazine article and sometimes appears in a



Selecting sources worth your time

545

52c

,COM

Determining if a source is scholarly

For many college assignments, you will be asked to use scholarly sources. These are written by experts for a knowledgeable audience and usually go into more depth than books and articles written for a general audience. (Scholarly sources are sometimes called *refereed* or *peer-reviewed* because the work is evaluated by experts in the field before publication.) To determine if a source is scholarly, you should look for the following:

- Formal language and presentation
- Authors who are academics or scientists
- Footnotes or a bibliography documenting the works cited by the author in the source
- Original research and interpretation (rather than a summary of other people's work)
- Quotations from and analysis of primary sources (in humanities disciplines such as literature, history, and philosophy)
- A description of research methods or a review of related research (in the sciences and social sciences)

NOTE: In some databases, searches can be limited to refereed or peer-reviewed journals.

list of hits in an online search. From an excerpt, you can often determine whether the complete article would be useful for your paper. Be sure to retrieve and read the full text of any article you might want to cite.

A full-text work may appear online as a PDF file or as an HTML file (sometimes called a text file). A PDF file is usually an exact copy of the pages of an article or a book as they appeared in print, including the page numbers. A full-text document that appears as an HTML or a text file is not paginated. If your source is available in both formats, choose the PDF file for your research because you will be able to cite specific page numbers.



Evaluating sources

tree.

546

e

52d

52d Read with an open mind and a critical eye.

As you begin reading the sources you have chosen, keep an open mind. Do not let your personal beliefs prevent you from listening to new ideas and opposing viewpoints. Be curious about the wide range of positions in the research conversation you are entering. Your research question should guide you as you engage your sources.

When you read critically, you are not necessarily judging an author's work harshly; you are simply examining its assumptions, assessing its evidence, and weighing its conclusions.

Reading critically means

- reading carefully (What does the source say?)
- reading skeptically (Are any of the author's points or conclusions problematic?)
- reading evaluatively (*How does this source help me make my argument?*)

To see one student's careful reading of a source text, see 5a.

USING SOURCES RESPONSIBLY: Take time to read the entire source, if possible, to understand an author's arguments, assumptions, and conclusions. Try to avoid taking quotations from the first few pages of a source before you understand if the words and ideas are representative of the work as a whole.

Distinguishing between primary and secondary sources

As you begin assessing evidence in a source, determine whether you are reading a primary or a secondary source. Primary sources include original documents such as letters, diaries, films, legislative bills, laboratory studies, field research reports, and eyewitness accounts. Secondary sources are commentaries on primary sources—another writer's opinions about or interpretation of a primary source.



,COM

547

52d

Reading critically

Although a primary source is not necessarily more reliable than a secondary source, it has the advantage of being a firsthand account. You can better evaluate what a secondary source says if you have first read any primary sources it discusses.

Being alert for signs of bias

Bias is a way of thinking, a tendency to be partial, that prevents people and publications from viewing a topic objectively. Both in print and online, some sources are more objective than others. If you are exploring the rights of organizations like WikiLeaks to distribute sensitive government documents over the Internet, for example, you may not find objective, unbiased information in a US State Department report. If you are researching timber harvesting practices, you are likely to encounter bias in publications sponsored by environmental groups. As you read sources, however, you need not reject those that are biased. Publications that are known to be reputable can be editorially biased. As a researcher, you will need to consider any suspected bias as you assess the source. If you are uncertain about a source's special interests, seek the help of a reference librarian.

Like publishers, some authors are more objective than others. If you have reason to believe that a writer is particularly biased, you will want to assess his or her arguments with special care. For a list of questions worth asking, see the chart on page 549.

Assessing the author's argument

In nearly all subjects worth writing about, there is some element

of argument, so expect to encounter authors who disagree. In fact, areas of disagreement give you entry points in a research conversation. The questions in the chart on page 155 can help you weigh the strengths and weaknesses of each author's arguments.

MAKING THE MOST OF YOUR HANDBOOK

Good college writers read critically.

- Judging whether a source is reasonable: 6a
- Judging whether a source is fair: 6c

(S ==>



548

free e

Evaluating sources

Evaluating all sources

52e

Checking for signs of bias

- Does the author or publisher endorse political or religious views that could affect objectivity?
- Is the author or publisher associated with a special-interest group, such as PETA or the National Rifle Association, that might present only one side of an issue?
- Are alternative views presented and addressed? How fairly does the author treat opposing views? (See 6c.)
- Does the author's language show signs of bias? (See 6b.)

Assessing an argument

- · What is the author's central claim or thesis?
- How does the author support this claim with relevant and sufficient evidence or with just a few anecdotes or emotional examples?
- Are statistics consistent with those you encounter in other sources? Have they been used fairly? Does the author explain where the statistics come from?
- Are any of the author's assumptions questionable?
- Does the author consider opposing arguments and refute them persuasively? (See 6c.)
- Does the author use flawed logic? (See 6a.)

52e Assess Web sources with care.

Sources found on the Web can provide valuable information, but verifying their credibility may take time. Before using a Web source in your paper, make sure you know who created the material and for what purpose. Sites with reliable information can stand up to careful scrutiny. For a checklist on evaluating Web sources, see the chart on page 549.

hackerhandbooks.com/bedhandbook

Researched writing > As you write: Evaluating sources you find on the Web



7.com

549

52e

Assessing Web sources

Evaluating sources you find on the Web

Authorship

- Does the Web site or document have an author? You may need to do some clicking and scrolling to find the author's name. If you have landed directly on an internal page of a site, for example, you may need to navigate to the home page or find an "about this site" link to learn the name of the author.
- If there is an author, can you tell whether he or she is knowledgeable and credible? When the author's gualifications aren't listed on the site itself. look for links to the author's home page, which may provide evidence of his or her interests and expertise.

Sponsorship

- Who, if anyone, sponsors the site? The sponsor of a site is often named and described on the home page.
- What does the URL tell you? The domain name extension often indicates the type of group hosting the site: commercial (.com), educational (.edu), nonprofit (.org), governmental (.gov), military (.mil), or network (.net). URLs may also indicate a country of origin: .uk (United Kingdom) or .jp (Japan), for instance.

Purpose and audience

- Why was the site created: To argue a position? To sell a product? To inform readers?
- Who is the site's intended audience?

Currency

- How current is the site? Check for the date of publication or the latest update, often located at the bottom of the home page or at the beginning or end of an internal page.
- How current are the site's links? If many of the links no longer work, the site may be too dated for your purposes.



www.ebook777.com

Evaluating sources

EVALUATING A WEB SITE: CHECKING RELIABILITY



- 1 This page on Internet monitoring and workplace privacy appears on a Web site sponsored by the National Conference of State Legislatures. The NCSL is a bipartisan group that functions as a clearinghouse of ideas and research of interest to state lawmakers. It is also a lobby for state issues before the US government. The domain ending .org marks this sponsor as a nonprofit organization.
- 2 A clear date of publication shows currency.
- 3 An "About Us" page confirms that this is a credible organization whose credentials can be verified.



_**COM**

551

52e

Assessing Web sources

EVALUATING A WEB SITE: CHECKING PURPOSE



- 1 The site is sponsored by a company that specializes in employeemonitoring software.
- 2 Repeated links for trial downloads and purchase suggest the site's intended audience: consumers seeking to purchase software (probably not researchers seeking detailed information about employees' use of the Internet in the workplace).
- 3 The site appears to provide information and even shows statistics from studies, but ultimately the purpose of the site is to sell a product.

Student writer Ned Bishop came across unreliable Web sources while researching his topic, the Fort Pillow massacre. This topic is of great interest to Civil War buffs, who might not have scholarly backgrounds. One impressive-looking site turned out to have been created by a high school junior-an intelligent young man, no doubt, but not an authority on the subject.

In researching Internet surveillance and workplace privacy, student writer Anna Orlov encountered sites that raised her



suspicions. In particular, some sites were authored by surveillance software companies, which have an obvious interest in focusing on the benefits of such software to company management.

Knowing that the creator of a site is an amateur or could be biased is not sufficient reason, however, to reject the site's information out of hand. For example, the surveillance software companies' Web sites provided some insight into why company management would want to monitor employees, and the high school junior had intelligent things to say about the Fort Pillow massacre. Nevertheless, when you know something about the creator of a site and have a sense of a site's purpose, you will be in a good position to evaluate the likely worth of its information. Consider, for example, the two sites pictured on pages 550 and 551. Anna Orlov decided that the first Web site would be more useful for her project than sites like the second.

Assessing multimodal sources with your research question in mind

You may find that, for your topic, the best sources are videos such as public service ads or interviews delivered as podcasts or blog posts that include opinion, data, or graphics. Though these are generally not considered scholarly sources, such sources may be perfectly appropriate given your topic, your purpose, and your audience. When student writer Anna Orlov entered a debate about the rights of employers to monitor employees' time on the Web, she used a CBS video that she found on YouTube. It added the perspective and the evidence she needed: employers discussing the uses of the social Web for corporate benefit.

hackerhandbooks.com/bedhandbook

- C Researched writing > As you write: Developing an annotated bibliography
- Researched writing > Sample student writing
 - > Orlov, "Online Monitoring: A Threat to Employee Privacy in the Wired Workplace: An Annotated Bibliography" (annotated bibliography)
 - > Niemeyer, "Keynesian Policy: Implications for the Current U.S. Economic Crisis" (annotated bibliography)



Constructing an annotated bibliography

52f Construct an annotated bibliography.

Section 51a describes how to write a working bibliography, a document that helps you keep track of publication information for all of the sources you may be considering for your project. You may be assigned to write an annotated bibliography, a more formal document in which you summarize and evaluate those sources-at least the most promising ones. Writing brief sentences summarizing key points of a source will help you identify how the source relates to your argument and to your other sources and will help you judge whether the source is relevant and appropriate for your project. Clarifying your sources' ideas will help you separate them from your own and from each other, and it will also help you move toward a draft in which you synthesize sources and present your own research thesis. (See 55c and 60c for more on synthesis.) For more help with writing an annotated bibliography, see the Writing Guide on pages 554-55.

SAMPLE ANNOTATED BIBLIOGRAPHY ENTRY (MLA STYLE)

Gonsalves, Chris. "Wasting Away on the Web." eWeek.com. Ziff Davis Enterprise Holdings, 8 Aug. 2005. Web. 27 Nov. 2009.

Summarize the source.

In this editorial, Gonsalves considers the implications of several surveys, including one in which 61% of respondents said that their companies have the right to spy on them. The author agrees with this majority, claiming that it's fine if his company chooses to monitor him as long as the company discloses its monitoring practices. He adds that he would prefer not to know the extent of the monitoring. This article, though not entirely objective, offers an employee's perspective on Internet surveillance in the workplace. It also contradicts some of my other sources, which claim that employees want to know and should know all the details of their company's monitoring procedures.

Annotations should be three to seven sentences long.

7.com

553

52f

Evaluate the source for bias and relevance

Interpret the relationship between this source and others in the bibliography.

Writing Guide Annotated Bibliography

An **annotated bibliography** gives you an opportunity to summarize, evaluate, and record publication information for your sources before drafting your research paper. You summarize each source to understand its main ideas; you evaluate each source for accuracy, quality, and relevance. Finally, you reflect, asking yourself how the source will contribute to your research project. A sample annotated bibliography entry appears on page 553.

Key features

- A list of sources arranged in alphabetical order by author includes complete bibliographic information for each source.
- A brief entry for each source is typically one hundred to two hundred words.
- A summary of each source states the work's main ideas and key points briefly and accurately. The summary is written in the third person and the present tense. Summarizing helps you test your understanding of a source and convey its meaning responsibly.
- An evaluation of the source's role and usefulness in your project includes an assessment of the source's strengths and limitations, the author's qualifications and expertise, and the function of the source in your project. Evaluating a source helps you analyze how the source fits into your project and separate the source's ideas from your own.

Thinking ahead: Presenting or publishing

You may be asked to submit your annotated bibliography electronically. If this is the case, and if any of your sources are from the Web, you may want to format some of the text as hyperlinks to make it easier for your readers to access the sources if they need to do so.

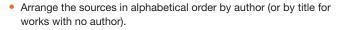
Writing your annotated bibliography



Draft

For each source, begin by brainstorming responses to questions such as the following.

- What is the purpose of the source? Who is its intended audience?
- What is the author's thesis? What evidence supports the thesis?
- Do you agree or disagree with the author's conclusions?
- What qualifications and expertise does the author bring? Does the author have any biases or make any questionable assumptions?
- Why do you think this source is useful for your project?
- How does this source relate to the other sources in your bibliography?



 Provide consistent bibliographic information for each source. For the exact bibliographic format, see 56b (MLA), 61b (APA), or 63d (*Chicago*).

- Start your summary by identifying the thesis and purpose of the source as well as the credentials of the source's author.
- Keep your research question in mind. How does this source contribute to your project? How does it help you take your place in the conversation?



Ask reviewers for specific feedback. Here are some questions to guide their comments.

- Is each source summarized clearly? Have you identified the author's main idea?
- For each source, have you made a clear judgment about how and why the source is useful for your project?
- Have you used quotation marks around exact words from a source?

www.ebook777.com

556

free e

MLA Writing MLA papers

Writing MLA papers

BRIEF DIRECTORY

- 53 Supporting a thesis, 557
- 54 Citing sources; avoiding plagiarism, 563
- 55 Integrating sources, 570
- 56 MLA documentation style, 582 Directory to MLA in-text citation models, 585 Directory to MLA works cited models, 598
- MLA manuscript format; sample research paper, 652 57

Most English instructors and some humanities instructors will ask you to document your sources with the Modern Language Association (MLA) system of citations described in section 56.

When writing an MLA paper that is based on sources, you face three main challenges: (1) supporting a thesis, (2) citing vour sources and avoiding plagiarism, and (3) integrating quotations and other source material.

Examples in sections 53-55 are drawn from a student's research related to online monitoring of employees' computer use. Anna Orlov's research paper, which argues that electronic surveillance in the workplace threatens employees' privacy, appears on pages 656-61.

NOTE: For advice on finding and evaluating sources and on managing information in all your college courses, see sections 50-52.





,com

557

ΜΙΔ 53a

Forming a working thesis

53 Supporting a thesis

Most research assignments ask you to form a thesis, or main idea, and to support that thesis with well-organized evidence. (See also 1c.) A working thesis will help you focus your project but remain flexible as you draft. Research is an ongoing process; your ideas and your working thesis will evolve as you learn more about your topic.

53a Form a working thesis.

Once you have read a variety of sources, considered your issue from different perspectives, and chosen an entry point in the research conversation (see 50b), you are ready to form a working thesis: a one-sentence (or occasionally a two-sentence) statement of your central idea. (See also 1c and 53d.) Because it is a working, or tentative, thesis, it is flexible enough to change as your ideas develop. Ultimately, the thesis expresses not your opinion but your informed, reasoned position.

In a research paper, your thesis will answer the central research question that you pose (see 50b). Here, for example, are student writer Anna Orlov's research question and working thesis.

RESEARCH QUESTION

Should employers monitor their employees' online activities in the workplace?

WORKING THESIS

Employers should not monitor their employees' online activities because electronic surveillance can compromise workers' privacy.

hackerhandbooks.com/bedhandbook

C Researched writing > As you write: Writing a working thesis for a research paper Researched writing > Exercises: MLA papers: 53–1 and 53–2



After you have written a rough draft and perhaps done more reading, you may decide to revise your thesis, as Orlov did. Her revised thesis represents a fuller understanding of the different positions in the debate about workplace monitoring.

REVISED THESIS

Although companies often have legitimate concerns that lead them to monitor employees' Internet usage—from expensive security breaches to reduced productivity—the benefits of electronic surveillance are outweighed by its costs to employees' privacy and autonomy.

The thesis usually appears at the end of the introductory paragraph. To read Anna Orlov's thesis within her introduction, see page 656.

53b Organize ideas with a rough outline.

The body of your paper will consist of evidence in support of your thesis. It will be useful to sketch an informal plan that helps you begin to organize your ideas. Anna Orlov, for example, used this simple plan to outline the structure of her argument:

MAKING THE MOST OF YOUR HANDBOOK

It's helpful to start off with a working thesis and a rough outline – especially when writing from sources.

- Draft a working thesis: 1c
- Draft a plan: 1d
- Electronic surveillance allows employers to monitor workers more efficiently than they could do with older types of surveillance.
- Some experts argue that companies have important financial and legal reasons to monitor employees' Internet usage.
- But monitoring employees' Internet usage may lower worker productivity if workers feel their privacy is violated and begin to distrust their employer.



• Current laws do little to protect employees' privacy rights, so employees and employers have to negotiate the potential risks and benefits of electronic surveillance.

After you have written a rough draft, a more formal outline can be a useful way to shape the complexities of your argument (see 1d).

53c Use sources to inform and support your argument.

Used thoughtfully, the source materials you have gathered will make your argument more complex and convincing for readers. Sources can play several different roles as you develop your points.

Providing background information or context

You can use facts and statistics to support generalizations or to establish the importance of your topic, as student writer Anna Orlov does in her introduction.

As the Internet has become an integral tool of businesses, company policies on Internet usage have become as common as policies regarding vacation days or sexual harassment. A 2005 study by the American Management Association and ePolicy Institute found that 76% of companies monitor employees' use of the Web, and the number of companies that block employees' access to certain Web sites has increased 27% since 2001 (1).

Explaining terms or concepts

If readers are unlikely to be familiar with a word or an idea important to your topic, you must explain it for them. Quoting or paraphrasing a source can help you define terms and concepts in accessible language.



One popular monitoring method is keystroke logging, which is done by means of an undetectable program on employees' computers.... As Lane explains, these programs record every key entered into the computer in hidden directories that can later be accessed or uploaded by supervisors; the programs can even scan for keywords tailored to individual companies (128-29).

Supporting your claims

As you draft your argument, make sure to back up your assertions with facts, examples, and other evidence from your research. (See also 6h.) Orlov, for example, uses an anecdote from one of her sources to support her claim that limiting computer access causes resentment among a company's staff.

Monitoring online activities can have the unintended effect of making employees resentful. . . . Kesan warns that "prohibiting personal use can seem extremely arbitrary and can seriously harm morale. . . . Imagine a concerned parent who is prohibited from checking on a sick child by a draconian company policy" (315-16). As this analysis indicates, employees can become disgruntled when Internet usage policies are enforced to their full extent.

Lending authority to your argument

Expert opinion can give weight to your argument. (See also 6h.) But don't rely on experts to make your arguments for you. Construct your argument in your own words and, when appropriate, cite the judgment of an authority in the field to support your position.

Additionally, many experts disagree with employers' assumption that online monitoring can increase productivity. Employment law attorney Joseph Schmitt argues that, particularly for employees who are paid a salary rather than an hourly wage, "a company shouldn't



,COM

561

ΜΙΔ 53d

Drafting an introduction

care whether employees spend one or 10 hours on the Internet as long as they are getting their jobs done-and provided that they are not accessing inappropriate sites" (gtd. in Verespej).

Anticipating and countering objections

Do not ignore sources that seem contrary to your position or that offer arguments different from your own. Instead, use them to give voice to opposing points of view and to state potential objections to your argument before you counter them (see 6i). Readers often have opposing points of view in mind already, whether or not they agree with you. Anna Orlov, for example, cites conflicting evidence to acknowledge that some readers may feel that unlimited Internet access in the workplace hinders productivity. In doing so, she creates an opportunity to counter that objection and persuade those readers.

On the one hand, computers and Internet access give employees powerful tools to carry out their jobs; on the other hand, the same technology offers constant temptations to avoid work. As a 2005 study by Salary.com and America Online indicates, the Internet ranked as the top choice among employees for ways of wasting time on the job; it beat talking with co-workers—the second most popular method—by a margin of nearly two to one (Frauenheim).

53d Draft an introduction for your thesis.

In a research paper, readers are accustomed to seeing the thesis statement-the paper's main point-at the end of the first or second paragraph. The advantage of putting it in the first paragraph is that readers can easily recognize your position. The advantage of delaying the thesis until the second paragraph is that you can provide a fuller context for your point.



As you draft your introduction, you may revise your working thesis, either because you have refined your thinking or because new wording fits more smoothly into the context you have created for it.

In addition to stating your thesis, an introduction should hook readers (see 1c). For example, in your first sentence or two you might introduce readers to the research conversation by connecting your topic to a recent news item or by pointing to emerging trends in an academic discipline. Other strategies are to pose a puzzling problem or to cite a startling statistic. Anna Orlov begins her paper by using results from a recent study to show a significant trend in companies' electronic surveillance of employees (see p. 656).

53e Draft the paper in an appropriate voice.

A chatty, breezy voice is usually not appropriate in a research paper, but neither is a stuffy, pretentious style or a timid, unsure one.

ΤΟΟ CHATTY

What's up with companies snooping around when their employees are surfing the Net? Employers who constantly spy on their workers' Internet habits are messing with people's rights.

MORE FORMAL

Although companies often have legitimate concerns that lead them to monitor employees' Internet usage, the benefits of electronic surveillance are outweighed by its costs to employees' privacy and autonomy.

TOO STUFFY

It has been concluded that an evident majority of companies undertake the monitoring of employees' utilization of the Internet.



.com

563

MLA 54

Citing sources; avoiding plagiarism

MORE DIRECT

A recent study found that 76% of companies monitor employees' Internet use.

TOO TIMID

I may not be an expert, but it seems to me that monitoring online activities maybe has the unintended effect of making employees resentful.

MORE AUTHORITATIVE

Monitoring online activities can have the unintended effect of making employees resentful.

Citing sources; avoiding plagiarism

In a research paper, you will draw on the work of other writers, and you must document their contributions by citing your sources. Sources are cited for two reasons:

- 1. to tell readers where your information comes from-so that they can assess its reliability and, if interested, find and read the original source
- 2. to give credit to the writers from whom you have borrowed words and ideas

Borrowing another writer's language, sentence structures, or ideas without proper acknowledgment is a form of dishonesty known as *plagiarism*.



You must include a citation when you quote from a source, when you summarize or paraphrase, and when you borrow facts that are not common knowledge (see also 54b).

54a Understand how the MLA system works.

Most English professors and some humanities professors require the MLA (Modern Language Association) system of in-text citations. Here, briefly, is how the MLA citation system usually works. (See 56 for more details and model citations.)

- 1. The source is introduced by a signal phrase that names its author.
- 2. The material being cited is followed by a page number in parentheses.
- 3. At the end of the paper, a list of works cited (arranged alphabetically by authors' last names) gives complete publication information for the source.

IN-TEXT CITATION

Legal scholar Jay Kesan points out that the law holds employers liable for employees' actions such as violations of copyright laws, the distribution of offensive or graphic sexual material, and illegal disclosure of confidential information (312).

ENTRY IN THE LIST OF WORKS CITED

Kesan, Jay P. "Cyber-Working or Cyber-Shirking? A First Principles Examination of Electronic Privacy in the Workplace." Florida Law Review 54.2 (2002): 289-332. Print.

This basic MLA format varies for different types of sources. For a detailed discussion and other models, see 56.



Avoiding plagiarism 54b

.com

565

54b Avoid plagiarism when quoting, summarizing, and paraphrasing sources.

Your research paper represents your ideas in conversation with the ideas in your sources. To be fair and responsible, you must acknowledge your debt to the writers of those sources. If you don't, you commit plagiarism, a serious academic offense. (See also 51c.)

In general, these three acts are considered plagiarism: (1) failing to cite quotations and borrowed ideas, (2) failing to enclose borrowed language in quotation marks, and (3) failing to put summaries and paraphrases in your own words. Definitions of plagiarism may vary; it's a good idea to find out how your school defines academic dishonesty.

Citing quotations and borrowed ideas

You must cite all direct quotations. You must also cite any ideas borrowed from a source: summaries and paraphrases; statistics and other specific facts; and visuals such as cartoons, graphs, and diagrams.

The only exception is common knowledge — information your readers could easily find in any number of general sources. For example, most encyclopedias will tell readers that Joel Coen directed *Fargo* in 1996 and that Emily Dickinson published only a handful of her many poems during her lifetime.

As a rule, when you have seen information repeatedly in your reading, you don't need to cite it. However, when information has appeared in only one or two sources, when it is highly specific (as with statistics), or when it is controversial, you should cite the source. If a topic is new to you and you are

hackerhandbooks.com/bedhandbook

Researched writing > Exercises: MLA papers: 54–1 to 54–6



Citing sources; avoiding plagiarism

not sure what is considered common knowledge or what is controversial, ask your instructor or someone else with expertise. When in doubt, cite the source. (See 56 for details.)

tree e mla (s =

566

54b

Enclosing borrowed language in quotation marks

To indicate that you are using a

MAKING THE MOST OF YOUR HANDBOOK

When you use exact language from a source, you need to show that it is a quotation.

- Quotation marks for direct quotations: 37a
- Setting off long quotations: page 573

source's exact phrases or sentences, you must enclose them in quotation marks unless they have been set off from the text by indenting (see 55a). To omit the quotation marks is to claim—falsely—that the language is your own. Such an omission is plagiarism even if you have cited the source.

ORIGINAL SOURCE

Without adequate discipline, the World Wide Web can be a tremendous time sink; no other medium comes close to matching the Internet's depth of materials, interactivity, and sheer distractive potential.

- Frederick Lane, The Naked Employee, p. 142

PLAGIARISM

Frederick Lane points out that if people do not have adequate discipline, the World Wide Web can be a tremendous time sink; no other medium comes close to matching the Internet's depth of materials, interactivity, and sheer distractive potential (142).

BORROWED LANGUAGE IN QUOTATION MARKS

Frederick Lane points out that for those not exercising self-control, "the World Wide Web can be a tremendous time sink; no other medium comes close to matching the Internet's depth of materials, interactivity, and sheer distractive potential" (142).



Avoiding plagiarism

.com

567

MLA 54b

Putting summaries and paraphrases in your own words

Summaries and paraphrases are written in your own words. A summary condenses information from a source; a paraphrase uses roughly the same number of words as the original source to convey the information. When you summarize or paraphrase, it is not enough to name the source; you must restate the source's meaning using your own language. (See also 51c.) You commit plagiarism if you patchwrite—half-copy the author's sentences, either by mixing the author's phrases with your own without using quotation marks or by plugging your synonyms into the author's sentence structure.

The first paraphrase of the following source is plagiarized. Even though the source is cited, too much of its language is borrowed from the original. The highlighted strings of words have been copied exactly (without quotation marks). In addition, the writer has closely echoed the sentence structure of the source, merely substituting some synonyms (*restricted* for *limited*, *modern era* for *computer age*, *monitoring* for *surveillance*, and *inexpensive* for *cheap*).

ORIGINAL SOURCE

In earlier times, surveillance was limited to the information that a supervisor could observe and record firsthand and to primitive counting devices. In the computer age surveillance can be instantaneous, unblinking, cheap, and, maybe most importantly, easy.

 Carl Botan and Mihaela Vorvoreanu, "What Do Employees Think about Electronic Surveillance at Work?," p. 126

PLAGIARISM: UNACCEPTABLE BORROWING

Scholars Carl Botan and Mihaela Vorvoreanu argue that in earlier times monitoring of employees was restricted to the information that a supervisor could observe and record firsthand. In the modern era, monitoring can be instantaneous, inexpensive, and, most importantly, easy.



To avoid plagiarizing an author's language, resist the temptation to look at the source while you are summarizing or paraphrasing. After you have read the passage you want to paraphrase, set the source aside. Ask yourself, "What is the author's meaning?" In your own words, state your understanding of the author's basic point. Return to the source and check that you haven't used the author's language or sentence structure or misrepresented the author's ideas. Following these steps will help you avoid plagiarizing the source. When you fully understand another writer's meaning, you can more easily and accurately represent those ideas in your own words.

ACCEPTABLE PARAPHRASE

Scholars Carl Botan and Mihaela Vorvoreanu claim that the nature of workplace surveillance has changed over time. Before the arrival of computers, managers could collect only small amounts of information about their employees based on what they saw or heard. Now, because computers are standard workplace technology, employers can monitor employees efficiently (126).

For more discussion of summary and paraphrase, see 51c.

www.ebook777.com Becoming a College Writer

curiosity engagement responsibility reflection

Provide context for sources

"When you write with sources, don't make quotations stand on their own. You have to support a quotation on either side (leading into it and then analyzing it) and give it a place to stand." — Danielle Novotny, student, Brandeis University

It's an exciting moment when you think you've found the perfect source or the perfect quotation to support a point you're making in a researched essay, something that says exactly what you were trying to say or felt you needed to say. It's tempting to let this quotation make your point for you. However, when you write papers for college courses, papers in which you are expected to make a genuine contribution to the conversation about a subject, it's useful to remember

that *you* are in charge of the conversation in your paper. You shape the argument with your words and ideas, making, as Danielle Novotny suggests, "a place" for each source to stand.

Becoming a college writer requires you not only to use evidence, integrating sources into your argument and responsibly acknowledging their contributions to your thinking, but also to put that evidence into a context that will help readers understand your ideas — your stand on the issue.

 Writing a research paper is a common requirement in college courses. What do you find challenging about using sources? What does it mean to you to be a researcher who is "in charge of the conversation" when you write a research essay?

MORE Putting source materials in context, 55b



www.ebook777.com

Integrating sources

55

55

570

Integrating sources

Quotations, summaries, paraphrases, and facts will help you develop your argument, but they cannot speak for you. You can use several strategies to integrate information from research sources into your paper while maintaining your own voice.

55a Use quotations appropriately.

In your academic writing, keep the emphasis on your ideas and your language; use your own words to summarize and to paraphrase your sources and to explain your points. Sometimes, however, quotations can be the most effective way to integrate a source's ideas.

WHEN TO USE QUOTATIONS

- When language is especially vivid or expressive
- When exact wording is needed for technical accuracy
- When it is important to let the debaters of an issue explain their positions in their own words
- When the words of an expert lend weight to an argument
- When the language of a source is the topic of your discussion (as in an analysis or interpretation)

Limiting your use of quotations

Although it is tempting to insert many quotations in your paper and to use your own words only for connecting passages, do not



quote excessively. It is almost impossible to integrate numerous quotations smoothly into your own text.

It is not always necessary to quote full sentences from a source. To reduce your reliance on the words of others, you can often integrate language from a source into your own sentence structure.

Kizza and Ssanyu observe that technology in the workplace has been accompanied by "an array of problems that needed quick answers," such as electronic monitoring to prevent security breaches (4).

Using the ellipsis mark and brackets

Two useful marks of punctuation, the ellipsis mark and brackets, allow you to keep quoted material to a minimum and to integrate it smoothly into your text.

The ellipsis mark To condense a quoted passage, you can use the ellipsis mark (three periods, with spaces between) to indicate that you have left words out. What remains must be grammatically complete.

Lane acknowledges the legitimate reasons that many companies have for monitoring their employees' online activities, particularly management's concern about preventing "the theft of information that can be downloaded to a . . . disk, e-mailed to oneself . . . , or even posted to a Web page for the entire world to see" (12).

The writer has omitted from the source the words *floppy or Zip* before *disk* and *or a confederate* after *oneself*.

On the rare occasions when you want to leave out one or more full sentences, use a period before the three ellipsis dots.

Charles Lewis, director of the Center for Public Integrity, points out that "by 1987, employers were administering nearly 2,000,000



polygraph tests a year to job applicants and employees.... Millions of workers were required to produce urine samples under observation for drug testing" (22).

Ordinarily, do not use an ellipsis mark at the beginning or at the end of a quotation. Your readers will understand that the quoted material is taken from a longer passage, so such marks are not necessary. The only exception occurs when you have dropped words at the end of the final quoted sentence. In such cases, put three ellipsis dots before the closing quotation mark and parenthetical reference, as in the previous example.

USING SOURCES RESPONSIBLY: Make sure omissions and ellipsis marks do not distort the meaning of your source.

Brackets Brackets allow you to insert your own words into quoted material. You can insert words in brackets to clarify a confusing reference or to keep a sentence grammatical in your context. You also use brackets to indicate that you are changing a letter from capital to lowercase (or vice versa) to fit into your sentence.

Legal scholar Jay Kesan notes that "[a] decade ago, losses [from employees' computer crimes] were already mounting to five billion dollars annually" (311).

This quotation began *A decade ago*... in the source, so the writer indicated the change to lowercase with brackets and inserted words in brackets to clarify the meaning of *losses*.

To indicate an error such as a misspelling in a quotation, insert the word "sic" in brackets right after the error.

Johnson argues that "while online monitoring is often imagined as harmles [sic], the practice may well threaten employees' rights to privacy" (14).

Do not overuse "sic" to call attention to errors in a source. Sometimes paraphrasing is a better option. (See 39c.)



,COM

573

ΜΙΔ 55b

Using signal phrases

Setting off long quotations

When you quote more than four typed lines of prose or more than three lines of poetry, set off the quotation by indenting it one inch from the left margin.

Long quotations should be introduced by an informative sentence, usually followed by a colon. Quotation marks are unnecessary because the indented format tells readers that the passage is taken word-for-word from the source.

Botan and Vorvoreanu examine the role of gender in company practices of electronic surveillance:

> There has never been accurate documentation of the extent of gender differences in surveillance, but by the middle 1990s, estimates of the proportion of surveilled employees that were women ranged from 75% to 85%.... Ironically, this gender imbalance in workplace surveillance may be evening out today because advances in surveillance technology are making surveillance of traditionally male dominated fields, such as long-distance truck driving, cheap, easy, and frequently unobtrusive. (127)

Notice that at the end of an indented quotation the parenthetical citation goes outside the final mark of punctuation. (When a quotation is run into your text, the opposite is true. See the sample citations on pp. 571-72.)

55b Use signal phrases to integrate sources.

Whenever you include a paraphrase, summary, or direct quotation of another writer's work in your paper, prepare your readers for it with introductory words called a signal phrase. A signal phrase usually names the author of the source and often provides some context for the source material. (See also p. 577 and 55c.)

free e MLA (S ==> www.ebook777.com

Integrating sources

Using signal phrases in MLA papers

To avoid monotony, try to vary both the language and the placement of your signal phrases.

Model signal phrases

55b

574

In the words of researchers Greenfield and Davis, "..."

As legal scholar Jay Kesan has noted, "..."

The ePolicy Institute, an organization that advises companies about reducing risks from technology, reports that ". . ."

"...," writes Daniel Tynan, "..."

"...," attorney Schmitt claims.

Kizza and Ssanyu offer a persuasive counterargument: "..."

Verbs in signal phrases

acknowledges	comments	endorses	reasons
adds	compares	grants	refutes
admits	confirms	illustrates	rejects
agrees	contends	implies	reports
argues	declares	insists	responds
asserts	denies	notes	suggests
believes	disputes	observes	thinks
claims	emphasizes	points out	writes

When you write a signal phrase, choose a verb that is appropriate for the way you are using the source (see 53c). Are you providing background, explaining a concept, supporting a claim, lending authority, or refuting a belief? See the chart above for a list of verbs commonly used in signal phrases.

Note that MLA style calls for verbs in the present or present perfect tense (*argues*, *has argued*) to introduce source material unless you include a date that specifies the time of the original author's writing.





.com

575

Using signal phrases

Marking boundaries

Readers need to move from your words to the words of a source without feeling a jolt. Avoid dropping quotations into the text without warning. Instead, provide clear signal phrases, including at least the author's name, to indicate the boundary between your words and the source's words. (The signal phrase is highlighted in the second example.)

DROPPED QUOTATION

Some experts have argued that a range of legitimate concerns justifies employer monitoring of employee Internet usage. "Employees could accidentally (or deliberately) spill confidential corporate information . . . or allow worms to spread throughout a corporate network" (Tynan).

QUOTATION WITH SIGNAL PHRASE

Some experts have argued that a range of legitimate concerns justifies employer monitoring of employee Internet usage. As PC World columnist Daniel Tynan points out, "Employees could accidentally (or deliberately) spill confidential corporate information . . . or allow worms to spread throughout a corporate network."

NOTE: Because this quotation is from an unpaginated Web source, no page number appears in parentheses after the quotation. See item 4 on page 586.

Establishing authority

Good research writers use evidence from reliable sources. The first time you mention a source, include in the signal phrase the author's title, credentials, or experience-anything that would help your readers recognize the source's authority. (Signal phrases are highlighted in the next two examples.)

SOURCE WITH NO CREDENTIALS

Jay Kesan points out that the law holds employers liable for employees' actions such as violations of copyright laws, the distribution of

www.ebook777.com

Integrating sources

offensive or graphic sexual material, and illegal disclosure of confidential information (312).

SOURCE WITH CREDENTIALS

tree e mla (s ==> 55b

576

Legal scholar Jay Kesan points out that the law holds employers liable for employees' actions such as violations of copyright laws, the distribution of offensive or graphic sexual material, and illegal disclosure of confidential information (312).

When you establish your source's authority, you also signal to readers your own credibility as a responsible researcher who has located reliable sources.

Introducing summaries and paraphrases

Introduce most summaries and paraphrases with a signal phrase that names the author and places the material in the context of your argument. (See also 55c.) Readers will then understand that everything between the signal phrase and the parenthetical citation summarizes or paraphrases the cited source.

Without the signal phrase (highlighted) in the following example, readers might think that only the quotation at the end is being cited, when in fact the whole paragraph is based on the source.

Frederick Lane believes that the personal computer has posed new challenges for employers worried about workplace productivity. Whereas early desktop computers were primitive enough to prevent employees from using them to waste time, the machines have become so sophisticated that they now make non-work-related computer activities easy and inviting. Many employees spend considerable company time customizing features and playing games on their computers. But perhaps most problematic from the employer's point of view, Lane asserts, is giving employees access to the Internet, "roughly the equivalent of installing a gazillion-channel television set for each employee" (15-16).



Using signal phrases

.com

мlа 55Ь

There are times when a summary or a paraphrase does not require a signal phrase. When the context makes clear where the cited material begins, you may omit the signal phrase and include the author's last name in parentheses.

Using signal phrases with statistics and other facts

When you cite a statistic or another specific fact, a signal phrase is often not necessary. Readers usually will understand that the citation refers to the statistic or fact (not the whole paragraph).

Roughly 60% of responding companies reported disciplining employees who had used the Internet in ways the companies deemed inappropriate; 30% had fired their employees for those transgressions (Greenfield and Davis 347).

There is nothing wrong, however, with using a signal phrase to introduce a statistic or fact.

Putting source material in context

Readers should not have to guess why source material appears in your paper. A signal phrase can help you make the connection between your own ideas and those of another writer by clarifying how the source will contribute to your paper (see 52a).

If you use another writer's words, you must explain how they relate to your point. It's a good idea to embed a quotation between sentences of your own. In addition to introducing it with a signal phrase, follow the quotation with interpretive comments that link it to your paper's argument (see also 55c).

QUOTATION WITH EFFECTIVE CONTEXT

The difference, Lane argues, between old methods of data gathering and electronic surveillance involves quantity:

Technology makes it possible for employers to gather enormous amounts of data about employees, often far



www.ebook777.com

Integrating sources

beyond what is necessary to satisfy safety or productivity concerns. And the trends that drive technology—faster, smaller, cheaper—make it possible for larger and larger numbers of employers to gather ever-greater amounts of personal data. (3-4)

In an age when employers can collect data whenever employees use their computers—when they send e-mail, surf the Web, or even arrive at or depart from their workstations—the challenge for both employers and employees is to determine how much is too much.

55c Synthesize sources.

When you synthesize multiple sources in a research paper, you create a conversation about your research topic. You show readers that your argument is based on your active analysis and integration of ideas, not just a series of quotations and paraphrases. Your synthesis will show how your sources relate to one another; one source may support, extend, or counter the ideas of another. Not every source has to "speak" to another in a research paper, but readers should be able to see how each one functions in your argument (see 52a).

Considering how sources relate to your argument

Before you integrate sources and show readers how they relate to one another, consider how each one might contribute to your own argument. As student writer Anna Orlov became more informed through her research about Internet surveillance in the workplace, she asked herself these questions: What do I think about monitoring employees online? What have I learned from my sources? Which sources might support my ideas or illustrate the points I want to make? What common counterarguments do I need to address to strengthen my position? She annotated a passage from free ebooks ==> www.eboo

Synthesizing sources

an *eWeek* article that challenged the case she was building against Internet surveillance in the workplace.

STUDENT NOTES ON THE ORIGINAL SOURCE

Catchy a good quotation. Common examples readers can relate. While bosses can easily detect and interrupt water-cooler chatter, the employee who is shopping at Lands' End or IMing with fellow fantasy baseball managers may actually appear to be working. Thwarting the activity is a technology challenge, and it's one that more and more enterprises are taking seriously, despite resistance from privacy advocates and some employees themselves.

Strong case for monitoring, but I'm not convinced. Counter with useful workplace Web surfing?

міа 55с .com

- Chris Gonsalves, "Wasting Away on the Web"

Because Orlov felt that Gonsalves's article would convince many readers that Internet surveillance was good for workplace productivity, she knew she needed to present and counter his argument. The author's memorable language and clear illustration seemed worth quoting, but she wanted to keep the emphasis on her own argument. So she quoted the passage from Gonsalves and then analyzed it, discussing and countering his view in her own writing. She also found other sources to support and extend her counterargument.

Placing sources in conversation

You can show readers how the ideas of one source relate to those of another by connecting and analyzing the ideas in your own voice. After all, you've done the research and thought through the issues, so you should control the conversation. When you effectively synthesize sources, the emphasis is still on your own writing; the thread of your argument should be easy to identify and to understand, with or without your sources.

free e MLA (S ==> www.ebook777.com

55c Integrating sources

SAMPLE SYNTHESIS (DRAFT)

580

Student writer —	Productivity is not easily measured in the wired	Student writer
Anna Orlov begins with	workplace. As a result, employers find it difficult to	
a claim that	determine how much freedom to allow their employees.	
needs support.	On the one hand, computers and Internet access give	
	employees powerful tools to carry out their jobs; on	
	the other hand, the same technology offers constant	
Signal phrases	temptations to avoid work. As a 2005 study by Salary	Source 1
indicate how sources	.com and America Online indicates, the Internet ranked as	
contribute to	the top choice among employees for ways of wasting time	
Orlov's paper and show that	on the job (Frauenheim). Chris Gonsalves, an editor for	Source 2
the ideas that	eWeek.com, argues that technology has changed the terms	
follow are not her own.	between employers and employees: "While bosses can easily	
nei own.	detect and interrupt water-cooler chatter," he writes, "the	
	employee who is shopping at Lands' End or IMing with	
	fellow fantasy baseball managers may actually appear to be	
	working." The gap between observable behaviors and actual	Student writer
	online activities has motivated some employers to invest in	
	surveillance programs.	
Orlov —	Many experts, however, disagree with employers'	
presents a counterposition	assumption that online monitoring can increase productivity.	
to extend her	Employment law attorney Joseph Schmitt argues that,	Source 3
argument.	particularly for salaried employees, "a company shouldn't care	
	whether employees spend one or 10 hours on the Internet as	
	long as they are getting their jobs done—and provided that	
. .	they are not accessing inappropriate sites" (qtd. in Verespej).	
Orlov builds her	Other experts even argue that time spent on personal Internet	Student writer
case - each	browsing can actually be productive for companies. According	
quoted passage	to Bill Coleman, an executive at Salary.com, "Personal	Source 4
offers a more	Internet use and casual office conversations often turn into	
detailed claim or	new business ideas or suggestions for gaining operating	
example in	efficiencies" (qtd. in Frauenheim). Employers, in other words,	Student writer
support of her larger	may benefit from showing more faith in their employees'	
claim.	ability to exercise their autonomy.	



,com

581

ΜΙΔ 55c

Synthesizing sources

Reviewing an MLA paper: Use of sources

Use of quotations

- Is guoted material enclosed in guotation marks (unless it has been set off from the text)? (See 54b and p. 573.)
- Is quoted language word-for-word accurate? If not, do ellipsis marks or brackets indicate the omissions or changes? (See p. 571.)
- Does a clear signal phrase (usually naming the author) prepare readers for each quotation and for the purpose the quotation serves? (See 55b.)
- Does a parenthetical citation follow each guotation? (See 56a.)
- Is each quotation put in context? (See 55c.)

Use of summaries and paraphrases

- Are summaries and paraphrases free of plagiarized wording not copied or half-copied from the source? (See 54b.)
- Are summaries and paraphrases documented with parenthetical citations? (See 54b and 56a.)
- Do readers know where the cited material begins? In other words, does a signal phrase mark the boundary between your words and the summary or paraphrase? Or does the context alone make clear exactly what you are citing? (See 55b.)
- Does a signal phrase prepare readers for the purpose the summary or paraphrase has in your argument?

Use of statistics and other facts

- Are statistics and facts (other than common knowledge) documented with parenthetical citations? (See 54b and 56a.)
- If there is no signal phrase, will readers understand exactly which facts are being cited? (See 55b.)



In the draft on page 580, Orlov uses her own analyses to shape the conversation among her sources. She does not simply string quotations together or allow them to overwhelm her writing. The final sentence, written in her own voice, gives her an opportunity to explain to readers how the various sources support her argument.

When synthesizing sources in your own writing, ask yourself the following questions:

- Which sources inform, support, or extend your argument?
- Have you varied the functions of sources—to provide background information, to explain terms or concepts, to lend authority, and to anticipate counterarguments?
- Do you explain how your sources support your argument?
- Do you connect and analyze sources in your own voice?
- Is your own argument easy to identify and to understand, with or without your sources?

56 MLA documentation style

In English and other humanities classes, you may be asked to use the MLA (Modern Language Association) system for documenting sources, which is set forth in the *MLA Handbook for Writers of Research Papers*, 7th ed. (New York: MLA, 2009).

MLA recommends in-text citations that refer readers to a list of works cited. A typical in-text citation names the author of the source, often in a signal phrase, and gives a page number



MLA in-text citations

in parentheses. At the end of the paper, the list of works cited provides publication information about the source; the list is alphabetized by authors' last names (or by titles for works without authors). There is a direct connection between the in-text citation and the alphabetical listing. In the following example, that connection is highlighted in orange.

MAKING THE MOST OF YOUR HANDBOOK

мLА **56а** ,COI

583

A works cited list includes all the sources cited in the text of a paper.

- MLA works cited list: 56b
- Preparing the list of works cited: 57a
- Sample lists of works cited: pages 198, 661

IN-TEXT CITATION

Jay Kesan notes that even though many companies now routinely monitor employees through electronic means, "there may exist less intrusive safeguards for employers" (293).

ENTRY IN THE LIST OF WORKS CITED

Kesan, Jay P. "Cyber-Working or Cyber-Shirking? A First Principles Examination of Electronic Privacy in the Workplace." Florida Law Review 54.2 (2002): 289-332. Print.

For a list of works cited that includes this entry, see page 661.

56a MLA in-text citations

MLA in-text citations are made with a combination of signal phrases and parenthetical references. A signal phrase introduces information taken from a source (a quotation, summary, paraphrase, or fact); usually the signal phrase includes the author's name. The parenthetical reference comes after the cited material, often at the end of the sentence. It includes at least a page number (except for unpaginated sources, such as those found on the Web). In the models in 56a, the elements of the in-text citation are highlighted in orange.

hackerhandbooks.com/bedhandbook

Researched writing > Exercises: MLA papers: 56-1 to 56-3



MLA documentation style

IN-TEXT CITATION

56a

584

Kwon points out that the Fourth Amendment does not give employees any protections from employers' "unreasonable searches and seizures" (6).

Readers can look up the author's last name in the alphabetized list of works cited, where they will learn the work's title and other publication information. If readers decide to consult the source, the page number will take them straight to the passage that has been cited.

General guidelines for signal phrases and page numbers

Items 1–5 explain how the MLA system usually works for all sources—in print, on the Web, in other media, and with or without authors and page numbers. Items 6–27 give variations on the basic guidelines.

1. Author named in a signal phrase Ordinarily, introduce the material being cited with a signal phrase that includes the author's name. In addition to preparing readers for the source, the signal phrase allows you to keep the parenthetical citation brief.

Frederick Lane reports that employers do not necessarily have to use software to monitor how their employees use the Web: employers can "use a hidden video camera pointed at an employee's monitor" and even position a camera "so that a number of monitors [can] be viewed at the same time" (147).

The signal phrase—*Frederick Lane reports*—names the author; the parenthetical citation gives the page number of the book in which the quoted words may be found.

Notice that the period follows the parenthetical citation. When a quotation ends with a question mark or an exclamation free ebooks ==> www.ebod

MLA in-text citations

Directory to MLA in-text citation models

General guidelines for signal phrases and page numbers

- 1. Author named in a signal phrase, 584
- 2. Author named in parentheses, 585
- 3. Author unknown, 586
- 4. Page number unknown, 586
- 5. One-page source, 587

Variations on the general auidelines

- 6. Two or three authors, 587
- 7. Four or more authors, 588
- 8. Organization as author, 588
- 9. Authors with the same last name, 588
- 10. Two or more works by the same author, 589
- 11. Two or more works in one citation, 589
- 12. Repeated citations from the same source, 590

13. Encyclopedia or dictionary entry, 590

.COF

585

MIA 56a

- 14. Multivolume work, 590
- 15. Entire work, 591
- 16. Selection in an anthology, 591
- 17. Government document, 591
- 18. Historical document. 592
- 19. Legal source, 592
- 20. Visual such as a table, a chart, or another graphic, 592
- 21. Personal communication and social media, 593
- 22. Web source, 593
- 23. Indirect source (source quoted in another source), 593

Literary works and sacred texts

- 24. Literary work without parts or line numbers. 594
- 25. Verse play or poem, 594
- 26. Novel with numbered divisions. 595
- 27. Sacred text. 595

point, leave the end punctuation inside the quotation mark and add a period at the end of your sentence.

O'Connor asks a critical guestion: "When does Internet surveillance cross the line between corporate responsibility and invasion of privacy?" (16).

2. Author named in parentheses If you do not give the author's name in a signal phrase, put the last name in parentheses along with the page number. Use no punctuation between the name and the page number.

ree e mla (s ==> www.ebook777.com MLA documentation style

56a

586

Companies can monitor employees' every keystroke without legal penalty, but they may have to combat low morale as a result (Lane 129).

3. Author unknown If a source has no author, the works cited entry will begin with the title. In your in-text citation, either use the complete title in a signal phrase or use a short form of the title in parentheses. Titles of books and other long works are italicized; titles of articles and other short works are put in quotation marks (see also p. 653).

A popular keystroke logging program operates invisibly on workers' computers yet provides supervisors with details of the workers' online activities ("Automatically").

NOTE: The works cited entry may begin with the name of a corporation or a government agency. If it does, use that name as the author in your in-text citation (see items 8 and 17 on pp. 588 and 591, respectively).

4. Page number unknown Do not include the page number if a work lacks page numbers, as is the case with many Web sources. Even if a printout from a Web site shows page numbers, treat the source as unpaginated in the in-text citation because not all printouts give the same page numbers. (When the pages of a Web source are stable, as in PDF files, supply a page number in vour in-text citation.)

As a 2005 study by Salary.com and America Online indicates, the Internet ranked as the top choice among employees for ways of wasting time on the job; it beat talking with co-workers-the second most popular method—by a margin of nearly two to one (Frauenheim).

If a source has numbered paragraphs or sections, use "par." (or "pars.") or "sec." (or "secs.") in the parentheses: (Smith, par. 4). Notice that a comma follows the author's name in this case.



MLA in-text citations

,COF

587

мLА 56а

5. One-page source If the source is one page long, MLA allows (but does not require) you to omit the page number. It's generally a good idea to include the page number because without it readers may not know where your citation ends or, worse, may not realize that you have provided a citation at all.

NO PAGE NUMBER IN CITATION

Anush Yegyazarian reports that in 2000 the National Labor Relations Board's Office of the General Counsel helped win restitution for two workers who had been dismissed because their employers were displeased by the employees' e-mails about work-related issues. The case points to the ongoing struggle to define what constitutes protected speech in the workplace.

PAGE NUMBER IN CITATION

Anush Yegyazarian reports that in 2000 the National Labor Relations Board's Office of the General Counsel helped win restitution for two workers who had been dismissed because their employers were displeased by the employees' e-mails about work-related issues (62). The case points to the ongoing struggle to define what constitutes protected speech in the workplace.

Variations on the general guidelines

This section describes the MLA guidelines for handling a variety of situations not covered in items 1–5.

6. Two or three authors Name the authors in a signal phrase, as in the following example, or include their last names in the parenthetical reference: (Kizza and Ssanyu 2).

Kizza and Ssanyu note that "employee monitoring is a dependable, capable, and very affordable process of electronically or otherwise recording all employee activities at work" and elsewhere (2).



When you name three authors in the parentheses, separate the names with commas: (Alton, Davies, and Rice 56).

7. Four or more authors Name all authors or include only the first author's name followed by "et al." (Latin for "and others"). The format you use should match the format in your works cited entry (see item 3 on p. 597).

The study was extended for two years, and only after results were reviewed by an independent panel did the researchers publish their findings (Blaine et al. 35).

8. Organization as author When the author is a corporation or an organization, name that author either in the signal phrase or in the parentheses. (For a government agency as author, see item 17 on p. 591.)

According to a 2001 survey of human resources managers by the American Management Association, more than three-quarters of the responding companies reported disciplining employees for "misuse or personal use of office telecommunications equipment" (2).

In the list of works cited, the American Management Association is treated as the author and alphabetized under *A*. When you give the organization name in parentheses, abbreviate common words in the name: "Assn.," "Dept.," "Natl.," "Soc.," and so on.

In a 2001 survey of human resources managers, more than threequarters of the responding companies reported disciplining employees for "misuse or personal use of office telecommunications equipment" (Amer. Management Assn. 2).

9. Authors with the same last name If your list of works cited includes works by two or more authors with the same last name, include the author's first name in the signal phrase or first initial in the parentheses.



MLA in-text citations

.COľ

589

мLА 56а

Estimates of the frequency with which employers monitor employees' use of the Internet each day vary widely (A. Jones 15).

10. Two or more works by the same author Mention the title of the work in the signal phrase or include a short version of the title in the parentheses.

The American Management Association and ePolicy Institute have tracked employers' practices in monitoring employees' e-mail use. The groups' 2003 survey found that one-third of companies had a policy of keeping and reviewing employees' e-mail messages ("2003 E-mail" 2); in 2005, more than 55% of companies engaged in e-mail monitoring ("2005 Electronic" 1).

Titles of articles and other short works are placed in quotation marks; titles of books are italicized. (See also p. 653.)

In the rare case when both the author's name and a short title must be given in parentheses, separate them with a comma.

A 2004 survey found that 20% of employers responding had employees' e-mail "subpoenaed in the course of a lawsuit or regulatory investigation," up 7% from the previous year (Amer. Management Assn. and ePolicy Inst., "2004 Workplace" 1).

11. Two or more works in one citation To cite more than one source in the parentheses, list the authors (or titles) in alphabetical order and separate them with a semicolon.

The effects of sleep deprivation among college students have been well documented (Cahill 42; Leduc 114; Vasquez 73).

Multiple citations can be distracting, so you should not overuse the technique. If you want to alert readers to several sources that discuss a particular topic, consider using an information note instead (see 56c).



MLA documentation style

56a

590

12. Repeated citations from the same source When you are writing about a single work, you do not need to include the author's name each time you quote from or paraphrase the work. After you mention the author's name at the beginning of your paper, you may include just the page number in your parenthetical citations. (For specific guidelines for citing novels, plays, and poems, see 7f.)

In Susan Glaspell's short story "A Jury of Her Peers," two women accompany their husbands and a county attorney to an isolated house where a farmer named John Wright has been choked to death in his bed with a rope. The chief suspect is Wright's wife, Minnie, who is in jail awaiting trial. The sheriff's wife, Mrs. Peters, has come along to gather some personal items for Minnie, and Mrs. Hale has joined her. Early in the story, Mrs. Hale sympathizes with Minnie and objects to the way the male investigators are "snoopin' round and criticizin" her kitchen (249). In contrast, Mrs. Peters shows respect for the law, saying that the men are doing "no more than their duty" (249).

In a paper with multiple sources, if you are citing a source more than once in a paragraph, you may omit the author's name after the first mention in the paragraph as long as it is clear that you are still referring to the same source.

13. Encyclopedia or dictionary entry Unless an encyclopedia or a dictionary has an author, it will be alphabetized in the list of works cited under the word or entry that you consulted (see item 28 on p. 620). Either in your text or in your parenthetical citation, mention the word or entry. No page number is required, since readers can easily look up the word or entry.

The word *crocodile* has a surprisingly complex etymology ("Crocodile").

14. Multivolume work If your paper cites more than one volume of a multivolume work, indicate in the parentheses the volume you are referring to, followed by a colon and the page number.



MLA in-text citations

.COľ

591

мLА 56а

In his studies of gifted children, Terman describes a pattern of accelerated language acquisition (2: 279).

If you cite only one volume of a multivolume work, you will include the volume number in the list of works cited and will not need to include it in the parentheses. (See the second example in item 38 on p. 628.)

15. Entire work Use the author's name in a signal phrase or a parenthetical citation. There is no need to use a page number.

Lane explores the evolution of surveillance in the workplace.

16. Selection in an anthology Put the name of the author of the selection (not the editor of the anthology) in the signal phrase or the parentheses.

In "Love Is a Fallacy," the narrator's logical teachings disintegrate when Polly declares that she should date Petey because "[h]e's got a raccoon coat" (Shulman 391).

In the list of works cited, the work is alphabetized under *Shulman*, not under the name of the editor of the anthology. (See item 35 on p. 625.)

Shulman, Max. "Love Is a Fallacy." Current Issues and Enduring Questions. Ed. Sylvan Barnet and Hugo Bedau. 9th ed. Boston: Bedford, 2011. 383-91. Print.

17. Government document When a government agency is the author, you will alphabetize it in the list of works cited under the name of the government, such as United States or Great Britain (see item 72 on p. 648). For this reason, you must name the government as well as the agency in your in-text citation.

Online monitoring by the United States Department of the Interior over a one-week period found that employees' use of "sexually explicit and



MLA documentation style

592

gambling websites . . . accounted for over 24 hours of Internet use" and that "computer users spent over 2,004 hours accessing game and auction sites" during the same period (3).

18. Historical document For a historical document, such as the United States Constitution or the Canadian Charter of Rights and Freedoms, provide the document title, neither italicized nor in quotation marks, along with relevant article and section numbers. In parenthetical citations, use common abbreviations such as "art." and "sec." and abbreviations of well-known titles: (US Const., art. 1, sec. 2).

While the United States Constitution provides for the formation of new states (art. 4, sec. 3), it does not explicitly allow or prohibit the secession of states.

Cite other historical documents as you would any other work, by the first element in the works cited entry (see item 74 on p. 649).

19. Legal source For a legislative act (law) or court case, name the act or case either in a signal phrase or in parentheses. Italicize the names of cases but not the names of acts. (See also items 75 and 76 on p. 649.)

The Jones Act of 1917 granted US citizenship to Puerto Ricans.

In 1857, Chief Justice Roger B. Taney declared in Dred Scott v. Sandford that blacks, whether enslaved or free, could not be citizens of the United States.

20. Visual such as a table, a chart, or another graphic To cite a visual that has a figure number in the source, use the abbreviation "fig." and the number in place of a page number in your parenthetical citation: (Manning, fig. 4). If you refer to the figure in your text, spell out the word "figure."



MLA in-text citations

.COl

593

MLA **56**a

To cite a visual that does not have a figure number in a print source, use the visual's title or a general description in your text and cite the author and page number as for any other source.

For a visual that is not in a print source, identify the visual in your text and then in parentheses use the first element in the works cited entry: the artist's or photographer's name or the title of the work. (See items 65–70 on pp. 644–47.)

Photographs such as *Woman Aircraft Worker* (Bransby) and *Women Welders* (Parks) demonstrate the US government's attempt to document the contributions of women on the home front during World War II.

21. Personal communication and social media Cite personal letters, personal interviews, e-mail messages, and social media posts by the name listed in the works cited entry, as you would for any other source. Identify the type of source in your text if you feel it is necessary for clarity. (See items 27d, 29c, and 77–81 in section 56b.)

22. Web source Your in-text citation for a source from the Web should follow the same guidelines as for other sources. If the source lacks page numbers but has numbered paragraphs, sections, or divisions, use those numbers with the appropriate abbreviation in your in-text citation: "par.," "sec.," "ch.," "pt.," and so on. Do not add such numbers if the source itself does not use them; simply give the author or title in your in-text citation.

Julian Hawthorne points out profound differences between his father and Ralph Waldo Emerson but concludes that, in their lives and their writing, "together they met the needs of nearly all that is worthy in human nature" (ch. 4).

23. Indirect source (source quoted in another source) When a writer's or a speaker's quoted words appear in a source written by someone else, begin the parenthetical citation with the abbreviation "qtd. in." (See also item 12 on p. 607.) In the



following example, Kizza and Ssanyu are the authors of the source given in the works cited list; the source contains a quotation by Botan and McCreadie.

Researchers Botan and McCreadie point out that "workers are objects of information collection without participating in the process of exchanging the information . . ." (qtd. in Kizza and Ssanyu 14).

Literary works and sacred texts

Literary works and sacred texts are usually available in a variety of editions. Your list of works cited will specify which edition you are using, and your in-text citation will usually consist of a page number from the edition you consulted (see item 24). When possible, give enough information—such as book parts, play divisions, or line numbers—so that readers can locate the cited passage in any edition of the work (see items 25–27).

24. Literary work without parts or line numbers Many literary works, such as most short stories and many novels and plays, do not have parts or line numbers. In such cases, simply cite the page number.

At the end of Kate Chopin's "The Story of an Hour," Mrs. Mallard drops dead upon learning that her husband is alive. In the final irony of the story, doctors report that she has died of a "joy that kills" (25).

25. Verse play or poem For verse plays, give act, scene, and line numbers that can be located in any edition of the work. Use arabic numerals and separate the numbers with periods.

In Shakespeare's *King Lear*, Gloucester, blinded for suspected treason, learns a profound lesson from his tragic experience: "A man may see how this world goes / with no eyes" (4.2.148-49).

For a poem, cite the part, stanza, and line numbers, if it has them, separated by periods.



MLA in-text citations

.COľ

595

мLА 56а

The Green Knight claims to approach King Arthur's court "because the praise of you, prince, is puffed so high, / And your manor and your men are considered so magnificent" (1.12.258-59).

For poems that are not divided into numbered parts or stanzas, use line numbers. For a first reference, use the word "lines": (lines 5-8). Thereafter use just the numbers: (12-13).

26. Novel with numbered divisions When a novel has numbered divisions, put the page number first, followed by a semicolon, and then the book, part, or chapter in which the passage may be found. Use abbreviations such as "bk.," "pt.," and "ch."

One of Kingsolver's narrators, teenager Rachel, pushes her vocabulary beyond its limits. For example, Rachel complains that being forced to live in the Congo with her missionary family is "a sheer tapestry of justice" because her chances of finding a boyfriend are "dull and void" (117; bk. 2, ch. 10).

27. Sacred text When citing a sacred text such as the Bible or the Qur'an, name the edition you are using in your works cited entry (see item 39 on p. 628). In your parenthetical citation, give the book, chapter, and verse (or their equivalent), separated with periods. Common abbreviations for books of the Bible are acceptable.

Consider the words of Solomon: "If your enemy is hungry, give him bread to eat; and if he is thirsty, give him water to drink" (*Oxford Annotated Bible*, Prov. 25.21).

The title of a sacred work is italicized when it refers to a specific edition of the work, as in the preceding example. If you refer to the book in a general sense in your text, neither italicize it nor put it in quotation marks (see also the note on p. 457 in section 42a).

The Bible and the Qur'an provide allegories that help readers understand how to lead a moral life.

ree e mla (s ==> www.ebook777.com

MLA documentation style

56b MLA list of works cited

56b

596

The elements you will need for the works cited list at the end of your paper or project will differ slightly for some sources, but the main principles apply to all sources, whether in print or from the Web: You should identify an author, a creator, or a producer whenever possible; give a title; provide the date on which the source was produced; and indicate the medium of delivery. Some sources will require page numbers; some will require a sponsoring person or organization; and some will require other identifying information.

Section 56b provides details for how to cite many of the sources you are likely to encounter. It also provides hints for what you can do when a source does not match one of the models exactly. When you cite sources, your goals are to show that your sources are reliable and relevant, to provide readers with enough information to find sources easily, and to provide that information consistently according to MLA conventions.

- Directory to MLA works cited models, page 598
- General guidelines for the works cited list, page 601

General guidelines for listing authors

The formatting of authors' names in items 1–12 applies to all sources—books, articles, Web sites—in print, on the Web, or in the media. For more models of specific source types, see items 13–81.


1. Single author



date medium 2012. Print.

hackerhandbooks.com/bedhandbook

Researched writing > Exercises: MLA papers: 56–4 to 56–8



New York Times 14 Sept. 2008: WK10. Print.

3. Four or more authors Either name all the authors or name the first author followed by "et al." (Latin for "and others"). In an in-text citation, use the same form for the authors' names as you use in the works cited entry. See item 7 on page 588.

first author: other authors: last name first in normal order Leech, Geoffrey, Marianne Hundt, Christian Mair, and Nicholas Smith. title (book) city of publication Change in Contemporary English: A Grammatical Study. Cambridge: publisher year medium Cambridge UP, 2009. Print.

4. Organization or company as author

author: organization name, not abbreviated title (book) National Geographic. National Geographic Visual Atlas of the World. city of publisher, with common publication abbreviations date medium Washington: Natl. Geographic Soc., 2008. Print.

Your in-text citation also should treat the organization as the author (see item 8 on p. 588).

(continued on p. 603)

ree e mla (s ==> www.ebook777.com

56b MLA documentation style

Directory to MLA works cited models

General guidelines for listing authors

1. Single author, 596

598

- 2. Two or three authors, 597
- 3. Four or more authors, 597
- 4. Organization or company as author, 597
- 5. No author listed, 603
 - a. Article or other short work, 603
 - b. Television program, 603
 - c. Book, entire Web site, or other long work, 604
- 6. Two or more works by the same author, 605
- 7. Two or more works by the same group of authors, 605
- 8. Editor or translator, 606
- 9. Author with editor or translator, 606
- 10. Illustrated work, 606
 - a. Author first, 607
 - b. Illustrator first, 607
 - c. Author and illustrator the same person, 607
- 11. Author using a pseudonym (pen name) or screen name, 607
- 12. Author quoted by another author (indirect source), 607

Articles and other short works

- Basic format for an article or other short work, 608
 - a. Print, 608
 - b. Web, 609
 - c. Database, 609
- 14. Article in a journal, 609

- a. Print, 609
- b. Online journal, 609
- c. Database, 611
- 15. Article in a magazine, 611
 - a. Print (monthly), 611
 - b. Print (weekly), 613
 - c. Web, 613
 - d. Database, 613
- 16. Article in a newspaper, 614
 - a. Print, 614
 - b. Web, 614
 - c. E-reader, 614
 - d. Database, 615
- 17. Abstract or executive summary, 615
 - a. Abstract of an article, 615
 - b. Abstract of a paper, 615
 - c. Abstract of a dissertation, 615
 - d. Executive summary, 615
- 18. Article with a title in its title, 616
- 19. Editorial, 616
- 20. Unsigned article, 616
- 21. Letter to the editor, 616
- 22. Comment on an online article, 616
- 23. Paper or presentation at a conference, 617
- 24. Book review, 617
 - a. Print, 618
 - b. Web, 618
 - c. Database, 618
- 25. Film review or other review, 618
 - a. Print, 618
 - b. Web, 618
- 26. Performance review, 619



MLA list of works cited

Directory to MLA works cited models (cont.)

- 27. Interview, 619
 - a. Print, 619
 - b. Web, 619
 - c. Television or radio, 619
 - d. Personal, 619
- Article in a reference work (encyclopedia, dictionary, wiki), 620
 - a. Print, 620
 - b. Web, 620
- 29. Letter, 620
 - a. Print, 620
 - b. Web, 620
 - c. Personal, 621

Books and other long works

- Basic format for a book, 621
 - a. Print, 621
 - b. E-book, 621
 - c. Web, 621
 - d. Database, 623
- 31. Parts of a book, 623
 - a. Foreword, introduction, preface, or afterword, 623
 - b. Chapter in a book, 624
- Book with a title in its title, 624
- Book in a language other than English, 624
- 34. Entire anthology or collection, 624
- 35. One selection from an anthology or a collection, 625
- 36. Two or more selections from an anthology or a collection, 625
- 37. Edition other than the first, 625
- 38. Multivolume work, 628
- 39. Sacred text, 628

- 40. Book in a series, 629
- Republished book, 629
- 42. Publisher's imprint, 629
- Pamphlet, brochure, or newsletter, 629
- 44. Dissertation, 629
 - a. Published, 629
 - b. Unpublished, 630
- 45. Proceedings of a conference, 630
- 46. Manuscript, 630

Web sites and parts of Web sites

- 47. An entire Web site, 631
 - Web site with author or editor, 631
 - b. Web site with organization as author, 631
 - c. Web site with no author, 631
 - d. Web site with no title, 631
- 48. Short work from a Web site, 633
 - a. Short work with author, 633
 - b. Short work with no author, 633
- 49. Long work from a Web site, 633
- 50. Entire blog, 634
- 51. Blog post or comment, 634
- Academic course or department home page, 634

Audio, visual, and multimedia sources

- 53. Podcast, 635
 - a. Web, 635
 - b. Downloaded, 635
- 54. Film (DVD, BD, or other format), 635
- 55. Supplementary material accompanying a film, 636



599

MIA 56b

ree e mla (s ==> www.ebook777.com

56b MLA documentation style

Directory to MLA works cited models (cont.)

- 56. Video or audio from the Web, 636
- 57. Video game, 637

600

- 58. Computer software or app, 637
- 59. Television or radio episode or program, 637
 - a. Broadcast, 639
 - b. Web, 640
 - c. Podcast, 640
- 60. Transcript, 640
- 61. Performance, 640
- 62. Lecture or public address, 641
 - a. Live, 641
 - b. Web, 641
- 63. Musical score, 641
- 64. Sound recording, 643
 - a. CD, 644
 - b. Downloaded, 644
- 65. Work of art, 644
 - a. Original, 644
 - b. Web, 645
 - c. Digital file, 645
 - d. Reproduction (print), 645
- 66. Photograph, 645
 - a. Original, 645
 - b. Web, 646

- c. Digital file, 646
- d. Reproduction (print), 646
- 67. Cartoon, 646
- 68. Advertisement, 646
- 69. Visual such as a table, a chart, or other graphic, 646
- 70. Map, 647
- 71. Digital file, 647

Government and legal documents

- 72. Government document, 648
- 73. Testimony before a legislative body, 648
- 74. Historical document, 649
- 75. Legislative act (law), 649
- 76. Court case, 649

Personal communication and social media

- 77. E-mail message, 650
- 78. Text message, 650
- 79. Posting to an online discussion list, 650
- 80. Facebook post or comment, 650
- 81. Twitter post (tweet), 651



.COI

601

MIA 56b

MLA list of works cited

General guidelines for the works cited list

In the list of works cited, include only sources that you have quoted, summarized, or paraphrased in your paper.

Authors and titles

- Arrange the list alphabetically by authors' last names or by titles for works without authors.
- Invert the first author's name (place the last name first, a comma, and the first name). If the source has other authors, put their names in normal order (first name followed by last name).
- In titles of works, capitalize all words except articles (a, an, the), prepositions (to, from, between, at, under, and so on), coordinating conjunctions (and, but, or, nor, for, so, yet), and the to in infinitives – unless the word is first or last in the title or subtitle.
- Use quotation marks around titles of articles and other short works.
- Italicize titles of books and other long works.

Place of publication and publisher

- For sources that require a place of publication, give the city of publication without a state or country name.
- Shorten publishers' names, usually to the first principal word ("Wiley" for "John Wiley and Sons," for instance). Use the abbreviations "U" and "P" for "University" and "Press" in the names of university publishers: UP of Florida.
- If a work has two publishers, give the city and name for both (in the order listed on the title page), separated with a semicolon.
- List a sponsor or a publisher for most sources from the Web, usually immediately after the Web site title.
- If a source has no sponsor or publisher, use the abbreviation "N.p." (for "No publisher").
- Do not give a sponsor for a work found in a database; the title of the database is sufficient. →

ree e mla (s ==> www.ebook777.com

MLA documentation style

GENERAL GUIDELINES FOR THE WORKS CITED LIST (cont.)

Dates

56b

602

- For a print source, give the most recent date on the title page or the copyright page.
- For a source found on the Web, use the copyright date or the most recent update.
- For books and for most journals, use the year of publication.
- For monthly magazines, use the month and the year. Abbreviate all months except May, June, and July.
- For weekly magazines and newspapers, give the day, month, and year in that order, with no commas (18 Feb. 2013). Abbreviate all months except May, June, and July.
- If there is no date of publication or update, use "n.d." (for "no date").
- For sources found on the Web or in a database, provide the date you accessed the source, usually at the end of the entry.

Page numbers

- For most articles and other short works, give page numbers when they are available.
- If page numbers are not available in the source (as is often the case with sources found on the Web), use the abbreviation "n. pag." (for "no pagination") in place of page numbers.
- Do not use the page numbers from a printout of a source different printers will paginate the work differently, so the page numbers are not stable.
- For articles in journals, magazines, and newspapers, if the work does not appear on consecutive pages, give the number of the first page followed by a plus sign: 35+.

Medium

- Include the medium in which a work was published, produced, or delivered.
- Capitalize the medium, but do not italicize it or put it in quotation marks.



.COI

603

56b

MLA list of works cited

GENERAL GUIDELINES FOR THE WORKS CITED LIST (cont.)

 Typical designations for the medium are "Print," "Web," "Radio," "Television," "CD," "Film," "DVD," "Photograph," "Performance," "Lecture," "MP3 file," and "PDF file."

URLs

- MLA guidelines assume that readers can locate most Web sources by entering the author, title, or other identifying information in a search engine or a database. Consequently, the MLA Handbook does not require a URL (Web address) in citations for online sources.
- Some instructors may require a URL; for an example, see the note at the end of item 47.

5. No author listed

a. Article or other short work

newspaper title article title label (city in brackets) "Policing Ohio's Online Courses." Editorial. Plain Dealer [Cleveland] date page(s) medium 9 Oct. 2012: A5. Print. title of article title title of long work Web site "Chapter 2: What Can Be Patented?" Inventor's Handbook. Lemelson-MIT. no date of date medium sponsor access Massachusetts Inst. of Technology, n.d. Web. 31 Oct. 2012.

b. Television program

title of episode title TV show producer network "Fast Times at West Philly High." Frontline. Prod. Debbie Morton. PBS. local date of broadcast station, city medium KTWU, Topeka, 4 Dec. 2012. Television.

==> www.ebook777.com

MLA documentation style

5. No author listed (cont.)

ree e mia (s =

604

56b

c. Book, entire Web site, or other long work

title (Web site)

Women of Protest: Photographs from the Records of the National Woman's Party.

Lib. of Cong., n.d. Web. 29 Sept. 2012.

TIP: Often the author's name is available but is not easy to find. It may appear at the end of the page, in tiny print, or on another page of the site, such as the home page. Also, an organization or a government may be the author (see items 4 and 72).

How to answer the basic question "Who is the author?"

PROBLEM: Sometimes when you need to cite a source, it's not clear who the author is. This is especially true for sources on the Web or other nonprint sources, which may have been created by one person and uploaded by a different person or an organization. Whom do you cite as the author in such a case? How do you determine who *is* the author?

EXAMPLE: The video "Surfing the Web on the Job" (see below) was uploaded to YouTube by CBSNewsOnline. Is the person or organization who uploads the video the author of the video? Not necessarily.

Surfing the Web on The Job CBSNewsOnline · 42,491 videos Subscribe 85,736 Uploaded on Nov 12, 2009 As the Internet continues to emerge as a critical facet of everyday life, CBS News' Daniel Sieberg reports that companies are cracking down on employees' personal Web use.



.COľ

605

ΜΙΔ **56b**

MLA list of works cited

6. Two or more works by the same author First alphabetize the works by title (ignoring the article A, An, or The at the beginning of a title). Use the author's name for the first entry; for subsequent entries, use three hyphens and a period. The three hyphens must stand for exactly the same name as in the first entry.

García, Cristina. Dreams of Significant Girls. New York: Simon, 2011. Print. ---. The Lady Matador's Hotel. New York: Scribner, 2010. Print.

7. Two or more works by the same group of authors To list multiple works by the same group of two or more authors, alphabetize the works by title (ignoring the article A, An, or The at the

STRATEGY: After you view or listen to the source a few times, ask yourself whether you can tell who is chiefly responsible for creating the content in the source. It might be an organization. It might be an identifiable individual. This video consists entirely of reporting by Daniel Sieberg, so in this case the author is Sieberg.

CITATION: To cite the source, you would use the basic MLA guidelines for a video found on the Web (item 56).

author. Web site last name first title of video title update date sponsor Sieberg, Daniel. "Surfing the Web on the Job." YouTube. YouTube, 12 Nov. 2009. date of medium access Web. 26 Nov. 2009.

If you want to include the person or organization who uploaded the video, you can add it as supplementary information at the end.

author: last name first Sieberg, Daniel	title of . "Surfing the We		Web site title YouTube.	sponsor YouTube,	update date 12 Nov. 2009.
	date of access	supplementary information			
Web. 26	Nov. 2009. Uploa	ded by CBSNev	vsOnline.		



beginning of a title). Use all authors' names for the first entry; begin subsequent entries with three hyphens and a period. The three hyphens must stand for all the authors' names.

Agha, Hussein, and Robert Malley. "The Arab Counterrevolution." New York Review of Books. NYREV, 29 Sept. 2011. Web. 12 Dec. 2012.

---. "This Is Not a Revolution." *New York Review of Books*. NYREV, 8 Nov. 2012. Web. 12 Dec. 2012.

8. Editor or translator Begin with the editor's or translator's name followed by the abbreviation "ed." or "trans." for one editor or translator. Use "eds." or "trans." for more than one editor or translator.

first editor: last name first	other editor(s): in normal order	title	(book)
Jones, Russell M., and	John H. Swanson, ed	ls. Dear Helen:	Wartime Letters
from a Londoner t year medium 2009. Print.	to Her American Pen I	city of publication Pal. Columbia:	publisher U of Missouri P,

9. Author with editor or translator Begin with the name of the author. Place the editor's or translator's name after the title. Here the abbreviation "Ed." or "Trans." means "Edited by" or "Translated by," so it is the same for one or more editors or translators.

author: last name first	title (book)	translator: in normal order
Scirocco, Alfonso.	Garibaldi: Citizen of the World. Tran	s. Allan Cameron.
city of publication Princeton: P	publisher year medium rinceton UP, 2007. Print.	

10. Illustrated work If a work has both an author and an illustrator, the order of elements in your citation will depend on which of those persons you emphasize in your paper.



a. Author first If you emphasize the author's work, begin with the author's name. After the title, use the abbreviation "Illus." (meaning "Illustrated by") followed by the illustrator's name.

Moore, Alan. V for Vendetta. Illus. David Lloyd. New York: Vertigo-DC Comics, 2008. Print.

b. *Illustrator first* If you emphasize the illustrator, begin your citation with the illustrator's name, followed by the abbreviation "illus." (meaning "illustrator"). After the title of the work, put the author's name, preceded by "By."

Weaver, Dustin, illus. *The Tenth Circle*. By Jodi Picoult. New York: Washington Square, 2006. Print.

c. Author and illustrator the same person. If the illustrator and the author are the same person, cite the work as you would any other work with one author (not using the label "illus." or "by").

Smith, Lane. Abe Lincoln's Dream. New York: Roaring Brook, 2012. Print.

11. Author using a pseudonym (pen name) or screen name Give the author's name as it appears in the source (the pseudonym), followed by the author's real name in brackets. If you don't know the author's real name, use only the pseudonym. (For screen names in social media, see items 80 and 81 on pp. 650 and 651.)

- Grammar Girl [Mignon Fogarty]. "When Are Double Words OK?" Grammar Girl: Quick and Dirty Tips for Better Writing. Macmillan, 28 Sept. 2012. Web. 10 Nov. 2012.
- Pauline. Comment. "Is This the End?" By James Atlas. New York Times. New York Times, 25 Nov. 2012. Web. 29 Nov. 2012.

12. Author quoted by another author (indirect source) If one of your sources uses a quotation from another source and you'd like to use the quotation, provide a works cited entry for the source in which you found the quotation. In the text of your paper, you



MLA documentation style

will cite the person quoted and indicate that the quoted words appear in the source (see item 23 on p. 593). In the following examples, Belmaker is the source in the works cited list; Townson is quoted in Belmaker.

SOURCE (BELMAKER) QUOTING ANOTHER SOURCE (TOWNSON)

Peter Townson, a journalist working with the DOHA Center for Press Freedom in Qatar, says there is one obvious reason that some countries in the Middle East have embraced social media so heartily. "It's kind of the preferred way for people to get news, because they know there's no self-censorship involved," Townson said in a phone interview.

WORKS CITED ENTRY

Belmaker, Genevieve. "Five Ways Journalists Can Use Social Media for On-the-Ground Reporting in the Middle East." Poynter. Poynter Inst., 20 Nov. 2012. Web. 24 Nov. 2012.

IN-TEXT CITATION

In describing the growing popularity and acceptance of social media tools in the Middle East, Peter Townson points out that social media are "kind of the preferred way for people to get news, because they know there's no self-censorship involved" (qtd. in Belmaker).

Articles and other short works

- Citation at a glance: Article in a journal, page 610
- Citation at a glance: Article from a database, page 612

13. Basic format for an article or other short work

a. Print

608

author: last name first	article title
Ferris, William R.	"Southern Literature: A Blending of Oral, Visual, and
Musical Voic	journal volume, title issue year page(s) medium res." Daedalus 141.1 (2012): 139-53. Print.





Citation at a glance

Article in a journal MLA

To cite an article in a print journal in MLA style, include the following elements:

- 1 Author(s) of article
- 2 Title and subtitle of article
- 3 Title of journal

- 5 Year of publication
- 6 Page number(s) of article
- 7 Medium
- 4 Volume and issue numbers (if any)

JOURNAL TABLE OF CONTENTS



FIRST PAGE OF ARTICLE



WORKS CITED ENTRY FOR AN ARTICLE IN A PRINT JOURNAL

 1
 2

 Turner, Joseph. "Sir Gawain and the Green Knight and the History of Medieval

 3
 4

 5
 6

 7

 Rhetoric." Rhetoric Review 31.4 (2012): 371-88. Print.

For more on citing articles in MLA style, see items 13-16.

14. Article in a journal (cont.)

c. Database

author: last name first		article title		journal title
Maier, Jessica. "	A 'True Likeness	: The Renaissance C	tity Portrait."	Renaissance
Quarterly 6	55.3 (2012): 71	database ge(s) title medium 1-52. <i>JSTOR</i> . Web. 30	date of access O Aug. 2012.	
15. Article in	a magazine			
a. Print (month	ly)			
author: last name first	article title	magazine title	date p	age(s) medium

Bryan, Christy. "Ivory Worship." National Geographic Oct. 2012: 28-61. Print.

www.ebook777.com

611

Citation at a glance

Article from a database MLA

To cite an article from a database in MLA style, include the following elements:

- 1 Author(s) of article
- 2 Title and subtitle of article
- 3 Title of journal, magazine, or newspaper
- 5 Date or year of publication
- 6 Page numbers of article ("n. pag." if none)
- 7 Name of database
- 4 Volume and issue numbers (for journal)
- 8 Medium
- 9 Date of access

11SCO		the state of the s	Wilson) Choose Databases 1200 n Select a Reid (optional) 💽 Seesrch Clever 🗸
	AN Please enter	search term(s).	in Select a Field (optional)
	AND 💌		in Select a Field (optional) Add Row
	Basic Search	dvanced Search Visual Se	arch Search History
		*Result list Before	Search 🚺 1 of 28 🖸
Detaile	d Record	FROM CENSO	RS TO CRITICS: REPRESENTING "THE PEOPLE". 2
End Smilar.	I Text (14.246) Results ext Searching.	Source: Document Type: Subjects:	Wenberger, Stephen ¹ Film & History (03603695); Fal2012, Vol. 42 Issue 2, p5-22, 18p Article United States; Motion pictures Consorship Law & legilation; Motion pictures Social aspects; Matory 1900-1929; Motion pictures Hatory 1930-1939; Right & Inft (Political science); Liber picture Industry United States History Conservation United States History 20th centur The article presents an examination of the history of the U.S. motion picture industry during the forsizen on the powers and actions of policial censors and ther opposition by Iberal firmwaters. I offered exploring both the attitudes of firmwaters concerning their self-perception as spokseme populace with half the autifield the depict controversite intertuinal of there of conservative censor
			protect society from the same content. The history of film censorship boards and the industry's or to them is then described in depth.
	/	Author Affiliations:	¹ Dickinson College
	/	ISSN:	03603695
	/	Accession Number:	84519245
1 A	uthors:	Weinberger, St	ephen ¹ 5 4 6

WORKS CITED ENTRY FOR AN ARTICLE FROM A DATABASE

1 2 Weinberger, Stephen. "From Censors to Critics: Representing 'the People."" 3 4 5 6 7 8 Film & History 42.2 (2012): 5-22. OmniFile Full Text Select. Web. 9 12 Jan. 2013.

For more on citing articles from a database in MLA style, see items 13–16.

15. Article in a magazine (cont.)

b. Print (weekly)

author:		magazir	ne	
last name first	article title	title	date	page(s) medium
Vick, Karl. "The !	Stateless Sta	tesman." <i>Time</i>	15 Oct. 20	012: 32-37. Print.

c. Web

author:		Web site	
last name first	article title	title	sponsor
Leonard, Andrew.	"The Surveillance State High S	chool." Salon.	Salon Media Group,
date	date of medium access		
27 Nov. 201	12. Web. 4 Dec. 2012.		
d. Database			
author:		magazine	
last name first	article title	title	date
Rosenbaum, Ron.	. "The Last Renaissance Man.	" Smithsoniar	Nov. 2012:
		date of	
page(s)	database title medium	access	

39-44. OmniFile Full Text Select. Web. 12 Jan. 2013.



16. Article in a newspaper If the city of publication is not obvious from the title of the newspaper, include the city in brackets after the newspaper title (see item 5a).

If sections are identified by letter, include the section letter as part of the page number (see item 16a). If sections are numbered, include the section number between the date and the page number, using the abbreviation "sec.": 14 Sept. 2012, sec. 2: 21. If you accessed an e-reader edition of the newspaper, give page numbers if they are available.

a. Print

author: last name first article title Sherry, Allison. "Volunteers' Personal Touch Turns High-Tech Data into Votes." newspaper title date page(s) medium

Denver Post 30 Oct. 2012: 1A+. Print.

b. Web

author: last name first		article title	
Amos, Adria.	"STEM Teache	er Uses 'Flip' Method t	o Put Classroom Focus on
Studen	ts Not Educat	Web site title	sponsor noxville News Sentinel,
dat		date of access	novinte news sentinet,

c. E-reader

article title date page(s) medium "Church Votes No on Female Bishops." Boston Globe 21 Nov. 2012: A3. E-reader.



ProQuest Historical Newspapers: The New York Times. Web. 18 June 2012.

17. Abstract or executive summary Include the label "Abstract" or "Executive summary," neither italicized nor in quotation marks, after the title of the work.

a. Abstract of an article

Bottomore, Stephen. "The Romance of the Cinematograph." Abstract. *Film History* 24.3 (2012): 341-44. *General OneFile*. Web. 25 Oct. 2012.

b. Abstract of a paper

 Dixon, Rosemary, Dmitri Iourinski, and Kyle B. Roberts. "The Opportunities and Challenges of Virtual Library Systems: A Case Study." Abstract.
 Paper presented at the 2011 Chicago Colloquium on Digital Humanities and Computer Science. U of Chicago. 20 Nov. 2011. Web. 28 Nov. 2012.

c. Abstract of a dissertation

Chen, Shu-Ling. "Mothers and Daughters in Morrison, Tan, Marshall, and Kincaid." Diss. U of Washington, 2000. DAI 61.6 (2000): AAT9975963. ProQuest Dissertations and Theses. Web. 22 Feb. 2012.

d. Executive summary

Pintak, Lawrence. The Murrow Rural Information Initiative: Final Report. Executive summary. Pullman: Murrow Coll. of Communication, Washington State U, 25 May 2012. PDF file.



ree e mla (s ==> www.ebook777.com

MLA documentation style

18. Article with a title in its title Use single quotation marks around a title of a short work or a quoted term that appears in an article title. Italicize a title or term normally italicized.

Silber, Nina. "From 'Great Emancipator' to 'Vampire Hunter': The Many Stovepipe Hats of Cinematic Lincoln." *Cognoscenti*. WBUR, 22 Nov. 2012. Web. 13 Dec. 2012.

19. Editorial Cite as a source with no author (see item 5) and use the label "Editorial" following the article title.

"New State for the US?" Editorial. *Columbus Dispatch*. Dispatch Printing, 24 Nov. 2012. Web. 27 Nov. 2012.

20. Unsigned article Cite as a source with no author (see item 5).

"Public Health Response to a Changing Climate." *Centers for Disease Control and Prevention*. Centers for Disease Control and Prevention, 1 Oct. 2012. Web. 31 Oct. 2012.

"Harper's Index." Harper's Magazine Feb. 2012: 11. Print.

21. Letter to the editor Use the label "Letter" after the title. If the letter has no title, place the label directly after the author's name.

Fahey, John A. "Recalling the Cuban Missile Crisis." Letter. Washington Post 28 Oct. 2012: A16. LexisNexis Library Express. Web. 15 Dec. 2012.

22. Comment on an online article If the writer of the comment uses a screen name, see item 11. After the name, include the label "Comment" followed by the title of the article and the author of the article (preceded by "By"). Continue with publication information for the article.



.COľ

617

MLA 56b

author: screen name	label	article title	
pablosharkm	an. Comment. "'	We Are All Implicated': Wend	ell Berry Laments
a Disco	nnection from C	ommunity and the Land." By	author of article Scott Carlson.
Chronic	Web site title	sponsor cation. Chronicle of Higher Ec	update date
medium	date of access		ac., 23 Api. 2012.

23. Paper or presentation at a conference If the paper or presentation is included in the proceedings of a conference, cite it as a selection in an anthology (see item 35; see also item 45 for proceedings of a conference). If you viewed the presentation live, cite it as a lecture or public address (see item 62).

first author: last name first	other contributors: in normal order
Zuckerman, Ethan, with	Tim Berners-Lee, Esther Dyson, Jaron Lanier, and
	presentation title
Kaitlin Thaney. "B	ig Data, Big Challenges, and Big Opportunities."
label	conference title
Presentation at Wi	red for Change: The Power and the Pitfalls of Big Data
conference sponsor	location date medium access

24. Book review Name the reviewer and the title of the review, if any, followed by "Rev. of" and the title and author of the work reviewed. Add the publication information for the publication in which the review appears. If the review has no author and no title, begin with "Rev. of" and alphabetize the entry by the first principal word in the title of the work reviewed.

ree e mla (s ==> www.ebook777.com

MLA documentation style

24. Book review (cont.)

a. Print

618

56b

Flannery, Tim. "A Heroine in Defense of Nature." Rev. of *On a Farther Shore: The Life and Legacy of Rachel Carson*, by William Souder. *New York Review of Books* 22 Nov. 2012: 21-23. Print.

b. Web

Telander, Alex C. "In an MMO Far Far Away." Rev. of Omnitopia Dawn, by Diane Duane. San Francisco Book Review. 1776 Productions, 17 Jan. 2012. Web. 8 Aug. 2012.

c. Database

Petley, Christer. Rev. of *The Atlantic World and Virginia, 1550-1624*, by Peter C. Mancall. *Caribbean Studies* 38.1 (2008): 175-77. *JSTOR*. Web. 14 Oct. 2012.

25. Film review or other review Name the reviewer and the title of the review, if any, followed by "Rev. of" and the title and writer or director of the work reviewed. Add the publication information for the publication in which the review appears. If the review has no author and no title, begin with "Rev. of" and alphabetize the entry by the first principal word in the title of the work reviewed.

a. Print

Lane, Anthony. "Film within a Film." Rev. of *Argo*, dir. Ben Affleck, and *Sinister*, dir. Scott Derrickson. *New Yorker* 15 Oct. 2012: 98-99. Print.

b. Web

Cobbett, Richard. "World of Warcraft: *Mists of Pandaria* Review." Rev. of *Mists of Pandaria*, by Blizzard Entertainment. *PC Gamer*. Future Publishing, 4 Oct. 2012. Web. 13 Oct. 2012.



,COl

619

міа 56Ь

26. Performance review Name the reviewer and the title of the review, if any, followed by "Rev. of" and the title and author of the work reviewed. Add the publication information for the publication in which the review appears. If the review has no author and no title, begin with "Rev. of" and alphabetize the entry by the first principal word in the title of the work reviewed.

Matson, Andrew. Rev. of *Until the Quiet Comes*, by Flying Lotus. *Seattle Times*. Seattle Times, 31 Oct. 2012. Web. 10 Nov. 2012.

27. Interview Begin with the person interviewed, followed by the title of the interview (if there is one). If the interview does not have a title, include the word "Interview" after the interviewee's name. If you wish to include the name of the interviewer, put it after the title of the interview (or after the name of the interviewee if there is no title). (See also item 60 for citing transcripts of interviews.)

a. Print

Robert Bellah. "A Conversation with Robert Bellah." Interview by Hans Joas. *Hedgehog Review* 14.2 (2012): n. pag. Web. 27 Nov. 2012.

b. Web

Kapoor, Anil. "Anil Kapoor on Q." Interview by Jian Ghomeshi. Q. CBC Radio, n.d. CBC Radio. Web. 29 Oct. 2012.

c. Television or radio

Buffett, Warren, and Carol Loomis. Interview by Charlie Rose. *Charlie Rose*. PBS. WGBH, Boston, 26 Nov. 2012. Television.

d. Personal To cite an interview that you conducted, begin with the name of the person interviewed. Then write "Personal interview" or "Telephone interview," followed by the date of the interview.

Akufo, Dautey. Personal interview. 11 Apr. 2012.



620

ree e mla (s ==> www.ebook777.com

MLA documentation style

28. Article in a reference work (encyclopedia, dictionary, wiki) List the author of the entry (if there is one), the title of the entry, the title of the reference work, the edition number (if any), the date of the edition, and the medium. Page numbers are not necessary, even for print sources, because the entries in the source are arranged alphabetically and are therefore easy to locate.

a. Print

- Posner, Rebecca. "Romance Languages." The Encyclopaedia Britannica: Macropaedia. 15th ed. 1987. Print.
- "Sonata." The American Heritage Dictionary of the English Language. 5th ed. 2011. Print.

b. Web

- "Hip Hop Music." Wikipedia. Wikimedia Foundation, 19 Nov. 2012. Web. 18 Dec. 2012.
- Durante, Amy M. "Finn Mac Cumhail." Encyclopedia Mythica. Encyclopedia Mythica, 17 Apr. 2011. Web. 20 Nov. 2012.

29. Letter

a. Print Begin with the writer of the letter, the words "Letter to" and the recipient, and the date of the letter (use "N.d." if it is undated). Add the title of the collection, the editor, and publication information. Add the page range before the medium.

Wharton, Edith. Letter to Henry James. 28 Feb. 1915. Henry James and Edith Wharton: Letters, 1900-1915. Ed. Lyall H. Powers. New York: Scribner's, 1990, 323-26, Print,

b. Web After information about the letter writer, recipient, and date (if known), give the location of the document, neither



italicized nor in quotation marks; the name of the Web site or archive, italicized; the medium ("Web"); and your date of access.

Oblinger, Maggie. Letter to Charlie Thomas. 31 Mar. 1895. Nebraska State Hist. Soc. Prairie Settlement: Nebraska Photographs and Family Letters, 1862-1912. Web. 3 Sept. 2012.

c. Personal To cite a letter that you received, begin with the writer's name and add the phrase "Letter to the author," followed by the date. Add the medium ("MS" for "manuscript," or a handwritten letter; "TS" for "typescript," or a typed letter).

Primak, Shoshana. Letter to the author. 6 May 2012. TS.

Books and other long works

Citation at a glance: Book, page 622

30. Basic format for a book

a. Print

author: last name first book title city publisher date medium Wolfe, Tom. *Back to Blood*. New York: Little, 2012. Print.

b. E-book

author: last name first book title translators: in normal order Tolstoy, Leo. War and Peace. Trans. Richard Pevear and Larissa Volokhonsky. city publisher date medium New York: Knopf, 2007. Nook file.

c. Web Give whatever print publication information is available for the work, followed by the title of the Web site, the medium, and your date of access.

Citation at a glance


Book MLA

To cite a print book in MLA style, include the following elements:

- 1 Author(s)
- 2 Title and subtitle
- 3 City of publication
- 4 Publisher

TITLE PAGE

- 5 Date of publication (latest date)
- 6 Medium



WORKS CITED ENTRY FOR A PRINT BOOK

12Popham, Peter. The Lady and the Peacock: The Life of Aung San Suu Kyi.3456New York: Experiment, 2012. Print.

For more on citing books in MLA style, see items 30-42.



.COl

623

56b

MLA list of works cited

30. Basic format for a book, Web (cont.)

author: last contributor(s): book title name first in normal order Thoreau, Henry David. Thoreau's Walden. Ed. and introd. Raymond MacDonald original Web site city publisher date series title Alden. New York: Longmans, 1910. Longmans' English Classics. Google medium date of access Books. Web. 31 Oct. 2012.

Saalman, Lora, ed. and trans. The China-India Nuclear Crossroads. Washington: Carnegie Endowment for Intl. Peace, 2012. Scribd. Web. 27 Nov. 2012.

d. Database

author: last name first book title

Cullender, Rose. A Tryal of Witches at the Assizes Held at Bury St. Edmonds for

city and date of original the Count of Suffolk on the Tenth Day of March, 1664. London, 1682. database title medium date of access Early English Books Online. Web. 29 Apr. 2012.

31. Parts of a book

a. Foreword, introduction, preface, or afterword

author of foreword: last name first	book part		book title	
Bennett, Hal Zina.	Foreword. S	himmering i	Images: A H	andy Little Guide to
5	in no pir. By Lisa [or of book: ormal order Dale Norton.	city New York:	imprint-publisher Griffin-St. Martin's,
date page(s) 2008. xiii-xv	1			

Ozick, Cynthia. "Portrait of the Essay as a Warm Body." Introduction. The Best American Essays 1998. Ed. Ozick. Boston: Houghton, 1998. xv-xxi. Print.

ree e mla (s ==> www.ebook777.com

MLA documentation style

31. Parts of a book (cont.)

b. Chapter in a book

56b

624

Adams, Henry. "Diplomacy." *The Education of Henry Adams*. Boston: Houghton, 1918. N. pag. *Bartleby.com: Great Books Online*. Web. 8 Dec. 2012.

32. Book with a title in its title If the book title contains a title normally italicized, neither italicize the internal title nor place it in quotation marks. If the title within the title is normally put in quotation marks, retain the quotation marks and italicize the entire book title.

- Masur, Louis P. *Runaway Dream:* Born to Run *and Bruce Springsteen's American Vision.* New York: Bloomsbury, 2009. Print.
- Millás, Juan José. "Personality Disorders" and Other Stories. Trans. Gregory B. Kaplan. New York: MLA, 2007. Print.

33. Book in a language other than English If your readers are not familiar with the language of the book, include a translation of the title in brackets. Capitalize the title according to the conventions of the book's language.

Vargas Llosa, Mario. *El sueño del celta* [*The Dream of the Celt*]. Madrid: Alfaguara, 2010. Print.

34. Entire anthology or collection An anthology is a collection of works on a common theme, often with different authors for the selections and usually with an editor for the entire volume. (The abbreviation "eds." is for multiple editors. If the book has only one editor, use the singular "ed.")

first editor: other editor(s): title of last name first in normal order anthology Belasco, Susan, and Linck Johnson, eds. *The Bedford Anthology of American* volume city publisher date medium *Literature.* Vol. 2. Boston: Bedford, 2008. Print.



35. One selection from an anthology or a collection

Citation at a glance: Selection from an anthology or a collection, page 626

author of selection: last name first	title of selection	title of a	nthology
Lorde, Audre. "Black	Mother Woman.	" The Bedford Anth	ology of American
	editor(s)	of anthology	volume city
Literature. Ed.	Susan Belasco	and Linck Johnson.	Vol. 2. Boston:
publisher date Bedford, 2008.	page(s) medium 1419. Print.		

36. Two or more selections from an anthology or a collection For two or more works from the same anthology, provide an entry for the entire anthology (see item 34) and a shortened entry for each selection. Use the medium only for the complete anthology. Alphabetize the entries by authors' or editors' last names.

first editor: last name first	other editor(s): in normal order	title of anti	nology
Belasco, Susan, an	d Linck Johnson, ea	ls. The Bedford Antholo	ogy of American
	lume city publis	rd, 2008. Print.	
author of selection: last name first Lorde, Audre. "Blac	title of selection k Mother Woman."	editor(s) of anthology pa Belasco and Johnson 2	age(s)
author of selection: last name first	selection	editor(s) of anthology ' Belasco and Johnson	page(s)

37. Edition other than the first Include the number of the edition (2nd, 3rd, and so on). If the book has a translator or an (continued on p. 628)

Citation at a glance


Selection from an anthology or a collection MLA

To cite a selection from an anthology in MLA style, include the following elements:

- 1 Author(s) of selection
- 2 Title and subtitle of selection
- 3 Title and subtitle of anthology
- 4 Editor(s) of anthology

- 5 City of publication
- 6 Publisher
- 7 Date of publication
- 8 Page numbers of selection
- 9 Medium

TITLE PAGE OF ANTHOLOGY



FIRST PAGE OF SELECTION



For more on citing selections from anthologies in MLA style, see items 34–36.



editor in addition to the author, give the name of the translator or editor before the edition number, using the abbreviation "Trans." for "Translated by" or "Ed." for "Edited by" (see item 9).

Eagleton, Terry. Literary Theory: An Introduction. 3rd ed. Minneapolis: U of Minnesota P, 2008.

38. Multivolume work Include the total number of volumes before the city and publisher, using the abbreviation "vols." If the volumes were published over several years, give the inclusive dates of publication. (The abbreviation "Ed." means "Edited by," so it is the same for one or more editors.)



If you cite only one of the volumes in your paper, include the volume number before the city and publisher and give the date of publication for that volume. After the date, give the medium of publication followed by the total number of volumes.



39. Sacred text Give the title of the edition of the sacred text (taken from the title page), italicized; the editor's or translator's name (if any); publication information; and the medium. Add the name of the version, if there is one, after the medium.



.COl

629

міа 56Ь

The Oxford Annotated Bible with the Apocrypha. Ed. Herbert G. May and Bruce M. Metzger. New York: Oxford UP, 1965. Print. Rev. Standard Vers.

The Qur'an: Translation. Trans. Abdullah Yusuf Ali. Elmhurst: Tahrike, 2000. Print.

40. Book in a series After the publication information, give the medium and then the series name as it appears on the title page, followed by the series number, if any.

Denham, A. E., ed. *Plato on Art and Beauty*. New York: Palgrave, 2012. Print. Philosophers in Depth.

41. Republished book After the title of the book, give the original year of publication, followed by the current publication information. If the republished book contains new material, such as an introduction or an afterword, include information about the new material after the original date.

Trilling, Lionel. *The Liberal Imagination*. 1950. Introd. Louis Menand. New York: New York Rev. of Books, 2008. Print.

42. Publisher's imprint If a book was published by an imprint (a division) of a publishing company, give the name of the imprint, a hyphen, and the name of the publisher.

Mantel, Hilary. Bring Up the Bodies. New York: Macrae-Holt, 2012. Print.

43. Pamphlet, brochure, or newsletter Cite as you would a book.

The Legendary Sleepy Hollow Cemetery. Concord: Friends of Sleepy Hollow Cemetery, 2008. Print.

44. Dissertation

a. Published For dissertations that have been published in book form, italicize the title. After the title and before the book's publication information, give the abbreviation "Diss.," the name of

ree e mla (s ==> www.ebook777.com 56b MLA documentation style

630

the institution, and the year the dissertation was accepted. Add the medium of publication at the end.

Damberg, Cheryl L. Healthcare Reform: Distributional Consequences of an Employer Mandate for Workers in Small Firms. Diss. Rand Graduate School, 1995. Santa Monica: Rand, 1996. Print.

b. Unpublished Begin with the author's name, followed by the dissertation title in quotation marks; the abbreviation "Diss."; the name of the institution; the year the dissertation was accepted; and the medium of the dissertation.

Jackson, Shelley. "Writing Whiteness: Contemporary Southern Literature in Black and White." Diss. U of Maryland, 2000. Print.

45. Proceedings of a conference Cite as you would a book, adding the name, date, and location of the conference after the title.

Sowards, Stacey K., Kyle Alvarado, Diana Arrieta, and Jacob Barde, eds. Across Borders and Environments: Communication and Environmental Justice in International Contexts, Proc. of Eleventh Biennial Conf. on Communication and the Environment, 25-28 June 2011, U of Texas at El Paso. Cincinnati: Intl. Environmental Communication Assn., 2012. PDF file.

46. Manuscript Give the author, a title or a description of the manuscript, and the date of composition. Use the abbreviation "MS" for "manuscript" (handwritten) or "TS" for "typescript." Add the name and location of the institution housing the material. For a manuscript found on the Web, give the preceding information but omit "MS" or "TS." List the title of the Web site, the medium ("Web"), and your date of access.

Arendt, Hannah. Between Past and Future. N.d. 1st draft. Hannah Arendt Papers. MS Div., Lib. of Cong. Manuscript Division, Library of Congress. Web. 24 Aug. 2012.



www.eboo

MLA list of works cited

MLA 7.COF

Web sites and parts of Web sites

47. An entire Web site

a. Web site with author or editor

author or editor: title of last name first Web site sponsor

Railton, Stephen. Mark Twain in His Times. Stephen Railton and U of Virginia Lib.,

update date of date medium access 2012. Web. 27 Nov. 2012.

Halsall, Paul, ed. *Internet Modern History Sourcebook*. Fordham U, 4 Nov. 2011. Web. 19 Sept. 2012.

b. Web site with organization as author

government department Web site sponsor date United States. Dept. of Agriculture. USDA. US Dept. of Agriculture, 31 Oct. 2012. date of medium access Web. 30 Nov. 2012.

c. Web site with no author Begin with the title of the site. If the site has no title, begin with a label such as "Home page."

Jacob Leisler Papers Project. Dept. of History, New York U, n.d. Web. 24 Aug. 2012.

d. Web site with no title Use the label "Home page" or another appropriate description in place of a title.

Gray, Bethany. Home page. Iowa State U, 2012. Web. 22 Sept. 2012.

NOTE: If your instructor requires a URL for Web sources, include the URL, enclosed in angle brackets, at the end of the entry.

Railton, Stephen. Mark Twain in His Times. Stephen Railton and U of Virginia Lib., 2012. Web. 27 Nov. 2012. http://twain.lib.virginia.edu/>.

Citation at a glance

Short work from a Web site MLA

To cite a short work from a Web site in MLA style, include the following elements:

- 1 Author(s) of short work (if any)
- 2 Title and subtitle of short work
- **3** Title and subtitle of Web site
- 4 Sponsor of Web site ("N.p." if none)
- 5 Latest update date ("n.d." if none)
- 6 Medium
- 7 Date of access

INTERNAL PAGE OF WEB SITE

C1A-

Listing of Collections



The man who devoted 25 years of his life to gathering together all the pieces of this stunning record of a caluter in rectile — and to rescuring a from oblivito — is today regarded as something of a lifesing, a here, no schodary crites throughout Russia, Rathonett, says. The story of how this vast collection found the way to a small, there all so college in Western Massachusetts has much to do with that man and his vision — and something to suggest as well about the apped of the Fire College community.

Rabinowitz recalls a day in June, 1989, when he received an unexpected phone call from Thomas P. Whitney inviting him to lunch at his Washington,



FOOTER ON PAGE

4 Amherst College
Contact Amherst
Amherst MA 01002-5000
(413) 542-2000



WORKS CITED ENTRY FOR A SHORT WORK FROM A WEB SITE

2 3 4 5 "Losing a Country, Finding a Home." Amherst College. Amherst Coll., n.d. 6 7 Web. 12 Jan. 2013.

For more on citing sources from Web sites in MLA style, see items 48 and 49.

48. Short work from a Web site

Citation at a glance: Short work from a Web site, page 632

a. Short work with author

author: last name first	title of s	short work		title of Web site
Gallagher, Sean.	"The Last Nomads of	the Tibetan	Plateau."	Pulitzer Center on
	sponsor	update date	medium	date of access
Crisis Repo	rting. Pulitzer Center,	25 Oct. 201	12. Web. 30) Oct. 2012.

b. Short work with no author

title of article "Social and Historical Context: Vitality." Arapesh Grammar and Digital sponsor Language Archive Project. Inst. for Advanced Technology in the no date of date medium access

Humanities, n.d. Web. 30 Oct. 2012.

49. Long work from a Web site

author: last	title of	title of	
name first	long work	Web site	sponsor

Milton, John. Paradise Lost: Book I. Poetry Foundation. Poetry Foundation,

update			date	of
date	mediun	n	acce	SS
2012	. Web.	14	Dec.	2012.

633

ree e mla (s ==> www.ebook777.com

MLA documentation style

56b

634

50. Entire blog Cite a blog as you would an entire Web site (see item 47).

Kiuchi, Tatsuro. Tatsuro Kiuchi: News & Blog. N.p., 19 Oct. 2012. Web. 29 Oct. 2012.

51. Blog post or comment Cite a blog post or comment (a response to a post) as you would a short work from a Web site (see item 48). If the post or comment has no title, use the label "Blog post" or "Blog comment." Follow with the remaining information as for an entire blog (see item 50). (See item 11 for the use of screen names.)

author: last name first	title of	blog post	title of blog s	update sponsor date
Eakin, Emily.	<i>"Cloud Atlas</i> 's Th	eory of Everythin	g." NYR Blog. I	NYREV, 2 Nov. 2012.
Web. 3	date of access Dec. 2012.			
screen nam	e label		title of blog pos	t
mitchellfreed	man. Blog comn	nent. "Cloud Atla	s's Theory of	Everything," by
author blog p Emily E	ost blog	sponsor date NYREV, 3 Nov. 20	medium a	late of access ec. 2012.

52. Academic course or department home page Cite as a short work from a Web site (see item 48). For a course home page, begin with the name of the instructor and the title of the course or title of the page (use "Course home page" if there is no other title). For a department home page, begin with the name of the department and the label "Dept. home page."

Masiello, Regina. "355:101: Expository Writing." *Rutgers School of Arts and Sciences*. Writing Program, Rutgers U, 2012. Web. 19 Aug. 2012.



.COľ

635

міа 56Ь

Comparative Media Studies. Dept. home page. *Massachusetts Institute of Technology*. MIT, n.d. Web. 6 Oct. 2012.

Audio, visual, and multimedia sources

53. Podcast If you view or listen to a podcast on the Web, cite it as you would a short work from a Web site (see item 48). If you download the podcast and view or listen to it on a computer or portable player, give the file type (such as "MP3 file" or "MOV file") as the medium.

a. Web

author: Iast name first podcast title Web site title sponsor Tanner, Laura. "Virtual Reality in 9/11 Fiction." *Literature Lab.* Dept. of date of date medium access English, Brandeis U, n.d. Web. 30 Oct. 2012.

b. Downloaded

author: Iast name first podcast title Web site title sponsor Tanner, Laura. "Virtual Reality in 9/11 Fiction." Literature Lab. Dept. of English, odate medium Brandeis U, n.d. MP3 file.

54. Film (DVD, BD, or other format) Begin with the title, italicized. Then give the director ("Dir.") and the lead actors ("Perf.") or narrator ("Narr."); the distributor; the year of the film's release; and the medium. For the medium, use "Film" if you viewed the film in a theater or streamed it through a service such as Netflix; use "DVD" or "BD" if you viewed the film on a DVD or Blu-ray Disc; use "Web" if you viewed the film on a Web site on a computer. If you aren't sure of the medium, use "Film."



If your paper emphasizes a person or a category of people involved with the film, you may begin with those names and titles, as in the second example.

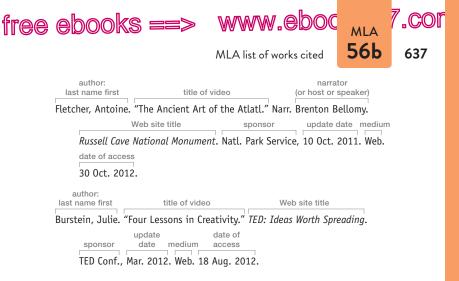
film title	director	major performers
Frozen River. D)ir. Courtney Hunt. Perf.	Melissa Leo, Charlie McDermott, and Misty
	release butor date medium Sony, 2008. Film.	
director: last name first	film title	major performers
Forster, Marc,	dir. Finding Neverland.	Perf. Johnny Depp, Kate Winslet,
Julie Ch	nristie, Radha Mitchell,	release distributor date and Dustin Hoffman. Miramax, 2004.
medium DVD.		

55. Supplementary material accompanying a film Begin with the title of the supplementary material, in quotation marks, and the names of any important contributors, as for a film. End with information about the film, as in item 54.

"Sweeney's London." Prod. Eric Young. Sweeney Todd: The Demon Barber of Fleet Street. Dir. Tim Burton. DreamWorks, 2007. DVD. Disc 2.

56. Video or audio from the Web Cite video or audio that you accessed on the Web as you would a short work from a Web site (see item 48), giving information about the author before other information about the video or audio.

author: Web site update last name first title of video title sponsor date medium Lewis, Paul. "Citizen Journalism." *YouTube*. YouTube, 14 May 2011. Web. date of access 24 Sept. 2012.



57. Video game List the developer or author of the game (if any); the title, italicized; the version ("Vers."), if there is one; the distributor and date of publication; and the platform or medium. If the game can be played on the Web, add information as for a work from a Web site (see item 48).

Firaxis Games. *Sid Meier's Civilization Revolution*. Take-Two Interactive, 2008. Xbox 360. *Edgeworld*. Atom Entertainment, 1 May 2012. Web. 15 June 2012.

58. Computer software or app Cite as a video game (see item 57), giving whatever information is available about the version, distributor, date, and platform.

Words with Friends. Vers. 5.84. Zynga, 2013. iOS 4.3.

59. Television or radio episode or program If you are citing an episode or a segment of a program, begin with the title of the episode or segment, in quotation marks. Then give the title of the program, italicized; relevant information about the program, such as the writer ("By"), director ("Dir."), performers ("Perf."), or narrator or host ("Narr."); the network; the local station and location (not necessary for cable networks, as in



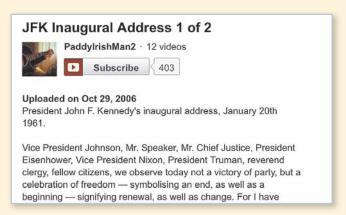
the second example on p. 639); the date of broadcast; and the medium ("Television," "Radio").

For a program you accessed on the Web, after the information about the program give the network, the original broadcast date, the title of the Web site, the medium ("Web"), and your date of access. If you are citing an entire program (not an episode or a segment), begin your entry with the title of the program, italicized.

How to cite a source reposted from another source

PROBLEM: Some sources that you find online, particularly on blogs or on video-sharing sites, did not originate with the person who uploaded or published the source online. In such a case, how do you give proper credit for the source?

EXAMPLE: Say you need to cite President John F. Kennedy's inaugural address. You have found a video on YouTube that provides footage of the address (see image). The video was uploaded by PaddylrishMan2 on October 29, 2006. But clearly, PaddylrishMan2 is not the author of the video or of the address.





The Daily Show with Jon Stewart. Comedy Central. 29 Nov. 2012. Television.

STRATEGY: Start with what you know. The source is a video that you viewed on the Web. For this particular video, John F. Kennedy is the speaker and the author of the inaugural address. PaddylrishMan2 is identified as the person who uploaded the source to YouTube.

CITATION: To cite the source, you can combine the basic MLA guidelines for a lecture or public address (see item 62) and for a video found on the Web (see item 56).

author/speaker: last name first Kennedy, John F.	title of address "JFK Inaugural Address: 1 of	Web site title sponsor f 2." YouTube. YouTube	update date 2, 29 Oct. 2006.
date medium acc Web. 24 Nov	ess		

Because Kennedy's inauguration is a well-known historical event, you can be fairly certain that this is not the only version of the inauguration video. It is a good idea, therefore, to include information about which version you viewed as supplementary information at the end of your citation.

author/speaker: last name first Kennedy, John F.	title of address "JFK Inaugural Address: 1 of 2.	Web site title "YouTube.	sponsor	pdate date ct. 2006.
medium ac	te of cess supplementary informa ov. 2012. Uploaded by PaddyIris			

NOTE: If your work calls for a primary source, you should try to find the original source of the video; a reference librarian can help.

www.ebook777.com

MLA documentation style

59. Television or radio episode or program (cont.)

b. Web

мlа **56b**

e

640

(S

title of episode program title or speaker) network "Back-to-School Cure." *Currently Concordia*. Narr. Melissa Mulligan. CJLO, date Web site date of posting title medium of access 22 Sept. 2012. *CJLO.com*. Web. 23 Sept. 2012.

c. Podcast

episode number narrator (or host Web site or sponsor) Utile "NIH Research Radio." Episode 0170. Narr. Joe Balintfy. *NIH Radio*. date sponsor of posting medium Natl. Inst. of Health, 19 Oct. 2012. MP3 file.

60. Transcript You might find a transcript related to an interview or a program on a radio or television Web site or in a transcript database, such as in the first example. Cite the source as you would an interview (see item 27) or a radio or television program (see item 59). Add the label "Transcript" at the end of the entry.

- Cullen, Heidi. "Weather Warnings for a 'Climate Changed Planet." Interview by Terry Gross. *Fresh Air*. Natl. Public Radio, 25 July 2011. *LexisNexis Library Express*. Web. 5 Apr. 2012. Transcript.
- "Missing Athletes Join a Long List of Olympic Defectors." Narr. Melissa Block. *All Things Considered*. Natl. Public Radio, 9 Aug. 2012. Web. 28 Aug. 2012. Transcript.

61. Performance For a live performance of a concert, a play, a ballet, or an opera, begin with the title of the work performed, italicized (unless it is named by form, number, and key). Then give the author or composer of the work ("By"); relevant information such as the director ("Dir."), the choreographer



.cor

мlа **56b**

("Chor."), the conductor ("Cond."), or the major performers ("Perf."); the theater, ballet, or opera company, if any; the theater and location; the date of the performance; and the label "Performance."

- Wetu in the City: An Urban Black Indian Tale. By Mwalim [Morgan James Peters]. Dir. Naheem Garcia. Hibernian Hall, Boston. 16 Nov. 2012. Performance.
- Symphony no. 4 in G. By Gustav Mahler. Cond. Mark Wigglesworth. Perf. Juliane Banse and Boston Symphony Orch. Symphony Hall, Boston. 17 Apr. 2009. Performance.

62. Lecture or public address Begin with the speaker's name, followed by the title of the lecture (if any), in quotation marks; the organization sponsoring the lecture; the location; the date; and a label such as "Lecture" or "Address." If you viewed the lecture on the Web, cite as you would a short work from a Web site (see item 48).

a. Live

Berry, Wendell E. "It All Turns on Affection." Natl. Endowment for the Humanities. John F. Kennedy Center for the Performing Arts, Washington. 23 Apr. 2012. Lecture.

b. Web

Clinton, Hillary Rodham. "Remarks on 'Creating an AIDS-Free Generation."" US Department of State: Diplomacy in Action. US Dept. of State, 8 Nov. 2011. Web. 29 Oct. 2012.

63. Musical score For both print and online versions, begin with the composer's name; the title of the work, italicized (unless it is named by form, number, and key); and the date of composition. For a print source, give the place of publication; the name



of the publisher and date of publication; and the medium. For an online source, give the title of the Web site; the publisher or sponsor of the site; the date of Web publication; the medium; and your date of access.

Beethoven, Ludwig van. Symphony no. 5 in C Minor, op. 67. 1807. Center for Computer Assisted Research in the Humanities. CCARH, Stanford U, 2000. Web. 23 Aug. 2012.

How to cite course materials

PROBLEM: Sometimes you will be assigned to work with materials that an instructor has uploaded to a course Web site or has handed out in class. Complete publication information may not always be

given for such sources. A PDF file or a hard-copy article, for instance, may have a title and an author's name but give no other information. Or a video may not include information about the creator or the date the video was created. When you write a paper using such sources, how should you cite them in your own work?

EXAMPLE: Perhaps your instructor has included a PDF file of an article in a collection of readings on the course Web site (see image at right). You are writing a paper in which you use a passage from the work.



measure of truth in this understanding of the railway motif. It does account for Levin's view of the railroad and it is also true that for him the railroad symbolizes forces harmful to the traditional style of life of



.COl

міа 56b

64. Sound recording Begin with the name of the person you want to emphasize: the composer, conductor ("Cond."), or performer ("Perf."). For a long work, give the title, italicized (unless it is named by form, number, and key); the names of pertinent artists (such as performers, readers, or musicians); and the orchestra and conductor, if relevant. End with the manufacturer, the date, and the medium ("CD," "Audiocassette"). For a song,

STRATEGY: Look through section 56b for a model that matches the type of source you're working with. Is it an article? A chapter from a book? A photograph? A video? The model or models you find will give you an idea of the information you need to gather about the source. The usual required information is (1) the author or creator, (2) the title, (3) the date the work was published or created, (4) the date you accessed the source (usually only for sources on the Web), and (5) the medium in which the source was presented (see p. 602).

CITATION: For your citation, you can give only as much of the required information as you can find in the source. In this example, you know the source is an article with an author and a title, and you accessed it as a PDF file. So you can combine items 13a (basic format for an article) and 71 (digital file) to create the works cited entry for the source. Since you can't tell when the article was published, you should use "N.d." for "No date." At the end of your citation, it is a good idea to include the description "Course materials" and supplementary information about the course (such as its title or number and the term).

author: last name first	article title	no date	medium
Jahn, Gary R.	"The Image of the Railroad in Anna Karenina	.″ N.d.	PDF file.
sup	oplementary information		
Course n	naterials FN101 Fall 2012		

NOTE: When in doubt about how much information to include or where to find it, consult your instructor.

ree e mla (s ==> www.ebook777.com

MLA documentation style

put the title in quotation marks. If you include the name of the album or CD, italicize it.

a. CD

644

56b

- Bizet, Georges. *Carmen*. Perf. Jennifer Larmore, Thomas Moser, Angela Gheorghiu, and Samuel Ramey. Bavarian State Orch. and Chorus. Cond. Giuseppe Sinopoli. Warner, 1996. CD.
- Blige, Mary J. "Don't Mind." Life II: The Journey Continues (Act 1). Geffen, 2011. CD.

b. Downloaded

Blige, Mary J. "Don't Mind." *Life II: The Journey Continues (Act 1)*. Geffen, 2011. MP3 file.

65. Work of art (a) For an original work of art, cite the artist's name; the title of the artwork, italicized; the date of composition; the medium of composition (for instance, "Oil on canvas," "Charcoal on paper"); and the institution and city in which the artwork is located. (b) For artworks found on the Web, omit the medium of composition and include the title of the Web site, the medium ("Web"), and your date of access. (c) If you downloaded a digital file from an archive or other online source, cite as in (a) but include the type of file as the medium ("JPEG file," "TIFF file"). (d) If you viewed the artwork as a reproduction in a print source, omit the medium of composition and add publication information about the print source, including the page number or figure number for the artwork; give the medium of reproduction at the end.

a. Original

Constable, John. *Dedham Vale*. 1802. Oil on canvas. Victoria and Albert Museum, London.



.COl

міа 56Ь

b. Web

Hessing, Valjean. Caddo Myth. 1976. Joslyn Art Museum, Omaha. Joslyn Art Museum. Web. 19 Apr. 2012.

c. Digital file

Diebenkorn, Richard. Ocean Park No. 38. 1971. Phillips Collection, Washington. JPEG file.

d. Reproduction (print)

O'Keeffe, Georgia. Black and Purple Petunias. 1925. Private collection. Two Lives: A Conversation in Paintings and Photographs. Ed. Alexandra Arrowsmith and Thomas West. New York: Harper, 1992. 67. Print.

66. Photograph (a) For an original photograph, cite the photographer's name; the title of the photograph, italicized; the date of composition; the medium ("Photograph"); and the institution and city in which the photograph is located. (b) For photographs found on the Web, omit the medium "Photograph" and include the title of the Web site, the medium "Web," and your date of access. (c) If you downloaded a digital file from an archive or other online source, cite as in (a) but include the type of file as the medium ("JPEG file," "TIFF file"). (d) If you viewed the photograph as a reproduction in a print source, omit the medium of composition and add publication information about the print source, including the page number or figure number for the artwork; give the medium of reproduction at the end.

a. Original

Feinstein, Harold. *Hangin' Out, Sharing a Public Bench, NYC.* 1948. Photograph. Panopticon Gallery, Boston.

ree e mla (s ==> www.ebook777.com

MLA documentation style

66. Photograph (cont.)

b. Web

646

56b

McCurry, Steve. A World of Prayer. Magnum Photos. Magnum Photos, 29 Oct. 2012. Web. 31 Oct. 2012.

c. Digital file

Lucy Branham in Occoquan Prison Dress. 1919. Lib. of Cong. JPEG file.

d. Reproduction (print)

Kertész, André. *Meudon*. 1928. *Street Photography: From Atget to Cartier-Bresson*. By Clive Scott. London: Tauris, 2011. 61. Print.

67. Cartoon Give the cartoonist's name; the title of the cartoon, if it has one, in quotation marks; the label "Cartoon" or "Comic strip"; publication information; and the medium. To cite an online cartoon, give the title of the Web site, the sponsor or publisher, the medium, and your date of access.

Zyglis, Adam. "Delta and Denial." Cartoon. *Buffalo News*. Buffalo News, 11 Jan. 2013. Web. 21 Jan. 2013.

68. Advertisement Name the product or company being advertised, followed by the word "Advertisement." Give publication information for the source in which the advertisement appears.

UnitedHealthcare. Advertisement. Smithsonian Dec. 2012: 27. Print.

Corolla. Advertisement. *Root*. Slate Group, 28 Nov. 2012. Web. 28 Nov. 2012.

69. Visual such as a table, a chart, or another graphic Cite a visual as you would a short work within a longer work. Use the



.cor

міа **56b**

label "Table," "Chart," or "Graphic" following the title. Add the medium and, for an online source, the sponsor or publisher and the date of access. If the visual has a number in the source, give that number immediately before the medium.


"Canada's Energy Flow 2007." Chart. *Economist*. Economist Newspaper, 26 Oct. 2012. Web. 30 Oct. 2012.

"CDC Climate Ready States and Cities Initiative." Graphic. *Centers for Disease Control and Prevention*. Centers for Disease Control and Prevention, 1 Oct. 2012. Web. 31 Oct. 2012.

70. Map Cite a map as you would a short work within a longer work. Or, if the map is published on its own, cite it as a book or another long work. Use the label "Map" following the title. Add the medium and, for an online source, the sponsor or publisher and the date of access.

"Population Origin Groups in Rural Texas." Map. *Perry-Castañeda Library Map Collection*. U of Texas at Austin, 1976. Web. 17 Mar. 2012.

71. Digital file A digital file is any document or image that exists in digital form, independent of a Web site. To cite a digital file, begin with information required for the source (such as a photograph, a report, a sound recording, or a radio program), following the guidelines throughout section 56b. Then for the medium, indicate the type of file: "JPEG file," "PDF file," "MP3 file," and so on.



"Back to School." *This American Life*. Narr. Ira Glass. Episode 474. Chicago Public Media, 14 Sept. 2012. MP3 file.



MLA documentation style

National Institute of Mental Health. *What Rescue Workers Can Do*. Washington: US Dept. of Health and Human Services, 2006. PDF file.

Government and legal documents

ree e _{mia} (s =

648

56b

72. Government document Treat the government agency as the author, giving the name of the government followed by the name of the department and the agency, if any. For print sources, add the medium at the end of the entry. For sources found on the Web, follow the model for an entire Web site (see item 47) or for short or long works from a Web site (see items 48 and 49).

gov	ernment	depar	tment	age	ency (or agen	cies)
Unite	ed States.	Dept. of A	Agriculture	. Food and	Nutrition S	Service. Child
				titl	e (long work)	
	Nutrition	Programs.	Eligibility	Manual fo	r School Me	als: Determining an
				Web site tit	е	sponsor
	Verifying	Eligibility.	National	School Lun	ch Program.	US Dept. of
		updat date		date of access		
	Agricultu	ire, Aug. 2	012. Web.	30 Oct. 20)12.	

Canada. Minister of Indian Affairs and Northern Dev. *Gathering Strength: Canada's Aboriginal Action Plan.* Ottawa: Minister of Public Works and Govt. Services Can., 2000. Print.

73. Testimony before a legislative body

Carson, Johnnie. "Assessing US Policy on Peacekeeping Operations in Africa." Testimony before the US House Foreign Affairs Committee, Subcommittee on Africa, Global Health, and Human Rights. US Department of State: Diplomacy in Action. US Dept. of State, 13 Sept. 2012. Web. 29 Sept. 2012.



.COľ

мlа **56b**

74. Historical document To cite a historical document, such as the US Constitution or the Canadian Charter of Rights and Freedoms, begin with the document author, if it has one, and then give the document title, neither italicized nor in quotation marks, and the document date. For a print version, continue as for a selection in an anthology (see item 35) or for a book (with the title not italicized). For an online version, cite as a short work from a Web site (see item 48).

Jefferson, Thomas. First Inaugural Address. 1801. *The American Reader*. Ed. Diane Ravitch. New York: Harper, 1990. 42-44. Print.

Constitution of the United States. 1787. *The Charters of Freedom*. US Natl. Archives and Records Administration, n.d. Web. 19 Jan. 2013.

75. Legislative act (law) Begin with the name of the act, neither italicized nor in quotation marks. Then provide the act's Public Law number; its Statutes at Large volume and page numbers; its date of enactment; and the medium of publication.

```
Electronic Freedom of Information Act Amendments of 1996. Pub. L. 104-231. 110 Stat. 3048. 2 Oct. 1996. Print.
```

76. Court case Name the first plaintiff and the first defendant. Then give the volume, name, and page number of the law report; the court name; the year of the decision; and publication information. Do not italicize the name of the case. (In the text of the paper, the name of the case is italicized; see item 19 on p. 592.)

Utah v. Evans. 536 US 452. Supreme Court of the US. 2002. *Supreme Court Collection*. Legal Information Inst., Cornell U Law School, n.d. Web. 30 Apr. 2012.



56b MLA documentation style

650

Personal communication and social media

77. E-mail message Begin with the writer's name and the subject line. Then write "Message to" followed by the name of the recipient. End with the date of the message and the medium ("E-mail").

Lowe, Walter. "Review Questions." Message to the author. 15 Mar. 2013. E-mail.

78. Text message Cite like an e-mail message, giving the medium as "Text message."

Wiley, Joanna. Message to the author. 29 Nov. 2012. Text message.

79. Posting to an online discussion list When possible, cite archived versions of postings. If you cannot locate an archived version, keep a copy of the posting for your records. Begin with the author's name, followed by the title or subject line, in quotation marks (use the label "Online posting" if the posting has no title). Then proceed as for a short work from a Web site (see item 48).

Baker, Frank. "A New Twist on a Classic." *Developing Digital Literacies*. NCTE, 30 Nov. 2012. Web. 10 Jan. 2013.

80. Facebook post or comment Cite as a short work from a Web site (see item 48), beginning with the writer's real name followed by the screen name in parentheses, if both are given. Otherwise use whatever name is given in the source. Follow with the title of the post, if any, in quotation marks. If there is no title, use the label "Post."

Bedford/St. Martin's. "Liz Losh Discusses Teaching about Interactive Media with Comics: http://ow.ly/imucP." Facebook. Facebook, 5 Mar. 2013. Web. 26 Mar. 2013.

Erin Houlihan. Post. Facebook. Facebook, 23 Nov. 2012. Web. 26 Nov. 2012.



MLA information notes

.COI

651

MLA 56c

81. Twitter post (tweet) Begin with the writer's real name followed by the screen name in parentheses, if both are given. Otherwise use whatever name is given in the source. Give the text of the entire tweet in quotation marks, using the writer's capitalization and punctuation. Follow the text with the date and time noted on the tweet. Use "Tweet" as the medium.

Curiosity Rover. "The journey of 352,000,000 miles begins with a single launch. One year ago today, I left Earth for Mars http://twitpic.com /bgq1vn." 26 Nov. 2012, 10:10 a.m. Tweet.

56c MLA information notes (optional)

Researchers who use the MLA system of parenthetical documentation may also use information notes for one of two purposes:

- 1. to provide additional material that is important but might interrupt the flow of the paper
- 2. to refer to several sources that support a single point or to provide comments on sources

Information notes may be either footnotes or endnotes. Footnotes appear at the foot of the page; endnotes appear on a separate page at the end of the paper, just before the list of works cited. For either style, the notes are numbered consecutively throughout the paper. The text of the paper contains a raised arabic numeral that corresponds to the number of the note.

TEXT

In the past several years, employees have filed a number of lawsuits against employers because of online monitoring practices.¹

NOTE

1. For a discussion of federal law applicable to electronic surveillance in the workplace, see Kesan 293.



MLA manuscript format; sample research paper

57 MLA manuscript format; sample research paper

The following guidelines are consistent with advice given in the *MLA Handbook forWriters of Research Papers*, 7th ed. (NewYork: MLA, 2009), and with typical requirements for student papers. For a sample MLA research paper, see pages 656–61.

57a MLA manuscript format

Formatting the paper

free e mla

652

57

Papers written in MLA style should be formatted as follows.

Font If your instructor does not require a specific font, choose one that is standard and easy to read (such as Times New Roman).

Title and identification MLA does not require a title page. On the first page of your paper, place your name, your instructor's name, the course title, and the date on separate lines against the left margin. Then center your title. (See p. 656 for a sample first page.)

If your instructor requires a title page, ask for formatting guidelines. A format similar to the one on page 729 may be acceptable.

Page numbers (running head) Put the page number preceded by your last name in the upper right corner of each page, one-half inch below the top edge. Use arabic numerals (1, 2, 3, and so on).

Margins, line spacing, and paragraph indents Leave margins of one inch on all sides of the page. Left-align the text.



MLA manuscript format

.com

653

MLA 57a

Double-space throughout the paper. Do not add extra space above or below the title of the paper or between paragraphs.

Indent the first line of each paragraph one-half inch from the left margin.

Capitalization, italics, and quotation marks In titles of works, capitalize all words except articles (*a*, *an*, *the*), prepositions (*to*, *from, between*, and so on), coordinating conjunctions (*and, but, or, nor, for, so, yet*), and the *to* in infinitives—unless the word is first or last in the title or subtitle. Follow these guidelines in your paper even if the title appears in all capital or all lowercase letters in the source.

In the text of an MLA paper, when a complete sentence follows a colon, lowercase the first word following the colon unless the sentence is a quotation or a well-known expression or principle.

Italicize the titles of books, journals, magazines, and other long works, such as Web sites. Use quotation marks around the titles of articles, short stories, poems, and other short works.

Long quotations When a quotation is longer than four typed lines of prose or three lines of poetry, set it off from the text by indenting the entire quotation one inch from the left margin. Double-space the indented quotation and do not add extra space above or below it.

Do not use quotation marks when a quotation has been set off from the text by indenting. See page 656 for an example.

URLs When you need to break a URL at the end of a line in the text of your paper, break it only after a slash or a double slash and do not insert a hyphen. For MLA rules on dividing URLs in your list of works cited, see page 655.

Headings MLA neither encourages nor discourages the use of headings and provides no guidelines for their use. If you would



like to insert headings in a long essay or research paper, check first with your instructor.

Visuals MLA classifies visuals as tables and figures (figures include graphs, charts, maps, photographs, and drawings). Label each table with an arabic numeral ("Table 1," "Table 2," and so on) and provide a clear caption that identifies the subject. Capitalize the caption as you would a title (see 45c); do not italicize the label and caption or place them in quotation marks. Place the label and caption on separate lines above the table, flush with the left margin.

For a table that you have borrowed or adapted, give the source below the table in a note like the following:

Source: Boris Groysberg and Michael Slind; "Leadership Is a Conversation"; *Harvard Business Review* June 2012: 83; print.

For each figure, place the figure number (using the abbreviation "Fig.") and a caption below the figure, flush left. Capitalize the caption as you would a sentence; include source information following the caption. (When referring to the figure in your paper, use the abbreviation "fig." in parenthetical citations; otherwise spell out the word.) See page 659 for an example of a figure in a paper.

Place visuals in the text, as close as possible to the sentences that relate to them, unless your instructor prefers that visuals appear in an appendix.

Preparing the list of works cited

Begin the list of works cited on a new page at the end of the paper. Center the title "Works Cited" about one inch from the top of the page. Double-space throughout. See pages 198 and 661 for sample lists of works cited.



Alphabetizing the list Alphabetize the list by the last names of the authors (or editors); if a work has no author or editor, alphabetize by the first word of the title other than *A*, *An*, or *The*.

If your list includes two or more works by the same author, use the author's name for the first entry only. For subsequent entries, use three hyphens followed by a period. List the titles in alphabetical order. (See items 6 and 7 on pp. 605–06.)

Indenting Do not indent the first line of each works cited entry, but indent any additional lines one-half inch. This technique highlights the names of the authors, making it easy for readers to scan the alphabetized list. See page 661.

URLs (Web addresses) If you need to include a URL in a works cited entry and it must be divided across lines, break the URL only after a slash or a double slash. Do not insert a hyphen at the end of the line. Insert angle brackets around the URL. (See the note following item 47 on p. 631.) If your word processing program automatically turns URLs into links (by underlining them and changing the color), turn off this feature.

57b Sample MLA research paper

On the following pages is a research paper on the topic of electronic surveillance in the workplace, written by Anna Orlov, a student in a composition class. Orlov's paper is documented with in-text citations and a list of works cited in MLA style. Annotations in the margins of the paper draw your attention to Orlov's use of MLA style and her effective writing.

hackerhandbooks.com/bedhandbook

C Researched writing > Sample student writing

> Orlov, "Online Monitoring: A Threat to Employee Privacy in the Wired Workplace" (research)

free e MLA (S ==> www.ebook777.com

MLA manuscript format; sample research paper

Orlov 1

Anna Orlov Professor Willis English 101 7 December 2009

57b

Title is centered.

656

Online Monitoring:

policies on Internet usage have become as common as policies regarding

As the Internet has become an integral tool of businesses, company

A Threat to Employee Privacy in the Wired Workplace

vacation days or sexual harassment. A 2005 study by the American Management Association and ePolicy Institute found that 76% of

Opening sentences provide background for thesis.

Companies monitor employees' use of the Web, and the number of companies that block employees' access to certain Web sites has increased 27% since 2001 (1). Unlike other company rules, however, Internet usage policies often include language authorizing companies to secretly monitor their employees, a practice that raises questions about rights in the Orlov's main point. Orlov's main point.

Summary and ur long quotation are introduced with a signal phrase to naming the author.

Long quotation is set off from the text; quotation marks are omitted.

electronic surveillance allows employers to monitor workers with unprecedented efficiency. In his book *The Naked Employee*, Frederick Lane describes offline ways in which employers have been permitted to intrude on employees' privacy for decades, such as drug testing, background checks, psychological exams, lie detector tests, and in-store video surveillance. The difference, Lane argues, between these old methods of data gathering and electronic surveillance involves quantity:

are outweighed by its costs to employees' privacy and autonomy. While surveillance of employees is not a new phenomenon,

> Technology makes it possible for employers to gather enormous amounts of data about employees, often far beyond what is necessary to





Sample MLA research paper

Orlov 2

ΜΙΔ 57h

satisfy safety or productivity concerns. And the trends that drive technology—faster, smaller, cheaper-make it possible for larger and larger numbers of employers to gather ever-greater amounts of personal data. (3-4)

In an age when employers can collect data whenever employees use their computers-when they send e-mail, surf the Web, or even arrive at or depart from their workstations-the challenge for both employers and employees is to determine how much is too much.

Another key difference between traditional surveillance and electronic surveillance is that employers can monitor workers' computer use secretly. One popular monitoring method is keystroke logging, which is done by means of an undetectable program on employees' computers. The Web site of a vendor for Spector Pro, a popular keystroke logging program, explains that the software can be installed to operate in "Stealth" mode so that it "does not show up as an icon, does not appear in the Windows system tray, ... [and] cannot be uninstalled without the Spector Pro password which YOU specify" ("Automatically"). As Lane explains, these programs record every key entered into the computer in hidden directories that can later be accessed or uploaded by supervisors; the programs can even scan for keywords tailored to individual companies (128-29).

Some experts have argued that a range of legitimate concerns justifies employer monitoring of employee Internet usage. As PC World columnist Daniel Tynan points out, companies that don't monitor network traffic can be penalized for their ignorance: "Employees could accidentally (or deliberately) spill confidential information . . . or allow worms to spread throughout a corporate network." The ePolicy Institute, an organization that advises companies about reducing risks from technology, reported that breaches in computer security cost institutions \$100 million in 1999 alone (Flynn). Companies also are

Page number is aiven in parentheses after the final period.

"COM

657

Clear topic sentences, like this one, are used throughout the paper.

Source with an unknown author is cited by a shortened title.

Orlov anticipates objections and provides sources for opposing views.

www.ebook777.com

MLA manuscript format; sample research paper

(S ==>

Orlov 3

held legally accountable for many of the transactions conducted on their networks and with their technology. Legal scholar Jay Kesan points out that the law holds employers liable for employees' actions such as violations of copyright laws, the distribution of offensive or graphic sexual material, and illegal disclosure of confidential information (312).

Transition helps readers move from one paragraph to the next.

These kinds of concerns should give employers, in certain instances, the right to monitor employee behavior. But employers rushing to adopt surveillance programs might not be adequately weighing the effect such programs can have on employee morale. Employers must consider the possibility that employees will perceive surveillance as a breach of trust that can make them feel like disobedient children, not responsible adults who wish to perform their jobs professionally and autonomously.

Orlov treats both sides fairly; she provides a transition to her own argument.

No page number

Web source.

is available for this

Yet determining how much autonomy workers should be given is complicated by the ambiguous nature of productivity in the wired workplace. On the one hand, computers and Internet access give employees powerful tools to carry out their jobs; on the other hand, the same technology offers constant temptations to avoid work. As a 2005 study by Salary.com and America Online indicates, the Internet ranked as the top choice among employees for ways of wasting time on the job; it beat talking with co-workers-the second most popular method—by a margin of nearly two to one (Frauenheim). Chris Gonsalves, an editor for eWeek.com, argues that the technology has changed the terms between employers and employees: "While bosses can easily detect and interrupt water-cooler chatter," he writes, "the employee who is shopping at Lands' End or IMing with fellow fantasy baseball managers may actually appear to be working." The gap between behaviors that are observable to managers and the employee's actual activities when sitting behind a computer has

658

ree e mla

57b



Sample MLA research paper




Fig. 1. This "Dilbert" comic strip suggests that personal Internet usage is widespread in the workplace (Adams 106).

created additional motivations for employers to invest in surveillance programs. "Dilbert," a popular cartoon that spoofs office culture, aptly captures how rampant recreational Internet use has become in the workplace (see fig. 1).

But monitoring online activities can have the unintended effect of making employees resentful. As many workers would be quick to point out. Web surfing and other personal uses of the Internet can provide needed outlets in the stressful work environment; many scholars have argued that limiting and policing these outlets can exacerbate tensions between employees and managers. Kesan warns that "prohibiting personal use can seem extremely arbitrary and can seriously harm morale. . . . Imagine a concerned parent who is prohibited from checking on a sick child by a draconian company policy" (315-16). As this analysis indicates, employees can become disgruntled when Internet usage policies are enforced to their full extent.

Additionally, many experts disagree with employers' assumption that online monitoring can increase productivity. Employment law attorney Joseph Schmitt argues that, particularly for employees who are paid a salary rather than an hourly wage, "a company shouldn't care whether employees spend one or 10 hours on the Internet

Illustration has figure number. caption. and source information.

, COM

659

MIA 57h

> Orlov counters opposing views and provides support for her argument.

Orlov uses a brief signal phrase to move from her argument to the words of a source

www.ebook777.com

MLA manuscript format; sample research paper

Orlov 5

Orlov cites an indirect source: words quoted in another source.

free e ma

660

57b

(s ==:

as long as they are getting their jobs done—and provided that they are not accessing inappropriate sites" (qtd. in Verespej). Other experts even argue that time spent on Internet browsing can actually be productive for companies. As a CBS News video reports, some companies have started using the growing popularity of social media to their advantage. Comcast, for example, has hired a small group of employees to "answer customer complaints" via Twitter. Some companies recognize that "socializing online doesn't have to mean a drain on productivity," that it can become a "new way of doing business" (Sieberg). Employers, in other words, may benefit from showing more faith in their employees' ability to exercise their autonomy.

Employees' right to privacy and autonomy in the workplace, however, remains a murky area of the law. Although evaluating where to draw the line between employee rights and employer powers is often a duty that falls to the judicial system, the courts have shown little willingness to intrude on employers' exercise of control over their computer networks. Federal law provides few guidelines related to online monitoring of employees, and only Connecticut and Delaware require companies to disclose this type of surveillance to employees (Tam et al.). "It is unlikely that we will see a legally guaranteed zone of privacy in the American workplace," predicts Kesan (293). This reality leaves employees and employers to sort the potential risks and benefits of technology in contract agreements and terms of employment. With continuing advances in technology, protecting both employers and employees will require greater awareness of these programs, better disclosure to employees, and a more public discussion about what types of protections are necessary to guard individual freedoms in the wired workplace.

Orlov sums up her argument and suggests a course of action.





.com

661

57b

Sample MLA research paper

Orlc	ov 6
Works Cited	Heading is centere
Adams, Scott. Dilbert and the Way of the Weasel. New York: Harper,	
2002. Print.	
American Management Association and ePolicy Institute. "2005	
Electronic Monitoring and Surveillance Survey." American	by authors' last names (or by title
Management Association. Amer. Management Assn., 2005. Wel 25 Nov. 2009.	b. when a work has no author).
"Automatically Record Everything They Do Online! Spector Pro 5.0	
FAQ's." Netbus.org. Netbus.Org, n.d. Web. 27 Nov. 2009.	
Flynn, Nancy. "Internet Policies." ePolicy Institute. ePolicy Inst., n.c	
Web. 26 Nov. 2009.	indicates that the online source has
Frauenheim, Ed. "Stop Reading This Headline and Get Back to Work.	" no update date.
CNET News.com. CNET Networks, 11 July 2005. Web. 25 Nov.	
2009.	
Gonsalves, Chris. "Wasting Away on the Web." eWeek.com. Ziff Davis	First line of each entry is at the left
Enterprise Holdings, 8 Aug. 2005. Web. 27 Nov. 2009.	margin; extra line
Kesan, Jay P. "Cyber-Working or Cyber-Shirking? A First Principles	are indented 1/2".
Examination of Electronic Privacy in the Workplace." Florida L	aw
<i>Review</i> 54.2 (2002): 289-332. Print.	
Lane, Frederick S., III. The Naked Employee: How Technology Is	Double-spacing is used throughout.
Compromising Workplace Privacy. New York: Amer. Managemen	t
Assn., 2003. Print.	
Sieberg, Daniel. "Surfing the Web on the Job." YouTube. YouTube, 12	2
Nov. 2009. Web. 26 Nov. 2009.	
Tam, Pui-Wing, et al. "Snooping E-mail by Software Is Now a Workpl	ace A work with four authors is
Norm." Wall Street Journal 9 Mar. 2005: B1+. Print.	listed by the firs
Tynan, Daniel. "Your Boss Is Watching." <i>PC World</i> . PC World	author's name a the abbreviation
Communications, 6 Oct. 2004. Web. 27 Nov. 2009.	"et al." (for "and
Verespej, Michael A. "Inappropriate Internet Surfing." Industry Week	k. others").

(S ==>



662

free e

APA

Writing APA papers

Writing APA papers

BRIEF DIRECTORY

- 58 Supporting a thesis, 663
- 59 Citing sources; avoiding plagiarism, 666
- 60 Integrating sources, 671
- 61 APA documentation style, 680 Directory to APA in-text citation models, 681 Directory to APA reference list models, 688
- 62 APA manuscript format; sample research paper, 723

Most instructors in the social sciences and some instructors in other disciplines will ask you to document your sources with the American Psychological Association (APA) system of in-text citations and references described in section 61. You face three main challenges when writing an APA-style paper that draws on sources: (1) supporting a thesis, (2) citing your sources and avoiding plagiarism, and (3) integrating quotations and other source material.

Examples in this section are drawn from one student's research for a review of the literature on treatments for childhood obesity. Luisa Mirano's paper appears on pages 729–38.

NOTE: For advice on finding and evaluating sources and on managing information in all your college courses, see sections 50–52.





.COM

663

ΔΡΔ 58a

Forming a working thesis

58 Supporting a thesis

Most research assignments ask you to form a thesis, or main idea, and to support that thesis with well-organized evidence. (See also 1c.) In a paper reviewing the literature on a topic, the thesis analyzes the often competing conclusions drawn by a variety of researchers.

58a Form a working thesis.

Once you have read a range of sources, considered your issue from different perspectives, and chosen an entry point in the research conversation (see 50b), you are ready to form a working thesis: a one-sentence (or occasionally a two-sentence) statement of your central idea. (See also 1c.) Because it is a working, or tentative, thesis, you can remain flexible and revise it as your ideas develop. Ultimately, your thesis will express not just your opinion but your informed, reasoned answer to your research question (see 50b). Here, for example, is a research question posed by Luisa Mirano, a student in a psychology class, followed by her thesis in answer to that question.

RESEARCH OUESTION

Is medication the right treatment for the escalating problem of childhood obesity?

WORKING THESIS

Treating cases of childhood obesity with medication alone is too narrow an approach for this growing problem.

hackerhandbooks.com/bedhandbook

Researched writing > Exercises: APA papers: 58–1 and 58–2

www.ebook777.com

Supporting a thesis

The thesis usually appears at the end of the introductory paragraph. To read Luisa Mirano's thesis in the context of her introduction, see page 731.

58b Organize your ideas.

free e _{apa} (s :

664

58b

The American Psychological Association (APA) encourages the use of headings to help readers follow the organization of a paper. For an original research report, the major headings often follow a standard model: Method, Results, Discussion. The introduction

does not have a heading; it consists of the material between the title of the paper and the first heading.

For a literature review, headings will vary. The student who wrote about treatments for childhood obesity used four questions to focus her research; the questions then became headings in her paper (see 62b).

MAKING THE MOST OF YOUR HANDBOOK

It's helpful to start off with a working thesis and a rough outline — especially when writing from sources.

- Draft a working thesis: 1c
- Sketch a plan: 1d

58c Use sources to inform and support your argument.

Used thoughtfully, your source materials will make your argument more complex and convincing for readers. Sources can play several different roles as you develop your points.

Providing background information or context

You can use facts and statistics to support generalizations or to establish the importance of your topic, as student writer Luisa Mirano does in her introduction.

In March 2004, U.S. Surgeon General Richard Carmona called attention to a health problem in the United States that, until recently, has been overlooked: childhood obesity. Carmona said that the "astounding"



Using sources

.com

665

ара **58с**

15% child obesity rate constitutes an "epidemic." Since the early 1980s, that rate has "doubled in children and tripled in adolescents." Now more than nine million children are classified as obese.

Explaining terms or concepts

If readers are unlikely to be familiar with a word, a phrase, or an idea important to your topic, you must explain it for them. Quoting or paraphrasing a source can help you define terms and concepts in accessible language. Luisa Mirano uses a scholarly source to explain how one of the major obesity drugs functions.

Sibutramine suppresses appetite by blocking the reuptake of the neurotransmitters serotonin and norepinephrine in the brain (Yanovski & Yanovski, 2002, p. 594).

Supporting your claims

As you draft, make sure to back up your assertions with facts, examples, and other evidence from your research (see also 6h). Student writer Luisa Mirano, for example, uses one source's findings to support her central idea that the medical treatment of childhood obesity has limitations.

As journalist Greg Critser (2003) noted in his book *Fat Land*, use of weight-loss drugs is unlikely to have an effect without the proper "support system" — one that includes doctors, facilities, time, and money (p. 3).

Lending authority to your argument

Expert opinion can add credibility to your argument (see also 6h). But don't rely on experts to make your argument for you. Construct your argument in your own words and, when appropriate, cite the judgment of an authority in the field for support.

Both medical experts and policymakers recognize that solutions might come not only from a laboratory but also from policy, education, and advocacy. A handbook designed to educate doctors on obesity called



Citing sources; avoiding plagiarism

for "major changes in some aspects of western culture" (Hoppin & Taveras, 2004, Conclusion section, para. 1).

Anticipating and countering alternative interpretations

Do not ignore sources that seem contrary to your position or that offer interpretations different from your own. Instead, use them to give voice to opposing points of view and alternative interpretations before you counter them (see 6i). Readers often have objections in mind already, whether or not they agree with you. Mirano uses a source to acknowledge value in her opponents' position that medication alone can successfully treat childhood obesity.

As researchers Yanovski and Yanovski (2002) have explained, obesity was once considered "either a moral failing or evidence of underlying psychopathology" (p. 592). But this view has shifted: Many medical professionals now consider obesity a biomedical rather than a moral condition, influenced by both genetic and environmental factors. Yanovski and Yanovski have further noted that the development of weight-loss medications in the early 1990s showed that "obesity should be treated in the same manner as any other chronic disease ... through the long-term use of medication" (p. 592).

Citing sources; avoiding plagiarism

In a research paper, you will draw on the work of other researchers and writers, and you must document their contributions by citing your sources. Sources are cited for two reasons:

1. to tell readers where your information comes from—so that they can assess its reliability and, if interested, find and read the original source



2. to give credit to the writers from whom you have borrowed words and ideas

You must cite anything you borrow from a source, including direct quotations; statistics and other specific facts; visuals such as tables, graphs, and diagrams; and any ideas you present in a summary or paraphrase. Borrowing without proper acknowl-edgment is a form of dishonesty known as *plagiarism*.

The only exception is common knowledge—information that your readers may know or could easily locate in any number of reference sources.

59a Use the APA system for citing sources.

The American Psychological Association recommends an author-date system of citations. The following is a brief description of how the author-date system usually works.

- 1. The source is introduced by a signal phrase that includes the last name of the author followed by the date of publication in parentheses.
- 2. The material being cited is followed by a page number in parentheses.
- 3. At the end of the paper, an alphabetized list of references gives complete publication information for the source.

IN-TEXT CITATION

As researchers Yanovski and Yanovski (2002) have explained, obesity was once considered "either a moral failing or evidence of underlying psychopathology" (p. 592).

ENTRY IN THE LIST OF REFERENCES

Yanovski, S. Z., & Yanovski, J. A. (2002). Drug therapy: Obesity. The New England Journal of Medicine, 346, 591-602.



This basic APA format varies for different types of sources. For a detailed discussion and other models, see 61.

59b Avoid plagiarism when quoting, summarizing, and paraphrasing sources.

Your research paper represents your ideas in conversation with the ideas in your sources. To be fair and responsible, you must acknowledge your debt to the writers of those sources. When you acknowledge your sources, you avoid plagiarism, a form of academic dishonesty.

Three different acts are considered plagiarism: (1) failing to cite quotations and borrowed ideas, (2) failing to enclose borrowed language in quotation marks, and (3) failing to put summaries and paraphrases in your own words. Definitions of plagiarism may vary; it's a good idea to find out how your school defines and addresses academic dishonesty.

Citing quotations and borrowed ideas

To indicate that you are using a source's exact phrases or sentences, you must enclose them in quotation marks unless they have been set off from the text by indenting (see 60a). To omit the quotation marks is to claim—falsely—that the language is your own. Such an omission is plagiarism even if you have cited the source.

MAKING THE MOST OF YOUR HANDBOOK

When you use exact language from a source, you need to show that it is a quotation.

- Quotation marks for direct quotations: 37a
- Setting off long quotations: page 673

ORIGINAL SOURCE

In an effort to seek the causes of this disturbing trend, experts have pointed to a range of important potential contributors

C Researched writing > Exercises: APA papers: 59–1 to 59–5



Avoiding plagiarism

.com

ара **59**Ь

to the rise in childhood obesity that are unrelated to media: a reduction in physical education classes and after-school athletic programs, an increase in the availability of sodas and snacks in public schools, the growth in the number of fast-food outlets across the country, the trend toward "super-sizing" food portions in restaurants, and the increasing number of highly processed high-calorie and high-fat grocery products.

— Henry J. Kaiser Family Foundation, "The Role of Media in Childhood Obesity" (2004), p. 1

PLAGIARISM

According to the Henry J. Kaiser Family Foundation (2004), experts have pointed to a range of important potential contributors to the rise in childhood obesity that are unrelated to media (p. 1).

BORROWED LANGUAGE IN QUOTATION MARKS

According to the Henry J. Kaiser Family Foundation (2004), "experts have pointed to a range of important potential contributors to the rise in childhood obesity that are unrelated to media" (p. 1).

NOTE: Quotation marks are not used when quoted sentences are set off from the text by indenting (see 60a).

Putting summaries and paraphrases in your own words

Summaries and paraphrases are written in your own words. A summary condenses information; a paraphrase conveys the information using roughly the same number of words as in the original source. When you summarize or paraphrase, it is not enough to name the source; you must restate the source's meaning using your own language. (See also 51c.) You commit plagiarism if you patchwrite—half-copy the author's sentences, either by mixing the author's phrases with your own without using quotation marks or by plugging your own synonyms into the author's sentence structure. The following paraphrases are



plagiarized—even though the source is cited—because their language and sentence structure are too close to those of the source.

ORIGINAL SOURCE

In an effort to seek the causes of this disturbing trend, experts have pointed to a range of important potential contributors to the rise in childhood obesity that are unrelated to media.

> Henry J. Kaiser Family Foundation, "The Role of Media in Childhood Obesity" (2004), p. 1

UNACCEPTABLE BORROWING OF PHRASES

According to the Henry J. Kaiser Family Foundation (2004), experts have indicated a range of significant potential contributors to the rise in childhood obesity that are not linked to media (p. 1).

UNACCEPTABLE BORROWING OF STRUCTURE

According to the Henry J. Kaiser Family Foundation (2004), experts have identified a variety of key factors causing a rise in childhood obesity, factors that are not tied to media (p. 1).

To avoid plagiarizing an author's language, resist the temptation to look at the source while you are summarizing or paraphrasing. After you have read the passage you want to paraphrase, set the source aside. Ask yourself, "What is the author's meaning?" In your own words, state your understanding of the author's basic point. Return to the source and check that you haven't used the author's language or sentence structure or misrepresented the author's ideas. When you fully understand another writer's meaning, you can more easily and accurately present those ideas in your own words.

ACCEPTABLE PARAPHRASE

A report by the Henry J. Kaiser Family Foundation (2004) described causes other than media for the childhood obesity crisis.



50 Integrating sources

Quotations, summaries, paraphrases, and facts will help you develop your argument, but they cannot speak for you. You can use several strategies to integrate information from sources into your paper while maintaining your own voice.

60a Use quotations appropriately.

In your academic writing, keep the emphasis on your ideas; use your own words to summarize and to paraphrase your sources and to explain your points. Sometimes, however, quotations can be the most effective way to integrate a source.

Limiting your use of quotations

Although it is tempting to insert many quotations in your paper and to use your own words only for connecting passages, do not quote excessively. It is almost impossible to integrate numerous long quotations smoothly into your own text.

WHEN TO USE QUOTATIONS

- When language is especially vivid or expressive
- When exact wording is needed for technical accuracy
- When it is important to let the debaters of an issue explain their positions in their own words
- When the words of an authority lend weight to an argument
- When the language of a source is the topic of your discussion

hackerhandbooks.com/bedhandbook

C Researched writing > Exercises: APA papers: 60-1 to 60-4



It is not always necessary to quote full sentences from a source. To reduce your reliance on the words of others, you can often integrate language from a source into your own sentence structure.

Carmona (2004) advised the subcommittee that the situation constitutes an "epidemic" and that the skyrocketing statistics are "astounding."

As researchers continue to face a number of unknowns about obesity, it may be helpful to envision treating the disorder, as Yanovski and Yanovski (2002) suggested, "in the same manner as any other chronic disease" (p. 592).

Using the ellipsis mark

To condense a quoted passage, you can use the ellipsis mark (three periods, with spaces between) to indicate that you have omitted words. What remains must be grammatically complete.

Roman (2003) reported that "social factors are nearly as significant as individual metabolism in the formation of . . . dietary habits of adolescents" (p. 345).

The writer has omitted the words *both healthy and unhealthy* from the source.

When you want to leave out one or more full sentences, use a period before the three ellipsis dots.

According to Sothern and Gordon (2003), "Environmental factors may contribute as much as 80% to the causes of childhood obesity. . . . Research suggests that obese children demonstrate decreased levels of physical activity and increased psychosocial problems" (p. 104).

Ordinarily, do not use an ellipsis mark at the beginning or at the end of a quotation. Readers will understand that you have taken the quoted material from a longer passage. The only exception



occurs when you feel it is necessary, for clarity, to indicate that your quotation begins or ends in the middle of a sentence.

USING SOURCES RESPONSIBLY: Make sure that omissions and ellipsis marks do not distort the meaning of your source.

Using brackets

Brackets allow you to insert your own words into quoted material. You can insert words in brackets to clarify a confusing reference or to keep a sentence grammatical in the context of your own writing.

The cost of treating obesity currently totals \$117 billion per year—a price, according to the surgeon general, "second only to the cost of [treating] tobacco use" (Carmona, 2004).

To indicate an error such as a misspelling in a quotation, insert [sic], italicized and with brackets around it, right after the error. (See 39c.)

Setting off long quotations

When you quote forty or more words from a source, set off the quotation by indenting it one-half inch from the left margin. Use the normal right margin and do not single-space the quotation.

Long quotations should be introduced by an informative sentence, usually followed by a colon. Quotation marks are unnecessary because the indented format tells readers that the passage is taken word-for-word from the source.

Yanovski and Yanovski (2002) have described earlier treatments of obesity that focused on behavior modification:

With the advent of behavioral treatments for obesity in the 1960s, hope arose that modification of maladaptive eating and



exercise habits would lead to sustained weight loss, and that time-limited programs would produce permanent changes in weight. Medications for the treatment of obesity were proposed as short-term adjuncts for patients, who would presumably then acquire the skills necessary to continue to lose weight, reach "ideal body weight," and maintain a reduced weight indefinitely. (p. 592)

Notice that at the end of an indented quotation the parenthetical citation goes outside the final mark of punctuation. (When a quotation is run into your text, the opposite is true. See the sample citations on p. 672.)

60b Use signal phrases to integrate sources.

Whenever you include a paraphrase, summary, or direct quotation of another writer's work in your paper, prepare your readers for it with a signal phrase. A signal phrase usually names the author of the source, gives the publication year in parentheses, and often provides some context. It is generally acceptable in APA style to call authors by their last name only, even on a first mention. If your paper refers to two authors with the same last name, use initials as well.

When you write a signal phrase, choose a verb that is appropriate for the way you are using the source (see 58c). Are you providing background, explaining a concept, supporting a claim, lending authority, or refuting an argument? See the chart on page 677 for a list of verbs commonly used in signal phrases. Note that APA requires using verbs in the past tense or present perfect tense (*explained* or *has explained*) to introduce source material. Use the present tense only for discussing the applications or effects of your own results (*the data suggest*) or knowledge that has been clearly established (*researchers agree*).





.com

675

ΔΡΔ **60b**

Using signal phrases

Marking boundaries

Readers need to move from your words to the words of a source without feeling a jolt. Avoid dropping direct quotations into your text without warning. Instead, provide clear signal phrases, including at least the author's name and the year of publication. Signal phrases mark the boundaries between source material and your own words; they can also tell readers why a source is worth quoting. (The signal phrase is highlighted in the second example.)

DROPPED QUOTATION

Obesity was once considered in a very different light. "For many years, obesity was approached as if it were either a moral failing or evidence of underlying psychopathology" (Yanovski & Yanovski, 2002, p. 592).

QUOTATION WITH SIGNAL PHRASE

Obesity was once considered in a very different light. As researchers Yanovski and Yanovski (2002) have explained, obesity was widely thought of as "either a moral failing or evidence of underlying psychopathology" (p. 592).

Using signal phrases with summaries and paraphrases

As with quotations, you should introduce most summaries and paraphrases with a signal phrase that mentions the author and the year and places the material in the context of your own writing. Readers will then understand where the summary or paraphrase begins.

Without the signal phrase (highlighted) in the following example, readers might think that only the last sentence is being cited, when in fact the whole paragraph is based on the source.

Carmona (2004) advised a Senate subcommittee that the problem of childhood obesity is dire and that the skyrocketing statistics—



which put the child obesity rate at 15%—are cause for alarm. More than nine million children, double the number in the early 1980s, are classified as obese. Carmona warned that obesity can cause myriad physical problems that only worsen as children grow older.

There are times, however, when a summary or a paraphrase does not require a signal phrase naming the author. When the context makes clear where the cited material begins, you may omit the signal phrase and include the author's name and the year in parentheses.

Integrating statistics and other facts

When you are citing a statistic or another specific fact, a signal phrase is often not necessary. In most cases, readers will understand that the citation refers to the statistic or fact (not the whole paragraph).

In purely financial terms, the drugs cost more than \$3 a day on average (Duenwald, 2004).

There is nothing wrong, however, with using a signal phrase to introduce a statistic or another fact.

Putting source material in context

Readers should not have to guess why source material appears in your paper. If you use another writer's words, you must explain how they relate to your point. In other words, you must put the source in context. It's a good idea to embed a quotation between sentences of your own. In addition to introducing it with a signal phrase, follow the quotation with interpretive comments that link it to your paper's argument. (See also 60c.)



.com

677

60b

Using signal phrases

Using signal phrases in APA papers			
To avoid monotony, try to vary both the language and the place- ment of your signal phrases.			
Model signal phrases			
In the words of Carmona (2004), ""			
As Yanovski and Yanovski (2002) have noted, ""			
Hoppin and Taveras (2004), medical researchers, pointed out that ""			
"…," claimed C	ritser (2003).		
"…," wrote Duenwald (2004), "…"			
Researchers McDuffie et al. (2003) have offered a compelling argument for this view: ""			
Hilts (2002) answered objections with the following analysis: ""			
Verbs in signal phrases			
admitted	contended	reasoned	
agreed	declared	refuted	
argued	denied	rejected	
asserted	emphasized	reported	
believed	insisted	responded	
claimed	noted	suggested	
compared	observed	thought	
confirmed	pointed out	wrote	



Integrating sources

60c

678

QUOTATION WITH EFFECTIVE CONTEXT

A report by the Henry J. Kaiser Family Foundation (2004) outlined trends that may have contributed to the childhood obesity crisis, including food advertising for children as well as

a reduction in physical education classes . . . , an increase in the availability of sodas and snacks in public schools, the growth in the number of fast-food outlets . . . , and the increasing number of highly processed high-calorie and high-fat grocery products. (p. 1)

Addressing each of these areas requires more than a doctor armed with a prescription pad; it requires a broad mobilization not just of doctors and concerned parents but of educators, food industry executives, advertisers, and media representatives.

60c Synthesize sources.

When you synthesize multiple sources in a research paper, you create a conversation about your research topic. You show readers how the ideas of one source relate to those of another by connecting and analyzing the ideas in the context of your argument. Keep the emphasis on your own writing. The thread of your argument should be easy to identify and to understand, with or without your sources.

Medical treatments have clear costs for individual patients, including unpleasant side effects, little information about long-term use, and uncertainty that they will yield significant weight loss. The financial burden is heavy as well; the drugs cost more than \$3 a day on average (Duenwald, 2004). In each of the clinical trials, use of medication was accompanied by expensive behavioral therapies, including counseling, nutrition education, fitness advising, and monitoring. As Critser (2003) noted in his

SAMPLE SYNTHESIS (DRAFT)

Student writer Luisa __ Mirano begins with a claim that needs support.

Signal phrases indicate how sources contribute to Mirano's paper and show that the ideas that follow are not her own.



Synthesizing sources

.com

679

ара **60с**

Mirano interprets and connects sources. Each paragraph —••	book <i>Fat Land</i> , use of weight-loss drugs is unlikely to have an effect without the proper "support system"—one that	Source 2
	includes doctors, facilities, time, and money (p. 3). For many	Student writer
	families, this level of care is prohibitively expensive.	
ends with her own thoughts.	Both medical experts and policymakers recognize that	Student writer
Ŭ	solutions might come not only from a laboratory but also	
	from policy, education, and advocacy. A handbook designed	
	to educate doctors on obesity called for "major changes	Source 3
	in some aspects of western culture" (Hoppin & Taveras,	
	2004, Conclusion section, para. 1). Solving the childhood	Student writer
	obesity problem will require broad mobilization of doctors	
	and concerned parents and also of educators, food industry	
	executives, advertisers, and media representatives.	

In this draft, Mirano uses her own analyses to shape the conversation among her sources. She does not simply string quotations and statistics together or allow her sources to overwhelm her writing. The final sentence, written in her own voice, gives her an opportunity to explain to readers how her sources support and extend her argument.

When synthesizing sources, ask yourself these questions:

- Which sources inform, support, or extend your argument?
- Have you varied the functions of sources—to provide background, explain concepts, lend authority, and anticipate counterarguments? Do your signal phrases indicate these functions?
- Do you explain how your sources support your argument?
- Do you connect and analyze sources in your own voice?
- Is your own argument easy to identify and to understand, with or without your sources?

ks ==> www.ebook777.com

APA documentation style

61 APA docu

680

61

APA documentation style

In most social science classes, you will be asked to use the APA system for documenting sources, which is set forth in the *Publication Manual of the American Psychological Association*, 6th ed. (Washington, DC: APA, 2010).

APA recommends in-text citations that refer readers to a list of references. An in-text citation gives the author of the source (often in a signal phrase), the year of publication, and often a page number in parentheses. At the end of the paper, a list of references provides publication information about the source; the list is alphabetized by authors' last names (or by titles for

MAKING THE MOST OF YOUR HANDBOOK

A reference list includes all the sources cited in the text of a paper.

- ► APA reference list: 61b
- Preparing the reference list: 62a
- Sample reference list: page 738

works with no authors). The direct link between the in-text citation and the entry in the reference list is highlighted in the following example.

IN-TEXT CITATION

Yanovski and Yanovski (2002) reported that "the current state of the treatment for obesity is similar to the state of the treatment of hypertension several decades ago" (p. 600).

ENTRY IN THE LIST OF REFERENCES

Yanovski, S. Z., & Yanovski, J. A. (2002). Drug therapy: Obesity. *The New England Journal of Medicine*, *346*, 591-602.

For a reference list that includes this entry, see page 738.



APA in-text citations

Directory to APA in-text citation models

- Basic format for a guotation, 681
- Basic format for a summary or a paraphrase, 682
- 3. Work with two authors, 682
- 4. Work with three to five authors, 683
- 5. Work with six or more authors, 683
- 6. Work with unknown author, 683
- 7. Organization as author, 684
- 8. Authors with the same last name, 684
- 9. Two or more works by the same author in the same year, 684
- 10. Two or more works in the same parentheses, 684

Multiple citations to the same work in one paragraph, 685

.COl

681

ΔΡΔ **61**a

- 12. Web source, 685
 - a. No page numbers, 685
 - b. Unknown author, 686
 - c. Unknown date, 686
- 13. An entire Web site, 686
- 14. Multivolume work, 686
- 15. Personal communication, 687
- 16. Course materials, 687
- 17. Part of a source (chapter, figure), 687
- 18. Indirect source, 687
- 19. Sacred or classical text, 688

61a APA in-text citations

APA's in-text citations provide the author's last name and the year of publication, usually before the cited material, and a page number in parentheses directly after the cited material. In the following models, the elements of the in-text citation are highlighted.

NOTE: APA style requires the use of the past tense or the present perfect tense in signal phrases introducing cited material: Smith (2012) reported, Smith (2012) has argued.

1. Basic format for a quotation Ordinarily, introduce the quotation with a signal phrase that includes the author's last name followed by the year of publication in parentheses. Put the page number (preceded by "p.") in parentheses after the quotation. For sources from the Web without page numbers, see item 12a on page 685.

hackerhandbooks.com/bedhandbook

C Researched writing > Exercises: APA papers: 61-1 to 61-3



APA documentation style

Critser (2003) noted that despite growing numbers of overweight Americans, many health care providers still "remain either in ignorance or outright denial about the health danger to the poor and the young" (p. 5).

If the author is not named in the signal phrase, place the author's name, the year, and the page number in parentheses after the quotation: (Critser, 2003, p. 5). (See items 6 and 12 for citing sources that lack authors; item 12 also explains how to handle sources without dates or page numbers.)

NOTE: Do not include a month in an in-text citation, even if the entry in the reference list includes the month.

2. Basic format for a summary or a paraphrase As for a quotation (see item 1), include the author's last name and the year either in a signal phrase introducing the material or in parentheses following it. Use a page number, if one is available, following the cited material to help your readers find the passage in the work. For sources from the Web without page numbers, see item 12a on page 685.

Yanovski and Yanovski (2002) explained that sibutramine suppresses appetite by blocking the reuptake of the neurotransmitters serotonin and norepinephrine in the brain (p. 594).

Sibutramine suppresses appetite by blocking the reuptake of the neurotransmitters serotonin and norepinephrine in the brain (Yanovski & Yanovski, 2002, p. 594).

3. Work with two authors Name both authors in the signal phrase or in parentheses each time you cite the work. In the parentheses, use "&" between the authors' names; in the signal phrase, use "and."

According to Sothern and Gordon (2003), "Environmental factors may contribute as much as 80% to the causes of childhood obesity" (p. 104).



APA in-text citations

.COľ

683

ара **61а**

Obese children often engage in limited physical activity (Sothern & Gordon, 2003, p. 104).

4. Work with three to five authors Identify all authors in the signal phrase or in parentheses the first time you cite the source.

In 2003, Berkowitz, Wadden, Tershakovec, and Cronquist concluded, "Sibutramine . . . must be carefully monitored in adolescents, as in adults, to control increases in [blood pressure] and pulse rate" (p. 1811).

In subsequent citations, use the first author's name followed by "et al." in either the signal phrase or the parentheses.

As Berkowitz et al. (2003) advised, "Until more extensive safety and efficacy data are available, . . . weight-loss medications should be used only on an experimental basis for adolescents" (p. 1811).

5. Work with six or more authors Use the first author's name followed by "et al." in the signal phrase or in parentheses.

McDuffie et al. (2002) tested 20 adolescents, aged 12-16, over a three-month period and found that orlistat, combined with behavioral therapy, produced an average weight loss of 4.4 kg, or 9.7 pounds (p. 646).

6. Work with unknown author If the author is unknown, mention the work's title in the signal phrase or give the first word or two of the title in the parenthetical citation. Titles of short works such as articles are put in quotation marks; titles of long works such as books and reports are italicized.

Children struggling to control their weight must also struggle with the pressures of television advertising that, on the one hand, encourages the consumption of junk food and, on the other, celebrates thin celebrities ("Television," 2002).

NOTE: In the rare case when "Anonymous" is specified as the author, treat it as if it were a real name: (Anonymous, 2001). In the list of references, also use the name Anonymous as author.

ree e 🗛 (s ==> www.ebook777.com

APA documentation style

61a

684

7. Organization as author If the author is an organization or a government agency, name the organization in the signal phrase or in the parentheses the first time you cite the source.

Obesity puts children at risk for a number of medical complications, including Type 2 diabetes, hypertension, sleep apnea, and orthopedic problems (Henry J. Kaiser Family Foundation, 2004, p. 1).

If the organization has a familiar abbreviation, you may include it in brackets the first time you cite the source and use the abbreviation alone in later citations.

FIRST CITATION	(Centers for Disease Control and Prevention
	[CDC], 2012)
LATER CITATIONS	(CDC, 2012)

8. Authors with the same last name To avoid confusion if your reference list includes two or more authors with the same last name, use initials with the last names in your in-text citations.

Research by E. Smith (1989) revealed that . . .

One 2012 study contradicted . . . (R. Smith, p. 234).

9. Two or more works by the same author in the same year When your list of references includes more than one work by the same author in the same year, you will use lowercase letters ("a," "b," and so on) with the year to order the entries in the reference list. (See item 8 on p. 695.) Use those same letters with the year in the in-text citation.

Research by Durgin (2003b) has yielded new findings about the role of counseling in treating childhood obesity.

10. Two or more works in the same parentheses When your parenthetical citation names two or more works, put them in the same order that they appear in the reference list, separated with semicolons.



APA in-text citations

.COľ

685

ара **61а**

Researchers have indicated that studies of pharmacological treatments for childhood obesity are inconclusive (Berkowitz et al., 2003; McDuffie et al., 2002).

11. Multiple citations to the same work in one paragraph If you give the author's name in the text of your paper (not in parentheses) and you mention that source again in the text of the same paragraph, give only the author's name, not the date, in the later citation. If any subsequent reference in the same paragraph is in parentheses, include both the author and the date in the parentheses.

Principal Jean Patrice said, "You have to be able to reach students where they are instead of making them come to you. If you don't, you'll lose them" (personal communication, April 10, 2006). Patrice expressed her desire to see all students get something out of their educational experience. This feeling is common among members of Waverly's faculty. With such a positive view of student potential, it is no wonder that 97% of Waverly High School graduates go on to a four-year university (Patrice, 2006).

12. Web source When possible, cite sources from the Web as you would cite any other source, giving the author and the year.

Atkinson (2001) found that children who spent at least four hours a day watching TV were less likely to engage in adequate physical activity during the week.

Usually a page number is not available; occasionally a Web source will lack an author or a date (see 12a, 12b, and 12c below).

a. No page numbers When a Web source lacks stable numbered pages, include paragraph numbers or headings to help readers locate the passage being cited.

If the source has numbered paragraphs, use the paragraph number preceded by the abbreviation "para.": (Hall, 2012, para. 5). If the source has no numbered paragraphs but contains headings, cite the appropriate heading in parentheses; you may also

 Image: Constraint of the style
 Constraint of the style

 Image: Constraint of the style
 Constraint of the style

indicate which paragraph under the heading you are referring to, even if the paragraphs are not numbered.

Hoppin and Taveras (2004) pointed out that several other medications were classified by the Drug Enforcement Administration as having the "potential for abuse" (Weight-Loss Drugs section, para. 6).

NOTE: For PDF documents that have stable page numbers, give the page number in the parenthetical citation.

b. Unknown author If no author is named in the source, mention the title of the source in a signal phrase or give the first word or two of the title in parentheses (see also item 6). (If an organization serves as the author, see item 7.)

The body's basal metabolic rate, or BMR, is a measure of its at-rest energy requirement ("Exercise," 2003).

c. Unknown date When the source does not give a date, use the abbreviation "n.d." (for "no date").

Attempts to establish a definitive link between television programming and children's eating habits have been problematic (Magnus, n.d.).

13. An entire Web site If you are citing an entire Web site, not an internal page or a section, give the URL in the text of your paper but do not include it in the reference list.

The U.S. Center for Nutrition Policy and Promotion website (http:// www.cnpp.usda.gov/) provides useful information about diet and nutrition for children and adults.

14. Multivolume work If you have used more than one volume from a multivolume work, add the volume number in parentheses with the page number.

Banford (2009) has demonstrated stable weight loss over time from a combination of psychological counseling, exercise, and nutritional planning (Volume 2, p. 135).



APA in-text citations

.COľ

687

ара **61а**

15. Personal communication Interviews that you conduct, memos, letters, e-mail messages, social media posts, and similar communications that would be difficult for your readers to retrieve should be cited in the text only, not in the reference list. (Use the first initial with the last name in parentheses.)

One of Atkinson's colleagues, who has studied the effect of the media on children's eating habits, has contended that advertisers for snack foods will need to design ads responsibly for their younger viewers (F. Johnson, personal communication, October 20, 2013).

16. Course materials Cite lecture notes from your instructor or your own class notes as personal communication (see item 15). If your instructor distributes or posts materials that contain publication information, cite as you would the appropriate source (for instance, an article, a section in a Web document, or a video). See also item 65 on page 721.

17. Part of a source (chapter, figure) To cite a specific part of a source, such as a whole chapter or a figure or table, identify the element in parentheses. Don't abbreviate terms such as "Figure," "Chapter," and "Section"; "page" is always abbreviated "p." (or "pp." for more than one page).

The data support the finding that weight loss stabilizes with consistent therapy and ongoing monitoring (Hanniman, 2010, Figure 8-3, p. 345).

18. Indirect source When a writer's or a speaker's quoted words appear in a source written by someone else, begin the parenthetical citation with the words "as cited in." In the following example, Critser is the author of the source given in the reference list; that source contains a quotation by Satcher.

Former surgeon general Dr. David Satcher described "a nation of young people seriously at risk of starting out obese and dooming themselves to the difficult task of overcoming a tough illness" (as cited in Critser, 2003, p. 4).



APA documentation style

19. Sacred or classical text Identify the text, the version or edition you used, and the relevant part (chapter, verse, line). It is not necessary to include the source in the reference list.

Peace activists have long cited the biblical prophet's vision of a world without war: "And they shall beat their swords into plowshares, and their spears into pruning hooks; nation shall not lift up sword against nation, neither shall they learn war any more" (Isaiah 2:4, Revised Standard Version).

61b APA list of references

As you gather sources for an assignment, you will likely find sources in print, on the Web, and in other places. The information you will need for the reference list at the end of your paper will differ slightly for some sources, but the main principles apply to all sources: You should identify an author, a creator, or a producer whenever possible; give a title; and provide the date on which the source was produced. Some sources will require page numbers; some will require a publisher; and some will require retrieval information.

General quidelines for the reference list, page 692

Directory to APA reference list models

General guidelines for listing authors

1. Single author, 691

688

- 2. Two to seven authors, 691
- 3. Eight or more authors, 691
- 4. Organization as author, 694
- 5. Unknown author, 694
- 6. Author using a pseudonym (pen name) or screen name, 694

- 7. Two or more works by the same author. 695
- 8. Two or more works by the same author in the same vear. 695
- 9. Editor. 695
- 10. Author and editor. 696
- 11. Translator, 696
- 12. Editor and translator. 696

hackerhandbooks.com/bedhandbook

Researched writing > Exercises: APA papers: 61-4 to 61-8



APA list of references

Directory to APA reference list models (cont.)

Articles and other short works

- 13. Article in a journal, 697
 - a. Print. 697
 - b. Web. 697
 - c. Database, 701
- 14. Article in a magazine, 701
 - a. Print. 701
 - b. Web. 702
 - c. Database, 702
- 15. Article in a newspaper, 702
 - a. Print. 702
 - b. Web. 702
- 16. Abstract. 703
 - a. Abstract of a journal article, 703
 - b. Abstract of a paper, 703
- 17. Supplemental material, 703
- 18. Article with a title in its title, 703
- 19. Letter to the editor. 704
- 20. Editorial or other unsigned article, 704
- 21. Newsletter article, 704
- 22. Review. 704
- 23. Published interview, 705
- 24. Article in a reference work (encyclopedia, dictionary, wiki), 705
 - a. Print. 705
 - b. Web. 705
- 25. Comment on an online article. 705
- 26. Testimony before a legislative body, 706
- 27. Paper presented at a meeting or symposium (unpublished), 706
- 28. Poster session at a conference. 706

Books and other long works

- 29. Basic format for a book. 706
 - a. Print. 706
 - b. Web (or online library), 708

"COI

689

ΑΡΔ **61b**

- c. E-book. 708
- d Database 708
- 30. Edition other than the first. 708
- 31. Selection in an anthology or a collection. 708
 - a. Entire anthology, 709
 - b. Selection in an anthology, 709
- 32. Multivolume work, 709
 - a. All volumes, 709
 - b. One volume, with title, 710
- 33. Introduction, preface, foreword, or afterword. 710
- 34. Dictionary or other reference work. 710
- 35. Republished book. 710
- 36. Book with a title in its title. 710
- 37. Book in a language other than English, 710
- 38. Dissertation. 711
 - a. Published, 711
 - b. Unpublished, 711
- Conference proceedings, 711
- 40. Government document, 711
- 41. Report from a private organization, 712
- 42. Legal source, 712
- 43. Sacred or classical text. 712

Web sites and parts of Web sites

- 44. Entire Web site, 713
- 45. Document from a Web site, 713
- 46. Section in a Web document, 713

ree e 🗛 KS ==> www.ebook777.com

APA documentation style

Directory to APA reference list models (cont.)

61b

690

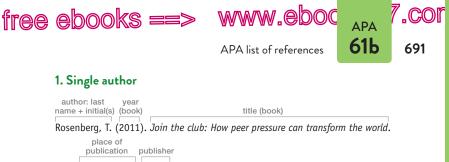
47. Blog post, 716 57. Mobile application software (app), 719 48. Blog comment, 716 58. Video game, 719 Audio, visual, and multimedia 59. Map, 720 sources 60. Advertisement, 720 49. Podcast. 716 61. Work of art or photograph, 50. Video or audio on the Web. 716 720 51. Transcript of an audio or a video 62. Brochure or fact sheet, file. 717 720 52. Film (DVD. BD. or other format). 63. Press release, 721 717 64. Presentation slides, 721 53. Television or radio program, 718 65. Lecture notes or other course materials, 721 a. Series. 718 b. Episode on the air. 718 Personal communication c. Episode on the Web. 718 and social media 54. Music recording, 718 66. E-mail. 721 55. Lecture, speech, or address, 718 67. Online posting, 721 56. Data set or graphic 68. Twitter post (tweet), 722 representation of data (graph. 69. Facebook post, 722 chart, table), 719

Section 61b provides specific requirements for and examples of many of the sources you are likely to encounter. When you cite sources, your goals are to show that the sources you've used are reliable and relevant to your work, to provide your readers with enough information so that they can find your sources easily, and to provide that information in a consistent way according to APA conventions.

In the list of references, include only sources that you have quoted, summarized, or paraphrased in your paper.

General guidelines for listing authors

The formatting of authors' names in items 1–12 applies to all sources in print and on the Web—books, articles, Web sites, and so on. For more models of specific source types, see items 13–69.



New York, NY: Norton.

2. Two to seven authors List up to seven authors by last names followed by initials. Use an ampersand (&) before the name of the last author. (See items 3–5 on pp. 682–83 for citing works with multiple authors in the text of your paper.)



3. Eight or more authors List the first six authors followed by three ellipsis dots and the last author's name.

Tøttrup, A. P., Klaassen, R. H. G., Kristensen, M. W., Strandberg, R., Vardanis, Y., Lindström, Å., . . . Thorup, K. (2012). Drought in Africa caused delayed arrival of European songbirds. *Science*, *338*, 1307. doi:10.1126 /science.1227548



APA documentation style

General guidelines for the reference list

In APA style, the alphabetical list of works cited, which appears at the end of the paper, is titled "References."

Authors and dates

61b

692

- Alphabetize entries in the list of references by authors' last names; if a work has no author, alphabetize it by its title.
- Invert all authors' names put the last name first, followed by a comma; use initials for the first and middle names.
- With two or more authors, use an ampersand (&) before the last author's name. Separate the names with commas. Include names for the first seven authors; if there are eight or more authors, give the first six authors, three ellipsis dots, and the last author.
- If the author is a company or an organization, give the name in normal order.
- Put the date of publication immediately after the first element of the citation. Enclose the date in parentheses, followed by a period (outside the parentheses).
- For books, give the year of publication. For magazines, newspapers, and newsletters, give the exact date as in the publication (the year plus the month or the year plus the month and the day). For sources on the Web, give the date of posting, if it is available. Use the season if the publication gives only a season and not a month.

Titles

- Italicize the titles and subtitles of books, journals, and other long works.
- Use no italics or quotation marks for the titles of articles.
- For books and articles, capitalize only the first word of the title and subtitle and all proper nouns.
- For the titles of journals, magazines, and newspapers, capitalize all words of four letters or more (and all nouns, pronouns, verbs, adjectives, and adverbs of any length).



.COI

693

ΔΡΔ **61b**

APA list of references

GENERAL GUIDELINES FOR THE REFERENCE LIST (cont.)

Place of publication and publisher

- Take the information about a book from its title page and copyright page. If more than one place of publication is listed, use only the first.
- Give the city and state for all US cities. Use postal abbreviations for all states.
- Give the city and country for all non-US cities; include the province for Canadian cities. Do not abbreviate the country and province.
- Do not give a state if the publisher's name includes it (Ann Arbor: University of Michigan Press, for example).
- In publishers' names, omit terms such as "Company" (or "Co.") and "Inc." but keep "Books" and "Press." Omit first names or initials (Norton, not W. W. Norton, for example).
- If the publisher is the same as the author, use the word "Author" in the publisher position.

Volume, issue, and page numbers

- For a journal or a magazine, give only the volume number if the publication is paginated continuously through each volume; give the volume and issue numbers if each issue of the volume begins on page 1.
- Italicize the volume number and put the issue number, not italicized, in parentheses.
- For monthly magazines, give the year and the month; for weekly magazines, add the day.
- For daily and weekly newspapers, give the month, day, and year; use "p." or "pp." before page numbers (if any).
- For journals, magazines, and newspapers, when an article appears on consecutive pages, provide the range of pages. When an article does not appear on consecutive pages, give all page numbers: A1, A17. \rightarrow

www.ebook777.com

APA documentation style

GENERAL GUIDELINES FOR THE REFERENCE LIST (cont.)

(S ==

URLs, DOIs, and other retrieval information

- For articles and books from the Web, use the DOI (digital object identifier) if the source has one, and do not give a URL. If a source from the Web or a database does not have a DOI, give the URL.
- Use a retrieval date for a Web source only if the content is likely to change. Most of the examples in 61b do not show a retrieval date because the content of the sources is stable. If you are unsure about whether to use a retrieval date, include the date or consult your instructor.

4. Organization as author

694

61b



5. Unknown author Begin the entry with the work's title.

year + month + day title (article) (weekly publication) journal title

The rise of the sharing economy. (2013, March 9). The Economist,

volume, issue page(s) 406(8826), 14.

title (book)	vear	place of publication	publisher

New concise world atlas. (2010). New York, NY: Oxford University Press.

6. Author using a pseudonym (pen name) or screen name Use the author's real name, if known, and give the pseudonym or screen name in brackets exactly as it appears in the source. If only the screen name is known, begin with that name and do not



APA list of references

.COľ

695

use brackets. (See also items 47 and 68 on citing screen names in social media such as Twitter.)

year + month + day screen name (daily publication) title of original article littlebigman. (2012, December 13). Re: Who's watching? Privacy concerns label title of publication persist as smart meters roll out [Comment]. National Geographic Daily News. URL for Web publication Retrieved from http://news.nationalgeographic.com/

7. Two or more works by the same author Use the author's name for all entries. List the entries by year, the earliest first.

Heinrich, B. (2009). Summer world: A season of bounty. New York, NY: Ecco. Heinrich, B. (2012). Life everlasting: The animal way of death. New York, NY: Houghton Mifflin Harcourt.

8. Two or more works by the same author in the same year List the works alphabetically by title. In the parentheses, following the year add "a," "b," and so on. Use these same letters when giving the year in the in-text citation. (See also p. 727 and item 9 on p. 684.)

Bower, B. (2012a, December 15). Families in flux. Science News, 182(12), 16. Bower, B. (2012b, November 3). Human-Neandertal mating gets a new date. Science News, 182(9), 8.

9. Editor Begin with the name of the editor or editors; place the abbreviation "Ed." (or "Eds." for more than one editor) in parentheses following the name. (See item 10 for a work with both an author and an editor.)





10. Author and editor Begin with the name of the author, followed by the name of the editor and the abbreviation "Ed." For an author with two or more editors, use the abbreviation "Ed." after each editor's name: Gray, W., & Jones, P. (Ed.), & Smith, A. (Ed.).

author	editor	year	title (book)
James, W., &	Pelikan, J.	(Ed.). (2009).	The varieties of religious experience.
	e of		original
public	cation	publisher	publication information
New Yo	rk, NY: Libra	ry of America.	(Original work published 1902)

11. Translator Begin with the name of the author. After the title, in parentheses place the name of the translator (in normal order) and the abbreviation "Trans." (for "Translator"). Add the original date of publication at the end of the entry.

author	year	title (book)	translator		place publica	
Scheffer, P.	. (2011). <i>I</i> I	mmigrant nations	(L. Waters,	Trans.).	Cambridge,	England:
put	olisher	original publication infor	mation			
Polity	y Press. (Oi	riginal work publi	shed 2007)		

12. Editor and translator If the editor and translator are the same person, the same name appears in both the editor position and the translator position.

Girard, R., & Williams, J. G. (Ed.). (2012). *Resurrection from the underground*(J. G. Williams, Trans.). East Lansing: Michigan State University Press.
(Original work published 1996)



.COl

697

ΔΡΔ **61b**

APA list of references

Articles and other short works

- Citation at a glance: Article in a journal or magazine, page 698
- Citation at a glance: Article from a database, page 700

13. Article in a journal If an article from the Web or a database has no DOI, include the URL for the journal's home page.

a. Print

all authors: last name + initial(s) year article title Bippus, A. M., Dunbar, N. E., & Liu, S.-J. (2012). Humorous responses to

interpersonal complaints: Effects of humor style and nonverbal expression. journal title volume page(s) The Journal of Psychology, 146, 437-453.

b. Web

all authors: last name + initial(s)	year article title
Vargas, N., & Schafer, M. H.	(2013). Diversity in action: Interpersonal networks
	volume, journal title issue page(s)
and the distribution of	f advice. Social Science Research, 42(1), 46-58.
DOI	
doi:10.1016/j.ssresea	rch.2012.08.013
author year	article title
Brenton, S. (2011). When t	he personal becomes political: Mitigating damage
	journal title (no volume available)
following scandals. Cu	rrent Research in Social Psychology. Retrieved from
URL for jo	ournal home page
http://www.uiowa.edu	ے/~grpproc/crisp/crisp.html
	(continued on p. 701)

Citation at a glance

Article in a journal or magazine APA


To cite an article in a print journal or magazine in APA style, include the following elements:

- 1 Author(s)
- Year of publication for journal; complete date for magazine
- 3 Title and subtitle of article
- 4 Name of journal or magazine
- 5 Volume number; issue number, if required (see p. 693)
- 6 Page number(s) of article

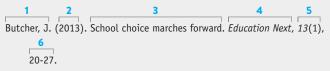
JOURNAL TABLE OF CONTENTS



TITLE PAGE OF ARTICLE



REFERENCE LIST ENTRY FOR AN ARTICLE IN A PRINT JOURNAL OR MAGAZINE



For more on citing articles in APA style, see items 13–15.

699

Citation at a glance

Article from a database APA

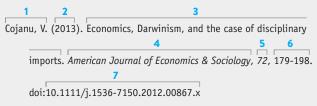
To cite an article from a database in APA style, include the following elements:

- 1 Author(s)
- 2 Year of publication for journal; complete date for magazine or newspaper
- 3 Title and subtitle of article
- 4 Name of periodical
- 5 Volume number; issue number, if required (see p. 693)
- 6 Page number(s)
- 7 DOI (digital object identifier)
- 8 URL for periodical's home page (if there is no DOI)

DATABASE RECORD

	DN "American Jou	rnal of Economics & Soci	olog in Select a Field (optional)		Search Clear
	AND 💌		in Select a Field (optional)	•	
	AND 💌		in Select a Field (optional)	•	Add Row
	Basic Search Adv	vanced Search Visual Se	arch Search History		
	*	Result List Refine	Search 🚺 3 of 11 🕨		
Detailed	d Record	Economics, Da	rwinism, and the Case	of Disci	plinary Imports. 3
Check Article	e Linker for	Authors:	Cojanu, Valentin		
this item's availability.	Check	Source:	American Journal of Economics	& Sociolog	jy; Jan2013, Vol. 72 Issue 1, p179-198, 20p,
Article Linke	er for more	Document Type:	Article		
	/			mic change	; Interdisciplinary research; Theory of knowle
		Subjects.			ects; Causation – Economic aspects; Natural s
	/	Abstract:			ontended by various epistemological alternativ
	Cojanu, Valent	in 1 🔼	2		5- 6
	American Jou		s & Sociology; Jan2013	, Vol. 72	
	American Jou		Copyright of American Journal of may not be copied or emailed to n written permission. However, users	f Economic nultiple sites s may print, ut the accu	Sisue 1, p179-198, 20p, 1 Chains S & Sociology is the property of Wiley-Black or posted to a listsery without the copyright download, or email articles for individual use. racy of the copy. Users should refer to the o
	American Jou	irnal of Economic	Copyright of American Journal of may not be copied or emailed to m written permission. However, user abridged. No warranty is given abo	f Economic nultiple sites s may print, ut the accu	Sisue 1, p179-198, 20p, 1 Chains S & Sociology is the property of Wiley-Black or posted to a listsery without the copyright download, or email articles for individual use. racy of the copy. Users should refer to the o
	American Jou	Irnal of Economic	Copyright of American Journal or may not be copied or emailed to m written permission. However, usen abridged. No warranty is given abo of the material for the full abstract	f Economic nultiple sites s may print, ut the accu	Sisue 1, p179-198, 20p, 1 Char s & Sociology is the property of Wiley-Black or posted to a listserv without the copyright download, or email articles for individual use. racy of the copy. Users should refer to the o
	American Jou	Irnal of Economic	Copyright of American Journal or, may not be copied or emailed to n written permission. However, uses abridged. No warranty is given abo of the material for the ful abstract 00029246 10.1111/j.1536-7150.2012.00867.	f Economic nultiple sites s may print, ut the accu	Sisue 1, p179-198, 20p, 1 Char s & Sociology is the property of Wiley-Black or posted to a listserv without the copyright download, or email articles for individual use. racy of the copy. Users should refer to the o

REFERENCE LIST ENTRY FOR AN ARTICLE FROM A DATABASE



For more on citing articles from a database in APA style, see items 13–15.

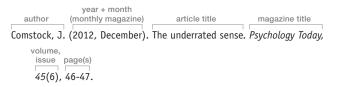
13. Article in a journal (cont.)

c. Database

year author (journal) article title Sohn, K. (2012). The social class origins of U.S. teachers, 1860-1920. volume, journal title issue page(s) DOI Journal of Social History, 45(4), 908-935. doi:10.1093/jsh/shr121

14. Article in a magazine If an article from the Web or a database has no DOI, include the URL for the journal's home page.

a. Print



701

www.ebook777.com

APA documentation style

14. Article in a magazine (cont.)

(S

b. Web

ΔΡΔ **61b**

e

702

date of posting article title author (when available) magazine title Burns, J. (2012, December 3). The measure of all things. The American Prospect. URL for home page Retrieved from http://prospect.org/

c. Database

year + month volume, author (monthly magazine) article title magazine title issue page(s) Tucker, A. (2012, November). Primal instinct. Smithsonian, 43(7), 54-63. URL for magazine home page

Retrieved from http://www.smithsonianmag.com/

15. Article in a newspaper

a. Print

author year + month + day article title Swarns, R. L. (2012, December 9). A family, for a few days a year. The newspaper title page(s) New York Times, pp. 1, 20.

b. Web

author: last name + initial(s) year + month + day article title Villanueva-Whitman, E. (2012, November 27). Working to stimulate newspaper title memory function. Des Moines Register. Retrieved from http://www URL for home page .desmoinesregister.com/





.COľ

703

ΔΡΔ 61b

APA list of references

16. Abstract Add the label "Abstract," in brackets, after the title.

a. Abstract of a journal article

Morales, J., Calvo, A., & Bialystok, E. (2013). Working memory development in monolingual and bilingual children [Abstract]. Journal of Experimental Child Psychology, 114, 187-202. Retrieved from http:// www.sciencedirect.com/

b. Abstract of a paper

Denham, B. (2012). Diffusing deviant behavior: A communication perspective on the construction of moral panics [Abstract]. Paper presented at the AEJMC 2012 Conference, Chicago, IL. Retrieved from http://www.aejmc .org/home/2012/04/ctm-2012-abstracts/

17. Supplemental material Some articles on the Web contain supplemental materials that are not part of the main article but that provide supporting data or other information related to the article. Cite such material as you would an article and add the label "Supplemental material" in brackets following the title.

Reis, S., Grennfelt, P., Klimont, Z., Amann, M., ApSimon, H., Hettelingh, J.-P., . . . Williams, M. (2012). From acid rain to climate change [Supplemental material]. Science 338(6111), 1153-1154. doi:10.1126 /science.1226514

18. Article with a title in its title If an article title contains another article title or a term usually placed in quotation marks, use quotation marks around the internal title or the term.

Easterling, D., & Millesen, J. L. (2012, Summer). Diversifying civic leadership: What it takes to move from "new faces" to adaptive problem solving. National Civic Review, 20-27. doi:10.1002/ncr.21073



19. Letter to the editor Insert the words "Letter to the editor" in brackets after the title of the letter. If the letter has no title, use the bracketed words as the title (as in the following example).

Lim, C. (2012, November-December). [Letter to the editor]. Sierra. Retrieved from http://www.sierraclub.org/sierra/

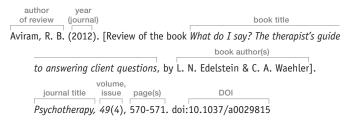
20. Editorial or other unsigned article

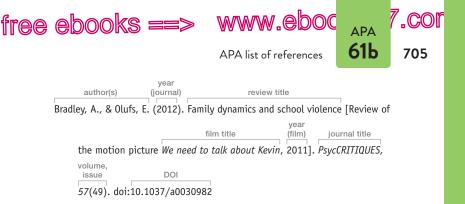
The business case for transit dollars [Editorial]. (2012, December 9). *Star Tribune*. Retrieved from http://www.startribune.com/

21. Newsletter article Cite as you would an article in a magazine, giving whatever publication information is available (volume, issue, page numbers, and so on).

```
Scrivener, L. (n.d.). Why is the minimum wage issue important for
food justice advocates? Food Workers — Food Justice, 15.
Retrieved from http://www.thedatabank.com/dpg/199
/pm.asp?nav=1&ID=41429
```

22. Review Give the author and title of the review (if any) and, in brackets, the type of work, the title, and the author for a book or the year for a film. If the review has no author or title, use the material in brackets as the title.





23. Published interview Begin with the person interviewed, and put the interviewer in brackets following the title (if any).

Githongo, J. (2012, November 20). A conversation with John Githongo [Interview by Baobab]. *The Economist*. Retrieved from http:// www.economist.com/

24. Article in a reference work (encyclopedia, dictionary, wiki)

- a. Print See also item 32 on citing a volume in a multivolume work.
- Konijn, E. A. (2008). Affects and media exposure. In W. Donsbach (Ed.), *The international encyclopedia of communication* (Vol. 1, pp. 123-129).
 Malden, MA: Blackwell.

b. Web

Ethnomethodology. (2006). In *STS wiki*. Retrieved December 15, 2012, from http://www.stswiki.org/index.php?title=Ethnomethodology

25. Comment on an online article Begin with the writer's real name or screen name. If both are given, put the real name first, followed by the screen name in brackets. Before the title, use "Re" and a colon. Add "Comment" in brackets following the title.

Danboy125. (2012, November 9). Re: No flowers on the psych ward [Comment]. *The Atlantic*. Retrieved from http://www.theatlantic.com/

www.ebook777.com

APA documentation style

26. Testimony before a legislative body

S:

ара **61Ь**

ree e

706

Carmona, R. H. (2004, March 2). *The growing epidemic of childhood obesity*. Testimony before the Subcommittee on Competition, Foreign Commerce, and Infrastructure of the U.S. Senate Committee on Commerce, Science, and Transportation. Retrieved from http://www.hhs.gov/asl/testify /t040302.html

27. Paper presented at a meeting or symposium (unpublished)

Karimi, S., Key, G., & Tat, D. (2011, April 22). Complex predicates in focus. Paper presented at the West Coast Conference on Formal Linguistics, Tucson, AZ.

28. Poster session at a conference

Lacara, N. (2011, April 24). Predicate which appositives. Poster session presented at the West Coast Conference on Formal Linguistics, Tucson, AZ.

Books and other long works

Citation at a glance: Book, page 707

29. Basic format for a book

a. Print

author(s): last name + initial(s) year

book title

Child, B. J. (2012). Holding our world together: Ojibwe women and the survival


of community. New York, NY: Viking.

Citation at a glance

Book APA

To cite a print book in APA style, include the following elements:

- 1 Author(s)
- 2 Year of publication
- 3 Title and subtitle
- 4 Place of publication
- 5 Publisher



For more on citing books in APA style, see items 29-37.

www.ebook777.com

APA documentation style

29. Basic format for a book (cont.)

KS ==

ара **61Ь**

ree e

708

b. Web (or online library) Give the URL for the home page of the Web site or the online library after the book title.

author(s) year book title Amponsah, N. A., & Falola, T. (2012). *Women's roles in sub-Saharan Africa*.

Retrieved from http://books.google.com/

c. E-book Give the version in brackets after the title ("Kindle version," "Nook version," and so on). Include the DOI or the URL for the home page of the site from which you downloaded the book.

Wolf, D. A., & Folbre, N. (Eds.). (2012). Universal coverage of long-term care in the United States [Adobe Digital Editions version]. Retrieved from https://www.russellsage.org/


d. Database Give the URL for the database after the book title.

Beasley, M. H. (2012). Women of the Washington press: Politics, prejudice, and persistence. Retrieved from http://muse.jhu.edu/

30. Edition other than the first Include the edition number (abbreviated) in parentheses after the title.

Harvey, P. (2013). *An introduction to Buddhism: Teachings, history, and practices* (2nd ed.). Cambridge, England: Cambridge University Press.

31. Selection in an anthology or a collection An anthology is a collection of works on a common theme, often with different authors for the selections and usually with an editor for the entire volume.



32. Multivolume work If the volumes have been published over several years, give the span of years in parentheses. If you have used only one volume of a multivolume work, indicate the volume number after the title of the complete work; if the volume has its own title, add that title after the volume number.

a. All volumes

Khalakdina, M. (2008-2011). Human development in the Indian context: A socio-cultural focus (Vols. 1-2). New Delhi, India: Sage.

www.ebook777.com

APA documentation style

32. Multivolume work (cont.)

(S ==

b. One volume, with title

АРА **61b**

ree e

710

Jensen, R. E. (Ed.). (2012). Voices of the American West: Vol. 1. The Indian interviews of Eli S. Ricker, 1903-1919. Lincoln: University of Nebraska Press.

33. Introduction, preface, foreword, or afterword

Zachary, L. J. (2012). Foreword. In L. A. Daloz, *Mentor: Guiding the journey of adult learners* (pp. v-vii). San Francisco, CA: Jossey-Bass.

34. Dictionary or other reference work

- Leong, F. T. L. (Ed.). (2008). *Encyclopedia of counseling* (Vols. 1-4). Thousand Oaks, CA: Sage.
- Nichols, J. D., & Nyholm, E. (2012). A concise dictionary of Minnesota Ojibwe. Minneapolis: University of Minnesota Press.

35. Republished book

Mailer, N. (2008). Miami and the siege of Chicago: An informal history of the Republican and Democratic conventions of 1968. New York, NY: New York Review Books. (Original work published 1968)

36. Book with a title in its title If the book title contains another book title or an article title, do not italicize the internal title and do not put quotation marks around it.

Marcus, L. (Ed.). (1999). Sigmund Freud's The interpretation of dreams: New interdisciplinary essays. Manchester, England: Manchester University Press.

37. Book in a language other than English Place the English translation, not italicized, in brackets.



APA list of references

,COF

711

ара **61Ь**

Carminati, G. G., & Méndez, A. (2012). *Étapes de vie, étapes de soins* [Stages of life, stages of care]. Chêne-Bourg, Switzerland: Médecine & Hygiène.

38. Dissertation

a. Published

Hymel, K. M. (2009). Essays in urban economics (Doctoral dissertation). Available from ProQuest Dissertations and Theses database. (AAT 3355930)

b. Unpublished

Mitchell, R. D. (2007). *The Wesleyan Quadrilateral: Relocating the conversation* (Unpublished doctoral dissertation). Claremont School of Theology, Claremont, CA.

39. Conference proceedings

Yu, F.-Y., Hirashima, T., Supnithi, T., & Biswas, G. (2011). Proceedings of the 19th International Conference on Computers in Education: ICCE 2011. Retrieved from http://www.apsce.net:8080/icce2011/program /proceedings/

40. Government document If the document has a number, place the number in parentheses after the title.

- U.S. Transportation Department, Pipeline and Hazardous Materials Safety Administration. (2012). *Emergency response guidebook 2012*. Washington, DC: Author.
- U.S. Census Bureau, Bureau of Economic Analysis. (2012, December). U.S. international trade in goods and services, October 2012 (Report No. CB12-232, BEA12-55, FT-900 [12-10]). Retrieved from http://www .census.gov/foreign-trade/Press-Release/2012pr/10/



APA documentation style

712

61b

41. Report from a private organization If the publisher and the author are the same, begin with the publisher. For a print source, use "Author" as the publisher at the end of the entry (see item 4 on p. 694); for an online source, give the URL. If the report has a number, put it in parentheses following the title.

Ford Foundation. (2012, November). Eastern Africa. Retrieved from http:// www.fordfoundation.org/pdfs/library/Eastern-Africa-brochure-2012.pdf

- Atwood, B., Beam, M., Hindman, D. B., Hindman, E. B., Pintak, L., & Shors, B. (2012, May 25). *The Murrow Rural Information Initiative: Final report*. Pullman: Murrow College of Communication, Washington State University.
- Wan, G. (2012). *Key indicators for Asia and the Pacific*. Retrieved from http:// www.urban.org/events/Urbanization-in-Asia.cfm

42. Legal source The title of a court case is italicized in an intext citation, but it is not italicized in the reference list.

Sweatt v. Painter, 339 U.S. 629 (1950). Retrieved from Cornell University Law School, Legal Information Institute website: http://www.law.cornell .edu/supct/html/historics/USSC_CR_0339_0629_ZS.html

43. Sacred or classical text It is not necessary to list sacred works such as the Bible or the Qur'an or classical Greek and Roman works (such as the *Odyssey*) in your reference list. See item 19 on page 688 for how to cite these sources in the text of your paper.

Web sites and parts of Web sites

Citation at a glance: Section in a Web document, page 714

NOTE: In an APA paper or an APA reference list entry, the word "website" is spelled all lowercase, as one word.



APA list of references

,COF

713

ара **61Ь**

44. Entire Web site Do not include an entire Web site in the reference list. Give the URL in parentheses when you mention it in the text of your paper. (See item 13 on p. 686.)

45. Document from a Web site List as many of the following elements as are available: author's name, publication date (or "n.d." if there is no date), title (in italics), publisher (if any), and URL. If the publisher is known and is not named as the author, include the publisher in your retrieval statement.

- Wagner, D. A., Murphy, K. M., & De Korne, H. (2012, December). Learning first: A research agenda for improving learning in low-income countries.
 Retrieved from Brookings Institution website: http://www.brookings .edu/research/papers/2012/12/learning-first-wagner-murphy-de-korne
- Gerber, A. S., & Green, D. P. (2012). Field experiments: Design, analysis, and interpretation. Retrieved from Yale Institution for Social and Policy Studies website: http://isps.yale.edu/research/data/d081#.UUy2HFdPL5w
- Centers for Disease Control and Prevention. (2012, December 10). *Concussion in winter sports*. Retrieved from http://www.cdc.gov/Features /HockeyConcussions/index.html

46. Section in a Web document Cite as you would a chapter in a book or a selection in an anthology (see item 31b).

- Pew Research Center. (2012, December 12). About the 2012 Pew global attitudes survey. In Social networking popular across globe. Retrieved from http://www.pewglobal.org/2012/12/12 /social-networking-popular-across-globe
- Chang, W.-Y., & Milan, L. M. (2012, October). Relationship between degree field and emigration. In *International mobility and employment characteristics among recent recipients of U.S. doctorates*. Retrieved from National Science Foundation website: http://www.nsf.gov/statistics/infbrief/nsf13300

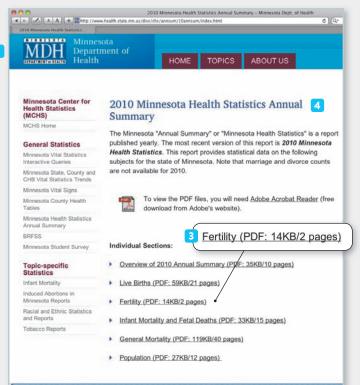
Citation at a glance

Section in a Web document APA

To cite a section in a Web document in APA style, include the following elements:

- 1 Author(s)
- 2 Date of publication or most recent update ("n.d." if there is no date)
- 3 Title of section
- 4 Title of document
- 5 URL of section

WEB DOCUMENT CONTENTS PAGE



5	Shttp://www.health.state.mn.us/divs/chs/annsum/10annsum/Fertility2010.pdf

ON-SCREEN VIEW OF DOCUMENT

Ohtp://w	nen health state mm.un/divt/s	ht/annium/10annium	(Femility2000.pdf		6 9	6
	1	otal Reported F	Fertility Table 1 Pregnancies by Ou ta Residents, 1981		ı.	
Year	Total Reported Pregnancies*	Live Births	Induced Abortions	Fetal Deaths	Female Population Ages 15-44	Pregnancy Rate**
1981	84,934	68,652	15,821	461	967,087	87.8
1982	84,500	68,512	15,559	429	977,905	86.4
1983	80,530	65,559	14,514	457	981,287	82.1
1984	82,736	66,715	15,556	465	985,608	83.9
1985	83,853	67,412	16,002	439	994,249	84.3
1986	81,882	65,766	15,716	400	997,501	82.1
1987	81,318	65,168	15,746	404	1,004,801	80.9
1988	83,335	66,745	16,124	466	1,020,209	81.7
1989	83,426	67,490	15,506	430	1,024,576	81.4
1990	83,714	67,985	15,280	449	1,025,919	81.6
1991	81,904	67,037	14,441	426	1,036,146	79.0
1992	79,844	65,591	13,846	407	1,049,175	76.1
1993	77,939	64,646	12,955	338	1,060,396	73.5
1994	78,344	64,277	13,702	365	1,073,649	73.0
1995	76,338	63,259	12,715	364	1,053,136	72.5
1996	76,909	63,681	12,876	352	1,066,220	72.1
1997	77,850	64,491	12,997	362	1,050,544	74.1
1998	78,646	65,207	13,050	389	1,054,458	74.6
1999	79,374	65,953	13,037	384	1,054,543	75.3
2000	81,039	67,451	13,200	388	1,082,642	74.9

REFERENCE LIST ENTRY FOR A SECTION IN A WEB DOCUMENT

 1
 2
 3
 4

 Minnesota Department of Health. (n.d.). Fertility. In 2010 Minnesota health

statistics annual summary. Retrieved from http://www.health.state

5

.mn.us/divs/chs/annsum/10annsum/Fertility2010.pdf

For more on citing documents from Web sites in APA style, see items 45 and 46.

715



www.ebook777.com APA documentation style **47. Blog post** Begin with the writer's real name or screen name.

If both are given, put the real name first, followed by the screen name in brackets. Add the date of the post (or "n.d." if the post is undated). Place the label "Blog post" in brackets following the title of the post. If there is no title, use the bracketed material as the title. End with the URL for the post.

Kerssen, T. (2012, October 5). Hunger is political: Food Sovereignty Prize honors social movements [Blog post]. Retrieved from http://www .foodfirst.org/en/node/4020

48. Blog comment Cite as a blog post, but add "Re" and a colon before the title of the original post and the label "Blog comment" following the title.

Studebakerhawk_14611. (2012, December 5). Re: A people's history of MOOCs [Blog comment]. Retrieved from http://www.insidehighered.com/blogs /library-babel-fish/people's-history-moocs

Audio, visual, and multimedia sources 49. Podcast

- Schulz, K. (2011, March). Kathryn Schulz: On being wrong [Video podcast]. Retrieved from TED on http://itunes.apple.com/
- Taylor, A., & Parfitt, G. (2011, January 13). Physical activity and mental health: What's the evidence? [Audio podcast]. Retrieved from Open University on http://itunes.apple.com/

50. Video or audio on the Web

Kurzen, B. (2012, April 5). Going beyond Muslim-Christian conflict in Nigeria [Video file]. Retrieved from http://www.youtube.com /watch?v=JD8MIJ0A050



APA list of references

.COl

717

ара **61Ь**

- Malone, T. W. *Collective intelligence* [Video file]. Retrieved from http://edge .org/conversation/collective-intelligence
- Bever, T., Piattelli-Palmarini, M., Hammond, M., Barss, A., & Bergesen,
 A. (2012, February 2). A basic introduction to Chomsky's linguistics
 [Audio file]. Retrieved from University of Arizona, College of Social
 & Behavioral Sciences, Department of Linguistics website: http://
 linguistics.arizona.edu/node/711

51. Transcript of an audio or a video file

- Malone, T. W. *Collective intelligence* [Transcript of video file]. Retrieved from http://edge.org/conversation/collective-intelligence
- Glass, I. (2012, September 14). Back to school [Transcript of audio file No. 474]. In This American life. Retrieved from http://www.thisamericanlife.org/

52. Film (DVD, BD, or other format) Give the director, producer, and other relevant contributors, followed by the year of the film's release and the title. In brackets, add a description of the medium. Use "Motion picture" if you viewed the film in a theater; use "Video file" if you downloaded the film from the Web or through a streaming service such as Netflix; use "DVD" or "BD" if you viewed the film on DVD or Blu-ray Disc. For a motion picture or a DVD or BD, add the location where the film was made and the studio. If you retrieved the film from the Web or used a streaming service, give the URL for the home page.

- Affleck, B. (Director). (2012). Argo [Motion picture]. Burbank, CA: Warner Bros. Pictures.
- Ross, G. (Director and Writer), & Collins, S. (Writer). (2012). The hunger games [Video file]. Retrieved from http://netflix.com/

www.ebook777.com

APA documentation style

53. Television or radio program

APA ⟨S ==>

a. Series

61b

ree e

718

Hager, M. (Executive producer), & Schieffer, B. (Moderator). (2012). *Face the nation* [Television series]. Washington, DC: CBS News.

b. Episode on the air

Harleston, R. (Host). (2012, December 1). Federal role in support of autism [Television series episode]. In Washington journal. Washington, DC: C-SPAN.

c. Episode on the Web

- Morton, D. (Producer). (2012). Fast times at West Philly High [Television series episode]. In M. Hager (Executive producer), *Frontline*. Retrieved from http://www.wgbh.org/
- Glass, I. (Host). (2012, November 23). Little war on the prairie (No. 479) [Radio series episode]. In *This American life*. Retrieved from http:// www.thisamericanlife.org/

54. Music recording

Chibalonza, A. Jubilee. (2012). On *African voices* [CD]. Merenberg, Germany: ZYX Music.

African voices [CD]. (2012). Merenberg, Germany: ZYX Music.

55. Lecture, speech, or address

- Verghese, A. (2012, December 6). Colonialism and patterns of ethnic conflict in contemporary India. Address at the Freeman Spogli Institute, Stanford University, Stanford, CA.
- Donovan, S. (2012, June 12). Assisted housing mobility in challenging times [Video file]. Address at the 5th National Conference on Assisted Housing Mobility, Urban Institute, Washington, DC.



,COF

719

ΔΡΔ **61b**

APA list of references

56. Data set or graphic representation of data (graph, chart, table) Give information about the type of source in brackets following the title. If there is no title, give a brief description of the content of the source in brackets in place of the title. If the item is numbered in the source, indicate the number in parentheses after the title. If the graphic appears within a larger document, do not italicize the title of the graphic.

- U.S. Department of Agriculture, Economic Research Service. (2011). Daily intake of nutrients by food source: 2005-08 [Data set]. Retrieved from http://www .ers.usda.gov/data-products/food-consumption-and-nutrient-intakes.aspx
- Gallup. (2012, December 5). In U.S., more cite obesity as most urgent health problem [Graphs]. Retrieved from http://www.gallup.com/poll/159083 /cite-obesity-urgent-health-problem.aspx

57. Mobile application software (app) Begin with the developer of the app, if known. Add the label "Mobile application software" in brackets after the title of the program.

- MindNode Touch 2.3 [Mobile application software]. (2012). Retrieved from http://itunes.apple.com/
- Source Tree Solutions. mojoPortal [Mobile application software]. (2012). Retrieved from http://www.microsoft.com/web/gallery/

58. Video game Begin with the creator of the video game, if known. Add the label "Video game" in brackets after the title of the program. If the game can be played on the Web or was downloaded from the Web, give the URL instead of publication information.

- Firaxis Games. (2010). Sid Meier's Civilization V [Video game]. New York, NY: Take-Two Interactive. Xbox 360.
- Atom Entertainment. (2012). Edgeworld [Video game]. Retrieved from http:// www.addictinggames.com/

www.ebook777.com

59. Map

ΔΡΔ **61b**

e

720

Ukraine [Map]. (2008). Retrieved from the University of Texas at Austin Perry-Castañeda Library Map Collection website: http://www.lib.utexas .edu/maps/cia08/ukraine sm 2008.gif

APA documentation style

Syrian uprising map [Map]. (2012, October). Retrieved from http://www .polgeonow.com/2012/10/syria-uprising-map-october-2012-7.html

60. Advertisement

VMware [Advertisement]. (2012, September). Harvard Business Review, 90(9), 27.

61. Work of art or photograph

- Olson, A. (2011). Short story [Painting]. Museum of Contemporary Art, Chicago, IL.
- Crowner, S. (2012). Kurtyna fragments [Painting]. Retrieved from http:// www.walkerart.org/

Weber, J. (1992). Toward freedom [Outdoor mural]. Sherman Oaks, CA.

62. Brochure or fact sheet

- National Council of State Boards of Nursing. (2011). A nurse's guide to professional boundaries [Brochure]. Retrieved from https://www.ncsbn .org/
- World Health Organization. (2012, September). Road traffic injuries (No. 358) [Fact sheet]. Retrieved from http://www.who.int/mediacentre /factsheets/fs358/en/index.html
- Uggen, C. (2012, October). Crime and the great recession [Fact sheet]. Retrieved from https://www.stanford.edu/group/recessiontrends /cgi-bin/web/research-areas/crime



APA list of references

,COF

721

ара **61Ь**

63. Press release Generally, list the organization responsible for the press release. Give the exact date.

Urban Institute. (2012, October 11). Two studies address health policy on campaign trail [Press release]. Retrieved from http://www.urban.org /publications/901537.html

64. Presentation slides

Boeninger, C. F. (2008, August). Web 2.0 tools for reference and instructional services [Presentation slides]. Retrieved from http://libraryvoice.com /archives/2008/08/04/opal-20-conference-presentation-slides

65. Lecture notes or other course materials Cite materials that your instructor has posted on the Web as you would a Web document or a section in a Web document (see item 45 or 46). If the materials are handouts or printouts, cite whatever information is available in the source. Cite the instructor's personal notes or material that is not posted (such as slides) as personal communication in the text of your paper (see items 15 and 16 on p. 687).

Blum, R. (2011). Neurodevelopment in the first decade of life [Lecture notes and audio file]. In R. Blum & L. M. Blum, *Child health and development*. Retrieved from http://ocw.jhsph.edu/index.cfm/go/viewCourse/course /childhealth/coursePage/lectureNotes/

Personal communication and social media

66. E-mail E-mail messages, letters, and other personal communication are not included in the list of references. (See p. 687 for citing these sources in the text of your paper.)

67. Online posting If an online posting is not archived, cite it as a personal communication in the text of your paper and do not include it in the list of references. If the posting is archived,

APA documentation style

61b

722

give the URL and the name of the discussion list if it is not part of the URL.

ree e 🙀 (s ==> www.ebook777.com

McKinney, J. (2006, December 19). Adult education-healthcare partnerships [Electronic mailing list message]. Retrieved from http://www.nifl.gov /pipermail/healthliteracy/2006/000524.html

68. Twitter post (tweet) Use the author's real name, if it is given, and give the screen name in brackets exactly as it appears in the source (including capitalization and punctuation). If only the screen name is known, begin with that name and do not enclose it in brackets. Include the entire text of the tweet as the title, followed by the label "Tweet" in brackets; end with the URL.

CQ Researcher. (2012, December 5). Up to 80 percent of the 600,000 processed foods sold in America have sugar added to their recipes. See http://bit.ly/UmfA4L [Tweet]. Retrieved from https://twitter.com /cqresearcher/status/276449095521038336

69. Facebook post Use the author's name exactly as it appears in the post. In place of a title, give a few words of the post followed by the label "Facebook post" in brackets. Include the date you retrieved the source and the URL for the poster's Facebook page. If you are citing a personal Facebook page that will not be accessible to your readers, cite it as personal communication in your text, not in the reference list (see item 15 on p. 687).

U.S. Department of Education. (2012, October 9). They are resilient [Facebook post]. Retrieved October 15, 2012, from http://www .facebook.com/ED.gov





.com

723

ΔΡΔ 62a

APA manuscript format

62 APA manuscript format; sample research paper

The guidelines in this section are consistent with advice given in the Publication Manual of the American Psychological Association, 6th ed. (Washington, DC: APA, 2010), and with typical requirements for undergraduate papers.

62a APA manuscript format

Formatting the paper

Font If your instructor does not require a specific font, choose one that is standard and easy to read (such as Times New Roman).

Title page Begin at the top left, with the words "Running head," followed by a colon and the title of your paper (shortened to no more than fifty characters) in all capital letters. Put the page number 1 flush with the right margin.

About halfway down the page, on separate lines, center the full title of your paper, your name, and your school's name. At the bottom of the page, you may add the heading "Author Note," centered, followed by a brief paragraph that lists specific information about the course or department or provides acknowledgments or contact information. See page 729 for a sample title page.

Page numbers and running head Number all pages with arabic numerals (1, 2, 3, and so on) in the upper right corner one-half inch from the top of the page. Flush with the left margin on the same line as the page number, type a running head consisting of the title of the paper (shortened to no more than fifty characters) in all capital



APA manuscript format; sample research paper

62a

724

letters. On the title page only, include the words "Running head" followed by a colon before the title. See pages 729–38.

Margins, line spacing, and paragraph indents Use margins of one inch on all sides of the page. Left-align the text.

Double-space throughout the paper. Indent the first line of each paragraph one-half inch.

Capitalization, italics, and quotation marks In headings and in titles of works that appear in the text of the paper, capitalize all words of four letters or more (and all nouns, pronouns, verbs, adjectives, and adverbs of any length). Capitalize the first word following a colon if the word begins a complete sentence.

Italicize the titles of books, journals, magazines, and other long works, such as Web sites. Use quotation marks around the titles of articles, short stories, and other short works.

NOTE: APA has different requirements for titles in the reference list. See page 727.

Long quotations When a quotation is forty or more words, set it off from the text by indenting it one-half inch from the left margin. Double-space the quotation. Do not use quotation marks around it. (See p. 737 for an example. See also pp. 673–74 for more information about integrating long quotations.)

Footnotes If you insert a footnote number in the text of your paper, place the number, raised above the line, immediately following any mark of punctuation except a dash. At the bottom of the page, begin the note with a one-half-inch indent and the superscript number corresponding to the number in the text. Insert an extra double-spaced line between the last line of text on the page and the footnote. Double-space the footnote. (See p. 731 for an example.)

Abstract and keywords An abstract is a 150-to-250-word paragraph that provides readers with a quick overview of your essay. It should express your main idea and your key points; it



might also briefly suggest any implications or applications of the research you discuss in the paper.

If your paper requires one, include an abstract immediately after the title page. Center the word "Abstract" (in regular font, not boldface) one inch from the top of the page. Double-space the abstract and do not indent the first line.

For a paper prepared for publication, a list of keywords follows the abstract; the keywords help readers search for the paper on the Web or in a database. Leave one line of space after the abstract and begin the next line with the word "Keywords," italicized and indented one-half inch, followed by a colon. Then list important words related to your paper. Check with your instructor for requirements in your course. (See p. 730 for an example of an abstract.)

Headings Although headings are not always necessary, their use is encouraged in the social sciences. For most undergraduate papers, one level of heading is usually sufficient. (See pp. 729–38.)

First-level headings are centered and boldface. In research papers and laboratory reports, the major headings are "Method," "Results," and "Discussion." In other types of papers, the major headings should be informative and concise, conveying the structure of the paper.

Second-level headings are flush left and boldface. Thirdlevel headings are indented and boldface, followed by a period and the text on the same line.

In first- and second-level headings, capitalize the first and last words and all words of four or more letters (and nouns, pronouns, verbs, adjectives, and adverbs of any length). In thirdlevel headings, capitalize only the first word, any proper nouns, and the first word after a colon.

First-Level Heading Centered

Second-Level Heading Flush Left

Third-level heading indented. Text immediately follows.



APA manuscript format; sample research paper

free e _{APA}

726

62a

Visuals (tables and figures) APA classifies visuals as tables and figures (figures include graphs, charts, drawings, and photographs).

Label each table with an arabic numeral (Table 1, Table 2, and so on) and provide a clear title. Place the label and title on separate lines above the table, flush left and double-spaced. Type the table number in regular font; italicize the table title.

If you have used data from an outside source or have taken or adapted the table from a source, give the source information in a note below the table. Begin with the word "Note," italicized and followed by a period. If any data in the table require an explanatory footnote, use a superscript lowercase letter in the table and in a footnote following the source note. Double-space source notes and footnotes; do not indent the first line of each note. (See p. 734.)

For each figure, place the figure number and a caption below the figure, flush left and double-spaced. Begin with the word "Figure" and an arabic numeral, both italicized, followed by a period. Place the caption, not italicized, on the same line. If you have taken or adapted the figure from an outside source, give the source information immediately following the caption. Use the term "From" or "Adapted from" before the source information.

In the text of your paper, discuss the most significant features of each visual. Place the visual as close as possible to the sentences that relate to it unless your instructor prefers that visuals appear in an appendix.

Preparing the list of references

Begin your list of references on a new page at the end of the paper. Center the title "References" one inch from the top of the page. Double-space throughout. For a sample reference list, see page 738.



Indenting entries Type the first line of each entry flush left and indent any additional lines one-half inch.

Alphabetizing the list Alphabetize the reference list by the last names of the authors (or editors) or by the first word of an organization name (if the author is an organization). When a work has no author or editor, alphabetize by the first word of the title other than *A*, *An*, or *The*.

If your list includes two or more works by the same author, arrange the entries by year, the earliest first. If your list includes two or more works by the same author in the same year, arrange the works alphabetically by title. Add the letters "a," "b," and so on within the parentheses after the year. For journal articles, use only the year and the letter: (2012a). For articles in magazines and newspapers, use the full date and the letter in the reference list: (2012a, July 7); use only the year and the letter in the in-text citation.

Authors' names Invert all authors' names and use initials instead of first names. Separate the names with commas. For two to seven authors, use an ampersand (&) before the last author's name. For eight or more authors, give the first six authors, three ellipsis dots, and the last author (see item 3 on p. 691).

Titles of books and articles Italicize the titles and subtitles of books. Do not italicize or use quotation marks around the titles of articles. For both books and articles, capitalize only the first word of the title and subtitle (and all proper nouns). Capitalize names of journals, magazines, and newspapers as you would capitalize them normally (see 45c).

Abbreviations for page numbers Abbreviations for "page" and "pages" ("p." and "pp.") are used before page numbers of newspaper articles and selections in anthologies (see item 15 on p. 702 and item 31 on p. 708). Do not use "p." or "pp." before



page numbers of articles in journals and magazines (see items 13 and 14 on pp. 697 and 701).

Breaking a URL or DOI When a URL or a DOI (digital object identifier) must be divided, break it after a double slash or before any other mark of punctuation. Do not insert a hyphen; do not add a period at the end.

62b Sample APA research paper

On the following pages is a research paper on the effectiveness of treatments for childhood obesity, written by Luisa Mirano, a student in a psychology class. Mirano's assignment was to write a literature review paper documented with APA-style citations and references.

hackerhandbooks.com/bedhandbook

Researched writing > Sample student writing

> Mirano, "Can Medication Cure Obesity in Children? A Review of the Literature" (literature review)



.com

APA

Sample APA research paper

62b 729 Running head: CAN MEDICATION CURE OBESITY IN CHILDREN? 1 A running head consists of a title (shortened to no more than fifty characters) in all capital letters. On the title page, it is preceded by the label "Running head." Page numbers appear in the upper right corner. Can Medication Cure Obesity in Children? Full title, writer's name, and school A Review of the Literature name are centered Luisa Mirano halfway down the page. Northwest-Shoals Community College An author's note lists specific information about the course or department Author Note and can provide This paper was prepared for Psychology 108, Section B, taught acknowledgments and contact by Professor Kang. information.

Marginal annotations indicate APA-style formatting and effective writing.

www.ebook777.com

2

APA manuscript format; sample research paper

CAN MEDICATION CURE OBESITY IN CHILDREN?

(S ==>

Abstract appears on a separate page. Heading is centered and not boldface.

free e APA

730

62b

In recent years, policymakers and medical experts have expressed alarm about the growing problem of childhood obesity in the United States. While most agree that the issue deserves attention, consensus dissolves around how to respond to the problem. This literature review examines one approach to treating childhood obesity: medication. The paper compares the effectiveness for adolescents of the only two drugs approved by the Food and Drug Administration (FDA) for long-term treatment of obesity, sibutramine and orlistat. This examination of pharmacological treatments for obesity points out the limitations of medication and suggests the need for a comprehensive solution that combines medical, social, behavioral, and political approaches to this complex problem.

Abstract

Keywords help readers search for a paper on the Web or in a database. Keywords: obesity, childhood, adolescence, medication, public policy

free ebooks ==> www.eboo

Sample APA research paper

CAN MEDICATION CURE OBESITY IN CHILDREN?

Can Medication Cure Obesity in Children? A Review of the Literature

In March 2004, U.S. Surgeon General Richard Carmona called attention to a health problem in the United States that, until recently, has been overlooked: childhood obesity. Carmona said that the "astounding" 15% child obesity rate constitutes an "epidemic." Since the early 1980s, that rate has "doubled in children and tripled in adolescents." Now more than nine million children are classified as obese.¹ While the traditional response to a medical epidemic is to hunt for a vaccine or a cure-all pill, childhood obesity is more elusive. The lack of success of recent initiatives suggests that medication might not be the answer for the escalating problem. This literature review considers whether the use of medication is a promising approach for solving the childhood obesity problem by responding to the following questions.

- 1. What are the implications of childhood obesity?
- 2. Is medication effective at treating childhood obesity?
- 3. Is medication safe for children?
- 4. Is medication the best solution?

Understanding the limitations of medical treatments for children highlights the complexity of the childhood obesity problem in the United States and underscores the need for physicians, advocacy groups, and policymakers to search for other solutions.

What Are the Implications of Childhood Obesity?

Obesity can be a devastating problem from both an individual and a societal perspective. Obesity puts children at risk for a number of

¹Obesity is measured in terms of body-mass index (BMI): weight in kilograms divided by square of height in meters. A child or an adolescent with a BMI in the 95th percentile for his or her age and gender is considered obese.

Full title, centered and not boldface.

ара 62Ь

3

Mirano sets up her organization by posing four questions.

Mirano states her thesis.

Headings, centered and boldface, help readers follow the organization.

Mirano uses a footnote to define an essential term that would be cumbersome to define within the text.



ks ==> www.ebook777.com

4

APA manuscript format; sample research paper

CAN MEDICATION CURE OBESITY IN CHILDREN?

In a signal phrase, the word "and" links the names of two authors; the date is given in parentheses.

free e APA

732

62b

Because the author (Carmona) is not named in the signal phrase, his name and the date appear in parentheses.

medical complications, including Type 2 diabetes, hypertension, sleep apnea, and orthopedic problems (Henry J. Kaiser Family Foundation, 2004, p. 1). Researchers Hoppin and Taveras (2004) have noted that obesity is often associated with psychological issues such as anxiety, depression, and binge eating (Complications section, Table 4).

Obesity also poses serious problems for a society struggling to cope with rising health care costs. The cost of treating obesity currently totals \$117 billion per year—a price, according to the surgeon general, "second only to the cost of [treating] tobacco use" (Carmona, 2004). And as the number of children who suffer from obesity grows, long-term costs will only increase.

Is Medication Effective at Treating Childhood Obesity?

The widening scope of the obesity problem has prompted medical professionals to rethink old conceptions of the disorder and its causes. As researchers Yanovski and Yanovski (2002) have explained, obesity was once considered "either a moral failing or evidence of underlying psychopathology" (p. 592). But this view has shifted: Many medical professionals now consider obesity a biomedical rather than a moral condition, influenced by both genetic and environmental factors. Yanovski and Yanovski have further noted that the development of weight-loss medications in the early 1990s showed that "obesity should be treated in the same manner as any other chronic disease . . . through the long-term use of medication" (p. 592).

Ellipsis mark indicates omitted words.

> The search for the right long-term medication has been complicated. Many of the drugs authorized by the Food and Drug Administration (FDA) in the early 1990s proved to be a disappointment. Two of the medications—fenfluramine and dexfenfluramine—were withdrawn from the market because of severe side effects (Yanovski & Yanovski, 2002, p. 592), and several others



Sample APA research paper

CAN MEDICATION CURE OBESITY IN CHILDREN?

were classified by the Drug Enforcement Administration as having the "potential for abuse" (Hoppin & Taveras, 2004, Weight-Loss Drugs section, para. 6). Currently only two medications have been approved by the FDA for long-term treatment of obesity: sibutramine (marketed as Meridia) and orlistat (marketed as Xenical). This section compares studies on the effectiveness of each.

Sibutramine suppresses appetite by blocking the reuptake of the neurotransmitters serotonin and norepinephrine in the brain (Yanovski & Yanovski, 2002, p. 594). Though the drug won FDA approval in 1998, experiments to test its effectiveness for younger patients came considerably later. In 2003, University of Pennsylvania researchers Berkowitz, Wadden, Tershakovec, and Cronquist released the first double-blind placebo study testing the effect of sibutramine on adolescents, aged 13-17, over a 12-month period. Their findings are summarized in Table 1.

After 6 months, the group receiving medication had lost 4.6 kg (about 10 pounds) more than the control group. But during the second half of the study, when both groups received sibutramine, the results were more ambiguous. In months 6-12, the group that continued to take sibutramine gained an average of 0.8 kg, or roughly 2 pounds; the control group, which switched from placebo to sibutramine, lost 1.3 kg, or roughly 3 pounds (p. 1808). Both groups received behavioral therapy covering diet, exercise, and mental health.

These results paint a murky picture of the effectiveness of the medication: While initial data seemed promising, the results after one year raised questions about whether medication-induced weight loss could be sustained over time. As Berkowitz et al. (2003) advised, "Until more extensive safety and efficacy data are available, . . . weight-loss medications should be used only on an experimental basis for adolescents" (p. 1811).

In a parenthetical citation, an ampersand links the names of two authors.

Mirano draws attention to an important article.

ара 62Ь

5

,COM

www.ebook777.com

6

APA manuscript format; sample research paper

CAN MEDICATION CURE OBESITY IN CHILDREN?

Effectiveness of Sibutramine and Orlistat in Adolescents

Mirano uses a table Table 1

tree e 🗛 (s ==> 62b

> to summarize the findings presented in two sources.

734

Average weight Side effects Medication Subjects Treatment^a loss/gain Sibutramine Control 0-6 mos.: Mos. 6-12: After 6 mos.: placebo increased loss of 3.2 kg blood (7 lb) 6-12 mos.: pressure; sibutramine increased After 12 mos.: pulse rate loss of 4.5 kg (9.9 lb) Medicated 0-12 mos.: After 6 mos.: Increased loss of 7.8 kg sibutramine blood (17.2 lb) pressure; increased pulse rate After 12 mos.: loss of 7.0 kg (15.4 lb) Orlistat 0-12 mos.: None Control Gain of 0.67 kg placebo (1.5 lb) Medicated 0-12 mos.: Oily spotting; Loss of 1.3 kg orlistat flatulence: (2.9 lb) abdominal discomfort

A note gives the Note. The data on sibutramine are adapted from "Behavior Therapy source of the data. and Sibutramine for the Treatment of Adolescent Obesity," by R. I. Berkowitz, T. A. Wadden, A. M. Tershakovec, & J. L. Cronguist, 2003, Journal of the American Medical Association, 289, pp. 1807-1809. The data on orlistat are adapted from Xenical (Orlistat) Capsules: Complete Product Information, by Roche Laboratories, December 2003, retrieved from http://www.rocheusa.com/products/xenical/pi.pdf A content note ^aThe medication and/or placebo were combined with behavioral explains data therapy in all groups over all time periods. common to all subjects.



Sample APA research paper

CAN MEDICATION CURE OBESITY IN CHILDREN?

A study testing the effectiveness of orlistat in adolescents showed similarly ambiguous results. The FDA approved orlistat in 1999 but did not authorize it for adolescents until December 2003. Roche Laboratories (2003), maker of orlistat, released results of a one-year study testing the drug on 539 obese adolescents, aged 12-16. The drug, which promotes weight loss by blocking fat absorption in the large intestine, showed some effectiveness in adolescents: an average loss of 1.3 kg, or roughly 3 pounds, for subjects taking orlistat for one year, as opposed to an average gain of 0.67 kg, or 1.5 pounds, for the control group (pp. 8-9). See Table 1.

Short-term studies of orlistat have shown slightly more dramatic results. Researchers at the National Institute of Child Health and Human Development tested 20 adolescents, aged 12-16, over a three-month period and found that orlistat, combined with behavioral therapy, produced an average weight loss of 4.4 kg, or 9.7 pounds (McDuffie et al., 2002, p. 646). The study was not controlled against a placebo group; therefore, the relative effectiveness of orlistat in this case remains unclear.

Is Medication Safe for Children?

While modest weight loss has been documented for both medications, each carries risks of certain side effects. Sibutramine has been observed to increase blood pressure and pulse rate. In 2002, a consumer group claimed that the medication was related to the deaths of 19 people and filed a petition with the Department of Health and Human Services to ban the medication (Hilts, 2002). The sibutramine study by Berkowitz et al. (2003) noted elevated blood pressure as a side effect, and dosages had to be reduced or the medication discontinued in 19 of the 43 subjects in the first six months (p. 1809).

The main side effects associated with orlistat were abdominal discomfort, oily spotting, fecal incontinence, and nausea (Roche For a source with six or more authors, the first author's surname followed by "et al." is used for the first and subsequent references.

When this article was first cited, all four authors were named. In subsequent citations of a work with three to five authors, "et al." is used after the first author's name.

www.ebook777.com

735

ара 62Ь

7

"COM

ks ==> www.ebook777.com

8

APA manuscript format; sample research paper

CAN MEDICATION CURE OBESITY IN CHILDREN?

Laboratories, 2003, p. 13). More serious for long-term health is the concern that orlistat, being a fat-blocker, would affect absorption of fat-soluble vitamins, such as vitamin D. However, the study found that this side effect can be minimized or eliminated if patients take vitamin supplements two hours before or after administration of orlistat (p. 10). With close monitoring of patients taking the medication, many of the risks can be reduced.

Is Medication the Best Solution?

The data on the safety and efficacy of pharmacological treatments of childhood obesity raise the question of whether medication is the best solution for the problem. The treatments have clear costs for individual patients, including unpleasant side effects, little information about long-term use, and uncertainty that they will yield significant weight loss.

In purely financial terms, the drugs cost more than \$3 a day on average (Duenwald, 2004). In each of the clinical trials, use of medication was accompanied by an expensive regime of behavioral therapies, including counseling, nutritional education, fitness advising, and monitoring. As journalist Greg Critser (2003) noted in his book *Fat Land*, use of weight-loss drugs is unlikely to have an effect without the proper "support system"—one that includes doctors, facilities, time, and money (p. 3). For some, this level of care is prohibitively expensive.

A third complication is that the studies focused on adolescents aged 12-16, but obesity can begin at a much younger age. Little data exist to establish the safety or efficacy of medication for treating very young children.

Mirano develops the paper's thesis.

While the scientific data on the concrete effects of these medications in children remain somewhat unclear, medication is not the only avenue for addressing the crisis. Both medical experts and

736

62b



Sample APA research paper

CAN MEDICATION CURE OBESITY IN CHILDREN?

policymakers recognize that solutions might come not only from a laboratory but also from policy, education, and advocacy. A handbook designed to educate doctors on obesity called for "major changes in some aspects of western culture" (Hoppin & Taveras, 2004, Conclusion section, para. 1). Cultural change may not be the typical realm of medical professionals, but the handbook urged doctors to be proactive and "focus [their] energy on public policies and interventions" (Conclusion section, para. 1).

The solutions proposed by a number of advocacy groups underscore this interest in political and cultural change. A report by the Henry J. Kaiser Family Foundation (2004) outlined trends that may have contributed to the childhood obesity crisis, including food advertising for children as well as

a reduction in physical education classes and after-school athletic programs, an increase in the availability of sodas and snacks in public schools, the growth in the number of fast-food outlets . . . , and the increasing number of highly processed high-calorie and high-fat grocery products. (p. 1) Addressing each of these areas requires more than a doctor armed with a prescription pad; it requires a broad mobilization not just of doctors and concerned parents but of educators, food industry executives, advertisers, and media representatives.

The barrage of possible approaches to combating childhood obesity—from scientific research to political lobbying—indicates both the severity and the complexity of the problem. While none of the medications currently available is a miracle drug for curing the nation's nine million obese children, research has illuminated some of the underlying factors that affect obesity and has shown the need for a comprehensive approach to the problem that includes behavioral, medical, social, and political change. Brackets indicate Mirano's change in the quoted material.

A quotation longer than forty words is indented without quotation marks.

Mirano interprets the evidence; she doesn't just report it.

The tone of the conclusion is objective.

www.ebook777.com



ара 62Ь

9

,COM

www.ebook777.com

APA manuscript format; sample research paper

free e _{apa} (s ==> 62b

738

	CAN MEDICATION CURE OBESITY IN CHILDREN? 10				
List of references begins on a new page. Heading is centered and not boldface.	References Berkowitz, R. I., Wadden, T. A., Tershakovec, A. M., & Cronquist, J. L. (2003). Behavior therapy and sibutramine for the treatment of adolescent obesity. <i>Journal of the American Medical Association</i> , 289, 1805-1812.				
List is alphabetized by authors' last names. All authors' names are inverted.	 Carmona, R. H. (2004, March 2). <i>The growing epidemic of childhood obesity</i>. Testimony before the Subcommittee on Competition, Foreign Commerce, and Infrastructure of the U.S. Senate Committee on Commerce, Science, and Transportation. Retrieved from http://www.hhs.gov/asl/testify/t040302.html Critser, G. (2003). <i>Fat land</i>. Boston, MA: Houghton Mifflin. 				
The first line of an entry is at the left margin; subsequent lines indent ½".	 Duenwald, M. (2004, January 6). Slim pickings: Looking beyond ephedra. <i>The New York Times</i>, p. F1. Retrieved from http://nytimes.com/ Henry J. Kaiser Family Foundation. (2004, February). <i>The role of media</i> <i>in childhood obesity</i>. Retrieved from http://www.kff.org /entmedia/7030.cfm Hilts, P. J. (2002, March 20). Petition asks for removal of diet drug from market. <i>The New York Times</i>, p. A26. Retrieved from http:// nytimes.com/ 				
Double-spacing is used throughout.	s Hoppin, A. G., & Taveras, E. M. (2004, June 25). Assessment and				





Chicago papers

.com

739

Chicago 63

Writing Chicago papers

BRIEF DIRECTORY

- 63 Chicago papers, 739
- 63a Supporting a thesis, 740
- 63b Citing sources; avoiding plagiarism, 743
- 63c Integrating sources, 747
- 63d Chicago documentation style, 753 Directory to Chicago-style notes and bibliography entries, 754
- 63e Chicago manuscript format, 779
- 63f Sample pages from a Chicago research paper, 783

Most history instructors and some humanities instructors require you to document sources with footnotes or endnotes based on The Chicago Manual of Style, 16th ed. (Chicago: University of Chicago Press, 2010). (See 63d for details about Chicago documentation style.)

63 Chicago papers

You face three main challenges when you write a Chicago-style paper that draws on sources: (1) supporting a thesis, (2) citing your sources and avoiding plagiarism, and (3) integrating quotations and other source material.

Examples in this section are written in Chicago style and are drawn from one student's research on the Fort Pillow massacre, which occurred during the Civil War. Sample pages from Ned Bishop's paper are on pages 783–88.



www.ebook777.com

63a Supporting a thesis

Most research assignments ask you to form a thesis, or main idea, and to support that thesis with well-organized evidence. (See also 1c.)

Forming a working thesis

Once you have read a variety of sources, considered your issue from different perspectives, and chosen an entry point in the research conversation (see 50b), you are ready to form a working thesis: a one-sentence (or occasionally a two-sentence) statement of your central idea. (See also 1c.) Because it is a working, or tenta-

MAKING THE MOST OF YOUR HANDBOOK

It's helpful to start off with a working thesis and a rough outline — especially when writing from sources.

Draft a working thesis: 1c

Sketch a plan: 1d

tive, thesis, you can remain flexible and revise it as your ideas develop. Ultimately, the thesis will express not just your opinion but your informed, reasoned answer to your research question (see 50b). Here, for example, are student writer Ned Bishop's research question and working thesis statement.

RESEARCH QUESTION

To what extent was Confederate Major General Nathan Bedford Forrest responsible for the massacre of Union troops at Fort Pillow?

WORKING THESIS

By encouraging racism among his troops, Nathan Bedford Forrest was directly responsible for the massacre of Union troops at Fort Pillow.

Notice that the thesis expresses a view on a debatable issue—an issue about which intelligent, well-meaning people might disagree. The writer's job is to convince such readers that this view is worth taking seriously.

hackerhandbooks.com/bedhandbook

C Researched writing > Exercises: Chicago papers: 63-1 and 63-2



The thesis usually appears at the end of the introductory paragraph. To read Ned Bishop's thesis in the context of his introduction, see page 784.

Organizing your ideas

The body of your paper will consist of evidence in support of your thesis. It will be useful to sketch an informal plan that helps you begin to organize your ideas. Ned Bishop, for example, used a simple outline to structure his ideas. In the paper, the points in the outline became headings that helped readers follow his line of argument.

What happened at Fort Pillow? Did Forrest order the massacre?

Can Forrest be held responsible for the massacre?

Using sources to inform and support your argument

Used thoughtfully, the source materials you have gathered will make your argument more complex and convincing for readers. Sources can play several different roles as you develop your points.

Providing background information or context You can use facts and statistics to support generalizations or to establish the importance of your topic, as student writer Ned Bishop does early in his paper.

Fort Pillow, Tennessee, which sat on a bluff overlooking the Mississippi River, had been held by the Union for two years. It was garrisoned by 580 men, 292 of them from United States Colored Heavy and Light Artillery regiments, 285 from the white Thirteenth Tennessee Cavalry. Nathan Bedford Forrest commanded about 1,500 troops.¹

Explaining terms or concepts If readers are unlikely to be familiar with a word or an idea important to your topic, you must



explain it for them. Quoting or paraphrasing a source can help you define terms and concepts clearly and concisely.

The Civil War practice of giving no quarter to an enemy—in other words, "denying [an enemy] the right of survival"—defied Lincoln's mandate for humane and merciful treatment of prisoners.⁹

Supporting your claims As you draft, make sure to back up your assertions with facts, examples, and other evidence from your research. (See also 6h.) Ned Bishop, for example, uses an eyewitness report of the racially motivated violence perpetrated by Nathan Bedford Forrest's troops.

The slaughter at Fort Pillow was no doubt driven in large part by racial hatred.... A Southern reporter traveling with Forrest makes clear that the discrimination was deliberate: "Our troops maddened by the excitement, shot down the ret[r]eating Yankees, and not until they had attained t[h]e water's edge and turned to beg for mercy, did any prisoners fall in[t]o our hands—Thus the whites received quarter, but the negroes were shown no mercy."¹⁹

Lending authority to your argument Expert opinion can give weight to your argument. (See also 6h.) But don't rely on experts to make your argument for you. Construct your argument in your own words and, when appropriate, cite the judgment of an authority in the field to support your position.

Fort Pillow is not the only instance of a massacre or threatened massacre of black soldiers by troops under Forrest's command. Biographer Brian Steel Wills points out that at Brice's Cross Roads in June 1864, "black soldiers suffered inordinately" as Forrest looked the other way and Confederate soldiers deliberately sought out those they termed "the damned negroes."²¹

Anticipating and countering alternative interpretations Do not ignore sources that seem contrary to your position or that offer



Citing sources; avoiding plagiarism

.com

743

Chicago 63b

arguments different from your own. Instead, use them to give voice to opposing points of view and alternative interpretations before you counter them (see 6i). Readers often have opposing points of view in mind already, whether or not they agree with you. Ned Bishop, for example, presents conflicting evidence from a biography by Jack Hurst and then counters Hurst's objection to attempt to persuade readers that Forrest can be held accountable for the massacre.

Hurst suggests that the temperamental Forrest "may have ragingly ordered a massacre and even intended to carry it out—until he rode inside the fort and viewed the horrifying result" and ordered it stopped.¹⁵ While this is an intriguing interpretation of events, even Hurst would probably admit that it is merely speculation.

63b Citing sources; avoiding plagiarism

In a research paper, you will draw on the work of other writers, and you must document their contributions by citing your sources. Sources are cited for two reasons:

- 1. to tell readers where your information comes from—so that they can assess its reliability and, if interested, find and read the original source
- 2. to give credit to the writers from whom you have borrowed words and ideas

You must cite anything you borrow from a source, including direct quotations; statistics and other specific facts; visuals such as tables, graphs, and diagrams; and any ideas you present in a summary or paraphrase. Borrowing another writer's language, sentence structures, or ideas without proper acknowledgment is a form of dishonesty known as *plagiarism*. The only exception is common knowledge—information that your readers may know or could easily locate in any number of reference sources.

hackerhandbooks.com/bedhandbook

Researched writing > Exercises: Chicago papers: 63-3 to 63-7



Using the Chicago system for citing sources

Chicago citations consist of superscript numbers in the text of the paper that refer readers to notes with corresponding numbers either at the foot of the page (footnotes) or at the end of the paper (endnotes).

TEXT

Governor John Andrew was not allowed to recruit black soldiers from out of state. "Ostensibly," writes Peter Burchard, "no recruiting was done outside Massachusetts, but it was an open secret that Andrew's agents were working far and wide."¹

NOTE

1. Peter Burchard, One Gallant Rush: Robert Gould Shaw and His Brave Black Regiment (New York: St. Martin's, 1965), 85.

For detailed advice on using *Chicago*-style notes, see 63d. When you use footnotes or endnotes, you will usually need to provide a bibliography as well.

BIBLIOGRAPHY ENTRY

Burchard, Peter. One Gallant Rush: Robert Gould Shaw and His Brave Black Regiment. New York: St. Martin's, 1965.

Avoiding plagiarism when quoting, summarizing, and paraphrasing sources

Your research paper represents your ideas in conversation with the ideas in your sources. To be fair and responsible, you must acknowledge your debt to the writers of those sources. When you acknowledge your sources, you avoid plagiarism, a form of academic dishonesty.

Three different acts are considered plagiarism: (1) failing to cite quotations and borrowed ideas, (2) failing to enclose borrowed language in quotation marks, or (3) failing to put summaries and paraphrases in your own words. Definitions of



Citing sources; avoiding plagiarism

plagiarism may vary; it's a good idea to find out how your school defines and addresses academic dishonesty.

Citing quotations and borrowed ideas To indicate that you are using a source's exact phrases or sentences, you must enclose them in quotation marks unless they have been set off from the text by indenting (see pp. 749–50). To omit the quotation marks is to claim—falsely—that the language is your own. Such an omission is plagiarism even if you have cited the source.

MAKING THE MOST OF YOUR HANDBOOK

Chicago 63b .com

745

When you use exact language from a source, you need to show that it is a quotation.

- Quotation marks for direct quotations: 37a
- Setting off long quotations: page 749

ORIGINAL SOURCE

For many Southerners it was psychologically impossible to see a black man bearing arms as anything but an incipient slave uprising complete with arson, murder, pillage, and rapine. — Dudley Taylor Cornish, *The Sable Arm*, p. 158

PLAGIARISM

According to Civil War historian Dudley Taylor Cornish, for many Southerners it was psychologically impossible to see a black man bearing arms as anything but an incipient slave uprising complete with arson, murder, pillage, and rapine.²

BORROWED LANGUAGE IN QUOTATION MARKS

According to Civil War historian Dudley Taylor Cornish, "For many Southerners it was psychologically impossible to see a black man bearing arms as anything but an incipient slave uprising complete with arson, murder, pillage, and rapine."²

Putting summaries and paraphrases in your own words Summaries and paraphrases are written in your own words. A summary condenses information; a paraphrase uses roughly the same number of words as in the original source to convey



the information. When you summarize or paraphrase, it is not enough to name the source; you must restate the source's meaning using your own language. (See also 51c.) You commit plagiarism if you patchwrite—half-copy the author's sentences, either by mixing the author's phrases with your own without using quotation marks or by plugging your own synonyms into the author's sentence structure.

The first paraphrase of the following source is plagiarized even though the source is cited—because too much of its language is borrowed from the original. The highlighted strings of words have been copied exactly (without quotation marks). In addition, the writer has closely followed the sentence structure of the original source, merely making a few substitutions (such as *Fifty percent* for *Half* and *angered and perhaps frightened* for *enraged and perhaps terrified*).

ORIGINAL SOURCE

Half of the force holding Fort Pillow were Negroes, former slaves now enrolled in the Union Army. Toward them Forrest's troops had the fierce, bitter animosity of men who had been educated to regard the colored race as inferior and who for the first time had encountered that race armed and fighting against white men. The sight enraged and perhaps terrified many of the Confederates and aroused in them the ugly spirit of a lynching mob.

- Albert Castel, "The Fort Pillow Massacre," pp. 46-47

PLAGIARISM: UNACCEPTABLE BORROWING

Albert Castel suggests that much of the brutality at Fort Pillow can be traced to racial attitudes. Fifty percent of the troops holding Fort Pillow were Negroes, former slaves who had joined the Union Army. Toward them Forrest's soldiers displayed the savage hatred of men who had been taught the inferiority of blacks and who for the first time had confronted them armed and fighting against white men. The vision



Integrating sources

.com

747

63c

angered and perhaps frightened the Confederates and aroused in them the ugly spirit of a lynching mob. $^{\rm 3}$

To avoid plagiarizing an author's language, resist the temptation to look at the source while you are summarizing or paraphrasing. After you have read the passage you want to paraphrase, set the source aside. Ask yourself, "What is the author's meaning?" In your own words, state your understanding of the author's basic point. Return to the source and check that you haven't used the author's language or sentence structure or misrepresented the author's ideas. Following these steps will help you avoid plagiarizing the source. When you fully understand another writer's meaning, you can more easily and accurately represent those ideas in your own words.

ACCEPTABLE PARAPHRASE

Albert Castel suggests that much of the brutality at Fort Pillow can be traced to racial attitudes. Fifty percent of the Union troops were blacks, men whom the Confederates had been raised to consider their inferiors. The shock and perhaps fear of facing armed ex-slaves in battle may well have unleashed the fury that led to the massacre.³

63c Integrating sources

Quotations, summaries, paraphrases, and facts will support your argument, but they cannot speak for you. You can use several strategies to integrate information from research sources into your paper while maintaining your own voice.

Using quotations appropriately

In academic writing, keep the emphasis on your ideas and your language; use your own words to summarize and to paraphrase

hackerhandbooks.com/bedhandbook

Researched writing > Exercises: Chicago papers: 63-8 to 63-11



your sources and to explain your points. Sometimes, however, quotations can be the most effective way to integrate a source.

Limiting your use of quotations Although it is tempting to insert many quotations in your paper and to use your own words only for connecting passages, do not quote excessively. It is almost impossible to integrate numerous quotations smoothly into your own text.

WHEN TO USE QUOTATIONS

- When language is especially vivid or expressive
- When exact wording is needed for technical accuracy
- When it is important to let the debaters of an issue explain their positions in their own words
- When the words of an authority lend weight to an argument
- When the language of a source is the topic of your discussion (as in an analysis or interpretation)

It is not always necessary to quote full sentences from a source. To reduce your reliance on the words of others, you can often integrate language from a source into your own sentence structure.

As Hurst has pointed out, until "an outcry erupted in the Northern press," even the Confederates did not deny that there had been a massacre at Fort Pillow.⁴

Union surgeon Dr. Charles Fitch testified that after he was in custody he "saw" Confederate soldiers "kill every negro that made his appearance dressed in Federal uniform."²⁰

Using the ellipsis mark To condense a quoted passage, you can use the ellipsis mark (three periods, with spaces between) to indicate that you have left words out. What remains must be grammatically complete.



Integrating sources

.com

749

Chicago 63c

Union surgeon Fitch's testimony that all women and children had been evacuated from Fort Pillow before the attack conflicts with Forrest's report: "We captured . . . about 40 negro women and children."⁶

The writer has omitted several words not relevant to the issue at hand: 164 Federals, 75 negro troops, and.

When you want to leave out one or more full sentences, use a period before the three ellipsis dots. For an example, see the long quotation on page 750.

Ordinarily, do not use the ellipsis mark at the beginning or at the end of a quotation. Readers will understand that the quoted material is taken from a longer passage, so such marks are not necessary. The only exception occurs when you have dropped words at the end of the final quoted sentence. In such cases, put three ellipsis dots before the closing quotation mark.

USING SOURCES RESPONSIBLY: Make sure omissions and ellipsis marks do not distort the meaning of your source.

Using brackets Brackets allow you to insert words of your own into quoted material to clarify a confusing reference or to keep a sentence grammatical in the context of your own writing.

According to Albert Castel, "It can be reasonably argued that he [Forrest] was justified in believing that the approaching steamships intended to aid the garrison [at Fort Pillow]."⁷

NOTE: Use the word *sic*, italicized and in brackets, to indicate that an error in a quoted sentence appears in the original source. (An example appears on p. 750.) Do not overuse *sic* to call attention to errors in a source. Sometimes paraphrasing is a better option. (See 39c.)

Setting off long quotations *Chicago* style allows you some flexibility in deciding whether to set off a long quotation or run it into your text. You may want to set off a quotation of more than four or five typed lines of text; almost certainly you should set off



quotations of ten or more lines. To set off a quotation, indent it onehalf inch from the left margin and use the normal right margin. Double-space the indented quotation.

Long quotations should be introduced by an informative sentence, usually followed by a colon. Quotation marks are unnecessary because the indented format tells readers that the passage is taken word-for-word from the source.

In a letter home, Confederate officer Achilles V. Clark recounted what happened at Fort Pillow:

Words cannot describe the scene. The poor deluded negroes would run up to our men fall upon their knees and with uplifted hands scream for mercy but they were ordered to their feet and then shot down. The whitte [*sic*] men fared but little better. . . . I with several others tried to stop the butchery and at one time had partially succeeded[,] but Gen. Forrest ordered them shot down like dogs, and the carnage continued.⁸

Using signal phrases to integrate sources

Whenever you include a paraphrase, summary, or direct quotation of another writer's work in your paper, prepare your readers for it with introductory words called a *signal phrase*. A signal phrase names the author of the source and often provides some context for the source material.

When you write a signal phrase, choose a verb that is appropriate for the way you are using the source (see pp. 741–43). Are you providing background, explaining a concept, supporting a claim, lending authority, or refuting a belief? By choosing an appropriate verb, you can make your source's role clear. See the chart on page 751 for a list of verbs commonly used in signal phrases.

Note that *Chicago* style calls for verbs in the present tense or present perfect tense (*points out, has pointed out*) to introduce source material unless you include a date that specifies the time of the original author's writing.



Integrating sources

7	.com
	751

Chicago 63c

Using signal phrases in Chicago papers						
To avoid monotony, try to vary both the language and the place- ment of your signal phrases.						
Model signal phrases						
In the words of historian James M. McPherson, "…" ¹ As Dudley Taylor Cornish has argued, "…" ² In a letter to his wife, a Confederate soldier who witnessed the massacre wrote that "…" ³ "…," claims Benjamin Quarles. ⁴ "…," writes Albert Castel, "…" ⁵ Shelby Foote offers an intriguing interpretation: "…" ⁶						
Verbs in signal phrases						
admits	compares	insists	rejects			
agrees	confirms	notes	reports			
argues	contends	observes	responds			
asserts	declares	points out	suggests			
believes	denies	reasons	thinks			
claims	emphasizes	refutes	writes			

The first time you mention an author, use the full name: Shelby Foote argues.... When you refer to the author again, you may use the last name only: Foote raises an important question.

Marking boundaries Readers should be able to move from your own words to the words of a source without feeling a jolt. Avoid dropping quotations into the text without warning. Instead, provide clear signal phrases, usually including the author's name, to indicate the boundary between your words and the source's words. (The signal phrase is highlighted in the second example.)



www.ebook777.com

DROPPED QUOTATION

Not surprisingly, those testifying on the Union and Confederate sides recalled events at Fort Pillow quite differently. Unionists claimed that their troops had abandoned their arms and were in full retreat. "The Confederates, however, all agreed that the Union troops retreated to the river with arms in their hands."⁹

QUOTATION WITH SIGNAL PHRASE

Not surprisingly, those testifying on the Union and Confederate sides recalled events at Fort Pillow quite differently. Unionists claimed that their troops had abandoned their arms and were in full retreat. "The Confederates, however," writes historian Albert Castel, "all agreed that the Union troops retreated to the river with arms in their hands."⁹

Using signal phrases with summaries and paraphrases As with quotations, introduce most summaries and paraphrases with a signal phrase that mentions the author and places the material in the context of your own writing. Readers will then understand where the summary or paraphrase begins.

Without the signal phrase (highlighted) in the following example, readers might think that only the last sentence is being cited, when in fact the whole paragraph is based on the source.

According to Jack Hurst, official Confederate policy was that black soldiers were to be treated as runaway slaves; in addition, the Confederate Congress decreed that white Union officers commanding black troops be killed. Confederate Lieutenant General Kirby Smith went one step further, declaring that he would kill all captured black troops. Smith's policy never met with strong opposition from the Richmond government.¹⁰

Integrating statistics and other facts When you are citing a statistic or another specific fact, a signal phrase is often not necessary. In most cases, readers will understand that the citation refers to the statistic or fact (not the whole paragraph).



Chicago documentation style

.COl

753

63d

Of the 295 white troops garrisoned at Fort Pillow, 168 were taken prisoner. Black troops fared worse, with only 58 of 262 captured and most of the rest presumably killed or wounded.¹²

There is nothing wrong, however, with using a signal phrase to introduce a statistic or another fact.

Putting source material in context Readers should not have to guess why source material appears in your paper. A signal phrase can help you make the connection between your own ideas and those of another writer by setting up how a source will contribute to your paper (see 52a).

If you use another writer's words, you must explain how they relate to your point. It's a good idea to embed a quotation between sentences of your own. In addition to introducing it with a signal phrase, follow the quotation with interpretive comments that link it to your paper's argument.

QUOTATION WITH EFFECTIVE CONTEXT

In a respected biography of Nathan Bedford Forrest, Hurst suggests that the temperamental Forrest "may have ragingly ordered a massacre and even intended to carry it out—until he rode inside the fort and viewed the horrifying result" and ordered it stopped.¹⁵ While this is an intriguing interpretation of events, even Hurst would probably admit that it is merely speculation.

NOTE: When you bring other sources into a conversation about your research topic, you are synthesizing (see 55c).

63d Chicago documentation style

In history and some other humanities courses, you may be asked to use the documentation system of *The Chicago Manual of Style*, 16th ed. (Chicago: University of Chicago Press, 2010).

hackerhandbooks.com/bedhandbook

Researched writing > Exercises: Chicago papers: 63-12 to 63-19



ree e _{chicago} (s ==> www.ebook777.com

Directory to Chicago-style notes and bibliography entries

General guidelines for listing authors

- 1. One author, 757
- 2. Two or three authors, 757
- 3. Four or more authors, 757
- 4. Organization as author, 758
- 5. Unknown author, 758
- Multiple works by the same author, 758
- 7. Editor, 758
- 8. Editor with author, 758
- 9. Translator with author, 759

Books and other long works

- 10. Basic format for a book, 759
 - a. Print, 759
 - b. E-book, 759
 - c. Web (or online library), 759
- 11. Edition other than the first, 761
- 12. Volume in a multivolume work, 761
- 13. Work in an anthology, 761
- 14. Introduction, preface, foreword, or afterword, 762
- 15. Republished book, 762
- 16. Book with a title in its title, 762
- 17. Work in a series, 762
- 18. Sacred text, 762
- 19. Government document, 763
- 20. Unpublished dissertation, 763
- Published proceedings of a conference, 763
- 22. Source guoted in another source (a secondary source), 763

Articles and other short works

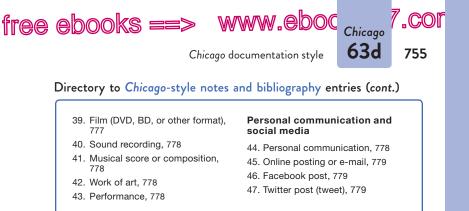
- 23. Article in a journal, 764
 - a. Print, 764
 - b. Web, 764
 - c. Database, 765
- 24. Article in a magazine, 765
 - a. Print, 765
 - b. Web, 765
 - c. Database, 767
- 25. Article in a newspaper, 769
 - a. Print, 769
 - b. Web, 769
 - c. Database, 770
- 26. Unsigned newspaper article, 770
- 27. Article with a title in its title, 770
- 28. Review, 770
- 29. Letter to the editor, 771
- 30. Article in a reference work (encyclopedia, dictionary, wiki), 771
- 31. Letter in a published collection, 771

Web sources

- 32. An entire Web site, 774
- 33. Short work from a Web site, 774
- 34. Blog post, 774
- 35. Comment on a blog post, 775

Audio, visual, and multimedia sources

- 36. Podcast, 775
- 37. Online audio or video, 775
- 38. Published or broadcast interview, 777



In *Chicago* style, superscript numbers (like this¹) in the text of the paper refer readers to notes with corresponding numbers either at the foot of the page (footnotes) or at the end of the paper (endnotes). A bibliography is often required as well; it appears at the end of the paper and gives publication information for all the works cited in the notes.

TEXT

A Union soldier, Jacob Thompson, claimed to have seen Forrest order the killing, but when asked to describe the six-foot-two general, he called him "a little bit of a man."¹²

FOOTNOTE OR ENDNOTE

12. Brian Steel Wills, A Battle from the Start: The Life of Nathan Bedford Forrest (New York: HarperCollins, 1992), 187.

BIBLIOGRAPHY ENTRY

Wills, Brian Steel. A Battle from the Start: The Life of Nathan Bedford Forrest. New York: HarperCollins, 1992.

First and later notes for a source

The first time you cite a source, the note should include publication information for that work as well as the page number for the passage you are citing.



1. Peter Burchard, One Gallant Rush: Robert Gould Shaw and His Brave Black Regiment (New York: St. Martin's, 1965), 85.

For later references to a source you have already cited, you may simply give the author's last name, a short form of the title, and the page or pages cited. A short form of the title of a book or another long work is italicized; a short form of the title of an article or another short work is put in quotation marks.

4. Burchard, One Gallant Rush, 31.

When you have two notes in a row from the same source, you may use "Ibid." (meaning "in the same place") and the page number for the second note. Use "Ibid." alone if the page number is the same.

5. Jack Hurst, Nathan Bedford Forrest: A Biography (New York: Knopf, 1993), 8.

6. Ibid., 174.

Chicago-style bibliography

A bibliography at the end of your paper lists the works you have cited in your notes; it may also include works you consulted but did not cite. See page 782 for how to construct the list; see page 788 for a sample bibliography.

NOTE: If you include a bibliography, *The Chicago Manual of Style* suggests that you shorten all notes, including the first reference to a source, as described at the top of this page. Check with your instructor, however, to see whether using an abbreviated note for a first reference to a source is acceptable.

Model notes and bibliography entries

The following models are consistent with guidelines in *The Chicago Manual of Style*, 16th ed. For each type of source, a model note appears first, followed by a model bibliography



entry. The note shows the format you should use when citing a source for the first time. For subsequent citations of a source, use shortened notes (see pp. 755–56).

Some sources on the Web, typically periodical articles, use a permanent locator called a digital object identifier (DOI). Use the DOI, when it is available, in place of a URL in your citations of sources from the Web.

When a URL or a DOI must break across lines, do not insert a hyphen or break at a hyphen if the URL or DOI contains one. Instead, break after a colon or a double slash or before any other mark of punctuation.

General guidelines for listing authors

1. One author

1. Salman Rushdie, Joseph Anton: A Memoir (New York: Random House, 2012), 135.

Rushdie, Salman. Joseph Anton: A Memoir. New York: Random House, 2012.

2. Two or three authors For a work with two or three authors, give all authors' names in both the note and the bibliography entry.

2. Bill O'Reilly and Martin Dugard, *Killing Lincoln: The Shocking Assassination That Changed America Forever* (New York: Holt, 2012), 33.

O'Reilly, Bill, and Martin Dugard. *Killing Lincoln: The Shocking Assassination That Changed America Forever.* New York: Holt, 2012.

3. Four or more authors For a work with four or more authors, in the note give the first author's name followed by "et al." (for "and others"); in the bibliography entry, list all authors' names.

3. Lynn Hunt et al., *The Making of the West: Peoples and Cultures*, 4th ed. (Boston: Bedford/St. Martin's, 2012), 541.

Hunt, Lynn, Thomas R. Martin, Barbara H. Rosenwein, R. Po-chia Hsia, and Bonnie G. Smith. *The Making of the West: Peoples and Cultures*. 4th ed. Boston: Bedford/St. Martin's, 2012.



www.ebook777.com

4. Organization as author

4. Johnson Historical Society, *Images of America: Johnson* (Charleston, SC: Arcadia Publishing, 2011), 24.

Johnson Historical Society. *Images of America: Johnson*. Charleston, SC: Arcadia Publishing, 2011.

5. Unknown author

5. The Men's League Handbook on Women's Suffrage (London, 1912), 23. The Men's League Handbook on Women's Suffrage. London, 1912.

6. Multiple works by the same author In the bibliography, arrange the entries alphabetically by title. Use six hyphens in place of the author's name in the second and subsequent entries.

Winchester, Simon. *The Alice behind Wonderland*. New York: Oxford University Press, 2011.

-----. Atlantic: Great Sea Battles, Heroic Discoveries, Titanic Storms, and a Vast Ocean of a Million Stories. New York: HarperCollins, 2010.

7. Editor

7. Teresa Carpenter, ed., *New York Diaries: 1609-2009* (New York: Modern Library, 2012), 316.

Carpenter, Teresa, ed. New York Diaries: 1609-2009. New York: Modern Library, 2012.

8. Editor with author

8. Susan Sontag, *As Consciousness Is Harnessed to Flesh: Journals and Notebooks, 1964-1980*, ed. David Rieff (New York: Farrar, Straus and Giroux, 2012), 265.

Sontag, Susan. As Consciousness Is Harnessed to Flesh: Journals and Notebooks, 1964-1980. Edited by David Rieff. New York: Farrar, Straus and Giroux, 2012.



.COF

759

Chicago 63d

Chicago documentation style

9. Translator with author

9. Richard Bidlack and Nikita Lomagin, The Leningrad Blockade, 1941-1944: A New Documentary from the Soviet Archives, trans. Marian Schwartz (New Haven: Yale University Press, 2012), 26.

Bidlack, Richard, and Nikita Lomagin. The Leningrad Blockade, 1941-1944: A New Documentary from the Soviet Archives. Translated by Marian Schwartz. New Haven: Yale University Press, 2012.

Books and other long works

Citation at a glance: Book, page 760

10. Basic format for a book

a. Print

10. Mary N. Woods, Beyond the Architect's Eve: Photographs and the American Built Environment (Philadelphia: University of Pennsylvania Press, 2009), 45.

Woods, Mary N. Beyond the Architect's Eye: Photographs and the American Built Environment. Philadelphia: University of Pennsylvania Press, 2009.

b. E-book

10. Drew Gilpin Faust, This Republic of Suffering: Death and the American Civil War (New York: Knopf, 2008), Nook edition, chap. 4.

Faust, Drew Gilpin. This Republic of Suffering: Death and the American Civil War. New York: Knopf, 2008. Nook edition.

c. Web (or online library)

10. Charles Hursthouse, New Zealand, or Zealandia, the Britain of the South (1857; Hathi Trust Digital Library, n.d.), 2:356, http://hdl .handle.net/2027/uc1.b304920.

Hursthouse, Charles. New Zealand, or Zealandia, the Britain of the South. 2 vols. 1857. Hathi Trust Digital Library, n.d. http://hdl.handle.net /2027/uc1.b304920.

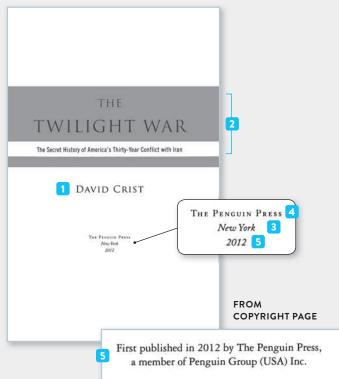
Citation at a glance

Book Chicago

To cite a print book in *Chicago* style, include the following elements:

- 1 Author(s)
- 2 Title and subtitle
- 3 City of publication
- 4 Publisher
- 5 Year of publication
- Page number(s) cited (for notes)

TITLE PAGE



NOTE

 1
 2

 1. David Crist, The Twilight War: The Secret History of America's Thirty

 Year Conflict with Iran (New York: Penguin, 2012), 354.

 BIBLIOGRAPHY

 1
 2

 Crist, David. The Twilight War: The Secret History of America's Thirty-Year

 3
 4

 5
 6

 Crist, David. The Twilight War: The Secret History of America's Thirty-Year

 3
 4

 5
 5

 Conflict with Iran. New York: Penguin, 2012.

For more on citing books in Chicago style, see items 10–18.

11. Edition other than the first

11. Josephine Donovan, *Feminist Theory: The Intellectual Traditions*, 4th ed. (New York: Continuum, 2012), 86.

12. Volume in a multivolume work If each volume has its own title, give the volume title first, followed by the volume number and the title of the entire work, as in the following examples. If the volumes do not have individual titles, give the volume and page number in the note (for example, 2:356) and the total number of volumes in the bibliography entry (see item 10c).

12. Robert A. Caro, *The Passage of Power*, vol. 4 of *The Years of Lyndon Johnson* (New York: Knopf, 2012), 198.

Caro, Robert A. *The Passage of Power*. Vol. 4 of *The Years of Lyndon Johnson*. New York: Knopf, 2012.

13. Work in an anthology

13. Janet Walsh, "Unequal in Africa: How Property Rights Can Empower Women," in *The Unfinished Revolution: Voices from the Global Fight for Women's Rights*, ed. Minky Worden (New York: Seven Stories Press, 2012), 161.

Donovan, Josephine. *Feminist Theory: The Intellectual Traditions*. 4th ed. New York: Continuum, 2012.



www.ebook777.com

Walsh, Janet. "Unequal in Africa: How Property Rights Can Empower Women." In The Unfinished Revolution: Voices from the Global Fight for Women's Rights, edited by Minky Worden, 159-66. New York: Seven Stories Press, 2012.

14. Introduction, preface, foreword, or afterword

14. Alice Walker, afterword to *The Indispensable Zinn: The Essential Writings of the "People's Historian,"* by Howard Zinn (New York: Free Press, 2012), 373.

Walker, Alice. Afterword to The Indispensable Zinn: The Essential Writings of the "People's Historian," by Howard Zinn, 371-76. New York: Free Press, 2012.

15. Republished book

15. W. S. Blatchley, A Nature Wooing at Ormond by the Sea (1902; repr., Stockbridge, MA: Hard Press, 2012), 26.

Blatchley, W. S. *A Nature Wooing at Ormond by the Sea*. 1902. Reprint, Stockbridge, MA: Hard Press, 2012.

16. Book with a title in its title Use quotation marks around any title, whether a long or a short work, within an italicized title.

16. Claudia Durst Johnson, ed., *Race in Mark Twain's "Adventures of Huckleberry Finn"* (Detroit: Greenhaven Press, 2009).

Johnson, Claudia Durst, ed. *Race in Mark Twain's "Adventures of Huckleberry Finn."* Detroit: Greenhaven Press, 2009.

17. Work in a series The series name follows the book title.

17. Lois E. Horton, *Harriet Tubman and the Fight for Freedom: A Brief History with Documents*, Bedford Series in History and Culture (Boston: Bedford/St. Martin's, 2013), 35.

Horton, Lois E. *Harriet Tubman and the Fight for Freedom: A Brief History with Documents*. Bedford Series in History and Culture. Boston: Bedford/St. Martin's, 2013.

18. Sacred text Sacred texts are usually not included in the bibliography.

18. Matt. 20:4-9 (Revised Standard Version).

18. Qur'an 18:1-3.



.COl

763

Chicago 63d

Chicago documentation style

19. Government document

19. United States Senate, Committee on Foreign Relations, Implications of the Kyoto Protocol on Climate Change: Hearing before the Committee on Foreign Relations, United States Senate, 105th Cong., 2nd sess. (Washington, DC: GPO, 1998).

United States Senate. Committee on Foreign Relations. Implications of the Kyoto Protocol on Climate Change: Hearing before the Committee on Foreign Relations, United States Senate, 105th Cong., 2nd sess. Washington, DC: GPO, 1998.

20. Unpublished dissertation

20. Stephanie Lynn Budin, "The Origins of Aphrodite" (PhD diss., University of Pennsylvania, 2000), 301-2, ProQuest (AAT 9976404).

Budin, Stephanie Lynn. "The Origins of Aphrodite." PhD diss., University of Pennsylvania, 2000. ProQuest (AAT 9976404).

For a published dissertation, italicize the title and give publication information as for a book.

21. Published proceedings of a conference Cite as a book, adding the location and dates of the conference after the title.

21. Stacev K. Sowards, Kyle Alvarado, Diana Arrieta, and Jacob Barde, eds., Across Borders and Environments: Communication and Environmental Justice in International Contexts, University of Texas at El Paso, June 25-28, 2011 (Cincinnati, OH: International Environmental Communication Association, 2012), 114.

Sowards, Stacey K., Kyle Alvarado, Diana Arrieta, and Jacob Barde, eds. Across Borders and Environments: Communication and Environmental Justice in International Contexts. University of Texas at El Paso, June 25-28, 2011. Cincinnati, OH: International Environmental Communication Association, 2012.

22. Source quoted in another source (a secondary source) Sometimes you will want to use a quotation from one source that you have found in another source. In your note and bibliography entry, cite whatever information is available about the original



source of the quotation, including a page number. Then add the words "quoted in" and give publication information for the source in which you found the words. In the following examples, author John Matteson quotes the words of Thomas Wentworth Higginson. Matteson's book includes a note with information about the Higginson book.

22. Thomas Wentworth Higginson, *Margaret Fuller Ossoli* (Boston: Houghton Mifflin, 1890), 11, quoted in John Matteson, *The Lives of Margaret Fuller* (New York: Norton, 2012), 7.

Higginson, Thomas Wentworth. *Margaret Fuller Ossoli*. Boston: Houghton Mifflin, 1890, 11. Quoted in John Matteson, *The Lives of Margaret Fuller* (New York: Norton, 2012), 7.

Articles and other short works

- Citation at a glance: Article in a journal, page 766
- Citation at a glance: Article from a database, page 768

23. Article in a journal Include the volume and issue numbers (if the journal has them) and the date; end the bibliography entry with the page range of the article. If an article in a database or on the Web shows only a beginning page, use a plus sign after the page number instead of a page range: 212+.

a. Print

23. Catherine Foisy, "Preparing the Quebec Church for Vatican II: Missionary Lessons from Asia, Africa, and Latin America, 1945-1962," *Historical Studies* 78 (2012): 8.

Foisy, Catherine. "Preparing the Quebec Church for Vatican II: Missionary Lessons from Asia, Africa, and Latin America, 1945-1962." *Historical Studies* 78 (2012): 7-26.

b. Web Give the DOI if the article has one; if there is no DOI, give the URL for the article. For unpaginated articles on the Web, you may include in your note a locator, such as a numbered paragraph or a heading from the article.



23. Anne-Lise François, "Flower Fisting," *Postmodern Culture* 22, no. 1 (2011), doi:10.1353/pmc.2012.0004.

François, Anne-Lise. "Flower Fisting." Postmodern Culture 22, no. 1 (2011). doi:10.1353/pmc.2012.0004.

c. Database Give one of the following pieces of information from the database listing, in this order of preference: a DOI for the article; or the name of the database and the article number, if any; or a "stable" or "persistent" URL for the article.

23. Patrick Zuk, "Nikolay Myaskovsky and the Events of 1948," Music and Letters 93, no. 1 (2012): 61, Project Muse.

24. Article in a magazine Give the month and year for a monthly publication; give the month, day, and year for a weekly publication. End the bibliography entry with the page range of the article. If an article in a database or on the Web shows only a beginning page, use a plus sign after the page number instead of a page range: 212+.

a. Print

24. Alan Lightman, "Our Place in the Universe: Face to Face with the Infinite," *Harper's*, December 2012, 34.

Lightman, Alan. "Our Place in the Universe: Face to Face with the Infinite." *Harper's*, December 2012, 33-38.

b. Web If no DOI is available, include the URL for the article.

24. James Verini, "The Tunnels of Gaza," *National Geographic*, December 2012, http://ngm.nationalgeographic.com/2012/12/gaza-tunnels /verini-text.

Verini, James. "The Tunnels of Gaza." National Geographic, December 2012. http://ngm.nationalgeographic.com/2012/12/gaza-tunnels/verini-text.

(continued on p. 767)

Zuk, Patrick. "Nikolay Myaskovsky and the Events of 1948." *Music and Letters* 93, no. 1 (2012): 61. Project Muse.

Citation at a glance

Article in a journal Chicago

To cite an article in a print journal in *Chicago* style, include the following elements:

1 Author(s)

TITLE PAGE OF

- 2 Title and subtitle of article
- 3 Title of journal
- 4 Volume and issue numbers
- 5 Year of publication
- 6 Page number(s) cited (for notes); page range of article (for bibliography)

FIRST PAGE OF ARTICLE




Work, Family, and the Eighteenth-Century History of a Middle Class in the American South

By Emma Hart 1

The Journal of SOUTHERN HISTORY 4 VOLUME LXXVIII 5 AUGUST 2012 NUMBER 3 Contents Work, Family, and the Eighteenth-Century History of a 2 Middle Class in the American South Bv Emma Hart 551 6 A Twice Sacred Circle: Women, Evangelicalism, and Honor in the Deep South, 1784-1860 By Robert Elder 579 The Free Black Experience in Antebellum Wilmington, North Carolina: Refining Generalizations about Race Relations By Richard C. Rohrs 615 Looking the Thing in the Face: Slavery, Race, and the Commemorative Landscape in Charleston, South Carolina, 1865-2010 By Blain Roberts and Ethan J. Kytle 639 Book Reviews 685 Historical News and Notices 794 COPYRIGHT © 2012 BY THE SOUTHERN HISTORICAL ASSOCIATION Printed by The Sheridan Press, Hanover, Pennsylvania

ITA WYATT APPEARED BEFORE equity in Charleston District, ount of her married life, which years earlier, when she took The daughter of a blacksmith, of Charleston from childhood, nineteenth century, her experihistorical record as those of so fith her husband at the head of se first federal census not as an deed, the sole records of her meticiary in her father's 1767 which the documents are now ister. Yet, in her lengthy testirict Chancery Court, the course extraordinary detail. Violetta ss from their marriage through ring the American Revolution, naging a household.1

where First Census of the United States U.C., (1908), 39: Will of Lanses Lingard, par of Charleston County Wills (South Charleston, S.C.). The case of Mary illum Brishane, September 23, 1771, is in Carolian under the royal government, ed. Records of the Court of Charleston, S.Bas. The case of Eserations of the South State Court of Charleston, S.Bas. The case of Eserations of the South State Court of Charleston, S.Bas. The case of Eserations of the South State Court of Charleston, S.Bas. The case of Eserations of the South State Court of Charleston, S.Bas. The case of Eserations of the South State Court of Charleston, S.Bas. The case of Eseration of the South State Court of Charleston, S.Bas. The Charleston and S.Bas. The Court of Charleston, S.Bas. The Court of Charleston, S.Bas. The Charleston and S.Bas. The Charle



For more on citing articles in Chicago style, see items 23-25.

24. Article in a magazine (cont.)

c. Database Give one of the following from the database listing, in this order of preference: a DOI for the article; or the name of the database and the article number, if any; or a "stable" or "persistent" URL for the article.

24. Ron Rosenbaum, "The Last Renaissance Man," *Smithsonian*, November 2012, 40, OmniFile Full Text Select (83097302).

Rosenbaum, Ron. "The Last Renaissance Man." *Smithsonian*, November 2012, 39-44. OmniFile Full Text Select (83097302).

767

Citation at a glance

Article from a database Chicago

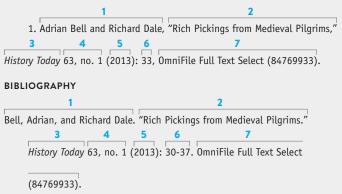
To cite an article from a database in *Chicago* style, include the following elements:

- 1 Author(s)
- 2 Title and subtitle of article
- 3 Title of journal
- 4 Volume and issue numbers
- 5 Year of publication
- 6 Page number(s) cited (for notes); page range of article (for bibliography)
- DOI; or database name and article number; or "stable" or "persistent" URL for article

Searching: OmniFile Full Text Select (H.W. Wilson) | Choose Databases IN "History Today" AND DT 20130101 in Select a Field (optional) Search Clear . AND 💌 . in Select a Field (optional) AND 💌 in Select a Field (optional) . Add Row Basic Search | Advanced Search | Visual Search | Search History Result List Refine Search & 3 of 47 P Rich Pickings from Medieval Pilgrims. 2 Detailed Record Authors: Bell, Adrian¹ Check Article Linker for this item's Dale, Richard² availability. Check Source: History Today; Jan2013, Vol. 63 Issue 1, p30-37, 8p Article Linker for more information Document Type: Article Subjects: Europe; Christian pilgrims & pilgrimages -- History; Church history -- Middle Ages, 600-1500; C space; Christian saints; Miracles; Indulgences; Europe -- Church history -- 600-1500 Abstract: The article disc usses historical accounts of Medieval pilgrims and pilgrimages to holy shrines o ains marketed their miracles to the publ Authors: Bell, Adrian¹ e plenary indulgences, additional indulge and books issued listing indulgences offe Dale, Richard² 4 6 e the tomb of Saint Thomas Becket at remains of Sainte Foy at Le Puy, France. Source: History Today; Jan2013, Vol. 63 Issue 1, p30-37, 8p CMA Centre, Henley Business School, Un ersity of Southampton Full Text Word 3892 Count ISSN: 00182753 Accession Number: 84769933 Database: OmniFile Full Text Select (H.W. Wilson) Accession Number: 84769933 Database: OmniFile Full Text Select (H.W. Wilson)

DATABASE RECORD

NOTE



For more on citing articles from databases in Chicago style, see items 23-25.

25. Article in a newspaper Page numbers are not necessary; a section letter or number, if available, is sufficient.

a. Print

25. Alissa J. Rubin, "A Pristine Afghan Prison Faces a Murky Future," New York Times, December 18, 2012, sec. A.

Rubin, Alissa J. "A Pristine Afghan Prison Faces a Murky Future." New York Times, December 18, 2012, sec. A.

b. Web Include the URL for the article; if the URL is very long, use the URL for the newspaper's home page. Omit page numbers, even if the source provides them.

25. David Brown, "New Burden of Disease Study Shows World's People Living Longer but with More Disability," *Washington Post*, December 13, 2012, http://www.washingtonpost.com/.

Brown, David. "New Burden of Disease Study Shows World's People Living Longer but with More Disability." Washington Post, December 13, 2012. http://www.washingtonpost.com/.

(continued on p. 770)

www.ebook777.com

769



c. Database Give one of the following from the database listing, in this order of preference: a DOI for the article; or the name of the database and the number assigned by the database; or a "stable" or "persistent" URL for the article.

25. "Safe in Sioux City at Last: Union Pacific Succeeds in Securing Trackage from the St. Paul Road," *Omaha Daily Herald*, May 16, 1889, America's Historical Newspapers.

"Safe in Sioux City at Last: Union Pacific Succeeds in Securing Trackage from the St. Paul Road." *Omaha Daily Herald*, May 16, 1889. America's Historical Newspapers.

26. Unsigned newspaper article In the note, begin with the title of the article. In the bibliography entry, begin with the title of the newspaper.

26. "Rein in Charter Schools," *Chicago Sun-Times*, December 13, 2012, http://www.suntimes.com/.

Chicago Sun-Times. "Rein in Charter Schools." December 13, 2012. http:// www.suntimes.com/.

27. Article with a title in its title Use italics for titles of long works such as books and for terms that are normally italicized. Use single quotation marks for titles of short works and terms that would otherwise be placed in double quotation marks.

27. Karen Garner, "Global Gender Policy in the 1990s: Incorporating the 'Vital Voices' of Women," *Journal of Women's History* 24, no. 4 (2012): 130.

Garner, Karen. "Global Gender Policy in the 1990s: Incorporating the Vital Voices' of Women." *Journal of Women's History* 24, no. 4 (2012): 121-48.

28. Review If the review has a title, provide it immediately following the author of the review.

28. David Denby, "Dead Reckoning," review of *Zero Dark Thirty*, directed by Kathryn Bigelow, *New Yorker*, December 24/31, 2012, 130.

Denby, David. "Dead Reckoning." Review of Zero Dark Thirty, directed by Kathryn Bigelow. New Yorker, December 24/31, 2012, 130-32.



Chicago documentation style

,COF

28. David Eggleton, review of Stalking Nabokov, by Brian Boyd, New Zealand Listener, December 13, 2012, http://www.listener.co.nz/culture /books/stalking-nabokov-by-brian-boyd-review/.

Eggleton, David. Review of Stalking Nabokov, by Brian Boyd. New Zealand *Listener*, December 13, 2012. http://www.listener.co.nz/culture/books /stalking-nabokov-by-brian-boyd-review/.

29. Letter to the editor Do not use the letter's title, even if the publication gives one.

29. Andy Bush, letter to the editor, *Economist*, December 15, 2012, http://www.economist.com/.

30. Article in a reference work (encyclopedia, dictionary, wiki) Reference works such as encyclopedias do not require publication information and are usually not included in the bibliography. The abbreviation "s.v." is for the Latin sub verbo ("under the word").

30. Encyclopaedia Britannica, 15th ed., s.v. "Monroe Doctrine."

30. Wikipedia, s.v. "James Monroe," last modified December 19, 2012, http://en.wikipedia.org/wiki/James_Monroe.

30. Bryan A. Garner, Garner's Modern American Usage, 3rd ed. (Oxford: Oxford University Press, 2009), s.v. "brideprice."

Garner, Bryan A. Garner's Modern American Usage. 3rd ed. Oxford: Oxford University Press, 2009.

31. Letter in a published collection Use the day-month-year form for the date of the letter. If the letter writer's name is part of the book title, begin the note with only the last name but begin the bibliography entry with the full name.

Citation at a glance: Letter in a published collection, page 772

31. Dickens to Thomas Beard, 1 June 1840, in The Selected Letters of Charles Dickens, ed. Jenny Hartley (New York: Oxford University Press, 2012), 65.

Dickens, Charles. The Selected Letters of Charles Dickens. Edited by Jenny Hartley. New York: Oxford University Press, 2012.

Bush, Andy. Letter to the editor. Economist, December 15, 2012. http://www .economist.com/.

Citation at a glance


Letter in a published collection Chicago

To cite a letter in a published collection in *Chicago* style, include the following elements:

- 1 Author of letter
- 2 Recipient of letter
- 3 Date of letter
- 4 Title of collection
- 5 Editor of collection

- 6 City of publication
- 7 Publisher
- 8 Year of publication
- 9 Page number(s) cited (for notes); page range of letter (for bibliography)

TITLE PAGE







www.ebook777.com

Web sources

For most Web sites, include an author if a site has one, the title of the site, the sponsor, the date of publication or the modified (update) date, and the site's URL. Do not italicize a Web site title unless the site is an online book or periodical. Use quotation marks for the titles of sections or pages in a Web site. If a site does not have a date of publication or a modified date, give the date you accessed the site ("accessed January 3, 2013").

32. An entire Web site

32. Chesapeake and Ohio Canal National Historical Park, National Park Service, last modified November 25, 2012, http://www.nps.gov/choh/index .htm.

Chesapeake and Ohio Canal National Historical Park. National Park Service. Last modified November 25, 2012. http://www.nps.gov/choh/index .htm.

33. Short work from a Web site

Citation at a glance: Primary source from a Web site, page 776

33. Dan Archer, "Using Illustrated Reportage to Cover Human Trafficking in Nepal's Brick Kilns," Poynter, last modified December 18, 2012, http://www.poynter.org/.

Archer, Dan. "Using Illustrated Reportage to Cover Human Trafficking in Nepal's Brick Kilns." Poynter, last modified December 18, 2012. http:// www.poynter.org/.

34. Blog post Treat as a short work from a Web site (see item 33), but italicize the name of the blog. Insert "blog" in parentheses after the name if the word *blog* is not part of the name. If the blog is part of a larger site (such as a newspaper's or an organization's site), add the title of the site after the blog title. Do not list the blog post in the bibliography; but if you cite the blog frequently in your paper, you may give a bibliography entry for the entire blog.



Chicago documentation style

.COl

Chicago 63d

34. Gregory LeFever, "Skull Fraud 'Created' the Brontosaurus," Ancient Tides (blog), December 16, 2012, http://ancient-tides.blogspot .com/2012/12/skull-fraud-created-brontosaurus.html.

LeFever, Gregory. Ancient Tides (blog). http://ancient-tides.blogspot.com/.

35. Comment on a blog post In the bibliography entry here, the blog is given by title only because the blog has many contributors, not a single author.

35. Didomyk, comment on B.C., "A New Spokesman," *Pomegranate: The Middle East* (blog), *Economist*, December 18, 2012, http://www.economist .com/blogs/pomegranate/2012/12/christians-middle-east.

Pomegranate: The Middle East (blog). Economist. http://www.economist.com /blogs/pomegranate/.

Audio, visual, and multimedia sources

36. Podcast Treat as a short work from a Web site (see item 33), including the following, if available: the name of the author, speaker, or host; the title of the podcast, in quotation marks; an identifying number, if any; the title of the site on which it appears; the sponsor of the site; and the URL. Identify the type of podcast or file format; before the URL, give the date of posting or your date of access.

36. Peter Limb, "Economic and Cultural History of the Slave Trade in Western Africa," Episode 69, Africa Past and Present, African Online Digital Library, podcast audio, December 12, 2012, http://afripod.aodl.org/.

Limb, Peter. "Economic and Cultural History of the Slave Trade in Western Africa." Episode 69. Africa Past and Present. African Online Digital Library. Podcast audio. December 12, 2012. http://afripod.aodl.org/.

37. Online audio or video Cite as a short work from a Web site (see item 33). If the source is a downloadable file, identify the file format or medium before the URL.

37. Tom Brokaw, "Global Warming: What You Need to Know," Discovery Channel, January 23, 2012, http://www.youtube.com/watch?v=xcVwLrAavyA.

Brokaw, Tom. "Global Warming: What You Need to Know." Discovery Channel, January 23, 2012. http://www.youtube.com/watch?v=xcVwLrAavyA.

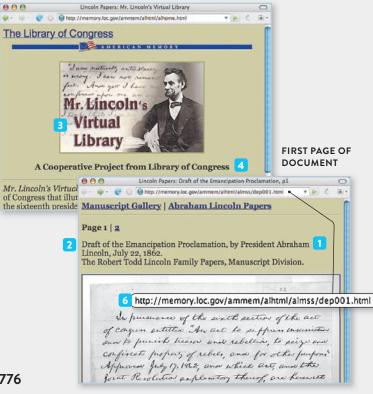
Citation at a glance

Primary source from a Web site Chicago

To cite a primary source (or any other document) from a Web site in Chicago style, include as many of the following elements as are available:

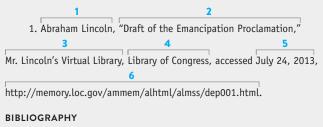
- 1 Author(s)
- 2 Title of document
- 3 Title of site
- 4 Sponsor of site

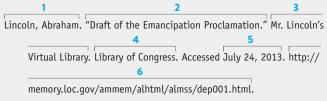
- Publication date or 5 modified date; date of access (if no publication date)
- 6 URL of document page



WEB SITE HOME PAGE

NOTE





For more on citing documents from Web sites in Chicago style, see item 33.

38. Published or broadcast interview

38. Jane Goodall, interview by Suza Scalora, *Origin*, n.d., http://www .originmagazine.com/2012/12/07/dr-jane-goodall-interview-with-suza-scalora.

Goodall, Jane. Interview by Suza Scalora. Origin, n.d. http://www.originmagazine .com/2012/12/07/dr-jane-goodall-interview-with-suza-scalora.

38. Julian Castro and Joaquin Castro, interview by Charlie Rose, *Charlie Rose Show*, WGBH, Boston, December 17, 2012.

Castro, Julian, and Joaquin Castro. Interview by Charlie Rose. *Charlie Rose Show*. WGBH, Boston, December 17, 2012.

39. Film (DVD, BD, or other format)

39. *Argo*, directed by Ben Affleck (Burbank, CA: Warner Bros. Pictures, 2012).

Argo. Directed by Ben Affleck. Burbank, CA: Warner Bros. Pictures, 2012.

(continued on p. 778)

www.ebook777.com

777

www.ebook777.com

Chicago papers

39. The Dust Bowl, directed by Ken Burns (Washington, DC: PBS, 2012), DVD.

The Dust Bowl. Directed by Ken Burns. Washington, DC: PBS, 2012. DVD.

40. Sound recording

ree e _{Chicago} (S = 63d

778

40. Gustav Holst, The Planets, Royal Philharmonic Orchestra, conducted by André Previn, Telarc 80133, compact disc.

Holst, Gustav. The Planets. Royal Philharmonic Orchestra. Conducted by André Previn. Telarc 80133, compact disc.

41. Musical score or composition

41. Antonio Vivaldi, L'Estro armonico, op. 3, ed. Eleanor Selfridge-Field (Mineola, NY: Dover, 1999).

Vivaldi, Antonio. L'Estro armonico, op. 3. Edited by Eleanor Selfridge-Field. Mineola, NY: Dover, 1999.

42. Work of art

42. Aaron Siskind, Untitled (The Most Crowded Block), gelatin silver print, 1939, Kemper Museum of Contemporary Art, Kansas City, MO.

Siskind, Aaron. Untitled (The Most Crowded Block). Gelatin silver print, 1939. Kemper Museum of Contemporary Art, Kansas City, MO.

43. Performance

43. Jackie Sibblies Drury, Social Creatures, directed by Curt Columbus, Trinity Repertory Company, Providence, RI, March 15, 2013.

Drury, Jackie Sibblies. Social Creatures. Directed by Curt Columbus. Trinity Repertory Company, Providence, RI, March 15, 2013.

Personal communication and social media

44. Personal communication Personal communications are not included in the bibliography.

44. Sara Lehman, e-mail message to author, August 13, 2012.



45. Online posting or e-mail If an online posting has been archived, include a URL. E-mails that are not part of an online discussion are treated as personal communication (see item 44). Online postings and e-mails are not included in the bibliography.

45. Ruth E. Thaler-Carter to Copyediting-L discussion list, December 18, 2012, https://list.indiana.edu/sympa/arc/copyediting-l.

46. Facebook post Facebook posts are not included in the bibliography.

46. US Department of Housing and Urban Development's Facebook page, accessed October 15, 2012, http://www.facebook.com/HUD.

47. Twitter post (tweet) Tweets are not included in the bibliography.

47. National Geographic's Twitter feed, accessed December 18, 2012, https://twitter.com/NatGeo.

63e Chicago manuscript format

The following guidelines for formatting a *Chicago*-style paper and preparing its endnotes and bibliography are based on *The Chicago Manual of Style*, 16th ed. (Chicago: University of Chicago Press, 2010). For pages from a sample paper, see 63f.

Formatting the paper

Font If your instructor does not require a specific font, choose one that is standard and easy to read (such as Times New Roman).

Title page Include the full title of your paper, your name, the course title, the instructor's name, and the date. See page 783 for a sample title page.

Pagination Using arabic numerals, number the pages in the upper right corner. Do not number the title page but count it



in the manuscript numbering; that is, the first page of the text will be numbered 2. Depending on your instructor's preference, you may also use a short title or your last name before the page numbers to help identify pages.

Margins, line spacing, and paragraph indents Leave margins of at least one inch at the top, bottom, and sides of the page. Double-space the body of the paper, including long quotations that have been set off from the text. (For line spacing in notes and the bibliography, see p. 782.) Left-align the text.

Indent the first line of each paragraph one-half inch from the left margin.

Capitalization, italics, and quotation marks In titles of works, capitalize all words except articles (*a*, *an*, *the*), prepositions (*at*, *from, between*, and so on), coordinating conjunctions (*and, but, or*, *nor, for, so, yet*), and *to* and *as*—unless the word is first or last in the title or subtitle. Follow these guidelines in your paper even if the title is styled differently in the source.

Lowercase the first word following a colon even if the word begins a complete sentence. When the colon introduces a series of sentences or questions, capitalize the first word in all sentences in the series, including the first.

Italicize the titles of books and other long works. Use quotation marks around the titles of periodical articles, short stories, poems, and other short works.

Long quotations You can choose to set off a long quotation of five to ten typed lines by indenting the entire quotation one-half inch from the left margin. (Always set off quotations of ten or more lines.) Double-space the quotation; do not use quotation marks and do not add extra space above or below it. (See p. 785 for a long quotation in the text of a paper; see also pp. 749–50.)

Visuals *Chicago* classifies visuals as tables and figures (graphs, drawings, photographs, maps, and charts). Keep visuals as simple as possible.



Label each table with an arabic numeral (Table 1, Table 2, and so on) and provide a clear title that identifies the table's subject. The label and the title should appear on separate lines above the table, flush left. For a table that you have borrowed or adapted, give its source in a note like this one, below the table:

Source: Edna Bonacich and Richard P. Appelbaum, *Behind the Label* (Berkeley: University of California Press, 2000), 145.

For each figure, place a label and a caption below the figure, flush left. The label and caption need not appear on separate lines. The word "Figure" may be abbreviated to "Fig."

In the text of your paper, discuss the most significant features of each visual. Place visuals as close as possible to the sentences that relate to them unless your instructor prefers that visuals appear in an appendix.

URLs and DOIs When a URL or DOI (digital object identifier) must break across lines, do not insert a hyphen or break at a hyphen. Instead, break after a colon or a double slash or before any other mark of punctuation. If your word processing program automatically turns URLs into links (by underlining them and changing the color), turn off this feature.

Headings *Chicago* does not provide guidelines for the use of headings in student papers. If you would like to insert headings in a long essay or research paper, check first with your instructor. See pages 784 and 786 for typical placement and formatting of headings in a *Chicago*-style paper.

Preparing the endnotes

Begin the endnotes on a new page at the end of the paper. Center the title "Notes" about one inch from the top of the page, and number the pages consecutively with the rest of the paper. See page 787 for an example.



Indenting and numbering Indent the first line of each note onehalf inch from the left margin; do not indent additional lines in the note. Begin the note with the arabic numeral that corresponds to the number in the text. Put a period after the number.

Line spacing Single-space each note and double-space between notes (unless your instructor prefers double-spacing throughout).

Preparing the bibliography

Typically, the notes in *Chicago*-style papers are followed by a bibliography, an alphabetically arranged list of all the works cited or consulted. Center the title "Bibliography" about one inch from the top of the page. Number bibliography pages consecutively with the rest of the paper. See page 788 for a sample bibliography.

Alphabetizing the list Alphabetize the bibliography by the last names of the authors (or editors); when a work has no author or editor, alphabetize it by the first word of the title other than *A*, *An*, or *The*.

If your list includes two or more works by the same author, arrange the entries alphabetically by title. Then use six hyphens instead of the author's name in all entries after the first. (See item 6 on p. 758.)

Indenting and line spacing Begin each entry at the left margin, and indent any additional lines one-half inch. Single-space each entry and double-space between entries (unless your instructor prefers double-spacing throughout).


63f Sample pages from a Chicago research paper

Following are pages from a research paper by Ned Bishop, a student in a history class. Bishop used *Chicago*-style endnotes, bibliography, and manuscript format.

hackerhandbooks.com/bedhandbook

C Researched writing > Sample student writing

> Bishop, "The Massacre at Fort Pillow: Holding Nathan Bedford Forrest Accountable" (research)



www.ebook777.com

Chicago papers

Bishop 2

Although Northern newspapers of the time no doubt exaggerated some of the Confederate atrocities at Fort Pillow, most modern sources agree that a massacre of Union troops took place there on April 12, 1864. It seems clear that Union soldiers, particularly black soldiers, were killed after they had stopped fighting or had surrendered or were being held prisoner. Less clear is the role played by Major General Nathan Bedford Forrest in leading his troops. Although we will never know whether Forrest directly ordered the massacre, evidence suggests that he was responsible for it.

Thesis asserts Bishop's main point.

tree e _{Chicago} (S i

784

63f

Headings, centered, help readers follow the organization. What happened at Fort Pillow?

Fort Pillow, Tennessee, which sat on a bluff overlooking the Mississippi River, had been held by the Union for two years. It was garrisoned by 580 men, 292 of them from United States Colored Heavy and Light Artillery regiments, 285 from the white Thirteenth Tennessee Cavalry. Nathan Bedford Forrest commanded about 1,500 troops.¹

Statistics are cited troops.¹ with an endnote.

The Confederates attacked Fort Pillow on April 12, 1864, and had virtually surrounded the fort by the time Forrest arrived on the battlefield. At 3:30 p.m., Forrest demanded the surrender of the Union forces, sending in a message of the sort he had used before: "The conduct of the officers and men garrisoning Fort Pillow has been such as to entitle them to being treated as prisoners of war. . . . Should my demand be refused, I cannot be responsible for the fate of your command."² Union Major William Bradford, who had replaced Major Booth, killed earlier by sharpshooters, asked for an hour to consider the demand. Forrest, worried that vessels in the river were bringing in more troops, "shortened the time to twenty minutes."³ Bradford refused to surrender, and Forrest quickly ordered the attack.

Quotation is cited with an endnote.

The Confederates charged to the fort, scaled the parapet, and fired on the forces within. Victory came quickly, with the Union forces



Sample Chicago research paper

Bishop 3

Chicago 63f

running toward the river or surrendering. Shelby Foote describes the scene like this:

Some kept going, right on into the river, where a number drowned and the swimmers became targets for marksmen on the bluff. Others, dropping their guns in terror, ran back toward the Confederates with their hands up, and of these some were spared as prisoners, while others were shot down in the act of surrender.4

In his own official report, Forrest makes no mention of the massacre. He does make much of the fact that the Union flag was not lowered by the Union forces, saying that if his own men had not taken down the flag, "few, if any, would have survived unhurt another volley."⁵ However, as Jack Hurst points out and Forrest must have known, in this twenty-minute battle, "Federals running for their lives had little time to concern themselves with a flag."6

The federal congressional report on Fort Pillow, which charged the Confederates with appalling atrocities, was strongly criticized by Southerners. Respected writer Shelby Foote, while agreeing that the report was "largely" fabrication, points out that the "casualty figures . . . indicated strongly that unnecessary killing had occurred."⁷ In an important article, John Cimprich and Robert C. Mainfort Jr. argue that the most trustworthy evidence is that written within about ten days of the battle, before word of the congressional primary sources. hearings circulated and Southerners realized the extent of Northern outrage. The article reprints a group of letters and newspaper sources written before April 22 and thus "untainted by the political overtones the controversy later assumed."8 Cimprich and Mainfort conclude that these sources "support the case for the occurrence of a massacre" but that Forrest's role remains "clouded" because of inconsistencies in testimony.9

Long guotation is set off from text by indenting. Quotation marks are omitted.

Bishop uses a primary source as well as secondary sources.

Quotation is introduced with a signal phrase.

Bishop draws attention to an article that reprints

www.ebook777.com

785

.COM



Chicago papers

Bishop 4

Did Forrest order the massacre?

Topic sentence states the main idea for this section.

786

63f

Writer presents a balanced view of the evidence. We will never really know whether Forrest directly ordered the massacre, but it seems unlikely. True, Confederate soldier Achilles Clark, who had no reason to lie, wrote to his sisters that "I with several others tried to stop the butchery . . . but Gen. Forrest ordered them [Negro and white Union troops] shot down like dogs, and the carnage continued."¹⁰ But it is not clear whether Clark heard Forrest giving the orders or was just reporting hearsay. Many Confederates had been shouting "No quarter! No quarter!" and, as Shelby Foote points out, these shouts were "thought by some to be at Forrest's command."¹¹ A Union soldier, Jacob Thompson, claimed to have seen Forrest order the killing, but when asked to describe the six-foot-two general, he called him "a little bit of a man."¹²

Perhaps the most convincing evidence that Forrest did not order the massacre is that he tried to stop it once it had begun. Historian Albert Castel quotes several eyewitnesses on both the Union and Confederate sides as saying that Forrest ordered his men to stop firing.¹³ In a letter to his wife three days after the battle, Confederate soldier Samuel Caldwell wrote that "if General Forrest had not run between our men & the Yanks with his pistol and sabre drawn not a man would have been spared."¹⁴

In a respected biography of Nathan Bedford Forrest, Hurst suggests that the temperamental Forrest "may have ragingly ordered a massacre and even intended to carry it out—until he rode inside the fort and viewed the horrifying result" and ordered it stopped.¹⁵ While this is an intriguing interpretation of events, even Hurst would probably admit that it is merely speculation.

Can Forrest be held responsible for the massacre? Even assuming that Forrest did not order the massacre, he can still be held accountable for it. That is because he created an

Topic sentence for this section reinforces the thesis.



Sample Chicago research paper

787

Chicago 63f

.COM

Bishop 7 Notes begin on a new page. Notes 1. John Cimprich and Robert C. Mainfort Jr., eds., "Fort First line of each note is indented 1/2". Pillow Revisited: New Evidence about an Old Controversy." Civil War Note number is History 28, no. 4 (1982): 293-94. followed by a 2. Quoted in Brian Steel Wills, A Battle from the Start: The Life period. Authors' names are not of Nathan Bedford Forrest (New York: HarperCollins, 1992), 182. inverted. 3. Ibid., 183. 4. Shelby Foote, The Civil War, a Narrative: Red River to Notes are single-Appomattox (New York: Vintage, 1986), 110. spaced, with double-spacing 5. Nathan Bedford Forrest, "Report of Maj. Gen. Nathan B. between notes. Forrest, C.S. Army, Commanding Cavalry, of the Capture of Fort (Some instructors Pillow," Shotgun's Home of the American Civil War, accessed March 6, may prefer double-spacing 2012, http://www.civilwarhome.com/forrest.htm. throughout.) 6. Jack Hurst, Nathan Bedford Forrest: A Biography (New York: Knopf, 1993), 174. 7. Foote, Civil War, 111. 8. Cimprich and Mainfort, "Fort Pillow," 295. Last names and title refer to an earlier 9. Ibid., 305. note by the same authors. 10. Ibid., 299. 11. Foote, Civil War, 110. 12. Quoted in Wills, Battle from the Start, 187. Writer cites an indirect source: 13. Albert Castel, "The Fort Pillow Massacre: A Fresh words quoted in Examination of the Evidence," Civil War History 4, no. 1 (1958): 44-45. another source. 14. Cimprich and Mainfort, "Fort Pillow," 300. 15. Hurst, Nathan Bedford Forrest, 177. 16. Ibid. 17. Dudley Taylor Cornish, The Sable Arm: Black Troops in the Union Army, 1861-1865 (Lawrence: University Press of Kansas, 1987), 175.



63f Chicago papers

788

Bibliography begins on a new page.	Bishop 9
	Bibliography
Entries are alphabetized by authors' last names.	Castel, Albert. "The Fort Pillow Massacre: A Fresh Examination of the Evidence." <i>Civil War History</i> 4, no. 1 (1958): 37-50.
	Cimprich, John, and Robert C. Mainfort Jr., eds. "Fort Pillow Revisited: New Evidence about an Old Controversy." <i>Civil War History</i> 28, no. 4 (1982): 293-306.
First line of entry is at left margin; additional lines are indented ½".	Cornish, Dudley Taylor. <i>The Sable Arm: Black Troops in the Union Army,</i> 1861-1865. Lawrence: University Press of Kansas, 1987.
	Foote, Shelby. <i>The Civil War, a Narrative: Red River to Appomattox</i> . New York: Vintage, 1986.
	Forrest, Nathan Bedford. "Report of Maj. Gen. Nathan B. Forrest, C.S. Army, Commanding Cavalry, of the Capture of Fort Pillow." Shotgun's Home of the American Civil War. Accessed March 6, 2012. http://www.civilwarhome.com/forrest.htm.
Entries are single- spaced, with double-spacing between entries. (Some instructors may prefer double-spacing throughout.)	Hurst, Jack. Nathan Bedford Forrest: A Biography. New York: Knopf, 1993.
	McPherson, James M. Battle Cry of Freedom: The Civil War Era. New York: Oxford University Press, 1988.
	Wills, Brian Steel. A Battle from the Start: The Life of Nathan Bedford Forrest. New York: HarperCollins, 1992.

PART XI

Writing in the Disciplines

- 64 Learning to write in a discipline 790
- 65 Approaching writing assignments in the disciplines 797

789



College courses expose you to the thinking of scholars in many disciplines, such as those within the humanities (literature, music, art), the social sciences (psychology, anthropology, sociology), and the sciences (biology, physics, chemistry). No matter what you study, you will be asked to write for a variety of audiences in a variety of formats. In a criminal justice course, for example, you may be asked to write a policy memo or a legal brief; in a nursing course, you may be asked to write a case study or a practice paper. To write in these courses is to think like a criminologist or a nurse and to engage in the debates of the discipline.

64

Learning to write in a discipline

Writing in any discipline provides the opportunity to practice the methods used by its scholars. Each field has its own questions, preferred types of evidence, language uses, and citation conventions, but all disciplines share certain expectations for good writing. Becoming a college writer means being able to reflect on earlier lessons learned about writing and to apply these lessons to the writing you are doing in any college course.

64a Find commonalities across disciplines.

If you understand the features that are common to writing in all disciplines, you will have an easier time sorting out the unique aspects of writing in a particular field.


In every discipline, scholars write about texts. For example, in the humanities scholars write about texts such as novels, poems, paintings, and music. In the social sciences, texts



Questions writers in a discipline ask

include journal articles, case studies, and reports on experiments. In the sciences, researchers write about data taken from reports that other researchers have published and about data drawn from site surveys and laboratory experiments.

A good paper in any field needs to communicate the writer's purpose to an audience and to explore an engaging question about a subject. Effective writers make an argument and support their claims with evidence. Writers in most fields show readers the thesis they're developing (or, in the sciences, the hypothesis they're testing) and how they counter the objections of other



wid 64b

, COM

791

- Communicating a purpose: 1a
- Determining your audience: 1a
- Asking an academic question: 64b
- Making and supporting a claim: 6f–6h
- Citing sources: 56 (MLA), 61 (APA), 63d (Chicago)

writers. In some fields, such as nursing and business, writers do not always state an explicit claim but still communicate a clear purpose and use evidence to support their ideas. All disciplines require writers to document where they found their evidence and from whom they borrowed ideas.

64b Recognize the questions that writers in a discipline ask.

Disciplines are characterized by the kinds of questions their scholars attempt to answer. Social scientists, who analyze human behavior, might ask about the factors that cause people to act in certain ways. Humanities scholars interpret texts within their cultural contexts; they ask questions about the society at the time a text was written or about the connections between an author's life and work. Historians, who seek an understanding of the past, ask questions about the causes and effects of events and about connections between current and past events. Scientists collect data and ask questions to help them interpret the data.



One way to understand how disciplines ask different questions is to look at assignments on the same topic in various fields. Many disciplines, for example, might be interested in the subject of disasters. The following are some questions that writers in different fields might ask about this subject.

EDUCATION	Should the elementary school curriculum teach students how to cope in disaster situations?
FILM	How has the disaster film genre changed since the advent of computer-generated imagery (CGI) in the early 1970s?
HISTORY	How did the formation of the American Red Cross change this country's approach to natural disasters?
ENGINEERING	What recent innovations in levee design are most promising and most likely to prevent disaster?
PSYCHOLOGY	What are the most effective ways to identify and treat post-traumatic stress disorder (PTSD) in disaster survivors?

The questions you ask in any discipline will form the basis of the thesis for your writing. The questions themselves don't communicate a central idea, but they may lead you to one. For an education paper, for example, you might begin with the question "Should the elementary school curriculum teach students how to cope in disaster situations?" After considering the issues involved, you might draft the following thesis.

School systems should adopt age-appropriate curriculum units that introduce children to the risks of natural and human-made disasters and that allow children to practice coping strategies.

Whenever you write for a college course, try to determine the kinds of questions scholars in the field might ask about a topic. You can find clues in assigned readings, lecture topics,



7.com

64c

Evidence writers in a discipline use

discussion groups, and the paper assignment itself. When in doubt, ask your instructor for guidance.

64c Understand the kinds of evidence that writers in a discipline use.

Regardless of the discipline in which you are writing, you must support your claims with evidence-facts, statistics, examples and illustrations, and expert opinion. Familiarize yourself with the kinds of evidence writers use to support claims in your field.

- · For an English paper that examines three types of parentchild relationships in Shakespeare's King Lear, you would look closely at lines from the play.
- For a psychology paper on the connection between certain medications and suicidal impulses, you might study the results of clinical trials.
- For a nursing practice paper about the medical condition of a particular patient, you would review the patient's chart as well as any relevant medical literature.
- For a history paper on Renaissance attitudes toward mar-• riage, you might examine historical documents such as letters, diaries, and church records.

The kinds of evidence used in different disciplines may overlap. Students of geography, media studies, and political science, for example, might use census data to explore different topics. The evidence that one discipline values, however, might not be sufficient to support an interpretation or a conclusion in another field. You might use anecdotes or interviews in an anthropology paper, for example, but such evidence would be irrelevant in a biology lab report. The chart on page 794 lists the kinds of evidence accepted in various disciplines.

hackerhandbooks.com/bedhandbook

C Writing in the disciplines > As you write: Examining the writing in a particular field



Learning to write in a discipline

Evidence typically used in various disciplines

Humanities: literature, art, film, music, philosophy

- Passages of text or lines of a poem
- Details from an image or a work of art
- Passages of a musical composition
- Critical essays that analyze original works

Humanities: history

free e

wid

794 **64c**

- Primary sources such as photographs, letters, maps, and government documents
- Scholarly books and articles that interpret evidence

Social sciences: psychology, sociology, political science, anthropology

- Data from original experiments
- Results of field research such as interviews, observations, or surveys
- Statistics from government agencies
- Scholarly books and articles that interpret data from original experiments and from other researchers' studies
- Primary sources such as maps and government documents
- Primary sources such as artifacts

Sciences: biology, chemistry, physics

- Data from original experiments
- Scholarly articles that report findings from experiments
- Models, diagrams, or animations



Preferred citation style in a discipline

64d Become familiar with a discipline's language conventions.

Every discipline has a specialized vocabulary. As you read the articles and books in a field, you'll notice certain words and phrases that come up repeatedly. Sociologists, for example, use terms such as *independent variables* and *dvads* to describe social phenomena; computer scientists might refer to algorithm design and loop invariants to describe programming methods. Practitioners in health fields such as nursing use terms like treatment plan and systemic assessment to describe patient care. Use discipline-specific terms only when you are certain that you and your readers fully understand their meaning.

In addition to vocabulary, many fields of study have developed specialized conventions for point of view and verb tense. See the chart on page 796.

64e Use a discipline's preferred citation style.

In any discipline, you must give credit to those whose ideas or words you have borrowed. Whenever you write, it is your responsibility to avoid plagiarism by citing sources honestly and accurately.

While all disciplines emphasize careful documentation, each follows a particular system of citation that its members have agreed on. Writers in the humanities usually use the system established by the Modern Language Association (MLA). Scholars in some social sciences, such as psychology and anthropology, follow the style guidelines of the American Psychological Association (APA). Scholars in history and other humanities typically follow The Chicago Manual of Style.

MAKING THE MOST OF YOUR HANDBOOK

795

You will need to document your sources in the style preferred by your discipline.

Documenting sources: MLA (humanities). 56: APA (social sciences), 61; Chicago (history), 63d; CSE (sciences), online at hackerhandbooks.com /resdoc



Learning to write in a discipline

Point of view and verb tense in academic writing

Point of view

64e

free e

796

- Writers of analytical or research essays in the humanities usually use the third-person point of view: *Austen presents* . . . or *Castel describes the battle as*. . . .
- Scientists and most social scientists, who depend on quantitative research to present findings, tend to use the thirdperson point of view: *The results indicate*....
- Writers in the humanities and in some social sciences occasionally use the first person in discussing their personal experience or in writing a personal narrative: *After spending two years interviewing families affected by the war, I began to understand that...*

Present or past tense

- Literature scholars use the present tense to discuss a text: Hughes effectively dramatizes different views of minority assertiveness. (See 7e.)
- Science and social science writers use the past or present perfect tense to describe experiments from source materials and the present tense to discuss the writers' own findings: In 2003, Berkowitz released the first double-blind placebo study.... Rogers and Chang have found that.... Our results paint a murky picture. (See 60b.)
- Writers in history use the present tense or the present perfect tense to discuss a text: Shelby Foote describes the scene like this... or Shelby Foote has described the scene like this.... (See 63c.)





7.com

797

wid 65a

Writing in psychology

65 Approaching writing assignments in the disciplines

When you are asked to write in a specific discipline, or field of study, start by becoming familiar with the distinctive features of the writing in that discipline. Be curious about the discipline's conventions and expectations for asking and answering questions. Read the assignment carefully and try to identify the purpose of the assignment and the type of evidence you are expected to use. The following sections provide examples of assignments in four disciplines-psychology, business, biology, and nursing-along with excerpts from student papers that were written in response to the assignments.

65a Writing in psychology

Psychologists write with various purposes in mind-to publish research articles, to convince funding agencies to award grants for their research, or to influence the opinions held by the public or decision makers in government, for example. When you take courses in psychology, you may be asked to write reviews of the literature about a particular topic, research papers, theoretical papers, or poster presentations. On page 798 is a typical assignment for a review of the literature.

hackerhandbooks.com/bedhandbook

- C Writing in the disciplines > As you write: Examining a writing assignment from one of your courses
- C Writing in the disciplines > Sample student writing
 - > Charat, "Always Out of Their Seats (and Fighting): Why Are Boys Diagnosed With ADHD More Often Than Girls?" (literature review)
 - > Ratajczak, "Proposal to Add a Wellness Program" (business proposal)
 - > Johnson/Arnold. "Distribution Pattern of Dandelion (Taraxacum officinale) on an Abandoned Golf Course" (lab report)
 - > Rist, "Acute Lymphoblastic Leukemia and Hypertension in One Client" (nursing practice paper)



3

Approaching writing assignments in the disciplines

ASSIGNMENT: REVIEW OF THE LITERATURE

Write a literature review in which you report on and evaluate the published research on a behavioral disorder.

1 Key terms

65a

- Purpose: to report on and evaluate a body of evidence 2
- Evidence: research of other psychologists 3

ADHD IN BOYS VS. GIRLS

Always Out of Their Seats (and Fighting): Why Are Boys Diagnosed With ADHD More Often Than Girls? Attention deficit hyperactivity disorder (ADHD) is a commonly

Background and explanation of the writer's purpose.

e

798

Evidence from research the writer has reviewed.

APA citations and specialized language (ADHD, comorbid).



Thesis: writer's argument.

diagnosed disorder in children that affects social, academic, or occupational functioning. As the name suggests, its hallmark characteristics are hyperactivity and lack of attention as well as impulsive behavior. For decades, studies have focused on the causes, expression, prevalence, and outcome of the disorder, but until recently very little research investigated gender differences. In fact, until the early 1990s most research focused exclusively on boys (Brown, Madan-Swain, & Baldwin, 1991), perhaps because many more boys than girls are diagnosed with ADHD. Researchers have speculated on the possible explanations for the disparity, citing reasons such as true sex differences in the manifestation of the disorder's symptoms, gender biases in those who refer children to clinicians, and possibly even the diagnostic procedures themselves (Gaub & Carlson, 1997). But the most persuasive reason is that ADHD is often a comorbid condition—that is, it coexists with other behavior disorders that are not diagnosed properly and that do exhibit gender differences.





It has been suggested that in the United States children are often misdiagnosed as having ADHD when they actually suffer from a behavior disorder such as conduct disorder (CD) or a combination of ADHD and another behavior disorder (Disney, Elkins, McGue, & Iancono, 1999; Lilienfeld & Waldman, 1990). Conduct disorder is characterized by negative and criminal behavior in children and is highly correlated with adult diagnoses of antisocial personality

Two sources in one parenthetical citation are separated by a semicolon.

65b

.COM

799

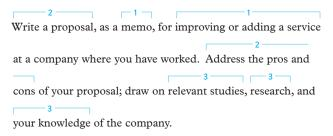
Marginal annotations indicate appropriate formatting and effective writing.

65b Writing in business

In business courses, you may be asked to create documents that mirror those written in professional settings. Assignments in business courses may include reports, proposals, executive summaries, memos, or newsletters.

Here, for example, is a typical proposal assignment.

ASSIGNMENT: PROPOSAL



- 1 Key terms
- 2 Purpose: to analyze certain evidence and make a proposal based on that analysis
- 3 Appropriate evidence: relevant studies, research, personal experience



(s ==> www.ebook777.com

Approaching writing assignments in the disciplines

MFMORANDUM

To: Jav Crosson, Senior Vice President, Human Resources From: Kelly Ratajczak, Intern, Purchasing Department Subiect: Proposal to Add a Wellness Program Date: April 24, 2012

Writer's main idea.

tree e

800

65b

Health care costs are rising. In the long run, implementing a wellness program in our corporate culture will decrease the company's health care costs.

Data from recent study as support for claim.

APA citation style, typical in business.

Research indicates that nearly 70% of health care costs are from common illnesses related to high blood pressure, overweight, lack of exercise, high cholesterol, stress, poor nutrition, and other preventable health issues (Hall, 2006). Health care costs are a major expense for most businesses, and they do not reflect costs due to the loss of productivity or absenteeism. A wellness program would address most. if not all, of these health care issues and related costs.

Benefits of Healthier Employees

Headings define sections of proposal.

Business terms familiar to readers (costs, productivity, absenteeism).

Not only would a wellness program substantially reduce costs associated with employee health care, but our company would prosper through many other benefits. Businesses that have wellness programs show a lower cost in production, fewer sick days, and healthier employees ("Workplace Health," 2006). Our healthier employees will help to cut not only our production and absenteeism costs but also potential costs such as higher turnover because of low emplovee morale.

Implementing the Program

Implementing a good wellness program means making small changes to the work environment, starting with a series of information sessions.

Marginal annotations indicate appropriate formatting and effective writing.





Writing in biology **65c**

7.com

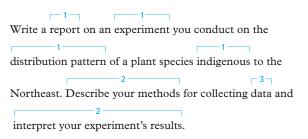
801

65c Writing in biology

Biologists write reports analyzing the data they collect from their experiments, reviews of other scientists' research or proposed research, and proposals to convince funding agencies to award grants for their research. When you take courses in biology, you may be asked to write lab reports, research papers, literature reviews, or proposals.

Here, for example, is a typical lab report assignment.

ASSIGNMENT: LAB REPORT



- 1 Key terms
- 2 Purpose: to describe the methods and interpret the results of an experiment
- 3 Evidence: data collected during the experiment





Approaching writing assignments in the disciplines

CSE style, typical in sciences.

wid 65c

tree e

802

Distribution Pattern of Dandelion 1

Distribution Pattern of Dandelion (Taraxacum officinale) on an Abandoned Golf Course

ABSTRACT

Abstract: an overview of hypothesis, experiment, and results.

This paper reports our study of the distribution pattern of the common dandelion (Taraxacum officinale) on an abandoned golf course in Hilton, NY, on 10 July 2012. An area of 6 ha was sampled with 111 randomly placed $1 \times 1 \text{ m}^2$ guadrats. The dandelion count from each quadrat was used to test observed frequencies against expected frequencies based on a hypothesized random distribution.

[Abstract continues.]

INTRODUCTION

Theoretically, plants of a particular species may be aggregated, random, or uniformly distributed in space ¹. The distribution type may be determined by many factors, such as availability of nutrients, competition, distance of seed dispersal, and mode of reproduction ².

The purpose of this study was to determine if the distribution pattern of the common dandelion (Taraxacum officinale) on an abandoned golf course was aggregated, random, or uniform.

METHODS

The study site was an abandoned golf course in Hilton, NY. The vegetation was predominantly grasses, along with dandelions, broad-leaf plantain (Plantago major), and bird's-eye speedwell (Veronica chamaedrys). We sampled an area of approximately 6 ha on 10 July 2012, approximately two weeks after the golf course had been mowed.

To ensure random sampling, we threw a tennis ball high in the air over the study area. At the spot where the tennis ball came to rest, we placed one corner of a 1×1 m² metal frame (quadrat). We then counted the number of dandelion plants within this guadrat. We repeated this procedure for a total of 111 randomly placed quadrats.

Marginal annotations indicate appropriate formatting and effective writing.

Introduction: context and purpose of experiment. Instead of a thesis in the introduction, a lab report interprets the data in a later Discussion section.

Scientific names for plant species.





Writing in nursing **65d**

,COM

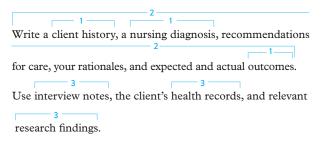
803

65d Writing in nursing

For professional nurses, writing is an important means of communicating with colleagues in the health care profession. As a student in a nursing course, you may be asked to write practice papers, case studies, research papers, or reflective narratives.

Here, for example, is a typical nursing practice paper assignment.

ASSIGNMENT: NURSING PRACTICE PAPER



- 1 Key terms
- 2 Purpose: to provide client history, diagnosis, recommendations, and outcomes
- Evidence: interviews, health records, and research findings 3

ks ==> www.ebook777.com

Approaching writing assignments in the disciplines

1

Writer uses APA style, typical in social sciences.

wid 65d

tree e

804

ALL AND HTN IN ONE CLIENT

Acute Lymphoblastic Leukemia and Hypertension in One Client: A Nursing Practice Paper

Physical History

Evidence from client's medical chart for overall assessment.

Specialized nursing language chemotherapy, and so on).

Instead of a thesis, or main claim, the writer gives a diagnosis, recommendations for care, and expected outcomes. all supported by evidence from client records.

E.B. is a 16-year-old white male 5'10" tall weighing 190 lb. He was admitted to the hospital on April 14, 2012, due to decreased platelets and a need for a PRBC transfusion. He was diagnosed in October 2011 with T-cell acute lymphoblastic leukemia (ALL), after a 2-week period of decreased energy, decreased oral intake, easy bruising, and petechia. The client had experienced a 20-lb weight loss in the previous 6 months. At the time of diagnosis, his CBC showed a WBC count of 32, an H & H of 13/38, and a platelet count of 34,000. His initial chest X-ray showed an anterior mediastinal mass. (echocardiogram, Echocardiogram showed a structurally normal heart. He began induction chemotherapy on October 12, 2011, receiving vincristine, 6-mercaptopurine, doxorubicin, intrathecal methotrexate, and then highdose methotrexate per protocol. During his hospital stay, he required packed red cells and platelets on two different occasions. He was diagnosed with hypertension (HTN) due to systolic blood pressure readings consistently ranging between 130s and 150s and was started on nifedipine. E.B. has a history of mild ADHD, migraines, and deep vein thrombosis (DVT). He has tolerated the induction and consolidation phases of chemotherapy well and is now in the maintenance phase, in which he receives a daily dose of mercaptopurine, weekly doses of observations and methotrexate, and intermittent doses of steroids.

Psychosocial History

There is a possibility of a depressive episode a year previously when he would not attend school. He got into serious trouble and was sent to a shelter for 1 month. He currently lives with his mother, father, and 14-year old sister.

Marginal annotations indicate appropriate formatting and effective writing.



Appendix: A document design gallery

Good document design promotes readability and increases the chances that you will achieve your purpose for writing and reach your readers. How you design a document — in other words, how you format it for the printed page or for a computer screen — affects your readers' response to it. Most readers have certain expectations about how documents should be designed and formatted, usually depending on the context and the purpose of the piece of writing.

This gallery features pages from both academic and business documents. The annotations on the sides of the pages point out design choices as well as important features of the writing.

- Pages from an MLA-style research paper, 807–08
- Pages from an APA-style review of the literature, 809–12
- Page from a business report (showing a visual), 813
- Business letter, 814
- Résumé, 815
- Professional memo, 816
- E-mail message, 817

Standard academic formatting

Use the manuscript format that is recommended for your academic discipline. In most English and some other humanities classes, you will be asked to use MLA (Modern Language Association) format (see 57). In most social science classes, such as psychology and sociology, and in most business, education, and health-related classes, you'll be asked to use APA (American Psychological Association) format (see 62).

Pages 807–12 show basic formatting in MLA and APA styles. For complete student papers in MLA and APA formats, see 57b and 62b.





806

free e

dd

Appendix: A document design gallery

Standard professional formatting

It helps to look at examples when you are preparing to write a professional document such as a letter, a memo, or a résumé. In general, the writing done in business and professional situations is direct, clear, and courteous — and documents are designed to be scanned easily and quickly. When writing less formal documents such as e-mail messages in academic contexts, it's just as important to craft the document for easy readability.





Appendix: A document design gallery

807

.com

MLA ESSAY FORMAT

1'

Dan Larson Professor Duncan English 102 19 April 2013

> The Transformation of Mrs. Peters: An Analysis of "A Jury of Her Peers"

↓ In Susan Glaspell's 1917 short story "A Jury of Her Peers," two women accompany their husbands and a county attorney to an isolated house where a farmer named John Wright has been choked to death in his bed with a rope. The chief suspect is Wright's wife, Minnie, who is in jail awaiting trial. The sheriff's wife, Mrs. Peters, $\frac{1''}{2}$ has come along to gather some personal items for Minnie, and Mrs. Hale has joined her. Early in the story, Mrs.Hale sympathizes 🛶 with Minnie and objects to the way the male investigators are "snoopin' round and criticizin'" her kitchen (249). In contrast, Mrs. Peters shows respect for the law, saving that the men are doing "no more than their duty" (249). By the end of the story, however, Mrs. Peters has joined Mrs. Hale in a conspiracy of silence. lied to the men, and committed a crime-hiding key evidence. What causes this dramatic change?

One critic, Leonard Mustazza, argues that Mrs. Hale recruits Mrs. Peters "as a fellow 'juror' in the case, moving the sheriff's wife away from her sympathy for her husband's position and towards identification with the accused wom[a]n" (494). While this is true, Mrs. Peters also reaches insights on her own. Her observations in the kitchen lead her to understand Minnie's grim and lonely plight as the wife of an abusive farmer, and her identification with both Minnie and Mrs. Hale is strengthened as the men conducting the

Writer's last name and page number in upper right corner of each page. Writer's name,

dd

1⁄2″ Larson 1

> instructor's name, course title, date flush left on first page; title centered.

Double-spacing throughout.

1″

Quotations from source cited with page numbers in parentheses.

www.ebook777.com

1″







808

dd

Appendix: A document design gallery

MLA WORKS CITED PAGE

	Larson 7
Heading centered.	Works Cited
	Ben-Zvi, Linda. "'Murder, She Wrote': The Genesis of Susan Glaspell's
	Trifles." Theatre Journal 44.2 (1992): 141-62. Rpt. in Susan
	Glaspell: Essays on Her Theater and Fiction. Ed. Ben-Zvi. Ann
	Arbor: U of Michigan P, 1995. 19-48. Print.
List alphabetized by authors' last names (or by title for works with no author).	Glaspell, Susan. "A Jury of Her Peers." Literature and Its Writers: A
	Compact Introduction to Fiction, Poetry, and Drama. Ed. Ann
	Charters and Samuel Charters. 6th ed. Boston: Bedford, 2013.
	243-58. Print.
First line of each entry at left margin; extra lines indented $\frac{1}{2}$ ".	Hedges, Elaine. "Small Things Reconsidered: 'A Jury of Her Peers.'"
	Women's Studies 12.1 (1986): 89-110. Rpt. in Susan Glaspell:
	Essays on Her Theater and Fiction. Ed. Linda Ben-Zvi. Ann
	Arbor: U of Michigan P, 1995. 49-69. Print.
Double-spacing	Mustazza, Leonard. "Generic Translation and Thematic Shift in
throughout; no extra space	Susan Glaspell's Trifles and 'A Jury of Her Peers.'" Studies in
between entries.	Short Fiction 26.4 (1989): 489-96. Print.







Appendix: A document design gallery

809

dd

APA TITLE PAGE

Running head: REACTION TIMES IN VISUAL SEARCH TASKS 1	Header consists of shortened title (no more than 50 characters) in all capital letters at left margin and page number at right margin; on title page only, words "Running head" and colon precede shortened title.
Reaction Times for Detection of Objects in Two Visual Search Tasks Allison Leigh Johnson Carthage College	Full title, writer's name, and school centered halfway down page.
Author Note Allison Leigh Johnson, Department of Psychology, Carthage College. This research was conducted for Psychology 2300, Cognition: Theories and Application, taught by Professor Leslie Cameron.	Author's note (optional) gives writer's affiliation, information about course, and possibly acknowledgments and contact information.



810



www.ebook777.com

Appendix: A document design gallery

APA ABSTRACT

dd

Shortened title and page number on every page.

Abstract, a 150-to-250-word overview of paper, appears on separate page. Heading centered, not boldface.

Numerals for all numbers in abstract. even numbers under 10.

REACTION TIMES IN VISUAL SEARCH TASKS

2

Abstract

Visual detection of an object can be automatic or can require attention. The reaction time varies depending on the type of search task being performed. In this visual search experiment, 3 independent variables were tested: type of search, number of distracters, and presence or absence of a target. A feature search contains distracters notably different from the target, while a conjunctive search contains distracters with features similar to the target. For this experiment, 14 Carthage College students participated in a setting of their choice. A green circle was the target. During the feature search, reaction times were similar regardless of the number of distracters and the presence or absence of the target. In the conjunctive search, the number of distracters and the presence or absence of the target affected reaction times. This visual search experiment supports the idea that feature searches are automatic and conjunctive searches require attention from the viewer.

Keywords: visual search, cognition, feature search, conjunctive search

Keywords (optional) help readers search for paper on the Web or in a database.




Appendix: A document design gallery

811

dd

7.com

ΔΡΔ ESSAY FORMAT



conjunctive search because attention is needed for the latter task.

Method

Participants

Fourteen Carthage College undergraduates participated. Four were male. All were 19 to 21 years old.

Materials

The experiment was conducted in an environment of each participant's choice, typically in a classroom or library, using the ZAPS online psychology laboratory (2004).

First-level head centered and boldface: second-level head flush left and boldface: no extra space above or below heads.





8

Appendix: A document design gallery

APA LIST OF REFERENCES

REACTION TIMES IN VISUAL SEARCH TASKS List of references References begins on new Reeves, R. (2007). The Norton psychology labs workbook. New York, NY: Norton. Reisberg, D. (2010). Cognition: Exploring the science of the mind. New York, NY: Norton. Treisman, A. (1986). Features and objects in visual processing. Scientific American, 255, 114-125. Wolfe, J. M. (1998). What do 1,000,000 trials tell us about visual search? Psychological Science, 9, 33-39. First line of each ZAPS: The Norton psychology labs. (2004). Retrieved from http:// entry flush left; wwnorton.com/ZAPS/ additional lines indented 1/2". Double-spacing

page; heading centered, not boldface.

dd

List alphabetized by authors' last names.

throughout.



Appendix: A document design gallery

813

dd

in typical business style,

APA style.

with citations in

.COM

BUSINESS REPORT WITH A VISUAL

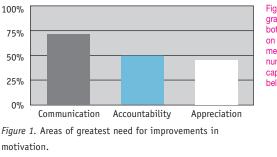
Employee Motivation 5 Report formatted

Doug Ames, manager of operations for OAISYS, noted that some of these issues keep the company from outperforming expectations: "Communication is not timely or uniform, expectations are not clear and consistent, and some employees do not contribute significantly yet nothing is done" (personal communication, February 28, 2006).

Recommendations

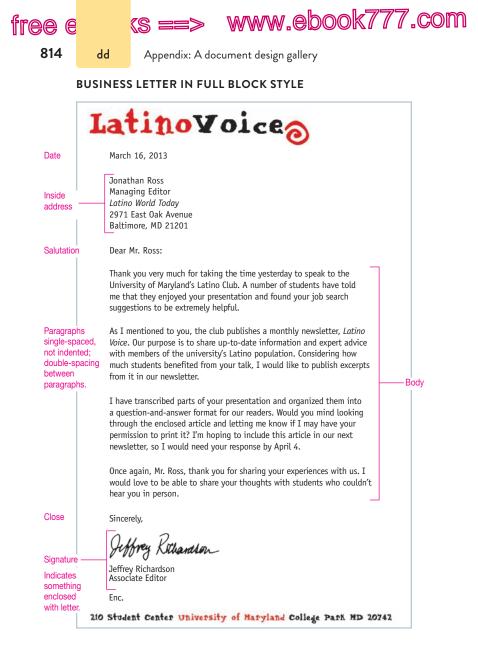
It appears that a combination of steps can be used to unlock greater performance for OAISYS. Most important, steps can be taken to strengthen the corporate culture in key areas such as communication, accountability, and appreciation. Employee feedback indicates that these are areas of weakness or motivators that can be improved. This feedback is summarized in Figure 1.

A plan to use communication effectively to set expectations, share results in a timely fashion, and publicly offer appreciation to specific contributors will likely go a long way toward aligning individual motivation with corporate goals. Additionally, holding



Visual referred to in body of report.

Figure, a bar graph, appears at bottom of page on which it is mentioned. Figure number and caption placed below figure.







7.com

Appendix: A document design gallery

815

dd

Alexis A. Smith		Limit résumé to one page, i possible, two
404 Ponce de Leon NE, #B7 Atlanta, GA 30308	404-231-1234 asmith@smith.localhost	pages at mos
 SKILLS SUMMARY Writing: competent communic using a range of written forms pamphlets, memos, letters) Design: capable of creating vis appropriate documents; skilled photographs Technical: proficient in Microsoft I Dreamweaver, Photoshop, InDess Language: fluent in spoken and 	(articles, reports, flyers, sually appealing, audience- d at taking and editing Office; comfortable with ign	Information organized into clear categorie Skills Summa Education, Experience, et and formatteo easy scanning
EDUCATION Bachelor of Arts, English Georgia State University, Atlanta, O • Emphasis areas: journalism an • Study Abroad, Ecuador (Fall 20 • Dean's List (Fall 2012, Fall 201	d communication 012)	4 Information presented in reverse chronological order.
EXPERIENCE Copyeditor The Signal, Atlanta, GA • copyedit articles for spelling, g • fact-check articles • prepare copy for Web publicat	· · · · ·	nt Bulleted lists organize information.
 Writing Tutor Georgia State University Writing St work with undergraduate and projects in all subject areas provide technical support for magnetic states 	graduate students on writing	Present-tense
OUTREACH AND ACTIVITIES Publicity Director, English Dep Student Organization Coordinator, Georgia State Un Relay for Life Student Team 	Aug. 2013-preser	





816

free e

dd

Appendix: A document design gallery

PROFESSIONAL MEMO

COMMONWEALTH PRESS

MEMORANDUM

Date, name of recipient, name	February 26, 2013				
of sender on	To:	Editorial assistants, Advertising Department			
separate lines.	cc:	Stephen Chapman			
	From:	Helen Brown			
Subject line describes topic	Subject:	Training for new database software			
clearly and concisely. Introduction states point of	next week. become far	tabase software will be installed on your computers I have scheduled a training program to help you niliar with the software and with our new procedures ry and retrieval.			
memo.	Training program				
Headings guide readers and promote quick scanning of document.	A member of our IT staff will teach in-house workshops on how to use the new software. If you try the software before the workshop, please be prepared to discuss any problems you encounter.				
	We will keep the training groups small to encourage hands-on participation and to provide individual attention. The workshops will take place in the training room on the third floor from 10:00 a.m. to 2:00 p.m.				
	Lunch will	be provided in the cafeteria.			
		up by March 1 for one of the following dates by r name in the department's online calendar:			
List calls	• `	Wednesday, March 4			
attention to important information.	•]	Friday, March 6			
	• 1	Monday, March 9			
		not be in the office on any of those dates, please w by March 1.			



Appendix: A document design gallery

817

dd

7.com

E-MAIL MESSAGE

Send 🛃	🌒 🔜 🛄 💱 📍 🌲 🎲 - Options HTML 👱	0
То	watterson.p@northernstate.edu	
CC_	vanessatarsky@gmail.com	
Subject:	Two questions about my research project	Clear
Tahoma	■ 10 ■ B I U 目目 信 信 信 型 · ▲ · ×	subje

Hello, Professor Watterson.

Thank you for taking the time to meet with me yesterday to talk about my research project. I am excited to start the project this week. As we discussed, I am planning to meet with a reference librarian to learn more about NSU's online resources. And I will also develop an online survey to gather my fellow nursing students' perspectives on the topic. In the meantime, I have two guestions:

- Do I need approval from the college's institutional review board before I conduct my survey?
- Do I need students' approval to quote their responses in • my paper?

I know this is a busy time of year, but if possible, please let me know the answers to these questions before the end of the week

Thanks for all your help with my project.

Sincerely,

Vanessa Tarsky

necific line Irpose of message.

Introduction explains reason for writing.

Professional, straightforward tone and formal language appropriate for communicating with professor.

Message formatted to be read quickly. Bullets draw reader's eye to important details.

Desired outcome of message: request stated briefly.

Message ends with brief, friendly closing.

free ebooks ==> www.ebook777.com Glossary of Usage

This glossary includes words commonly confused (such as *accept* and *except*), words commonly misused (such as *aggravate*), and words that are nonstandard (such as *hisself*). It also lists colloquialisms and jargon. Colloquialisms are casual expressions that may be appropriate in informal speech but are inappropriate in formal writing. Jargon is needlessly technical or pretentious language that is inappropriate in most contexts. If an item is not listed here, consult the index. For irregular verbs (such as *sing*, *sang*, *sung*), see 27a. For idiomatic use of prepositions, see 18d.

a, an Use an before a vowel sound, a before a consonant sound: an apple, a peach. Problems sometimes arise with words beginning with h or u. If the h is silent, the word begins with a vowel sound, so use an: an hour, an honorable deed. If the h is pronounced, the word begins with a consonant sound, so use a: a hospital, a historian, a hotel. Words such as university and union begin with a consonant sound (a y sound), so use a: a union. Words such as uncle and umbrella begin with a vowel sound, so use an: an underground well. When an abbreviation or an acronym begins with a vowel sound, use an: an EKG, an MRI, an AIDS prevention program.

accept, except Accept is a verb meaning "to receive." Except is usually a preposition meaning "excluding." I will accept all the packages except that one. Except is also a verb meaning "to exclude." Please except that item from the list.

adapt, adopt Adapt means "to adjust or become accustomed"; it is usually followed by to. Adopt means "to take as one's own." Our family adopted a Vietnamese child, who quickly adapted to his new life.



819

usage

7.com

adverse, averse Adverse means "unfavorable." Averse means "opposed" or "reluctant"; it is usually followed by to. I am averse to your proposal because it could have an adverse impact on the economy. advice, advise Advice is a noun, advise a verb. We advise you to

follow John's advice.

affect, effect is usually a verb meaning "to influence." Effect is usually a noun meaning "result." The drug did not affect the disease, and it had adverse side effects. Effect can also be a verb meaning "to bring about." Only the president can effect such a dramatic change.

aggravate Aggravate means "to make worse or more troublesome." Overgrazing aggravated the soil erosion. In formal writing, avoid the use of aggravate meaning "to annoy or irritate." Her babbling annoved (not aggravated) me.

agree to, agree with Agree to means "to give consent to." Agree with means "to be in accord with" or "to come to an understanding with." He agrees with me about the need for change, but he won't agree to my plan.

ain't Ain't is nonstandard. Use am not, are not (aren't), or is not (isn't). I am not (not ain't) going home for spring break.

all ready, already All ready means "completely prepared." Already means "previously." Susan was all ready for the concert, but her friends had already left.

all right All right, written as two words, is correct. Alright is nonstandard.

all together, altogether All together means "everyone or everything in one place." Altogether means "entirely." We were not altogether certain that we could bring the family all together for the reunion.

allude To allude to something is to make an indirect reference to it. Do not use allude to mean "to refer directly." In his lecture, the professor referred (not alluded) to several pre-Socratic philosophers.

allusion, illusion An allusion is an indirect reference. An illusion is a misconception or false impression. Did you catch my allusion to Shakespeare? Mirrors give the room an illusion of depth.



820

tree e

Glossary of usage

a lot A lot is two words. Do not write alot. Sam lost a lot of weight. See also lots, lots of.

among, between See between, among.

amongst In American English, among is preferred.

amoral, immoral Amoral means "neither moral nor immoral"; it also means "not caring about moral judgments." Immoral means "morally wrong." Until recently, most business courses were taught from an amoral perspective. Murder is immoral.

amount, **number** Use *amount* with quantities that cannot be counted; use *number* with those that can. *This recipe calls for a large amount of sugar. We have a large number of toads in our garden.*

an See a, an.

usage

and etc. *Et cetera (etc.)* means "and so forth"; *and etc.* is redundant. See also *etc.*

and/or Avoid the awkward construction *and/or* except in technical or legal documents.

angry at, angry with Use angry with, not angry at, when referring to a person. The coach was angry with the referee.

ante-, anti- The prefix *ante-* means "earlier" or "in front of"; the prefix *anti-* means "against" or "opposed to." *William Lloyd Garrison was a leader of the antislavery movement during the antebellum period. Anti-* should be used with a hyphen when it is followed by a capital letter or a word beginning with *i*.

anxious Anxious means "worried" or "apprehensive." In formal writing, avoid using anxious to mean "eager." We are eager (not anxious) to see your new house.

anybody, anyone Anybody and anyone are singular. (See 21e and 22a.)

anymore Use the adverb *anymore* in a negative context to mean "any longer" or "now." *The factory isn't producing shoes anymore*. Using *anymore* in a positive context is colloquial; in formal writing, use *now* instead. *We order all our food online now* (not *anymore*).





821

usage

7.com

Glossary of usage

anyone See anybody, anyone.

anyone, any one Anyone, an indefinite pronoun, means "any person at all." Any one, the pronoun one preceded by the adjective any, refers to a particular person or thing in a group. Anyone from the winning team may choose any one of the games on display.

anyplace In formal writing, use anywhere.

anyways, anywheres Anyways and anywheres are nonstandard. Use anyway and anywhere.

as Do not use as to mean "because" if there is any chance of ambiguity. We canceled the picnic because (not as) it began raining. As here could mean either "because" or "when."

as, like See like, as.

as to As to is jargon for about. He inquired about (not as to) the job.

averse See adverse, averse.

awful The adjective awful and the adverb awfully are not appropriate in formal writing.

awhile, a while Awhile is an adverb; it can modify a verb, but it cannot be the object of a preposition such as for. The two-word form a while is a noun preceded by an article and therefore can be the object of a preposition. Stay awhile. Stay for a while.

back up, backup Back up is a verb phrase. Back up the car carefully. Be sure to back up your hard drive. Backup is a noun meaning "a copy of electronically stored data." Keep your backup in a safe place. Backup can also be used as an adjective. I regularly create backup disks.

bad, badly Bad is an adjective, badly an adverb. They felt bad about ruining the surprise. Her arm hurt badly after she slid into second base. (See 26a, 26b, and 26c.)

being as, being that Being as and being that are nonstandard expressions. Write because instead. Because (not Being as) I slept late, I had to skip breakfast.



822 usage Glossary of usage

free e

beside, besides Beside is a preposition meaning "at the side of" or "next to." Annie sleeps with a flashlight beside her bed. Besides is a preposition meaning "except" or "in addition to." No one besides Terrie can have that ice cream. Besides is also an adverb meaning "in addition." I'm not hungry; besides, I don't like ice cream.

between, among Ordinarily, use *among* with three or more entities, *between* with two. *The prize was divided among several contestants.* You have a choice between carrots and beans.

bring, take Use bring when an object is being transported toward you, take when it is being moved away. Please bring me a glass of water. Please take these forms to Mr. Scott.

burst, bursted; bust, busted Burst is an irregular verb meaning "to come open or fly apart suddenly or violently." Its past tense is burst. The past-tense form bursted is nonstandard. Bust and busted are slang for burst and, along with bursted, should not be used in formal writing.

can, may The distinction between *can* and *may* is fading, but some writers still observe it in formal writing. *Can* is traditionally reserved for ability, *may* for permission. *Can you speak French? May I help you?*

capital, capitol Capital refers to a city, capitol to a building where lawmakers meet. Capital also refers to wealth or resources. The residents of the state capital protested plans to close the streets surrounding the capitol.

censor, censure Censor means "to remove or suppress material considered objectionable." Censure means "to criticize severely." The administration's policy of censoring books has been censured by the media.

cite, site Cite means "to quote as an authority or example." Site is usually a noun meaning "a particular place." He cited the zoning law in his argument against the proposed site of the gas station. Locations on the Internet are usually referred to as sites. The library's Web site improves every week.



823

usage

7.com

climactic, climatic Climactic is derived from climax, the point of greatest intensity in a series or progression of events. Climatic is derived from *climate* and refers to meteorological conditions. The climactic period in the dinosaurs' reign was reached just before severe climatic conditions brought on an ice age.

coarse, course Coarse means "crude" or "rough in texture." The coarse weave of the wall hanging gave it a three-dimensional quality. *Course* usually refers to a path, a playing field, or a unit of study; the expression of course means "certainly." I plan to take a course in car repair this summer. Of course, you are welcome to join me.

compare to, compare with Compare to means "to represent as similar." She compared him to a wild stallion. Compare with means "to examine similarities and differences." The study compared the language ability of apes with that of dolphins.

complement, complement Complement is a verb meaning "to go with or complete" or a noun meaning "something that completes." As a verb, compliment means "to flatter"; as a noun, it means "flattering remark." Her skill at rushing the net complements his skill at volleying. Martha's flower arrangements receive many compliments.

conscience, conscious Conscience is a noun meaning "moral principles." Conscious is an adjective meaning "aware or alert." Let your conscience be your guide. Were you conscious of his love for vou?

continuous Continual means "repeated continual. regularly and frequently." She grew weary of the continual telephone calls. Continuous means "extended or prolonged without interruption." The broken siren made a continuous wail.

could care less Could care less is nonstandard. Write couldn't care less instead. He couldn't (not could) care less about his psychology final.

could of Could of is nonstandard for could have. We could have (not could of) taken the train.



824 usage

free e

Glossary of usage

council, counsel A council is a deliberative body, and a councilor is a member of such a body. Counsel usually means "advice" and can also mean "lawyer"; a counselor is one who gives advice or guidance. The councilors met to draft the council's position paper. The pastor offered wise counsel to the troubled teenager.

criteria Criteria is the plural of criterion, which means "a standard or rule or test on which a judgment or decision can be based." The only criterion for the scholarship is ability.

data Data is a plural noun technically meaning "facts or propositions." But data is increasingly being accepted as a singular noun. The new data suggest (or suggests) that our theory is correct. (The singular *datum* is rarely used.)

different from, different than Ordinarily, write different from. Your sense of style is different from Jim's. However, different than is acceptable to avoid an awkward construction. Please let me know if your plans are different than (to avoid from what) they were six weeks ago.

differ from, differ with Differ from means "to be unlike"; differ with means "to disagree with." My approach to the problem differed from hers. She differed with me about the wording of the agreement.

disinterested, uninterested Disinterested means "impartial, objective"; uninterested means "not interested." We sought the advice of a disinterested counselor to help us solve our problem. Mark was uninterested in anyone's opinion but his own.

don't Don't is the contraction for do not. I don't want any. Don't should not be used as the contraction for *does not*, which is *doesn't*. He doesn't (not don't) want any.

due to Due to is an adjective phrase and should not be used as a preposition meaning "because of." The trip was canceled because of (not due to) lack of interest. Due to is acceptable as a subject complement and usually follows a form of the verb be. His success was due to hard work.

each Each is singular. (See 21e and 22a.) effect See affect, effect.

free ebooks ==> www.eboo

Glossary of usage

825

usage

7.com

e.g. In formal writing, replace the Latin abbreviation e.g. with its English equivalent: for example or for instance.

either Either is singular. (See 21e and 22a.) For either . . . or constructions, see 21d and 22a.

elicit, illicit Elicit is a verb meaning "to bring out" or "to evoke." Illicit is an adjective meaning "unlawful." The reporter was unable to elicit any information from the police about illicit drug traffic.

emigrate from, immigrate to *Emigrate* means "to leave one country or region to settle in another." In 1903, my great-grandfather emigrated from Russia to escape the religious pogroms. Immigrate means "to enter another country and reside there." More than fifty thousand Bosnians immigrated to the United States in the 1990s.

eminent, imminent Eminent means "outstanding" or "distinguished." We met an eminent professor of Greek history. Imminent means "about to happen." The snowstorm is imminent.

enthused Many people object to the use of enthused as an adjective. Use enthusiastic instead. The children were enthusiastic (not enthused) about going to the circus.

etc. Avoid ending a list with etc. It is more emphatic to end with an example, and in most contexts readers will understand that the list is not exhaustive. When you don't wish to end with an example, and so on is more graceful than etc. (See also and etc.)

eventually, ultimately Often used interchangeably, eventually is the better choice to mean "at an unspecified time in the future," and ultimately is better to mean "the furthest possible extent or greatest extreme." He knew that eventually he would complete his degree. The existentialists considered suicide the ultimately rational act.

everybody, everyone Everybody and everyone are singular. (See 21e and 22a.)

everyone, every one Everyone is an indefinite pronoun. Every one, the pronoun one preceded by the adjective every, means "each individual or thing in a particular group." Every one is usually followed by of. Everyone wanted to go. Every one of the missing books was found.



826

e

usage

tr<u>aa</u>

Glossary of usage

except See accept, except.

expect Avoid the informal use of *expect* meaning "to believe, think, or suppose." *I think* (not *expect*) *it will rain tonight*.

explicit, implicit *Explicit* means "expressed directly" or "clearly defined"; implicit means "implied, unstated." *I gave him explicit instructions not* to go swimming. My mother's silence indicated her implicit approval.

farther, further Farther usually describes distances. Further usually suggests quantity or degree. Chicago is farther from Miami than I thought. I would be grateful for further suggestions.

fewer, less Use fewer for items that can be counted; use less for items that cannot be counted. Fewer people are living in the city. Please put less sugar in my tea.

finalize *Finalize* is jargon meaning "to make final or complete." Use ordinary English instead. *The architect prepared final drawings* (not *finalized the drawings*).

firstly Firstly sounds pretentious, and it leads to the ungainly series *firstly, secondly, thirdly*, and so on. Write *first, second, third* instead.

further See farther, further.

get Get has many colloquial uses. In writing, avoid using get to mean the following: "to evoke an emotional response" (That music always gets to me); "to annoy" (After a while, his sulking got to me); "to take revenge on" (I got back at her by leaving the room); "to become" (He got sick); "to start or begin" (Let's get going). Avoid using have got to in place of must. I must (not have got to) finish this paper tonight.

good, well Good is an adjective, well an adverb. (See 26a, 26b, and 26c.) He hasn't felt good about his game since he sprained his wrist last season. She performed well on the uneven parallel bars.

graduate Both of the following uses of graduate are standard: My sister was graduated from UCLA last year. My sister graduated from UCLA last year. It is nonstandard, however, to drop the word from: My sister graduated UCLA last year. Though this usage is common in informal English, many readers object to it.



827

usage

7.com

grow Phrases such as to grow the economy and to grow a business are jargon. Usually the verb grow is intransitive (it does not take a direct object). Our business has grown very quickly. Use grow in a transitive sense, with a direct object, to mean "to cultivate" or "to allow to grow." We plan to grow tomatoes this year. John is growing a beard.

hanged, hung *Hanged* is the past-tense and past-participle form of the verb hang meaning "to execute." The prisoner was hanged at dawn. Hung is the past-tense and past-participle form of the verb hang meaning "to fasten or suspend." The stockings were hung by the chimney with care.

hardly Avoid expressions such as can't hardly and not hardly, which are considered double negatives. I can (not can't) hardly describe my surprise at getting the job. (See 26e.)

has got, have got Got is unnecessary and awkward in such constructions. It should be dropped. We have (not have got) three days to prepare for the opening.

he At one time he was commonly used to mean "he or she." Today such usage is inappropriate. (See 17f and 22a.)

he/she, his/her In formal writing, use he or she or his or her. For alternatives to these wordy constructions, see 17f and 22a.

hisself Hisself is nonstandard. Use himself.

hopefully Hopefully means "in a hopeful manner." We looked hopefully to the future. Some usage experts object to the use of hopefully as a sentence adverb, apparently on grounds of clarity. To be safe, avoid using *hopefully* in sentences such as the following: Hopefully, your son will recover soon. Instead, indicate who is doing the hoping: I hope that your son will recover soon.

however In the past, some writers objected to the conjunctive adverb however at the beginning of a sentence, but current experts allow placing the word according to the intended meaning and emphasis. All of the following sentences are correct. Pam decided, however, to attend the lecture. However, Pam decided to attend the



lecture. (She had been considering other activities.) *Pam, however, decided to attend the lecture*. (Unlike someone else, Pam chose to attend the lecture.) (See 32f.)

www.ebook777.com

hung See hanged, hung.

usage

i.e. In formal writing, replace the Latin abbreviation *i.e.* with its English equivalent: *that is*.

if, whether Use *if* to express a condition and *whether* to express alternatives. *If you go on a trip, whether to Nebraska or Italy, remember to bring traveler's checks*.

illusion See allusion, illusion.

immigrate See emigrate from, immigrate to.

imminent See eminent, imminent.

immoral See amoral, immoral.

implement Implement is a pretentious way of saying "do," "carry out," or "accomplish." Use ordinary language instead. We carried out (not implemented) the director's orders.

imply, infer Imply means "to suggest or state indirectly"; infer means "to draw a conclusion." John implied that he knew all about computers, but the interviewer inferred that John was inexperienced.

in, into In indicates location or condition; into indicates movement or a change in condition. They found the lost letters in a box after moving into the house.

in regards to In regards to confuses two different phrases: in regard to and as regards. Use one or the other. In regard to (or As regards) the contract, ignore the first clause.

irregardless Irregardless is nonstandard. Use regardless.

is when, is where These mixed constructions are often incorrectly used in definitions. A runoff election is a second election held to break a tie (not is when a second election is held to break a tie). (See 11c.)

its, it's Its is a possessive pronoun; it's is a contraction of it is. (See 36c and 36e.) It's always fun to watch a dog chase its tail.



829

usage

7.com

kind(s) Kind is singular and should be treated as such. Don't write These kind of chairs are rare. Write instead This kind of chair is rare. Kinds is plural and should be used only when you mean more than one kind. These kinds of chairs are rare.

kind of, sort of Avoid using kind of or sort of to mean "somewhat." The movie was somewhat (not sort of) boring. Do not put a after either phrase. That kind of (not kind of a) salesclerk annoys me.

lay, lie See *lie*, *lay*.

lead, led Lead is a metallic element; it is a noun. Led is the past tense of the verb lead. He led me to the treasure.

learn, teach Learn means "to gain knowledge"; teach means "to impart knowledge." I must teach (not learn) my sister to read.

leave, let Leave means "to exit." Avoid using it with the nonstandard meaning "to permit." Let (not Leave) me help you with the dishes.

less See fewer, less.

let, leave See leave, let.

liable Liable means "obligated" or "responsible." Do not use it to mean "likely." You're likely (not liable) to trip if you don't tie your shoelaces.

lie, lay Lie is an intransitive verb meaning "to recline or rest on a surface." Its forms are lie, lav, lain. Lav is a transitive verb meaning "to put or place." Its forms are lay, laid, laid. (See 27b.)

like, as *Like* is a preposition, not a subordinating conjunction. It can be followed only by a noun or a noun phrase. As is a subordinating conjunction that introduces a subordinate clause. In casual speech, you may say She looks like she hasn't slept or You don't know her like I do. But in formal writing, use as. She looks as if she hasn't slept. You don't know her as I do. (See also 46f and 46g.)

loose, lose Loose is an adjective meaning "not securely fastened." Lose is a verb meaning "to misplace" or "to not win." Did you lose your only loose pair of work pants?





usage

Glossary of usage

lots, lots of Lots and lots of are informal substitutes for many, much, or a lot. Avoid using them in formal writing.

mankind Avoid mankind whenever possible. It offends many readers because it excludes women. Use humanity, humans, the human race, or humankind instead. (See 17f.)

may See can, may.

maybe, may be Maybe is an adverb meaning "possibly." Maybe the sun will shine tomorrow. May be is a verb phrase. Tomorrow may be brighter.

may of, might of May of and might of are nonstandard for may have and might have. We might have (not might of) had too many cookies.

media, medium Media is the plural of medium. Of all the media that cover the Olympics, television is the medium that best captures the spectacle of the events.

most Most is informal when used to mean "almost" and should be avoided. Almost (not Most) everyone went to the parade.

must of See may of, might of. Must of is nonstandard for must have.

myself Myself is a reflexive or intensive pronoun. Reflexive: I cut myself. Intensive: I will drive you myself. Do not use myself in place of I or me. He gave the flowers to Melinda and me (not myself). (See also 24a and 24b.)

neither Neither is singular. (See 21e and 22a.) For neither ... nor constructions, see 21d, 22a, and 22d.

none None may be singular or plural. (See 21e.)

nowheres Nowheres is nonstandard. Use nowhere instead.

number See amount, number.

of Use the verb *have*, not the preposition of, after the verbs *could*, should, would, may, might, and must. They must have (not must of) *left early*.

off of Off is sufficient. Omit of. The ball rolled off (not off of) the table.



Glossary of usage

831

usage

7.com

OK, O.K., okay All three spellings are acceptable, but avoid these expressions in formal speech and writing.

parameters *Parameter* is a mathematical term that has become jargon for "fixed limit," "boundary," or "guideline." Use ordinary English instead. The task force worked within certain guidelines (not parameters).

passed, past Passed is the past tense of the verb pass. Ann passed me another slice of cake. Past usually means "belonging to a former time" or "beyond a time or place." Our past president spoke until past midnight. The hotel is just past the next intersection.

percent, per cent, percentage *Percent* (also spelled *per cent*) is always used with a specific number. Percentage is used with a descriptive term such as *large* or *small*, not with a specific number. The candidate won 80 percent of the primary vote. A large percentage of registered voters turned out for the election.

phenomena Phenomena is the plural of phenomenon, which means "an observable occurrence or fact." Strange phenomena occur at all hours of the night in that house, but last night's phenomenon was the strangest of all.

plus Plus should not be used to join independent clauses. This raincoat is dirty; moreover (not plus), it has a hole in it.

precede, proceed Precede means "to come before." Proceed means "to go forward." As we proceeded up the mountain path, we noticed fresh tracks in the mud, evidence that a group of hikers had preceded us.

principal, principle Principal is a noun meaning "the head of a school or an organization" or "a sum of money." It is also an adjective meaning "most important." Principle is a noun meaning "a basic truth or law." The principal expelled her for three principal reasons. We believe in the principle of equal justice for all.

proceed, precede See precede, proceed.

quote, quotation Quote is a verb; quotation is a noun. Avoid using quote as a shortened form of quotation. Her quotations (not quotes) from current movies intrigued us.



www.ebook777.com

832 usage

free e

Glossary of usage

raise, rise *Raise* is a transitive verb meaning "to move or cause to move upward." It takes a direct object. *I raised the shades. Rise* is an intransitive verb meaning "to go up." *Heat rises.*

real, **really** *Real* is an adjective; *really* is an adverb. *Real* is sometimes used informally as an adverb, but avoid this use in formal writing. *She was really* (not *real*) *angry*. (See 26a and 26b.)

reason... is because Use that instead of because. The reason she's cranky is that (not because) she didn't sleep last night. (See 11c.)

reason why The expression reason why is redundant. The reason (not The reason why) Jones lost the election is clear.

relation, relationship *Relation* describes a connection between things. *Relationship* describes a connection between people. *There is* a relation between poverty and infant mortality. Our business relationship has cooled over the years.

respectfully, respectively Respectfully means "showing or marked by respect." Respectively means "each in the order given." He respectfully submitted his opinion to the judge. John, Tom, and Larry were a butcher, a baker, and a lawyer, respectively.

sensual, sensuous Sensual means "gratifying the physical senses," especially those associated with sexual pleasure. Sensuous means "pleasing to the senses," especially those involved in the experience of art, music, and nature. The sensuous music and balmy air led the dancers to more sensual movements.

set, sit *Set* is a transitive verb meaning "to put" or "to place." Its past tense is *set*. *Sit* is an intransitive verb meaning "to be seated." Its past tense is *sat*. *She set the dough in a warm corner of the kitchen*. *The cat sat in the doorway*.

shall, will Shall was once used in place of the helping verb will with I or we: I shall, we shall. Today, however, will is generally accepted even when the subject is I or we. The word shall occurs primarily in polite questions (Shall I find you a pillow?) and in legalistic sentences suggesting duty or obligation (The applicant shall file form A by December 31).



833

usage

7.com

Glossary of usage

should of Should of is nonstandard for should have. They should have (not should of) been home an hour ago.

since Do not use *since* to mean "because" if there is any chance of ambiguity. Because (not Since) we won the game, we have been celebrating with a pitcher of root beer. Since here could mean "because" or "from the time that."

sit See set. sit.

site See cite, site.

somebody, someone Somebody and someone are singular. (See 21e and 22a.)

something Something is singular. (See 21e.)

sometime, some time, sometimes Sometime is an adverb meaning "at an indefinite time." Some time is the adjective some modifying the noun time and means "a period of time." Sometimes is an adverb meaning "at times, now and then." I'll see you sometime soon. I haven't lived there for some time. Sometimes I see him at work.

suppose to Write supposed to.

sure and Write sure to. We were all taught to be sure to (not sure and) look both ways before crossing a street.

take See bring, take.

than, then Than is a conjunction used in comparisons; then is an adverb denoting time. That pizza is more than I can eat. Tom laughed, and then we recognized him.

that See who, which, that.

that, which Many writers reserve that for restrictive clauses, which for nonrestrictive clauses. (See 32e.)

theirselves Theirselves is nonstandard for themselves. The crash victims pushed the car out of the way themselves (not theirselves).

them The use of them in place of those is nonstandard. Please take those (not them) flowers to the patient in room 220.

then, than See than, then.



www.ebook777.com

834 usage

free e

Glossary of usage

there, their, they're There is an adverb specifying place; it is also an expletive (placeholder). Adverb: Sylvia is sitting there patiently. Expletive: There are two plums left. Their is a possessive pronoun. Fred and fane finally washed their car. They're is a contraction of they are. They're later than usual today.

they The use of *they* to indicate possession is nonstandard. Use *their* instead. *Cindy and Sam decided to sell their* (not *they*) 1975 Corvette.

they, their The use of the plural pronouns *they* and *their* to refer to singular nouns or pronouns is nonstandard. *No one handed in his or her* (not *their*) *draft on time*. (See 22a.)

this kind See kind(s).

to, too, two To is a preposition; too is an adverb; two is a number. Too many of your shots slice to the left, but the last two were just right.

toward, towards *Toward* and *towards* are generally interchangeable, although *toward* is preferred in American English.

try and Try and is nonstandard for try to. The teacher asked us all to try to (not try and) write an original haiku.

ultimately, eventually See eventually, ultimately.

unique Avoid expressions such as *most unique*, *more straight*, *less perfect*, *very round*. Either something is unique or it isn't. It is illogical to suggest degrees of uniqueness. (See 26d.)

usage The noun *usage* should not be substituted for *use* when the meaning is "employment of." *The use* (not *usage*) *of insulated shades has cut fuel costs dramatically.*

use to Write used to.

utilize Utilize means "to make use of." It often sounds pretentious; in most cases, use is sufficient. I used (not utilized) the laser printer.

wait for, wait on *Wait for* means "to be in readiness for" or "to await." *Wait on* means "to serve." *We're waiting for* (not *waiting on*) *Ruth to take us to the museum.*



Glossary of usage

835

usage

7.com

ways Ways is colloquial when used to mean "distance." The city is a long way (not ways) from here.

weather, whether The noun weather refers to the state of the atmosphere. Whether is a conjunction referring to a choice between alternatives. We wondered whether the weather would clear.

well, good See good, well.

where Do not use where in place of that. I heard that (not where) the crime rate is increasing.

which See that, which and who, which, that.

while Avoid using while to mean "although" or "whereas" if there is any chance of ambiguity. *Although* (not *While*) *Gloria lost money* in the slot machine, Tom won it at roulette. Here While could mean either "although" or "at the same time that."

who, which, that Do not use which to refer to persons. Use who instead. That, though generally used to refer to things, may be used to refer to a group or class of people. The player who (not that or which) made the basket at the buzzer was named MVP. The team that scores the most points in this game will win the tournament.

who, whom Who is used for subjects and subject complements; whom is used for objects. (See 25.)

who's, whose Who's is a contraction of who is; whose is a possessive pronoun. Who's ready for more popcorn? Whose coat is this? (See 36c and 36e.)

will See shall, will.

would of Would of is nonstandard for would have. She would have (not would of) had a chance to play if she had arrived on time.

you In formal writing, avoid you in an indefinite sense meaning "anyone." (See 23d.) Any spectator (not You) could tell by the way John caught the ball that his throw would be too late.

your, you're Your is a possessive pronoun; you're is a contraction of you are. Is that your new bike? You're in the finals. (See 36c and 46b.)

Answers to Lettered Exercises

Exercise 6-1, page 155

- hasty generalization; b. false analogy; c. either . . . or fallacy; a.
- biased language; e. faulty cause-and-effect reasoning d.

Exercise 8–1, page 203 Possible revisions:

- The Prussians defeated the Saxons in 1745. a.
- Ahmed, the producer, manages the entire operation. b.
- The tour guides expertly paddled the sea kayaks. c.
- d. Emphatic and active; no change
- Protesters were shouting on the courthouse steps. e.

Exercise 9–1, page 209 Possible revisions:

- Police dogs are used for finding lost children, tracking criminals, and a. detecting bombs and illegal drugs.
- Hannah told her rock-climbing partner that she bought a new harness b. and that she wanted to climb Otter Cliffs.
- It is more difficult to sustain an exercise program than to start c. one.
- d. During basic training, I was told not only what to do but also what to think.
- Jan wanted to drive to the wine country or at least to Sausalito. e.

Exercise 10–1, page 213 Possible revisions:

- a. A grapefruit or an orange is a good source of vitamin C.
- h. The women entering the military academy can expect haircuts as short as those of the male cadets.
- c. Looking out the family room window, Sarah saw that her favorite tree, which she had climbed as a child, was gone.
- The graphic designers are interested in and knowledgeable about d. producing posters for the balloon race.
- The Great Barrier Reef is larger than any other coral reef in the world. e.

Exercise 11–1, page 217 Possible revisions:

- Using surgical gloves is a precaution now taken by dentists to prea. vent contact with patients' blood and saliva.
- A career in medicine, which my brother is pursuing, requires at least b. ten years of challenging work.
- The pharaohs had bad teeth because tiny particles of sand found c. their way into Egyptian bread.
- d. Recurring bouts of flu caused the team to forfeit a record number of games.
- e. This box contains the key to your future.

Answers to lettered exercises 837

Exercise 12–1, page 222 Possible revisions:

- a. More research is needed to evaluate effectively the risks posed by volcanoes in the Pacific Northwest.
- b. Many students graduate from college with debt totaling more than fifty thousand dollars.
- c. It is a myth that humans use only 10 percent of their brains.
- d. A coolhunter is a person who can find the next wave of fashion in the unnoticed corners of modern society.
- e. Not all geese fly beyond Narragansett for the winter.

Exercise 12–6, page 225 Possible revisions:

- a. To complete an online purchase with a credit card, you must enter the expiration date and the security code.
- b. Though Martha was only sixteen, UCLA accepted her application.
- c. As I settled in the cockpit, the pounding of the engine was muffled only slightly by my helmet.
- d. After studying polymer chemistry, Phuong found computer games less complex.
- e. When I was a young man, my mother enrolled me in tap dance classes.

Exercise 13–5, page 231 Possible revisions:

- a. An incredibly talented musician, Ray Charles mastered R&B, soul, and gospel styles. He even performed country music well.
- b. Environmentalists point out that shrimp farming in Southeast Asia is polluting water and making farmlands useless. They warn that governments must act before it is too late.
- c. We observed the samples for five days before we detected any growth. *Or* The samples were observed for five days before any growth was detected.
- d. In his famous soliloquy, Hamlet contemplates whether death would be preferable to his difficult life and, if so, whether he is capable of committing suicide.
- e. The lawyer told the judge that Miranda Hale was innocent and asked that she be allowed to prove the allegations false. *Or* The lawyer told the judge, "Miranda Hale is innocent. Please allow her to prove the allegations false."

Exercise 13–6, page 232 Possible revisions:

- a. Courtroom lawyers need to have more than a touch of theater in their blood.
- b. The interviewer asked if we had brought our proof of citizenship and our passports.

838 Answers to lettered exercises

- c. Experienced reconnaissance scouts know how to make fast decisions and use sophisticated equipment to keep their teams from being detected.
- d. After the animators finish their scenes, the production designer arranges the clips according to the storyboard and makes synchronization notes for the sound editor and the composer.
- e. Madame Defarge is a sinister figure in Dickens's *A Tale of Two Cities*. On a symbolic level, she represents fate; like the Greek Fates, she knits the fabric of individual destiny.

Exercise 14–1, page 238 Possible revisions:

- a. Williams played for the Boston Red Sox from 1939 to 1960, and he managed the Washington Senators and Texas Rangers for several years after retiring as a player.
- b. In 1941, Williams finished the season with a batting average of .406; no player has hit over .400 for a season since then.
- c. Although he acknowledged that Joe DiMaggio was a better all-around player, Williams felt that he was a better hitter than DiMaggio.
- d. Williams was a stubborn man; for example, he always refused to tip his cap to the crowd after a home run because he claimed that fans were fickle.
- e. Williams's relationship with the media was unfriendly at best; he sarcastically called baseball writers the "knights of the keyboard" in his memoir.

Exercise 14–2, page 239 Possible revisions:

- a. The X-Men comic books and Japanese woodcuts of kabuki dancers, all part of Marlena's research project on popular culture, covered the tabletop and the chairs.
- b. Our waitress, costumed in a kimono, had painted her face white and arranged her hair in a lacquered beehive.
- c. Students can apply for a spot in the leadership program, which teaches thinking and communication skills.
- d. Shore houses were flooded up to the first floor, beaches were washed away, and Brant's Lighthouse was swallowed by the sea.
- e. Laura Thackray, an engineer at Volvo Car Corporation, addressed women's safety needs by designing a pregnant crash-test dummy.

Exercise 14–8, page 240 Possible revisions:

- a. These particles, known as "stealth liposomes," can hide in the body for a long time without detection.
- b. Irena, a competitive gymnast majoring in biochemistry, intends to apply her athletic experience and her science degree to a career in sports medicine.

Answers to lettered exercises 839

- c. Because students, textile workers, and labor unions have loudly protested sweatshop abuses, apparel makers have been forced to examine their labor practices.
- d. Developed in a European university, IRC (Internet relay chat) was created as a way for a group of graduate students to talk about projects from their dorm rooms.
- e. The cafeteria's new menu, which has an international flavor, includes everything from enchiladas and pizza to pad thai and sauerbraten.

Exercise 14–10, page 242 Possible revisions:

- a. Working as an aide for the relief agency, Gina distributed food and medical supplies.
- Janbir, who spent every Saturday learning tabla drumming, noticed with each hour of practice that his memory for complex patterns was growing stronger.
- c. When the rotor hit, it gouged a hole about an eighth of an inch deep in my helmet.
- d. My grandfather, who was born eighty years ago in Puerto Rico, raised his daughters the old-fashioned way.
- e. By reversing the depressive effect of the drug, the Narcan saved the patient's life.

Exercise 15–1, page 249 Possible revisions:

- a. Across the hall from the fossils exhibit are the exhibits for insects and spiders.
- b. After growing up desperately poor in Japan, Sayuri becomes a successful geisha.
- c. Researchers who have been studying Mount St. Helens for years believe that a series of earthquakes in the area may have caused the 1980 eruption.
- d. Ice cream typically contains 10 percent milk fat, but premium ice cream may contain up to 16 percent milk fat and has considerably less air in the product.
- e. If home values climb, the economy may recover more quickly than expected.

Exercise 16–1, page 255 Possible revisions:

- a. Martin Luther King Jr. set a high standard for future leaders.
- b. Alice has loved cooking since she could first peek over a kitchen tabletop.
- c. Bloom's race for the governorship is futile.

840 Answers to lettered exercises

- d. A successful graphic designer must have technical knowledge and an eye for color and balance.
- e. You will deliver mail to all employees.

Exercise 17–1, page 259 Possible revisions:

- a. When I was young, my family was poor.
- b. This conference will help me serve my clients better.
- c. The meteorologist warned the public about the possible dangers of the coming storm.
- d. Government studies show a need for after-school programs.
- e. Passengers should try to complete the customs declaration form before leaving the plane.

Exercise 17–6, page 267 Possible revisions:

- a. Dr. Geralyn Farmer is the chief surgeon at University Hospital. Dr. Paul Green is her assistant.
- b. All applicants want to know how much they will earn.
- c. Elementary school teachers should understand the concept of nurturing if they intend to be effective.
- d. Obstetricians need to be available to their patients at all hours.
- e. If we do not stop polluting our environment, we will perish.

Exercise 18–2, page 271 Possible revisions:

- a. We regret this delay; thank you for your patience.
- b. Ada's plan is to acquire education and experience to prepare herself for a position as property manager.
- c. Serena Williams, the ultimate competitor, has earned millions of dollars just in endorsements.
- d. Many people take for granted that public libraries have up-to-date computer systems.
- e. The effect of Gao Xingjian's novels on other Chinese exiles is hard to gauge.

Exercise 18–5, page 273 Possible revisions:

- a. Queen Anne was so angry with Sarah Churchill that she refused to see her again.
- b. Correct
- c. The parade moved off the street and onto the beach.
- d. The frightened refugees intend to make the dangerous trek across the mountains.
- e. What type of wedding are you planning?

Exercise 18–8, page 276 Possible revisions:

- a. John stormed into the room like a hurricane.
- b. Some people insist that they'll always be available to help, even when they haven't been before.

Answers to lettered exercises 841

- c. The Cubs easily beat the Mets, who were in trouble early in the game today at Wrigley Field.
- d. We worked out the problems in our relationship.
- e. My mother accused me of evading her questions when in fact I was just saying the first thing that came to mind.

Exercise 19–1, page 285 Possible revisions:

- a. Listening to the CD her sister had sent, Mia was overcome with a mix of emotions: happiness, homesickness, and nostalgia.
- b. Cortés and his soldiers were astonished when they looked down from the mountains and saw Tenochtitlán, the magnificent capital of the Aztecs.
- c. Although my spoken Spanish is not very good, I can read the language with ease.
- d. There are several reasons for not eating meat. One reason is that dangerous chemicals are used throughout the various stages of meat production.
- e. To learn how to sculpt beauty from everyday life is my intention in studying art and archaeology.

Exercise 20–1, page 293 Possible revisions:

- a. The city had one public swimming pool that stayed packed with children all summer long.
- b. The building is being renovated, so at times we have no heat, water, or electricity.
- c. The view was not what the travel agent had described. Where were the rolling hills and the shimmering rivers?
- d. Walker's coming-of-age novel is set against a gloomy scientific backdrop; the Earth's rotation has begun to slow down.
- e. City officials had good reason to fear a major earthquake: Most [*or* most] of the business district was built on landfill.

Exercise 20–2, page 293 Possible revisions:

- a. Wind power for the home is a supplementary source of energy that can be combined with electricity, gas, or solar energy.
- b. Correct
- c. In the Middle Ages, when the streets of London were dangerous places, it was safer to travel by boat along the Thames.
- d. "He's not drunk," I said. "He's in a state of diabetic shock."
- e. Are you able to endure extreme angle turns, high speeds, frequent jumps, and occasional crashes? Then supermoto racing may be a sport for you.

Exercise 21-1, page 306

a. One of the main reasons for elephant poaching is the profits received from selling the ivory tusks.



842 Answers to lettered exercises

- b. Correct
- c. A number of students in the seminar were aware of the importance of joining the discussion.
- d. Batik cloth from Bali, blue and white ceramics from Delft, and a bocce ball from Turin have made Angelie's room the talk of the dorm.
- e. Correct

Exercise 22–1, page 312 Possible revisions:

- Every presidential candidate must appeal to a wide variety of ethnic a. and social groups to win the election.
- b. David lent his motorcycle to someone who allowed a friend to use it.
- c. The aerobics teacher motioned for all the students to move their arms in wide, slow circles.
- d. Correct
- e. Applicants should be bilingual if they want to qualify for this position.

Exercise 23–1, page 318 Possible revisions:

- Some professors say that engineering students should have hands-on a. experience with dismantling and reassembling machines.
- b. Because she had decorated her living room with posters from chamber music festivals, her date thought that she was interested in classical music. Actually she preferred rock.
- c. In my high school, students didn't need to get all A's to be considered a success; they just needed to work to their ability.
- Marianne told Jenny, "I am worried about your mother's illness." [or d. "... about my mother's illness."]
- Though Lewis cried for several minutes after scraping his knee, e. eventually his crying subsided.

Exercise 24-1, page 324

- a. Correct [But the writer could change the end of the sentence: . . . than he was.]
- b. Correct [But the writer could change the end of the sentence: . . . that she was the coach.]
- c. She appreciated his telling the truth in such a difficult situation.
- d. The director has asked you and me to draft a proposal for a new recycling plan.
- Five close friends and I rented a station wagon, packed it with food, e. and drove two hundred miles to Mardi Gras.

Answers to lettered exercises 843

Exercise 25–1, page 329

- a. Correct
- b. The environmental policy conference featured scholars whom I had never heard of. [or . . . scholars I had never heard of.]
- c. Correct
- d. Daniel always gives a holiday donation to whoever needs it.
- e. So many singers came to the audition that Natalia had trouble deciding whom to select for the choir.

Exercise 26–1, page 336 Possible revisions:

- Do you expect to perform well on the nursing board exam next week? a.
- With the budget deadline approaching, our office has hardly had b. time to handle routine correspondence.
- Correct C.
- d. The customer complained that he hadn't been treated nicely by the agent on the phone.
- Of all the smart people in my family, Uncle Roberto is the cleverest e. [or most clever].

Exercise 27-1, page 343

- When I get the urge to exercise, I lie down until it passes. a.
- Grandmother had driven our new hybrid to the sunrise church service, b. so we were left with the station wagon.
- c. A pile of dirty rags was lying at the bottom of the stairs.
- d. How did the game know that the player had gone from the room with the blue ogre to the hall where the gold was heaped?
- e. Abraham Lincoln took good care of his legal clients; the contracts he drew for the Illinois Central Railroad could never be broken.

Exercise 27–5, page 349

- The glass sculptures of the Swan Boats were prominent in the a. brightly lit lobby.
- b. Visitors to the glass museum were not supposed to touch the exhibits.
- Our church has all the latest technology, even a closed-circuit television. c.
- d. Christos didn't know about Marlo's promotion because he never listens. He is [or He's] always talking.
- Correct e.

Exercise 27–9, page 356 Possible revisions:

- a. Correct
- h. Watson and Crick discovered the mechanism that controls inheritance in all life: the workings of the DNA molecule.

844 Answers to lettered exercises

- When city planners proposed rezoning the waterfront, did they c. know that the mayor had promised to curb development in that neighborhood?
- Tonight's concert begins at 9:30. If it were earlier, I'd consider d. going.
- e. Correct

Exercise 28-1, page 365

- In the past, tobacco companies denied any connection between a. smoking and health problems.
- The volunteer's compassion has touched many lives. h.
- I want to register for a summer tutoring session. c.
- By the end of the year, the state will have tested 139 birds for avian flu. d.
- e. The golfers were prepared for all weather conditions.

Exercise 28-4, page 368

- A major league pitcher can throw a baseball more than ninety-five a. miles per hour.
- The writing center tutor will help you revise your essay. b.
- c. A reptile must adjust its body temperature to its environment.
- d. Correct
- e. My uncle, a cartoonist, could sketch a face in less than a minute.

Exercise 28–7, page 371 Possible revisions:

- The electrician might have discovered the broken circuit if she had a. gone through the modules one at a time.
- b. If Verena wins a scholarship, she will go to graduate school.
- c. Whenever a rainbow appears after a storm, everybody comes out to see it.
- d. Sarah did not understand the terms of her internship.
- e. If I lived in Budapest with my cousin Szusza, she would teach me Hungarian cooking.

Exercise 28–10, page 375 Possible answers:

- I enjoy riding my motorcycle. а.
- b. The tutor told Samantha to come to the writing center.
- The team hopes to work hard and win the championship. c.
- d. Ricardo and his brothers miss surfing during the winter.
- e. Jon remembered to lock the door. Or Jon remembered seeing that movie years ago.

Exercise 29-1, page 385

- Doing volunteer work often brings satisfaction. a.
- b. As I looked out the window of the plane, I could see Cape Cod.
- Melina likes to drink her coffee with lots of cream. c.

Answers to lettered exercises 845

- d. Correct
- e. I completed my homework assignment quickly. *Or* I completed the homework assignment quickly.

Exercise 30-1, page 390

- a. There are some cartons of ice cream in the freezer.
- b. I don't use the subway because I am afraid.
- c. The prime minister is the most popular leader in my country.
- d. We tried to get in touch with the same manager whom we spoke to earlier.
- e. Recently there have been a number of earthquakes in Turkey.

Exercise 30-4, page 392 Possible revisions:

- a. Although freshwater freezes at 32 degrees Fahrenheit, ocean water freezes at 28 degrees Fahrenheit.
- b. Because we switched cable packages, our channel lineup has changed.
- c. The competitor confidently mounted his skateboard.
- d. My sister performs the legong, a Balinese dance, well.
- e. Correct

Exercise 30-7, page 394

- a. Listening to everyone's complaints all day was irritating.
- b. The long flight to Singapore was exhausting.
- c. Correct
- d. After a great deal of research, the scientist made a fascinating discovery.
- e. Surviving that tornado was one of the most frightening experiences I've ever had.

Exercise 30-10, page 395

- a. an intelligent young Vietnamese sculptor
- b. a dedicated Catholic priest
- c. her old blue wool sweater
- d. Joe's delicious Scandinavian bread
- e. many beautiful antique jewelry boxes

Exercise 31-1, page 396

- a. Whenever we eat at the Centerville Café, we sit at a small table in the corner of the room.
- b. Correct
- c. On Thursday, Nancy will attend her first home repair class at the community center.
- d. Correct

846 Answers to lettered exercises

We decided to go to a restaurant because there was no fresh food in e. the refrigerator.

Exercise 32–1, page 404

- Alisa brought the injured bird home and fashioned a splint out of a. Popsicle sticks for its wing.
- b. Considered a classic of early animation, The Adventures of Prince Achmed used hand-cut silhouettes against colored backgrounds.
- If you complete the evaluation form and return it within two weeks, c. you will receive a free breakfast during your next stay.
- d. Correct
- Roger had always wanted a handmade violin, but he couldn't afford one. e.

Exercise 32-2, page 404

- J. R. R. Tolkien finished writing his draft of The Lord of the Rings trila. ogy in 1949, but the first book in the series wasn't published until 1954.
- b. In the first two minutes of its ascent, the space shuttle had broken the sound barrier and reached a height of over twenty-five miles.
- c. German shepherds can be gentle guide dogs, or they can be fierce attack dogs.
- Some former professional cyclists admit that the use of performanced. enhancing drugs is widespread in cycling, but they argue that no rider can be competitive without doping.
- As an intern, I learned most aspects of the broadcasting industry, but e. I never learned about fundraising.

Exercise 32-5, page 407

- The cold, impersonal atmosphere of the university was unbearable. a.
- An ambulance threaded its way through police cars, fire trucks, and h. irate citizens.
- c. Correct
- d. After two broken arms, three cracked ribs, and one concussion, Ken quit the varsity football team.
- Correct e.

Exercise 32-6, page 407

- NASA's rovers on Mars are equipped with special cameras that can a. take close-up, high-resolution pictures of the terrain.
- b. Correct
- c. Correct
- d. Love, vengeance, greed, and betrayal are common themes in Western literature.

Answers to lettered exercises 847

e. Many experts believe that shark attacks on surfers are a result of the sharks' mistaking surfboards for small injured seals.

Exercise 32-9, page 411

- a. Choreographer Alvin Ailey's best-known work, *Revelations*, is more than just a crowd-pleaser.
- b. Correct
- c. Correct
- d. A member of an organization that provides job training for teens was also appointed to the education commission.
- e. Brian Eno, who began his career as a rock musician, turned to meditative compositions in the late 1970s.

Exercise 32-11, page 416

- a. Cricket, which originated in England, is also popular in Australia, South Africa, and India.
- b. At the sound of the starting pistol, the horses surged forward toward the first obstacle, a sharp incline three feet high.
- c. After seeing an exhibition of Western art, Gerhard Richter escaped from East Berlin and smuggled out many of his notebooks.
- d. Corrie's new wet suit has an intricate blue pattern.
- e. We replaced the rickety old spiral staircase with a sturdy new ladder.

Exercise 32-12, page 416

- a. On January 15, 2012, our office moved to 29 Commonwealth Avenue, Mechanicsville, VA 23111.
- b. Correct
- c. Ms. Carlson, you are a valued customer whose satisfaction is very important to us.
- d. Mr. Mundy was born on July 22, 1939, in Arkansas, where his family had lived for four generations.
- e. Correct

Exercise 33-1, page 421

- a. Correct
- b. Tricia's first artwork was a bright blue clay dolphin.
- c. Some modern musicians (trumpeter John Hassell is an example) blend several cultural traditions into a unique sound.
- Myra liked hot, spicy foods such as chili, kung pao chicken, and buffalo wings.
- e. On the display screen was a soothing pattern of light and shadow.

Exercise 34-1, page 426

a. Do not ask me to be kind; just ask me to act as though I were.

848 Answers to lettered exercises

- When men talk about defense, they always claim to be protecting b. women and children, but they never ask the women and children what they think.
- c. When I get a little money, I buy books; if any is left, I buy food and clothes.
- d. Correct
- Wit has truth in it; wisecracking is simply calisthenics with words. e.

Exercise 34-2, page 426

- Strong black coffee will not sober you up; the truth is that time is the a. only way to get alcohol out of your system.
- Margaret was not surprised to see hail and vivid lightning; conditions b. had been right for violent weather all day.
- There is often a fine line between right and wrong, good and bad, c. truth and deception.
- d. Correct
- e. Severe, unremitting pain is a ravaging force, especially when the patient tries to hide it from others.

Exercise 35-1, page 429

- Correct [Either *It* or *it* is correct.] a.
- b. If we have come to fight, we are far too few; if we have come to die, we are far too many.
- The travel package includes a round-trip ticket to Athens, a cruise c. through the Cyclades, and all hotel accommodations.
- d. The news article portrays the land use proposal as reckless, although 62 percent of the town's residents support it.
- e. Psychologists Kindlon and Thompson (2000) offer parents a simple starting point for raising male children: "Teach boys that there are many ways to be a man" (p. 256).

Exercise 36–1, page 433

- a. Correct
- b. The innovative shoe fastener was inspired by the designer's young son.
- c. Each day's menu features a different European country's dish.
- d. Sue worked overtime to increase her family's earnings.
- e. Ms. Jacobs is unwilling to listen to students' complaints about computer failures.

Exercise 37–1, page 440

As for the advertisement "Sailors have more fun," if you consider a. chipping paint and swabbing decks fun, then you will have plenty of it.

Answers to lettered exercises 849

- b. Correct
- c. After winning the lottery, Juanita said that she would give half the money to charity.
- d. After the movie, Vicki said, "The reviewer called this flick 'trash of the first order.' I guess you can't believe everything you read."
- e. Correct

Exercise 39-1, page 448

- a. A client left his or her [*or* a] cell phone in our conference room after the meeting.
- b. The films we made of Kilauea on our trip to Hawaii Volcanoes National Park illustrate a typical spatter cone eruption.
- c. Correct
- Of three engineering fields—chemical, mechanical, and materials— Keegan chose materials engineering for its application to toy manufacturing.
- e. Correct

Exercise 40-1, page 453

- a. Correct
- b. Some combat soldiers are trained by government diplomats to be sensitive to issues of culture, history, and religion.
- c. Correct
- d. How many pounds have you lost since you began running four miles a day?
- e. Denzil spent all night studying for his psychology exam.

Exercise 41-1, page 455

- a. *MLA style:* The carpenters located three maple timbers, twenty-one sheets of cherry, and ten oblongs of polished ebony for the theater set. *APA style:* The carpenters located three maple timbers, 21 sheets of cherry, and 10 oblongs of polished ebony for the theater set.
- b. Correct
- c. Correct
- d. Eight students in the class had been labeled "learning disabled."
- e. The Vietnam Veterans Memorial in Washington, DC, had 58,132 names inscribed on it when it was dedicated in 1982.

Exercise 42-1, page 458

- a. Howard Hughes commissioned the *Spruce Goose*, a beautifully built but thoroughly impractical wooden aircraft.
- b. The old man screamed his anger, shouting to all of us, "I will not leave my money to you worthless layabouts!"

850 Answers to lettered exercises

- c. I learned the Latin term *ad infinitum* from an old nursery rhyme about fleas: "Great fleas have little fleas upon their back to bite 'em, / Little fleas have lesser fleas and so on *ad infinitum*."
- d. Correct
- e. Neve Campbell's lifelong interest in ballet inspired her involvement in the film *The Company*, which portrays a season with the Joffrey Ballet.

Exercise 44-1, page 471

- a. Correct
- b. The swiftly moving tugboat pulled alongside the barge and directed it away from the oil spill in the harbor.
- c. Correct
- d. Your dog is well known in our neighborhood.
- e. Roadblocks were set up along all the major highways leading out of the city.

Exercise 45–1, page 476

- a. Assistant Dean Shirin Ahmadi recommended offering more world language courses.
- b. Correct
- c. Kalindi has an ambitious semester, studying differential calculus, classical Hebrew, brochure design, and Greek literature.
- d. Lydia's aunt and uncle make modular houses as beautiful as modernist works of art.
- e. We amused ourselves on the long flight by discussing how spring in Kyoto stacks up against summer in London.

Exercise 46-1, page 479

a. stage, confrontation, proportions; b. courage, mountain (noun/adjective), climber, inspiration, rescuers; c. need, guest, honor, fog; d. defense (noun/adjective), attorney, appeal, jury; e. museum, women (noun/adjective), artists, 1987

Exercise 46-5, page 481

a. his; b. that, our (pronoun/adjective); c. he, himself, some, his (pronoun/adjective); d. I, my (pronoun/adjective), you, one; e. no one, her

Exercise 46-9, page 484

a. told; b. were, killed; c. brought down; d. Stay, 'll [will] arrive; e. struggled, was trapped

Exercise 46-13, page 486

a. Adjectives: weak, unfocused; b. Adjectives: The (article), Spanish, flexible; adverb: wonderfully; c. Adjectives: The (article), fragrant, the





851 Answers to lettered exercises

(article), steady; adverb: especially; d. Adjectives: hot, cold; adverbs: rather, slightly, bitterly; e. Adjectives: The (article), its (pronoun/adjective), wicker (noun/adjective); adverb: soundly

Exercise 47-1, page 493

a. Complete subjects: The hills and mountains, the snow atop them; simple subjects: hills, mountains, snow; b. Complete subject: points; simple subject: points; c. Complete subject: (You); d. Complete subject: hundreds of fireflies; simple subject: hundreds; e. Complete subject: The evidence against the defendant; simple subject: evidence

Exercise 47-5, page 496

a. Subject complement: expensive; b. Direct object: death; c. Direct object: their players' efforts; d. Subject complement: the capital of the Russian Empire; e. Subject complement: bitter

Exercise 47-6, page 496

a. Direct objects: adults and children; object complement: weary; b. Indirect object: students; direct object: healthy meal choices; c. Direct object: the work; object complement: finished; d. Indirect objects: agent, us; direct objects: our tickets, boarding passes; e. Direct object: community service; object complement: her priority

Exercise 48-1, page 501

a. In northern Italy (adverb phrase modifying met); as their first language (adverb phrase modifying speak); b. through the thick forest (adjective phrase modifying hike); with ease (adverb phrase modifying completed); c. To my boss's dismay (adverb phrase modifying was); for work (adverb phrase modifying late); d. of Mayan artifacts (adjective phrase modifying exhibit); into pre-Columbian culture (adjective phrase modifying *insight*); e. In 2002, in twelve European countries (adverb phrases modifying became)

Exercise 48-6, page 504

a. Updating your software (gerund phrase used as subject); b. decreasing the town budget (gerund phrase used as object of the preposition in); identifying nonessential services (gerund phrase used as subject complement); c. to help her mother by raking the lawn (infinitive phrase used as direct object); raking the lawn (gerund phrase used as object of the preposition by; d. Understanding little (participial phrase modifying I); passing my biology final (gerund phrase used as object of the preposition of); e. Working with animals (gerund phrase used as *subject*)

852 Answers to lettered exercises

Exercise 48–10, page 509

a. so that every vote would count (adverb clause modifying *adjusted*); b. that targets baby boomers (adjective clause modifying *campaign*); c. After the Tambora volcano erupted in the southern Pacific in 1815 (adverb clause modifying *realized*); that it would contribute to the "year without a summer" in Europe and North America (noun clause used as direct object of *realized*); d. that at a certain point there will be no more oil to extract from the earth (noun clause used as direct object of *implies*); e. when you are rushing (adverb clause modifying are overlooked)

Exercise 49-1, page 512

- a. Complex; that are ignited in dry areas (adjective clause); b. Compound;
- c. Simple; d. Complex; Before we leave for the station (adverb clause);
- e. Compound-complex; when you want to leave (noun clause)



Acknowledgments

- Scott Adams, "Dilbert" cartoon. Copyright © 2000 Scott Adams. Used by permission of Universal Uclick. All rights reserved. Jonathan Adler, excerpt from "Little Green Lies." Copyright © 2012 Policy Review. Reprinted by permission of the Heritage Foundation. AIDS table, data from UNAIDS. American Heritage Dictionary, entry for "regard." Copyright © 2011 by Houghton Mifflin Harcourt Publishing Company. Reproduced by permission from The American Heritage Dictionary of the English Language, Fifth Edition. Amherst College screen shot. Courtesy of The Trustees of Amherst College. Reproduced by permission. Becoming a College Writer photographs (in order of appearance): Copyright © Rich Vintage Photography/istockphoto.com; Copyright © Andresr/Shutterstock.com; Copyright © Jeka/Shutterstock.com; Copyright © michaeljung/Shutterstock.com; Copyright © Maksim Shmeljov/Shutterstock.com; Copyright © Samuel Borges Photography/ Shutterstock.com. Linda Ben-Zvi, excerpt from "'Murder, She Wrote': The Genesis of Susan Glaspell's Trifles," Theatre Journal 44.2 (1992), 141-62. Copyright © 1992 The Johns Hopkins University Press. Michelle Berger, excerpt from "Volunteer Army," Audubon Magazine, November-December 2010. Reprinted by permission. Eugene Boe, excerpt from "Pioneers to Eternity: Norwegians on the Prairie" from The Immigrant Experience, edited by Thomas C. Wheeler. Copyright © 1971 by Doubleday, a division of Random House, Inc. Reprinted by permission of Doubleday, a division of Random House, Inc. Isobel Coleman, excerpts from "Technology's Quiet Revolution for Women" in The Unfinished Revolution: Voices from the Global Fight for Women's Rights, edited by Minky Worden. Copyright © 2012 by Minky Worden. Reprinted with permission from Isobel Coleman and the publisher. College graduate infographic. Data provided courtesy of www.postsecondary.org. EBSCO screen shots. Reprinted by permission of EBSCO publishing. Education Next, excerpts from 13.1 (Winter 2013): 2, 3, 21. Reprinted by permission. Equal Exchange, Inc., coffee advertisement. Reproduced with permission. Stephen J. Gould, excerpt from "Were Dinosaurs Dumb?" Natural History, 87.5: 9-16. Reprinted by permission of Rhonda R. Shearer. Emma Hart, excerpts from "Work, Family, and the Eighteenth-Century History of a Middle Class in the American South" and table of contents from The Journal of Southern History 78.3 (August 2012). Copyright © 2012 by the Southern Historical Association. Reprinted by permission.
- Health insurance coverage pie chart. Data from the Kaiser Foundation.
- Lynn Hunt et al., map, "Castile and Portugal" from The Making of the West, Volume II. Copyright © 2005 by Bedford/St. Martin's. Reprinted by permission of Bedford/St. Martin's.
- Gary R. Jahn, excerpt from "The Image of the Railroad in Anna Karenina," The Slavic and East European Journal 25.2 (Summer 1981): 1-10. Reprinted with permission of AATSEEL of U.S., Inc.

854 Acknowledgments

Dorling Kindersley, excerpt from Encyclopedia of Fishing. Copyright © 1994 DK Publishing. Reprinted by permission of Penguin Group, Ltd. Lincoln Papers screen shots. From Mr. Lincoln's Virtual Library.

Jack McLaughlin, excerpt from To His Excellency Thomas Jefferson: Letters to a President. Copyright © 1991 by Jack McLaughlin. Used by permission of W.W. Norton & Company, Inc.

Merriam-Webster Online, screen shot of entry for "regard." From Merriam-Webster's Collegiate® Dictionary, 11th Edition. © 2013 by Merriam-Webster, Inc. (www.Merriam-Webster.com). Reprinted by permission.

Minnesota Department of Health screen shots. Courtesy of the Minnesota Department of Health. Reproduced by permission.

National Conference of State Legislatures screen shot. Copyright © 2013 National Conference of State Legislatures. All rights reserved.

The New York Times, screen shot from "Window into Fed Debate over a Crucial Program" from Inside NYTimes.com. A version of the article appeared in print on October 15, 2009, page B3 of the New York edition. Copyright © 2009 by The New York Times Co. Reprinted by permission.

Patagonia advertisement. Property of Patagonia, Inc. Used with permission.

Peter Popham, excerpts from The Lady and the Peacock: The Life of Aung San Suu Kvi. Reprinted by permission of The Experiment, LLC.

"The Pursuit of Property" bar graph. Data from the US Census Bureau. Anne and Jack Rudloe, excerpt from "Electric Warfare: The Fish That

Kills with Thunderbolts," by Smithsonian 24.5: 95-105. Reprinted by permission.

- David Sacks, "Tororo School, Uganda." Copyright © David Sacks Photography, 2004.
- Skin diagram, Courtesy of NIAMS Image Gallery, National Institute of Arthritis and Musculoskeletal and Skin Diseases.
- P. D. Smith, excerpts from The City: A Guidebook for the Urban Age, Bloomsbury Publishing Plc. Copyright © 2012 P. D. Smith. Reprinted with permission from Bloomsbury Publishing Plc.
- Betsy Taylor, "Big Box Stores are Bad for Main Street," from CQ Researcher (November 1999). Copyright © 1999 by CQ Press, a division of Sage Publications.
- Joseph Turner, "Sir Gawain and the Green Knight and the History of Medieval Rhetoric," Rhetoric Review 31.4 (2012): 371-88. Reprinted by permission of Taylor & Francis, LLC.
- Mark Twain, Adventures of Huckleberry Finn screen shot, Courtesy of Mark Twain in His Times: An Electronic Archive.
- Wilderness flowchart. Data from Arizona Board of Regents.
- Garry Wills, excerpt from "Two Speeches on Race," from The New York Review of Books, May 1, 2008. Reprinted by permission of The Wylie Agency.
- World Wildlife Fund advertisement. Courtesy of World Wildlife Fund, WWF-www.worldwildlife.org.
- Fred Zwicky, "Tornado Touch." Photo by Fred Zwicky. Copyright © 2004.

ree ebooks ==> Index

free ebooks ==> www.ebook777.com

Α

a, an. See also the a vs. an, 377, 818 choosing, with common nouns, 381 - 82defined, 375 multilingual/ESL challenges with, 375-77, 381-82 needed, 213 omission of, 213, 381-82 Abbreviations, 450-54 acronyms as, 451 in APA documentation, 692, 727 - 28in Chicago papers, 756, 757 familiar, 450-51 inappropriate, 453 Latin, 452 in MLA documentation, 586, 588, 592, 593, 595, 597, 601-02,606 periods with, 442-43, 450-51 plurals of, 432, 452 for titles with proper names, 450 for units of measurement, 451-52, 453 abide by (not with) a decision, 272 Absolute concepts (such as unique), 335-36 Absolute phrases commas with, 413-14 defined, 505 Abstract nouns, 270

Abstracts in APA papers, 724-25, 730, 810 in databases, 527, 544-45 keywords and, 724-25, 810 Academic degrees, abbreviations for, 450 - 51Academic habits, developing. See Habits of mind Academic reading and writing, 108-75. See also Becoming a college writer; Sample student writing analysis papers, 109-41 APA papers, 662-738 argument papers, 141-75 audience for, 18-19 Chicago papers, 739-88 e-mail, 20, 817 literary analysis papers, 176-98 manuscript formats, 805, 807-12 APA format, 723-28, 809-12 Chicago format, 779-82 MLA format, 652-55, 807-08 MLA papers, 556-661 questions asked in the disciplines, 791-93 research papers, 514-55 writing in the disciplines, 790-804 accept, except, 818 according to (not with), 272 Acronyms, 451 Active reading. See Reading

Index-1



Index-2

Active verbs, 200-04. See also Active voice Active voice vs. be verbs, 202 changing to passive, 494, 498-99 vs. passive, 200-04, 498-99 shifts between passive and, avoiding, 229-30 and wordy sentences, 254 adapt, adopt, 818 AD, BC (CE, BCE), 451 Addresses. See also URLs commas with, 415 e-mail, 471 numbers in, 455 ad hominem fallacy, 150-51 Adjective clauses avoiding repetition in, 389-90 defined, 506 punctuation of, 409-10 words introducing, 506-07 Adjective phrases infinitive, 503-04 introductory, with comma, 403-04 participial, 502-03 prepositional, 499-501 punctuation of, 410-11 restrictive (essential) vs. nonrestrictive (nonessential), 410-11 Adjectives and absolute concepts, 335-36 and adverbs, 330-37, 485-86 commas with coordinate, 406 comparative forms (with -er or more), 334-36 defined, 484-85 after direct objects (object complements), 332, 495 hyphens with, 469 after linking verbs (subject complements), 331-32, 493-94

no commas with cumulative, 406, 418 order of, 394-95 with prepositions (idioms), 398-99 superlative forms (with -est or most), 334-36 adopt. See adapt, adopt, 818 Adverb clauses comma with, 403-04 defined, 507 no comma with, 419-20 punctuation of, 403-04, 419-20 words introducing, 507 Adverb phrases infinitive, 503-04 prepositional, 499-501 Adverbs. See also Conjunctive adverbs and adjectives, 330-37 avoiding repetition of, in clauses, 389-90 comparative forms (with -er or more), 334-36 defined, 485-86 introducing clauses, 389-90, 506 - 08no comma after, 419 placement of, 392 relative, 389-90, 506-07 superlative forms (with -est or most), 334-36 adverse, averse, 819 Advertisements. See Multimodal texts advice, advise, 819 affect, effect, 819 aggravate, 819 Agreement of pronoun and antecedent, 307-13 with antecedents joined by and, 310with antecedents joined by either . . . or or neither . . . nor, 312

Index-3

with antecedents joined by or or nor, 312 with collective nouns (audience, family, team, etc.), 310 with generic nouns, 309 with indefinite pronouns (anyone, each, etc.), 308-09 and sexist language, avoiding, 308-09, 311 Agreement of subject and verb, 295-307 with collective nouns (audience, family, team, etc.), 301-02 with company names, 305 with gerund phrases, 305 with indefinite pronouns, 300-01 with intervening words, 295, 298 with nouns of plural form, singular meaning (athletics, economics, etc.), 305 standard subject-verb combinations, 295, 296-97 with subject, not subject complement, 303 with subject after verb, 302-03 with subjects joined with and, 298-99 with subjects joined with or or nor, 299 with the number, a number, 302 with there is, there are, 302-03 with titles of works, 305 with units of measurement, 302 with who, which, that, 304 with words between subject and verb, 295, 298 with words used as words, 305 agree to, agree with, 272, 819 ain't (nonstandard), 819 Aircraft, italics for names of, 457 Alignment of text (left, right, centered, justified)

in APA papers, 724, 809-12

in Chicago papers, 780 in MLA papers, 652, 807-08 all (singular or plural), 300 all-, as prefix, with hyphen, 470 all ready, already, 819 all right (not alright), 819 all together, altogether, 819 allude, 819 allusion, illusion, 819 almost, placement of, 218-19 a lot (not alot), 820 already. See all ready, already, 819 alright (nonstandard). See all right, 819 although avoiding with but or however, 391 introducing subordinate clause, 488-89, 506-09 no comma after, 421 altogether. See all together, altogether, 819 American Psychological Association. See APA papers among, between. See between, among, 820 amongst, 820 amoral, immoral, 820 amount, number, 820 a.m., p.m., AM, PM, 451 am vs. is or are. See Agreement of subject and verb an, a. See a, an Analogy as argument strategy, 144, 146 false, 146 as pattern of organization, 96 Analysis. See also Analysis papers critical thinking, 109-24 evaluating sources, 142-56, 524-27, 538-55 of literature, 177-81, 184-86 synthesizing sources APA style, 678-79 MLA style, 578-82

Index-4

Analysis (cont.) of visual and multimodal texts, 127 - 32of written texts, 108-24 Analysis papers, 109-41. See also Literature, writing about and critical thinking, 109-24, 127 - 37drafting, 119-24 evidence for, 119-24, 135-37 interpretation in, 119-24, 135-37 judgment in, 121-23, 137 revising, 55-56 sample papers, 124-27, 137-41, 195–98 summaries in balancing with analysis, 119-20, 122, 136 revising, 55-56 writing, 118-19, 133-34 thesis in, 121-23, 137 writing guide for, 122-23 and antecedents joined by, 310 comma with, 402-03 as coordinating conjunction, 206-07,488 excessive use of, 239-40 no comma with, 417, 420 no semicolon with, 425 parallelism and, 206-07 subjects joined by, 298-99 and etc. (nonstandard), 820 and/or avoiding, 820 slash with, 448 angry with (not at), 272, 820 Annotated bibliography, 553-55 sample entry (MLA style), 553 writing guide for, 554-55 Annotating texts electronic texts, 117, 130-31 to generate ideas, 25-26, 110-12

guidelines for, 114 literary texts, 177 visual or multimodal texts, 130-31 sample annotated visual text, 131 written texts, 110-12, 114 sample annotated written texts, 111-12, 579 ante-, anti-, 820 Antecedent agreement of pronoun and, 307-13 defined, 307, 313, 479 pronoun reference, 313-19 singular vs. plural, 307-13 unclear or unstated, 315-16 of who, which, that, 304 Anthology or collection, selection in APA citation of, 708–09 Chicago citation of, 761-62, 771 citation at a glance, 772-73 MLA citation of, 591, 624-25 citation at a glance, 626-27 anti-, ante-. See ante-, anti-, 820 Antonyms (opposites), 464–65 a number (plural), the number (singular), 302 anxious, 820 any, 300 anybody (singular), 300, 308-09, 820 anymore, 820 anyone (singular), 300, 308-09, 820 anyone, any one, 821 anyplace, 821 anything (singular), 300, 308-09 anyways, anywheres (nonstandard), 821 APA papers, 662–738 abstracts in, 724-25, 730, 810 authority in, 527, 665–66 author note in (optional), 809 citation at a glance article from a database, 700-01

Index-5

article in a journal or magazine, 698-99 book, 707 section in a Web document, 714 - 15citations, in-text directory to models for, 681 models for, 681-88 evidence for, 664-66 footnotes formatting, 724, 811 sample, 731, 811 keywords in, 724-25, 730, 810 manuscript format, 723-28, 809-12 numbers in, 454, 810 organizing, 664 plagiarism in, avoiding, 666-70 reference list authors and dates in, 690-92, 694-96 directory to models for, 688-90 DOIs (digital object identifiers) in, 694 formatting, 726-28, 812 general guidelines for, 692-94 models for, 693-722 place of publication in, 693 publisher in, 693 sample, 738, 812 titles in, 692 URLs in, 694 volume, issue, and page numbers in, 693 sample paper, 729-38 signal phrases in, 674-78 sources in citing, 666-70, 680-722 integrating, 671–79 synthesizing, 678-79 uses of, 664-66 supporting arguments in, 664-66, 678 - 79

tables in formatting, 726 sample, 734 tenses in, 353, 674, 681 thesis in, 663-66 title page, 723, 729, 809 URLs in, 694, 728 Apostrophes, 429-34 in contractions, 431 misuse of, 432-33 in plurals, 431-32 in possessives, 429-31 Apposition, faulty, 216 Appositive phrases, 505 Appositives (nouns that rename other nouns) case of pronouns with, 321 colon with, 427 commas with, 411 dashes with, 445 defined, 321, 411, 505 no commas with, 419 as sentence fragments, 282 Appropriate language (avoiding jargon, slang, etc.), 257-68 Apps, citing APA style, 719 MLA style, 637 Archetypes, in literature, questions to ask about, 181 are vs. is. See Agreement of subject and verb Argument papers, 141–75. See also Arguments, evaluating appeals in, 158 audience for, 157-58 common ground in, 158, 159–60, 166, 174 context in, 156-57, 174 counterarguments in addressing, 164-66, 174 reflecting on, 142, 153-55 revising for, 55

Index-6

Argument papers (cont.) credibility in, 158, 159-60 evidence in, 158, 161-64, 174 introduction to, 159-60 lines of argument in, 160-61 purpose in, 156-57 researching, 156-57 sample paper, 167-73 support for, 160-64 thesis in, 159-60, 174 writing guide for, 174-75 Arguments, evaluating, 142-56. See also Argument papers argumentative tactics, 143-55 assumptions, 147-48 bias, 150-51, 547-48 claims, 147-48 deductive reasoning, 148-49 ethos (ethical appeals), 152 fairness, 150-55 generalizations, faulty, 144 inductive reasoning, 143-45 logical fallacies, 143-53 logos (logical appeals), 152 pathos (emotional appeals), 150 - 53Article from a database, citing. See also Articles in periodicals APA style, 697-702 citation at a glance, 700-01 Chicago style, 764-70 citation at a glance, 768-69 MLA style, 608-18 citation at a glance, 612-13 Articles (a, an, the), 375-86. See also a, an; the Articles in periodicals. See also Article from a database capitalizing titles of, 474 APA style, 692, 724, 727 Chicago style, 780 MLA style, 601, 653

citation at a glance APA style, 698–99 Chicago style, 766-67 MLA style, 610-11 citing APA style, 697–706 Chicago style, 764-71 MLA style, 608-21 finding, 523–24 previewing, 541, 543-44 quotation marks for titles of, 436 APA style, 692, 724, 727 Chicago style, 780 MLA style, 601, 653 Artwork, italics for titles of, 456-57 as ambiguous use of, 821 needed word, 212 parallelism and, 207-08 pronoun after, 322 as, like. See like, as, 829 Assessment, self-, 77, 80-86. See also Reflection Assignments samples of, 797-804 understanding, 3, 17, 791-93, 797-804 Assumptions, in arguments, 147 - 48as to, 821 at, in idioms (common expressions) with adjectives, 398-99 vs. in, on, to show time and place, 396-98 with verbs, 399-400 athletics (singular), 305 audience. See Collective nouns Audience for argument paper, 157-58 assessing, 12, 16, 18-19 and document design, 805 for e-mail, 20 and genre (type of writing), 19-22



nd	ex	_	7

and global (big-picture) revision, 57,60-61 and level of formality, 263-64 thesis and, 30-33 Audio sources. See Multimedia sources, citing Authority, establishing in research papers, 527 in APA papers, 665-66 in Chicago papers, 742 in MLA papers, 560-61, 575-76 Author note, in APA papers, 809 Authors of literary works vs. narrators or speakers, 188 referring to, 187 of sources in APA reference list, 690-92, 694-96 in Chicago notes and bibliography, 757-59 identifying, 549, 604-05 in MLA works cited list, 596-97, 601, 603-08, 638-39 in reposted files, 638-39 Auxiliary verbs. See Helping verbs averse. See adverse, averse, 819 awful, 821 awhile, a while, 821 Awkward sentences, 214-18

B

back up, backup, 821
bad, badly, 333–34, 821
Bandwagon appeal fallacy, 150–51
Base form of verb, 338, 483
modal (*can, might, should*, etc.)
with, 348, 365–68
in negatives with *do*, 368–69
BC, AD (BCE, CE), 451

be, as irregular verb, 338-39, 346, 359,484 be, forms of, 296, 359, 482-83 vs. active verbs, 202 and agreement with subject, 295-307 in conditional sentences, 371 as helping verbs, 202, 360-61, 362-64, 482-83 as linking verbs, 202, 348, 387, 493-94 in passive voice, 200-01, 362-64, 498-99 in progressive forms, 351, 360-61, 363 and subjunctive mood, 354-56 in tenses, 340, 349-51 as weak verbs, 202 because avoiding after reason . . . is, 217, 832 avoiding with so or therefore, 391 introducing subordinate clause, 488 - 89not omitting, 208 Becoming a college writer, 1-8 counterarguments, 142 curiosity, 3, 10, 514, 518 editing log, 68 engagement, 4, 50, 108, 518 habits of mind, 2-8 curiosity, 3, 10, 514, 518 engagement, 4, 50, 108, 518 reflection, 6-7, 77, 80-86, 142, 518 responsibility, 5-6, 518, 530-37, 569 practice writing prompt, 7-8 reading, 108 reflection, 6-7, 77, 80-86, 142, 518 responsibility, 5-6, 518, 530-37, 569 Beginning of essay. See Introduction

Index-8

Beginning of sentences capitalizing words at, 474 numbers at, 454 varying, 246 being as, being that (nonstandard), 821 beside, besides, 822 better, best, 334-35 between, among, 822 Bias, signs of, 150–51, 547–48 Biased language, avoiding, 150-51, 268. See also Sexist language, avoiding Bible citing APA style, 688, 712 Chicago style, 762 MLA style, 595, 628-29 no italics for, 457 punctuation between chapter and verse, 428 Bibliography. See also Reference list (APA); Works cited list (MLA) annotated, 553-55 sample entry (MLA style), 553 writing guide for, 554-55 Chicago style directory to models for, 754-55 formatting, 782 models for, 753-79 sample, 788 scholarly, 525, 527 working, 530-33 information for, 49, 532-33 Block quotation. See Quotations, long Blog citing APA style, 716 Chicago style, 774-75 MLA style, 634 to explore ideas, 29 to improve English-language skills, 358 Body of essay, 42-46

Books capitalizing titles of, 474 APA style, 692, 724, 727 Chicago style, 780 MLA style, 601, 653 citation at a glance APA style, 707 Chicago style, 760-61, 772-73 MLA style, 622, 626-27 citing APA style, 706-12 Chicago style, 759-64 MLA style, 621-30 italics for titles of, 456-57 APA style, 692, 724, 727 Chicago style, 780 MLA style, 601, 653 library catalog for finding, 523, 541 previewing, 527, 543 Borrowed language and ideas. See Citing sources; Plagiarism, avoiding both . . . and, 488 parallelism and, 207 Brackets, 446 APA style, 673 Chicago style, 749 in literary analysis papers, 189 MLA style, 572 Brainstorming, 27, 69-70 bring, take, 822 Broad reference of this, that, which, it, 314-15 burst, bursted; bust, busted, 822 Business writing audience for, 19 e-mail, 20, 817 letters, 814 memos, 799-800, 816 reports, 813 résumés, 815 sample assignment and proposal, 799-800, 813

Index-9

but avoiding with *although* or *however*, 391 comma with, 402–03 as coordinating conjunction, 206–07, 488 excessive use of, 239–40 no comma with, 417, 420 no semicolon with, 425 parallelism and, 206–07 as preposition, 487 *by*, not omitting, 208

С

can, as modal verb, 348, 365-66, 482-83 can, may, 822 capable of (not to), 272 capital, capitol, 822 Capitalization, 472-76 after colon, 427-28, 475-76 APA style, 724 Chicago style, 780 MLA style, 653 of first word of sentence, 474 misuse of, 472-73 of proper nouns, 472-73 in quotations, 475 of terms for Internet, 473 of titles of persons, 473 of titles of works, 474 APA style, 474, 692, 724, 727 Chicago style, 780 MLA style, 601, 653 capitol. See capital, capitol, 822 Captions, 46 APA style, 726, 813 Chicago style, 780-81 MLA style, 654, 659 Case. See Pronoun case Catalog, library, 523, 541 Cause and effect

as pattern of organization, 98 reasoning, 146-47 CE, BCE (AD, BC), 451 censor, censure, 822 Central idea. See Focus; Thesis cf., 452 Characters, in literary analysis, 180, 187, 188 Charts, using in documents, 43-46. See also Visuals, in documents in APA papers, 726 in Chicago papers, 780-81 in MLA papers, 654 Chicago Manual of Style, The, 739, 753,756 Chicago papers, 739-88 authority in, 527, 742 authors in, 757-59 bibliography, 753-79 directory to models for, 754-55 formatting, 782 models for, 756-79 sample, 788 citation at a glance article from a database, 768-69 article in a journal, 766–67 book, 760-61 letter in a published collection, 772-73 primary source from a Web site, 776-77 DOIs (digital object identifiers) in, 757, 781 evidence for, 741-43 footnotes or endnotes, 753-79 directory to models for, 754-55 formatting, 782 models for, 756-79 sample, 787 manuscript format, 779-82 organizing, 741 plagiarism in, avoiding, 743-47 sample pages, 783-88

Index-10

Chicago papers (cont.) signal phrases in, 750-53 sources in citing, 743-47, 753-79 integrating, 747-53 uses of, 741-43 supporting arguments in, 741-43 tenses in, 750 thesis in, 740-43 URLs in, 757, 780-81 Choppy sentences, 235, 238 Citation at a glance APA style article from a database, 700-01 article in a journal or magazine, 698-99 book, 707 section in a Web document, 714-15 Chicago style article from a database, 768-69 article in a journal, 766-67 book, 760-61 letter in a published collection, 772-73 primary source from a Web site, 776-77 MLA style article from a database, 612-13 article in a journal, 610–11 book, 622 selection from an anthology or a collection, 626-27 short work from a Web site, 632-33 Citations. See Citation at a glance; Citing sources; Documenting sources cited in, for a source in another source, 687. See also quoted in cite, site, 822 Citing sources. See also Documenting sources;

Integrating sources; Plagiarism, avoiding; **Ouotations** APA style, 666-70, 680-722 Chicago style, 743-47, 753-79 choosing a citation style, 795 common knowledge in APA papers, 667 in Chicago papers, 743 in MLA papers, 565-66 in literary analysis papers, 189-95 MLA style, 563-69, 582-651 responsibility and, 5-6 reviewer comments about, 56 Claims. See Arguments, evaluating; Thesis class. See Collective nouns Class (social) in literature, questions to ask about, 180 Classification, as pattern of organization, 98 Clauses. See Independent clauses; Subordinate clauses Clichés, 273-74 climactic, climatic, 823 Clustering, of ideas, 27-28 coarse, course, 823 Coherence, 99–105 Collaborative writing, responsibility and, 5-6. See also Reviewers Collective nouns (audience, family, team, etc.) agreement of pronouns with, 310 agreement of verbs with, 301–02 Colloquial words, 263, 465 Colon, 427-29 with appositives (nouns that rename other nouns), 427 capitalization after, 427-28, 475-76 APA style, 724 Chicago style, 780 MLA style, 653 for emphasis, 245



Index-11

to fix run-on sentences, 290-91 with greetings and salutations, 428 between hours and minutes, 428 introducing quotations, 427, 438 with lists, 427 misuse of, 428 outside quotation marks, 438 with ratios, 428 between titles and subtitles of works, 428 Combining sentences (coordination and subordination), 233-39 Commands. See Imperative mood; Imperative sentences Commas, 402-22. See also Commas, unnecessary with absolute phrases, 413-14 in addresses, 415 with and, but, etc., 402-03 with contrasted elements, 414 between coordinate adjectives, 406 before coordinating conjunctions, 402-03 in dates, 415 with interrogative tags, 414 with interruptions (he writes etc.), 413, 414 after introductory elements, 403-04, 439 with items in a series, 405 joining ideas with, 402-03 with mild interjections, 414 with modifiers, 406 with nonrestrictive (nonessential) elements, 408-12 with nouns of direct address, 414 in numbers, 415 with parenthetical expressions, 413 with quotation marks, 414, 437 - 38

with semicolons, 424 to set off words or phrases, 412 - 14with titles following names, 415 with transitional expressions, 412 - 13before which or who, 409-10 with yes and no, 414 Commas, unnecessary, 417-22 between adjective and noun, 418 - 19between adverb and adjective, 419 after although, 421 after and, but, etc., 420 between compound elements, 417 before concluding adverb clauses, 419 - 20after a coordinating conjunction, 420between cumulative adjectives, 406, 418 with indirect quotations, 421 in an inverted sentence (verb before subject), 420 before a parenthesis, 421 with a question mark or an exclamation point, 421 with restrictive (essential) elements, 419 before or after a series, 418 between subject and verb, 417 - 18after such as or like, 421 between verb and object, 417-18 Comma splices. See Run-on sentences Comments, in online articles, citing APA style, 705 MLA style, 616-17 Comments on a draft, understanding. See Revising with comments committee. See Collective nouns



Index-12

Common ground, establishing in an argument, 158, 159-60, 166, 174 Common knowledge in APA papers, 667 in Chicago papers, 743 in MLA papers, 565-66 Common nouns, 376-84, 472-73 Common terms, abbreviations for, 450-51 Company names abbreviations in, 450-51, 453 agreement of verb with, 305 Comparative form of adjectives and adverbs (with -er or more), 334-36. See also Superlative form of adjectives and adverbs (with -est or most) compare to, compare with, 823 Comparisons with adjectives and adverbs, 334-36 needed words in, 211-13 parallel elements in, 207-08 as pattern of organization, 95-96 with pronoun following than or as, 322 complement, compliment, 823 Complements, object, 495 Complements, subject adjectives as, 331-32, 493-94 case of pronouns as, 320 defined, 493 and subject-verb agreement, 303 Complete subject, 490-91 Complex sentences, 511 compliment. See complement, compliment, 823 comply with (not to), 272 Compound antecedents, 310, 312 Compound-complex sentences, 511 Compound elements case of pronoun in, 320-21

comma with, 402-03 needed words in, 210-11 no comma with, 417 parallelism and, 206-08 Compound nouns (father-in-law etc.) plural of, 460 possessive case of, 430 Compound numbers, hyphens with, 469 Compound predicates fragmented, 283 no comma in, 403, 417 Compound sentences comma in, 402-03 defined, 510-11 excessive use of, 239-40 semicolon in, 423-24 Compound subjects agreement of pronoun with, 310, 312 agreement of verb with, 298-99 defined, 491 Compound verbs. See Compound predicates Compound words in dictionary entry, 464 hyphens with, 468-69 plural of, 460 Conciseness, 252-56 Conclusion in deductive reasoning, 148-49 of essay, 46-48 in inductive reasoning, 143-45 Concrete nouns, 270-71 Conditional sentences, 369-71. See also Subjunctive mood Confused words, 271-72. See also Glossary of usage Conjunctions, 488-89. See also Conjunctive adverbs in coordination and subordination, 233-37 to fix run-on sentences, 289-90

Index-13

Conjunctive adverbs comma after, 412-13, 489 and coordination, 234 defined, 489 and run-on sentences, 289-90 semicolon with, 289, 290, 423-24, 489 Connotation (implied meaning of word), 269-70 conscience, conscious, 823 Consistency in headings, 205-06 in lists, 206 in mood and voice, 229-30 in paragraphs, 102 in point of view, 226-28 in questions and quotations, 230-31 in verb tense, 228-29 Context, establishing in APA papers, 676–78 in argument papers, 156-57, 174 in Chicago papers, 753 in literary analysis papers, 188 in MLA papers, 569, 577-78 when researching, 516, 527 Context, in literature, questions to ask about, 180 continual, continuous, 823 Contractions, apostrophe in, 431 Contrary-to-fact clauses, 355-56, 371 Contrast, as pattern of organization, 95-96 Contrasted elements, comma with, 414 Conventions (standard practices) in business writing, 799-800 in the disciplines, 790-96 of genres (types of writing), 12-13, 19-22 in literary analysis papers, 186-87 in nursing practice papers, 803-04 in science writing, 801-02

in writing about psychology, 797-99 Conversations, academic and research. See also Synthesizing sources; Talking and listening active reading and, 112-14 arguments and, 142, 156-57 in the disciplines, 790-96 engagement with, 4, 108 genre and, 21 getting the big picture of, 516 joining, 514-15, 520-21 responsibility and, 518, 569. See also Using sources responsibly synthesizing, 579-80 and thinking like a researcher, 518 Conversing with a text, 112–14, 132 Coordinate adjectives, comma with, 406 Coordinating conjunctions comma before, 402-03 coordination and, 233-34, 236 defined, 488 to fix run-on sentences, 289-90 no comma after, 417, 420 no semicolon with, 425 parallelism and, 206-07 Coordination for combining ideas of equal importance, 233-34, 236 comma and coordinating conjuntion for, 402-03 excessive use of, 239-40 for fixing choppy sentences, 235, 238 for fixing run-on sentences, 289 - 90and subordination, 239-40 Copies, of drafts, saving, 48-49 Correlative conjunctions defined, 488 parallelism with, 207



Index-14

could, as modal verb, 348, 365-67, 482-83 could care less (nonstandard), 823 could of (nonstandard), 823 council, counsel, 824 Counterarguments addressing, 142, 164-66, 174 in APA papers, 666 in Chicago papers, 742-43 fairness and, 153-55 in MLA papers, 561 reflecting on, 142, 153-55 revising for, 55 Count nouns, articles (*a*, *an*, *the*) with, 376-81 Countries, abbreviations for, 450-51 couple. See Collective nouns course. See coarse, course, 823 Course materials, citing APA style, 687, 721 MLA style, 642–43 Cover letters, for portfolios, 77, 80 - 86Credibility, establishing, 158, 159-60. See also Authority criteria, 824 Critical reading. See Reading Critical thinking for analysis, 109-24, 127-37 about arguments, 142-56 and engagement with texts, 108 evaluating sources, 538-55 introduction to, 1-8 about literature, 176-81 crowd. See Collective nouns Culture and race, in literature, questions to ask about, 181 Cumulative adjectives no comma with, 406, 418 order of, 394-95 Cumulative sentences, 244 Curiosity, developing, 3, 10, 14-15, 514, 518

D

-d, -ed, verb ending, 338, 346-47, 360 Dangling modifiers, 222-26 Dashes, 444-45 for emphasis, 245 to fix run-on sentences, 290–91 data, 824 Database, article from. See Article from a database, citing Databases, for finding sources, 523-24, 541 Dates abbreviations in, 451, 453 in APA reference list, 692 capitalization of, 473 commas with, 415 in MLA works cited list, 601-02 numbers in, 455 Days of the week abbreviations of, 453 capitalization of, 473 Deadlines, planning and, 13, 24, 516 - 17Debates. See Argument papers; Arguments, evaluating Declarative sentences, 512 Deductive reasoning, 148-49 Definite article. See the Definition as pattern of organization, 99 of words, 269-70, 464-65 Degrees, academic, abbreviations for, 450–51 Demonstrative pronouns, 480-81 Denotation (dictionary definition of word), 269 Dependent clauses. See Subordinate clauses Description, as pattern of organization, 93-94 Descriptive word groups. See Adjective phrases; Adverb phrases



Design. See Document design; Visuals, in documents desirous of (not to), 272 Detail, adequate, 53-54, 90-91, 184-85. See also Development, adequate; Evidence Determiners, 375-86 Development, adequate, 53-54, 90-91. See also Organization, patterns of Diagrams, using in documents, 43 - 46Dialects, 261-62 Dialogue, 191-92, 435 Diction. See Words Dictionaries, using, 461-65 different from, different than, 272, 824 differ from, differ with, 824 Digital file, MLA citation of, 638-39, 644-46, 647-48 Digital object identifier. See DOI (digital object identifier) Digital sources. See Web sources Direct address, commas with, 414 Direct language, 253-54 Direct objects case of pronouns as, 320-21 defined, 494 followed by adjective or noun (object complement), 495 placement of adverbs and, 392 transitive verbs and, 494 Directories, to documentation models APA style, 681, 688-90 Chicago style, 754–55 MLA style, 585, 598–600 Directories, Web, 525 Direct questions. See Questions, direct and indirect Direct quotations. See Quotations, direct and indirect disinterested, uninterested, 824

Division, as pattern of organization, 98-99 Division of words in dictionary entry, 464 hyphen and, 470-71 do, as irregular verb, 340 do, forms of in forming negatives, 368-69 as helping verbs, 482 and subject-verb agreement, 296, 345-46 do vs. does. See Agreement of subject and verb Document design, 805-17 academic manuscripts, 805, 807-12 APA format, 723-28, 809-12 Chicago format, 779-82 MLA format, 652–55, 807–08 business letters, 814 and critical reading, 128-29 e-mail, 20, 817 format options, 13, 23, 805 genre (type of writing) and, 13, 19 - 22headings in APA papers, 725, 731-36, 809 - 13in Chicago papers, 781 in MLA papers, 653-54, 808 lists in, 815-17 memos, 816 model documents, 805-17 for purpose and audience, 46, 805 résumés, 814 visuals, 43-46 in APA papers, 726, 734, 813 in Chicago papers, 780-81 in MLA papers, 654, 659 Documenting sources APA style, 680-722 Chicago style, 753-79 choosing a documentation style, 795

Index-16

Documenting sources (cont.) in literary analysis papers, 189-95 MLA style, 582-651 responsibility and, 5-6. See also Using sources responsibly reviewer comments about, 56 in the disciplines, 795 does vs. do. See Agreement of subject and verb DOI (digital object identifier) in APA citations, 694 in Chicago citations, 757, 781 don't vs. doesn't, 824. See also Agreement of subject and verb Dots, ellipsis. See Ellipsis mark Double comparatives and superlatives, avoiding, 335 Double-entry notebook, 112-13, 132 Double negatives, avoiding, 336, 369 Doublespeak, avoiding, 258-59 Double subjects, avoiding, 388-89 Drafting essays analysis papers, 123 annotated bibliographies, 555 argument papers, 175 body, 42-46 conclusion, 46-48 introduction, 39-42 literacy narratives, 78-79 portfolio cover letters, 84-85 and saving files, 48-49 thesis, 29-36, 39-42 Drawing conclusions (deductive reasoning), 148-49 Dropped quotation, avoiding in APA papers, 675 in Chicago papers, 751-52 in MLA papers, 575 due to, 824

Е

each (singular), 300, 308-09, 824

E-books, citing APA style, 708 Chicago style, 759 MLA style, 621, 623 economics (singular), 305 -ed, verb ending, 338, 346-47, 360 Editing log, 59, 68 Editing sentences, 65-66, 68 effect. See affect, effect, 819 Effect. See Cause and effect e.g. ("for example"), 452, 825 either (singular), 300, 308-09, 312, 825 either . . . or, 488 and parallel structure, 207 and pronoun-antecedent agreement, 312 and subject-verb agreement, 299 either . . . or fallacy, 147 -elect, hyphen with, 470 Electronic documents. See also Web sources annotated bibliographies, 554 annotating, 117, 130-31 e-mail messages, 20, 817 managing, 48-49 reading, 117 sharing, 13 elicit, illicit, 825 Ellipsis mark in arguments, 154 for omissions in sources, 447 APA style, 672-73 Chicago style, 748-49 MLA style, 571-72, 807 Elliptical clause, dangling, 223 E-mail addresses, division of, 471 audience for, 20 effective, 20, 817 formatting, 817 italics in, 456



emigrate from, immigrate to, 825 eminent, imminent, 825 Emotional appeals (pathos), in argument, 150-53, 158 Emphasis, 232-45 active verbs for, 200-04 choppy sentences and, 235, 238 italics for, avoiding, 456 parallel structure and, 244-45 punctuation for, 245, 443, 444 sentence endings for, 243-44 subordinating minor ideas for, 241 - 42Enc. ("enclosure"), in business writing, 814 Ending. See Conclusion Endnotes. See Footnotes or endnotes End punctuation, 442-44 Engagement with arguments, 143-56 with literary works, 176-77 with other writers, 4, 50 with research topic, 515, 518 with written texts, 108 English as a second language (ESL). See Multilingual writers enthused, 825 -er ending (faster, stronger), 334-35 Errors, identifying, 68 ESL (English as a second language). See Multilingual writers especially, and sentence fragments, 283-84 -es, -s spelling rules, for plurals, 452, 460 as verb ending, 295, 296-97, 344-45 Essays. See also Sample student writing drafting, 4, 39-48 planning, 11-49

researching, 514-55 revising, 57-65 saving drafts of, 48-49 -est ending (fastest, strongest), 334-35 et al. ("and others"), 452 in APA papers, 683, 691 in Chicago papers, 757 in MLA papers, 588, 597 etc., 452, 825 Ethos (ethical appeals), in arguments, 152, 158 Etymology, 464-65 Euphemisms, avoiding, 258-59 Evaluating arguments. See Arguments, evaluating Evaluating sources, 524-27, 538-55 even, placement of, 218-19 eventually, ultimately, 825 everybody, everyone, everything (singular), 300, 308-09, 825 everyone, every one, 825 Evidence adding for support, 54 in analysis papers, 119-24, 135-37 in APA papers, 664-66 in argument papers, 158, 161-64, 174 in Chicago papers, 741-43 in literary analysis papers, 184-85 in MLA papers, 559-61 for papers in the disciplines, 793-94 ex-, hyphen with, 470 Exact language, 269–76 Examples as evidence, 54, 163 as pattern of organization, 91-93 as sentence fragments, 284 except. See accept, except, 818 Excerpts, of articles and books, online, 544-45



Index-18

Exclamation points, 443 and MLA citation, 438, 584-85 no comma with, 421 with quotation marks, 438 Exclamations. See Interjections Exclamatory sentence, 512 expect, 826 Expert opinion, using as support, 164 Explaining a point, 53-54 Expletives there, it and subject following verb, 387-88, 492, 498 and subject-verb agreement, 302-03 and wordy sentences, 254 explicit, implicit, 826 Expressions idiomatic (common), 272-73 regional, 261-62 transitional, 412-13, 423-24 trite. See Clichés worn-out. See Clichés

F.

Facebook (and other social media), citing APA style, 687, 722 Chicago style, 779 MLA style, 593, 650 Facts in APA papers, 664-65, 676 in argument papers, 162-63 in Chicago papers, 741, 752-53 in MLA papers, 559-60, 577, 581 scientific, and verb tense, 352 Fairness, in arguments assessing, 142, 150-55 establishing, 142, 164-66 Fallacies, logical either . . . or fallacy, 147

false analogy, 146 hasty generalization, 144 non sequitur, 148 post hoc fallacy, 146-47 stereotype, 144 False analogy, 146 family. See Collective nouns farther, further, 826 Faulty apposition, 216 Faulty predication, 216 Feedback. See also Revising with comments giving to other writers, 58 seeking and using, 4, 49-51, 59 fewer, less, 826 Field research, 528-29, 794 Figures. See Numbers; Visuals, in documents Figures of speech, 275 Files managing, 48-49 sharing, 13 finalize, 826 firstly, 826 First-person point of view, 226, 796 Flow. See Coherence Flowcharts, using in documents, 43 - 46Focus. See Thesis Fonts (typeface), in APA headings, 725,811 Footnotes or endnotes APA style, 724, 731, 811 Chicago style, 753-79 directory to models for, 754-55 models for, 756-79 sample, 787 MLA style, 651 for comma before, 402-03 as coordinating conjunction, 206-07,488



parallelism and, 206-07 as preposition, 487 Foreign words, italics for, 457 for example no colon after, 428 and sentence fragments, 284 Formality, level of, 263-64 Formal outline, 37-39, 115-16. See also Informal outline Format, manuscript. See also Manuscript format for APA papers, 723-28, 809-12 for Chicago papers, 779-82 for MLA papers, 652-55, 807-08 Fractions, 455, 469 Fragments, sentence acceptable, 284-85 clauses as, 280-81 for emphasis or effect, 284-85 examples as, 284 finding and recognizing, 278-80 fixing, 280-85 lists as, 283-84 phrases as, 282 predicates as, 283 testing for, 279 Freewriting, 28-29 Full-block style, for business letters, 814 further. See farther, further, 826 Fused sentences. See Run-on sentences Future perfect tense, 350, 364 Future progressive forms, 351, 364 Future tense, 350, 360, 363

G

Gender, and pronoun agreement, 308–09, 311 Gender, in literature, questions to ask about, 181

Gender-neutral language, 264-68, 308-09, 311 Generalization, hasty, 144 Generating ideas. See Planning an essay Generic he, 265, 308-09, 311, 827 Generic nouns, 309 Genre (type of writing), 19-22. See also Writing guides; Writing in the disciplines and document design, 12-13, 46 of multimodal texts, 129 purpose and, 12-13, 19-22, 41 thesis and, 41-42 writing situation and, 12-13 Geographic names, the with, 384-85 Gerunds defined, 503 following prepositions, 397-98 following verbs, 372-73 phrases, agreement of verb with, 305 possessives as modifiers of, 323-24 get, 826 Global (big-picture) revisions, 57-65. See also Revising with comments Glossary of usage, 818-35 good, well, 333, 826 Government documents as evidence, 794 MLA citation of, 648-49 graduate, 826 Graphic narrative, MLA citation of, 606-07 Graphs, using in documents, 43-46, 813. See also Visuals, in documents Greetings and salutations, colon with, 428 Groups, writing or study, 4, 5-6 grow, 827 Guides to writing. See Writing guides

Index-20

н

Habits of mind, 2-8. See also Becoming a college writer curiosity, 3, 10, 514, 518 engagement, 4, 50, 108, 518 reflection, 6-7, 77, 80-86, 142, 518 responsibility, 5-6, 518, 530-37, 569 Handouts (course materials), MLA citation of, 638-39 hanged, hung, 827 hardly, 827 avoiding double negative with, 336 placement of, 218-19 has got, have got, avoiding, 827 Hasty generalization, 144 has vs. have, 296, 345. See also Agreement of subject and verb have, as irregular verb, 341 have, forms of as helping verbs, 361, 363-64, 482 and passive voice, 362-64 and perfect tenses, 361, 363-64 and subject-verb agreement, 296, 345 have vs. has, 296, 345. See also Agreement of subject and verb Headings in APA papers, 664, 725, 809-13 in Chicago papers, 741, 781 in document design, 808, 810-13 in MLA papers, 653-54, 808 to organize ideas, 63, 664, 741 parallel phrasing of, 205-06 planning with, 39, 664, 741 he, him, his, sexist use of, 265, 308-09, 311, 827 Helping verbs contractions with, 348

defined, 348, 482-83 and forming passive voice, 339, 362-64 and forming perfect tenses, 339, 350, 353, 361, 363-64 and forming verb tenses, 339, 350-51, 360-64 modals (can, might, should, etc.), 348, 365-68, 482-83 needed, 348 and progressive forms, 360-61, 363 here, not used as subject, 388 her vs. she, 319-25 he/she, his/her, 448, 827 he vs. him, 319-25 he writes, she writes, comma with, 414, 439 hisself (nonstandard), 827 Historical context, in literature, questions to ask about, 180 Homophones (words that sound alike), 464–65 Hook, in introduction, 40-41, 52, 562 hopefully, 827 however avoiding with but or although, 391 at beginning of sentence, 827-28 comma with, 412-13 semicolon with, 423-24 "How to" boxes (MLA papers) citing a source reposted from another source, 638-39 citing course materials, 642-43 identifying authors, 604-05 HTML documents, as sources, 545 Humanities, writing in, 790-96. See also Chicago papers; Literature, writing about; MLA papers hung. See hanged, hung, 827 Hyphens, 468-71 with adjectives, 469 to avoid confusion, 470



Index-21

in compound words, 468-69 and division of words, 470-71 in e-mail addresses, 471 to form dash, 445 in fractions, 469 in numbers, 469 with prefixes and suffixes, 470 in URLs, 471 APA style, 728 Chicago style, 757, 781 MLA style, 653, 655

l

I vs. me, 319-25 point of view, 64, 226 shifts with you, he, or she, avoiding, 226 - 28Ibid. ("in the same place"), in Chicago papers, 756 Idioms (common expressions) adjective + preposition combinations, 398-99 with prepositions showing time and place (at, on, in, etc.), 396-98 standard, 272-73 verb + preposition combinations, 399-400 i.e. ("that is"), 452, 828 -ie, -ei, spelling rule, 459 if clauses, 355, 369-71 if, whether, 828 illicit. See elicit, illicit, 825 illusion. See allusion, illusion, 819 Illustrated work, MLA citation of, 606-07 Illustrations. See Examples; Visuals, in documents Images. See Visuals, in documents immigrate. See emigrate from, immigrate to, 825

imminent. See eminent, imminent, 825 immoral. See amoral, immoral, 820 Imperative mood, 354 Imperative sentences defined, 492, 512 you understood in, 387, 492, 497 implement, 828 implicit. See explicit, implicit, 826 Implied meaning of word (connotation), 269-70 imply, infer, 828 *in*, in idioms (common expressions) with adjectives, 398-99 vs. at, on, to show time and place, 396-98 with verbs, 399-400 including, no colon after, 428 Inclusive language, 264-68, 308-09, 311 Incomplete comparison, 211-13 Incomplete construction, 209-14 Incomplete sentences. See Fragments, sentence Indefinite articles. See a, an Indefinite pronouns agreement of verb with, 300-01 as antecedents, 308-09 apostrophe with, 431 defined, 481 Indenting in APA reference list, 727 in Chicago bibliography, 782 in Chicago notes, 782 of long quotations, 435-36 APA style, 673-74, 724, 737 Chicago style, 749-50, 780, 783 in literary analysis papers, 190-91 MLA style, 190-91, 573, 653, 656-57,807 no quotation marks with, 435-36 in MLA works cited list, 655, 808 in outlines, 38-39

Index-22

Independent clauses colon between, 427-28 combined with subordinate clauses, 511 and comma with coordinating conjunction, 402-03 defined, 510 and run-on sentences, 286-94 semicolon between, 423-24 Indexes to periodical articles. See Databases, for finding sources Indicative mood, 354 Indirect objects case of pronouns as, 320-21 defined, 494-95 Indirect questions no question mark after, 443 shifts to direct questions, avoiding, 230-31 Indirect quotations no comma with, 421 no quotation marks with, 435 shifts to direct quotations, avoiding, 230-31 Indirect source (source quoted in another source) APA citation of, 687 Chicago citation of, 763-64 MLA citation of, 593-94 Inductive reasoning, 143-45 infer. See imply, infer, 828 Infinitive phrases, 503-04 Infinitives case of pronouns with, 322-23 dangling, 223 following verbs, 372-75 marked (with to), 372-75, 397 - 98and sequence of tenses, 353-54 split, 221 subject of, objective case for, 322-23

to, infinitive marker vs. preposition, 397-98 unmarked (without to), 374 Inflated phrases, 253 Infographics. See Visuals, in documents Informal language, 263-64 Informal outline, 37, 132-33, 183. See also Formal outline Information notes (MLA), 651 -ing verb ending. See Gerunds; Present participles in, into, 828 in regards to, 828 Inserted material, in quotations. See Brackets Institutional review board (IRB), for approval of research subjects, 528 Instructor's comments, responding to. See Revising with comments Integrating sources in APA papers, 671-79 in Chicago papers, 747-53 in literary analysis papers, 187-92 in MLA papers, 570-82 reviewer comments about, 56-57 intend to do (not on doing), 272 Intensive pronouns, 480 Interjections (exclamations), 414, 443, 489 Internet. See also URLs; Web sources capitalization of terms for, 473 reading on, 117 scanning, 541-42 searching, 524-27 Interpretation in analysis papers, 119-24, 135-37 different perspectives and, 3, 114-15, 142 of literary texts, 177-81, 184-85 of visual and multimodal texts, 127-32, 135-37 of written texts, 115-24



Interrogative pronouns defined, 480 who, whom, 326-30, 835 Interrogative sentences, 512 Interrogative tags, commas with, 414 Interruptions, commas with, 413, 414 Interviews, as information source, 23, 528-29, 794 In-text citations. See also Integrating sources APA style directory to models for, 681 models for, 681-88 Chicago style, 753–79 directory to models for, 754-55 models for, 756-79 choosing a documentation style for, 795 in literary analysis papers, 189-95 MLA style directory to models for, 585 models for, 583-95 into. See in, into, 828 Intransitive verbs defined, 495-96 not used in passive voice, 364 Introducing sources. See Signal phrases Introduction. See also Thesis of argument paper, 159-60 in business document, 816-17 of essay, 39-42 hook in, 40-41, 52, 562 of literary analysis paper, 184-85 of research paper, 561-62 revising, 52 Introductory word groups, comma with, 403-04 Invented words, 261

Invention. See Planning an essay Inverted sentence order for emphasis, 243-44 with expletives there, it, 302-03, 387-88, 492, 498 no comma with, 420 and position of subject, 492, 498 in questions, 492, 497 and subject-verb agreement, 302-03 for variety, 247-48 IRB (institutional review board), for approval of research subjects, 528 irregardless (nonstandard), 828 Irregular verbs, 338-43 be, am, is, are, was, were, 338-39 do, does, 340, 345-46 have, has, 341, 345 lie, lay, 342-43, 829 list of, 340-42 Issue and volume numbers, in APA reference list, 693 is vs. are. See Agreement of subject and verb is when, is where, avoiding, 217, 828 it broad reference of, 314-15 as expletive (placeholder), 387-88 indefinite use of, 316 as subject of sentence, 387-88 Italics, 456-58 in e-mail, 456 for foreign words, 457 for names of ships, spacecraft, and aircraft, 457 for titles of works, 456-57 in APA papers, 692, 724, 727 in Chicago papers, 756, 780 in literary analysis papers, 187 in MLA papers, 601, 653 for words as words, 458 its, it's, 431, 432-33, 465, 828

Index-24

J

Jargon, avoiding, 257-58 Journal, keeping a, 6–7, 29, 358 Journalist's questions, 26-27 Journals. See Periodicals jury. See Collective nouns just, placement of, 218-19

Κ

Key words, repeating for coherence, 100-01 Keyword searching and APA abstracts, 724-25, 730, 810 in databases, 523-24 in library catalog, 523 scanning results of, 540-42 in search engines, 524-27 kind(s), 829 kind of, sort of, 829

L

Labels for people, caution with, 268 Labels for visuals. See Captions Lab report, sample assignment and excerpt, 801-02 Language. See also Tone; Words appropriate, 257-68 biased, avoiding, 150-51, 268 borrowed. See Citing sources; Plagiarism, avoiding clichés, avoiding, 273-74 direct, 253-54 doublespeak, avoiding, 258-59 euphemisms, avoiding, 258-59 exact, 269-76 formality of, 263-64 idioms (common expressions), 272-73 invented, 261

jargon, 257–58, 795 in literature, questions to ask about, 180 nonstandard English, avoiding, 261 - 62obsolete, 261 offensive, avoiding, 268 plain, 257-61 pretentious, avoiding, 258-59 regionalisms, avoiding, 261-62 sexist, avoiding, 264-68 slang, avoiding, 261-62 specialized, 795 wordy, 252-56 Latin abbreviations, 452 laying vs. lying, 342-43 lay, lie, 342-43. See also lie, lay, 829 Layout of documents. See Document design lead, led, 829 Learning community, 4, 50 learn, teach, 829 leave, let, 829 Legal sources APA citation of, 706 MLA citation of, 648-49 Length of paper, 13, 23 of paragraph, 105-06 less. See fewer, less, 826 let. See leave, let, 829 Letter in a published collection Chicago citation of, 771 citation at a glance, 772-73 Letters, writing for business, 814 for a portfolio, 77, 80-86 writing guide, 84-85 Letters of the alphabet capitalizing, 472-76 as letters, italics for, 458 as letters, plural of, 431 liable, 829



Library resources. See also Web sources articles in periodicals, 523-24 databases for, 523-24, 541 bibliographies, 525, 527 books, 523, 527 catalog for, 523, 541 reference librarians, 3, 523 scholarly citations, 525, 527 Web page, library, 523 lie, lay, 342-43, 829 like no comma after, 421 and sentence fragments, 283-84 like, as, 829 Limiting modifiers (only, almost, etc.), 218-19 Line spacing in APA paper, 724, 812 in business letters, 814 in Chicago paper, 780 in MLA paper, 652-53, 807-08 Linking verbs adjective after, 331-32, 493-94 defined, 493 omission of, 348, 387 pronoun after, 320 Listing ideas, 27 List of sources. See Bibliography, Chicago style; Reference list (APA); Works cited list (MLA) Lists. See also Series with colon, 427 with dash, 445 and document design, 815-17 as fragments, 283-84 for generating ideas, 27, 69-70 parallelism and, 206 Literacy narrative, 69-76 sample student essay, 74-76 writing guide for, 78–79

Literary present tense, 187, 228, 352,796 shifts and, avoiding, 187, 189 Literature, writing about, 176-98 active reading for, 176-77 conventions (standard practices) in, 186-87 details from the work in, 184-92 discussion for, 177-78 evidence in, 184-85 interpretation in, 177-81 introduction for, 184-85 MLA style for, 187, 192-93 outline for, 183 plot summary, avoiding in, 185-86 questions to ask for literary analysis, 179-81, 182 quotations from the work citing, 189-92 context for, 188 formatting, 189-92 integrating, 187-92 sample paper, 195–98 secondary sources in avoiding plagiarism, 192–95 documenting, 192-93 shifts in tense, avoiding, 187, 189, 228 - 29summary in, excessive, avoiding, 185-86, 194-95 thesis in, 181-83 verb tense and, 187, 189, 228-29, 352, 796 Literature review. See Review of the literature Logic analogies, 144, 146 cause-and-effect reasoning, 146 - 47deductive reasoning, 148-49 fallacies either . . . or fallacy, 147 false analogy, 146

Index-26

Logic (cont.) fallacies (cont.) hasty generalization, 144 non sequitur, 148 post hoc fallacy, 146-47 stereotype, 144 inductive reasoning, 143-45 logos (logical appeals), 143-49, 152, 158 of sentences, 216 Logos (logical appeals). See Logic Logs editing, 59, 68 research, 518, 530 loose, lose, 829 lots, lots of, 830 -ly ending on adverbs, 337 lying vs. laying, 342-43

Μ

Magazines. See Periodicals Main clauses. See Independent clauses Main point. See Focus; Thesis; Topic sentence Main verbs, 359, 483 with modals (can, might, should, etc.), 348, 365-68 man, mankind, sexist use of, 265-66, 830 Manuscript format. See also Document design academic formats, 805, 807-12 APA style, 723-28, 809-12 Chicago style, 779-82 MLA style, 652–55, 807–08 business and professional formats, 806, 813-16 Mapping. See Outlines Maps, using in documents, 43–46, 794. See also Visuals, in documents

Margins in APA papers, 724, 811 in Chicago papers, 780 in MLA papers, 652, 807 Mass nouns. See Noncount nouns mathematics (singular), 305 may. See can, may, 822 may, as modal verb, 348, 365-66, 482-83 maybe, may be, 830 may of, might of (nonstandard), 830 Meaning, finding in a text, 119-24, 135 - 37measles (singular), 305 Measurement, units of abbreviations for, 451-52, 452 and agreement of subject and verb, 302 media, medium, 830 Medium of publication, in MLA list of works cited, 602 Memos, 816 Metaphor, 275 Metric measurements, abbreviations for, 451-52, 453 me vs. I, 319-25 might, as modal verb, 348, 365-66, 482-83 might of (nonstandard). See may of, might of, 830 Minor ideas. See Subordination Misplaced modifiers, 218-22. See also Modifiers Missing claims, in arguments, 147-48 Missing words. See Needed words Misspelled words, common, 456–57 Misuse of words, 271–72 Mixed constructions illogical connections, 216 is when, is where, 217 mixed grammar, 214-16 reason . . . is because, 217 Mixed metaphors, 275

Index-27

MLA Handbook for Writers of Research Papers, 582, 652 MLA papers, 556-661. See also Literature, writing about authority in, 527, 560-61, 575-76 citation at a glance article from a database, 612-13 article in a journal, 610-11 book, 622 selection from an anthology or collection, 626-27 short work from a Web site, 632 - 33citations, in-text directory to models for, 585 models for, 585-95 evidence for in literary analysis, 184-85 in nonfiction analysis, 559-61 information notes (optional), 651 literary analysis, 176-98 manuscript format, 652-55, 807-08 numbers in, 454 organizing, 183, 558-59 plagiarism, avoiding, 563-68 sample papers analysis, 124-27, 137-41 argument, 167-73 literary analysis, 195-98 research, 656-61 signal phrases in, 573-78 sources in citing, 563-69, 582-651 integrating, 570-82 synthesizing, 578-82 uses of, 559-61 supporting arguments in, 184-85, 192-95, 559-61, 578-82 tenses in, 187, 189, 228-29, 352, 574,796 thesis in, 181-83, 557-63 tone (voice) in, 562-63

works cited list, 596-651, 808 authors and titles in, 596, 601, 603-08 dates in, 601-02 directory to models for, 598-600 formatting, 654-55, 808 general guidelines for, 601-03 medium of publication in, 602-03 models for, 596-651 page numbers in, 602 place of publication in, 601 publisher in, 601 sample, 173, 198, 661, 808 URLs, 603, 653, 655 Modal verbs (can, might, should, etc.), 348, 365-68, 482-83. See also Helping verbs Model documents, gallery of, 805-17 Modern Language Association. See MLA papers Modes. See Multimodal texts; Organization, patterns of Modifiers adjectives as, 330-37, 484-85 adverbs as, 330-37, 485-86 commas with, 406 dangling, 222-26 of gerunds, 323-24 limiting, 219-19 misplaced, 218-22 redundant, 252 restrictive (essential) and nonrestrictive (nonessential), 408 - 12split infinitives, 221 squinting, 220 Money, abbreviations for, 451 Mood of verbs, 354-56. See also Conditional sentences shifts in, avoiding, 229-30

Index-28

more, most (comparative, superlative), 334-35 moreover comma with, 412-13 semicolon with, 423-24 most, 830 Motive. See Purpose in writing; Writing situation Multilingual writers, 358-400 adjectives, 393-95 adjectives and adverbs, placement of, 394-95 articles (a, an, the), 375-86 and English-language skills, 358 idioms (common expressions), 396-400 nouns, types of, 376–77 omitted subjects or expletives, 387 - 88omitted verbs, 387 participles, present vs. past, 393-94 prepositions, in idioms (common expressions) with adjectives, 398–99 with nouns and -ing forms, 397-98 to show time and place (at, in, on, etc.), 396-98 with verbs, 399-400 repeated objects or adverbs, 238, 389-90 repeated subjects, 216, 388-89 sentence structure, 386-95 verbs, 358-75 active voice, 360-62 conditional, 369-71 forms of, 359-62 with gerunds or infinitives, 372-75 modals (can, might, should, etc.), 348, 365-68 negative forms, 368-69

passive voice, 362-65 tenses, 359-62, 369-71 Multimedia sources, citing. See also Web sources APA style, 716-21 Chicago style, 775–79 MLA style, 635-48 Multimodal texts. See also Genre analyzing, 127-32, 135-37 annotating, 25-26, 117, 130-31 conversing with, 132 defined, 127 evaluating, 552 planning, 78, 84, 122, 174, 554 purpose and, 19-22 reading, 25-26, 117 sample paper analyzing, 137-41 writing about, 132-37, 790-91 Multitasking, avoiding, 117 must, as modal verb, 348, 365-66, 482-83 must of (nonstandard). See may of, might of, 830 myself, 321, 830

Ν

namely, and sentence fragments, 283 - 84Narration, as pattern of organization, 93 Narrative writing. See Literacy narrative Narrowing a subject. See Topic N.B. ("note well"), 452 *n.d.* ("no date") in APA reference list, 686 in MLA works cited list, 602 nearly, placement of, 218-19 Needed words, 209-14 articles (a, an, the), 213, 375-86 in comparisons, 211-13 in compound structures, 210-11

Index-29

it, 387–88 in parallel structures, 208 subjects, 387–88 *that*, 208, 211 *there*, 387–88 verbs, 348, 387 Negatives double, avoiding, 336, 369 forming, 368–69 *not* and *never*, 486 *neither* (singular), 300, 308–09, 312, 830

neither . . . nor and parallel structure, 207 and pronoun-antecedent agreement, 312 and subject-verb agreement, 299 never as adverb, 486 avoiding double negative with, 336 nevertheless comma with, 412-13 semicolon with, 423-24 news (singular), 305 Newspapers. See Periodicals no comma with, 414 avoiding double negative with, 336, 369 nobody (singular), 300, 308-09 Noncount nouns, 377-79, 381-84 none, 300, 830 Nonrestrictive (nonessential) elements, commas with, 408-12 Non sequitur, 148 Nonsexist language, 264-68, 308-09, 311 Nonstandard English, avoiding, 261 - 62no one (singular), 300, 308-09 nor comma with, 402-03

as coordinating conjunction, 206-07,488 parallelism and, 206-07 and pronoun-antecedent agreement, 312 and subject-verb agreement, 299 not as adverb, 368-69, 486 avoiding double negative with, 368-69,827 in forming negatives, 368-69 placement of, 218-19 Notes. See Footnotes or endnotes; Information notes (MLA) Note taking for analysis, 110-15, 130-32 and avoiding plagiarism, 531, 534-37 double-entry notebook for, 112-13, 132 on drafts, 49 on electronic documents, 117 to generate ideas, 25-26 for literary analysis papers, 177 responsibility and, 5-6, 533 sample notes, 111-12, 131 nothing (singular), 300, 308-09 not only . . . but also, 488 and parallel structure, 207 and pronoun-antecedent agreement, 312 and subject-verb agreement, 299 Noun/adjectives, 478, 485 Noun clauses, 507 words introducing, 507 Noun markers, 375-86 Nouns. See also Nouns, types of adjectives with, 484-85 articles with, 375-86 capitalizing, 472-73 defined, 478 of direct address, comma with, 414

Index-30

Nouns (cont.) plural form, singular meaning (athletics, economics, etc.), 305 plural of, 460-61 after prepositions, 397-98 renaming other nouns. See Appositives shifts between singular and plural, avoiding, 226-28 Nouns, types of. See also Nouns abstract, 270-71 collective (audience, family, team, etc.), 301-02, 310 common, 376-84, 472-73 concrete, 270-71 count, 376-81 defined, 478 generic, 309 noncount, 377-79, 381-84 possessive, 429-31, 478 proper, 376-77, 378-79, 384-85, 472 - 73singular and plural, 377, 379 specific, concrete, 270-71 specific vs. general, 270-71, 377, 379 Novels, titles of capitalization of, 474 italics for, 456 nowheres (nonstandard), 830 N.p. ("no publisher"), in MLA works cited list, 601 n. pag. ("no pagination"), in MLA works cited list, 602 number. See amount, number, 820 number, agreement of verb with, 302 Number and person shifts in, avoiding, 226-28 and subject-verb agreement, 295-307 Numbers commas in, 415 consistency of, 454

hyphens with, 469 as numbers, italics for, 458 as numbers, plural of, 431 spelled out vs. numerals, 454-56 APA style, 454, 810 MLA style, 454 Nursing practice paper, sample pages, 803-04

Ο

Object complements, 495 adjectives as, following direct object, 332 Objections, to arguments. See Counterarguments Objective case, of pronouns for objects, 320-21 for subjects and objects of infinitives, 322-23 whom, 326-30 Objectivity assessing, in sources, 153-55, 547-48 in writing a summary, 118-19, 133-34 Objects direct, 494 indirect, 494-95 of infinitives, 322-23 no comma between verb and, 417 - 18objective case for, 320-21, 326 of prepositions, 499 pronouns as, 320-21 repetition of, avoiding, 389-90 Observation, as information source, 22-23, 529, 794 Obsolete words, 261 of, after could, would, may, etc. (nonstandard), 830 Offensive language, avoiding, 268 off of (nonstandard), 272, 830

Index-31

OK, O.K., okay, 831 Omission of needed words. See Needed words Omissions of letters and words, indicated by apostrophe, 431 ellipsis mark, 447 on, in idioms (common expressions) with adjectives, 398–99 vs. at, in, to show time and place, 396-98 with verbs, 399-400 one of the, agreement of verb with, 304 Online sources. See Web sources only, placement of, 218-19 only one of the, agreement of verb with, 304 Opening. See Introduction Opinion, expert, using as support, 164 Opposing arguments. See Counterarguments Opposites (antonyms), 464-65 or comma with, 402-03 as coordinating conjunction, 206-07,488 excessive use of, 239-40 parallelism and, 206-07 and pronoun-antecedent agreement, 312 and subject-verb agreement, 299 Organization. See also Outlines of APA papers, 664 of Chicago papers, 741 improving, 62-63 of literary analysis papers, 183 of MLA papers, 558-59 patterns of analogy, 96 cause and effect, 98 classification, 98

comparison and contrast, 95-96 definition, 99 description, 93-94 division, 98-99 examples and illustrations, 91-93 narration, 93 process, 94 Organizations, abbreviations for, 450 - 51Other sides or views, in arguments. See Counterarguments ought to, as modal verb, 348, 482-83 Outlines for essay, 36-39 formal, 37-39, 115-16 informal, 37, 132-33 for literary analysis paper, 183 for MLA paper, 558-59 for summary or analysis, 115-16, 132-33 Ownership. See Possessive case

Ρ

Page numbers, in papers APA style, 693, 723-24, 809-11 Chicago style, 779-80 MLA style, 602, 652, 807 Page setup. See Document design; Manuscript format Paired ideas, parallelism and, 206 - 08Paragraph patterns. See also Paragraphs analogy, 96 cause and effect, 98 classification, 98 comparison and contrast, 95-96 definition, 99 description, 93-94 division, 98-99

Index-32

Paragraph patterns (cont.) examples and illustrations, 91-93 narration, 93 process, 94 Paragraphs, 87-106. See also Paragraph patterns coherence in, 99–105 concluding, 46-48 details in, 53-54, 90-91 development of, 53-54, 90-91, 184-85 focus of, 87-90 introductory, 39-42 length of, 105-06 main point in, 89 revising, 51-62 topic sentences in, 62, 87-89 transitions in, 88, 102-05 unity of, 89 Parallelism for emphasis, 244-45 in headings, 205-06 in lists, 206 in paragraphs, 101-02 in sentences, 204–09 parameters, 831 Paraphrases in APA papers, 669-70, 674-78, 682 in Chicago papers, 741-43, 745-47,750-53 integrating, 56-57, 88-89 in literary analysis papers, 194-95 in MLA papers, 559-61, 567-68, 573-78,581 no quotation marks for, 435 and note taking, 535-36 Parentheses, 445-46 capitalization within, 474 no comma before, 421 Parenthetical citations. See In-text citations

Parenthetical elements commas with, 413 dashes with, 444 punctuation with, 445-46 Participial phrases. See also Past participles; Present participles dangling, 223 defined, 502 Participles. See Past participles; Present participles Particles, with verbs, 483-84 Parts of speech, 478-89 adjectives, 484-85 adverbs, 485-86 conjunctions, 488-89 in dictionary entry, 464 interjections (exclamations), 489 nouns, 478-79 prepositions, 487-88 pronouns, 479-82 verbs, 482-84 passed, past, 831 Passive voice vs. active voice, 200-04, 498-99 appropriate uses of, 201-02 forming, 362-65 shifts between active and, avoiding, 229-30 and wordy sentences, 254 past. See passed, past, 831 Past participles as adjectives, 393 defined, 339 of irregular verbs, 338-43 in participial phrases, 502 and passive voice, 362-64, 499 and perfect tenses, 350, 353, 361, 363-64 vs. present participles, 393-94 of regular verbs, 338-39, 346-47 as verbals, 502-03 Past perfect tense, 350, 353, 361, 364

Index-33

Past progressive form, 351, 361, 363 Past tense in APA papers, 353, 674, 681, 796 and -d, -ed endings, 338, 346-47 defined, 350, 360, 363 of irregular verbs, 338-43 vs. past perfect, 353 of regular verbs, 338, 346-47 Pathos (emotional appeals), 150-53, 158 Patterns of organization. See Paragraph patterns PDF documents MLA citation of, 638-39 as sources, 545 Peer reviewers. See Reviewers: Revising with comments Pen names, citing. See Pseudonyms, citing; Screen names, citing Percentages, numerals for, 455. See also Statistics percent, per cent, percentage, 831 Perfect progressive forms, 351, 362, 364 Perfect tenses, 350, 353, 361, 363-64 Periodicals. See also Articles in periodicals capitalizing titles of, 474 APA style, 692, 724, 727 italics for titles of, 456 APA style, 692, 724, 727 Chicago style, 756, 780 MLA style, 601, 653 Periodic sentences, 244 Periods, 442-43 with abbreviations, 442-43, 450-51 with ellipsis mark, 447 to end a sentence, 442 with quotation marks, 437-38 Personal experience, writing about, 10, 14 - 15

Personal pronouns

case of, 319-25 defined, 479 Person and number shifts in, avoiding, 226 and subject-verb agreement, 295 - 307Persons, names of. See Nouns Persuasive writing. See Argument papers phenomena, 831 Photographs, using in documents, 43-46, 794. See also Visuals, in documents Phrasal verbs. See Particles, with verbs Phrases. See also Phrases, types of dangling, 222-26 empty or inflated, 253 fragmented, 282 introductory, comma after, 403-04 misplaced, 219-20 as modifiers, 502-03 nonrestrictive (nonessential), with commas, 408-12 restrictive (essential), with no commas, 408-12, 419 separating subject and verb, 220 Phrases, types of. See also Phrases absolute, 505 appositive, 505 gerund, 503 infinitive, 503-04 participial, 502-03 prepositional, 499-501 verbal, 501-02 physics (singular), 305 Pictures, using in documents, 43-46. See also Visuals, in documents Place of publication in APA reference list, 693 in MLA works cited list, 601 Places, names of. See Nouns

Index-34

Plagiarism, avoiding in APA papers, 666-70 in Chicago papers, 743-47 and drafting, 43 in literary analysis papers, 192-95 in MLA papers, 563-68 and note taking, 531, 534-37 responsibility and, 5-6, 533 reviewer comments about, 56 and Web sources, 46, 534, 537 working bibliography and, 530-33 Planning an essay. See also Outlines assessing the writing situation, 11 - 24exploring ideas, 3, 24-29 working thesis, 29-36 and writing about literature, 181-83 plan to do (not on doing), 272 Plays quoting from, 191-92 titles of capitalizing, 474 italics for, 456 Plot, in literature questions to ask about, 180 summary of, avoiding, 185-86 Plurals. See also Agreement of pronoun and antecedent; Agreement of subject and verb; Singular vs. plural of abbreviations, 432, 452 of compound nouns, 460 of letters used as letters, 431-32 of numbers used as numbers, 431 spelling of, 460-61 of words used as words, 432 plus, 831 p.m., a.m., PM, AM, 451 Podcast, citing APA style, 716 Chicago style, 775 MLA style, 635, 637-39

Poems quoting from, 190-91, 794 slash to separate lines of, 190, 447 - 48titles of capitalizing, 474 quotation marks with, 436 Point of view in arguments, opposing. See Counterarguments consistency in, 64, 102, 226-28 dominant, 64 in literature, questions to ask about, 180 in writing for different disciplines, 796 politics (singular), 305 Portfolio cover letter for, 77, 80-86 keeping, 6-7 preparing, 77, 80-86 and self-assessment, 6-7 Position, stating. See Thesis Possessive case apostrophe for, 429-31 with gerund, 323–24 Possessive pronouns defined, 480 no apostrophe in, 432–33 post hoc fallacy, 146-47 precede, proceed, 831 Predicate, 283, 490 Predicate adjective. See Subject complements Predicate noun. See Subject complements Predication, faulty, 216 preferable to (not than), 272 Prefixes, hyphen after, 470 Premises, in deductive reasoning, 148-49 Prepositional phrases defined, 499-500

Index-35

fragmented, 282 restrictive (essential) vs. nonrestrictive (nonessential), 410-11 between subject and verb, 298 Prepositions after adjectives, 398-99 at, in, on, to show time and place, 396-98 defined, 487 followed by nouns or -ing forms, not verbs, 397-98 in idioms (common expressions), 272-73, 396-400 list of, 487 objects of, 499 repeating, for parallel structure, 208 after verbs, 399-400, 483-84 Present participles as adjectives, 393 in gerund phrases, 503 in participial phrases, 502 vs. past participles, 393-94 and progressive forms, 351, 361 and sequence of tenses, 353-54 Present perfect tense, 350, 353-54, 361, 363 in APA papers, 353, 674, 681, 796 in Chicago papers, 750, 796 Present progressive form, 351, 360, 363 Present tense, 349-50, 360, 363 in APA papers, 796 in Chicago papers, 750, 796 in MLA papers, 574 subject-verb agreement in, 295-307 and tense shifts, avoiding, 187, 189, 228-29 in writing about literature, 187, 189, 228, 352, 796 in writing about science, 352 Pretentious language, avoiding, 258 - 59

Previewing sources, 543-44 visual and multimodal texts, 128 - 30written texts, 110, 114 Prewriting strategies annotating texts, 25-26 asking questions, 26-27 blogging, 29 brainstorming, 27 clustering, 27-28 freewriting, 28-29 keeping a journal, 29 listing, 27 talking and listening, 25 Primary sources for authenticity, 527 citation at a glance (Chicago style), 776-77 as evidence, 794 in literary analysis papers, 184-92, 195-98 on the Web, 638-39, 776-77 sample papers using, 195-98, 783-88 vs. secondary sources, 546-47 principal, principle, 831 prior to (not than), 272 Problem/strategy approach, for revising a thesis, 32-35 proceed. See precede, proceed, 831 Process of evaluating sources, 538 as pattern of organization, 94 of writing an essay drafting, 39-48 planning, 11-49 revising, 57-65 Progressive forms, 351, 360-62, 363 Pronoun/adjectives, 479 Pronoun-antecedent agreement. See Agreement of pronoun and antecedent

Index-36

Pronoun case I vs. me, etc., 319-25 who vs. whom, 326-30 you vs. your, 323-24 Pronoun reference, 313–19 ambiguous, 314 broad this, that, which, it, 314-15 implied, 315-16 indefinite they, it, you, 316-17 remote, 314 unstated antecedent, 315-16 who (not that, which) for persons, 317,835 Pronouns. See also Pronouns, types of adjectives with, 484-85 agreement of verbs with, 295 - 307agreement with antecedent, 307-13 as appositives, 321 case (I vs. me, etc.), 319-25 defined, 479 lists of, 479-81 as objects, 320-21 pronoun/adjectives, 479 reference of, 313-19 shifts in person and number, avoiding, 226-28 singular vs. plural, 207-13 as subjects, 320 who, whom, 326-30, 835 Pronouns, types of, 479-81. See also Pronouns demonstrative (those, that, etc.), 480 - 81indefinite (some, any, etc.), 481 intensive (herself, themselves, etc.), 480 interrogative (who, which, etc.), 480 personal (you, they, etc.), 479

possessive (your etc.), 323-24, 480 reciprocal (each other etc.), 481 reflexive (myself etc.), 480 relative (that, which, etc.), 480, 506, 507 Pronunciation, in dictionary entry, 464 Proof. See Evidence Proofreading, 67 Proper nouns, 376-77, 378-89 capitalizing, 472-73 the with, 384-85 Pseudonyms, citing, 607, 694-95. See also Screen names Psychology literature review, sample, 729-38 Publication Manual of the American Psychological Association, 680, 723. See also APA papers Public writing, audience for, 19 Publisher names in APA reference list, 693 in MLA works cited list, 601 Punctuation, 402-48 apostrophe. See Apostrophes brackets. See Brackets colon. See Colon comma. See Commas; Commas, unnecessary dash. See Dashes ellipsis mark. See Ellipsis mark for emphasis, 245 exclamation point. See Exclamation points parentheses. See Parentheses period. See Periods question mark. See Question mark quotation marks. See Quotation marks with quotation marks, 437-40 semicolon. See Semicolon Purpose in writing, 15-16 for argument papers, 156–57



assignments and, 17 for business proposals, 799–800 curiosity and, 3 and finding sources, 521–23 and genre (type of writing), 19–22 for lab reports, 801–02 for literary analysis papers, 177–79 for nursing practice papers, 803–04 for psychology papers, 797–99 for research papers, 516–23 and writing situation, 12

Q

Quantifiers with noncount nouns, 381 - 82Question mark, 443 and MLA citations, 438, 584-85 no comma with, 421 with quotation marks, 438 Questionnaires, as information source, 23, 529 Questions adding for variety, 248 commas with, 414 direct and indirect, 230-31, 443 pronouns for, 480 punctuation of, 443 recognizing in assignments, 17 subject in, 492, 497 Questions to ask for analysis paper, 56, 123 for annotated bibliography, 555 about arguments, 63, 152-53, 175 for assignments in the disciplines, 791-93 about document design, 46 to generate ideas, 3, 26-27 about genre (type of writing), 21 - 22

for literacy narrative, 79 about literature, 179-81, 182 about reading, 114 for reflective letter, 85 about research subject, 514, 516-21 for APA papers, 663-64 for Chicago papers, 740 for MLA papers, 557 to shape a thesis, 30-32 Quotation marks, 434-41. See also Quotations to avoid plagiarism, 56-57, 536 with direct quotations (exact language), 434-36, 536 misuses of, 440 not used with indented (long) quotations, 435-36 not used with paraphrases and summaries, 435 other punctuation with, 437-40 single, 436 with titles of works, 436 APA style, 692, 724, 727 Chicago style, 780, 780 MLA style, 187, 601, 653 with words used as words, 437 quotation, quote. See quote, quotation, 831 Quotations. See also Quotation marks adding for variety, 248-49 in APA papers accuracy of, 672-73 appropriate use of, 671-74 avoiding plagiarism in, 668–69 brackets with, 673 citing, 668-69, 680-722 context for, 676-78 dropped, avoiding, 675 ellipsis mark with, 672-73 embedding, 676-78 indenting, 673-74

Index-38

Quotations (cont.) in APA papers (cont.) integrating, 56-57, 88-89, 671-79 long (indented), 673-74, 724, 737 quotation marks for, 668-69 sic for errors in, 673 signal phrase with, 674-78 synthesizing, 678-79 in argument papers, 154 capitalization in, 475 in Chicago papers accuracy of, 748-49 appropriate use of, 747-50 avoiding plagiarism in, 744–45 brackets with, 749 citing, 744-45, 753-79 context for, 753 dropped, avoiding, 751-52 ellipsis mark with, 748-49 embedding, 753 indenting, 749-50, 780, 783 integrating, 747-53 long (indented), 749-50, 780, 783 quotation marks for, 745 sic for errors in, 749 with signal phrase, 750-53 commas with, 414 direct and indirect, 230-31, 434-36, 443 ellipsis marks to indicate deletions in, 447 integrating, 56-57, 88-89, 187-92 in literary analysis papers avoiding plagiarism in, 192-95 citing, 189-95 context for, 188 formatting, 189-92 indenting, 190-91 integrating, 187-92 long (indented), 190-91

and shifts in tense, avoiding, 187, 189 long (indented), 435-36 in MLA papers accuracy of, 571-72 appropriate use of, 570-73, 581 avoiding plagiarism in, 565-66 brackets with, 572 citing, 565-66, 582-651 context for, 569, 577-78 dropped, avoiding, 575 ellipsis mark with, 571-72, 807 embedding, 569, 577-78 indenting, 573, 653, 807 integrating, 570-82 long (indented), 190-91, 573, 653, 656-57, 807 quotation marks for, 566 "sic" for errors in, 572 with signal phrase, 573-78 synthesizing, 578-82 punctuation of, 434-41 within quotations, 436 quoted in (qtd. in), for a source in another source, 593-94, 763-64. See also cited in quote, quotation, 831 Quotes. See Quotations

R

Race and culture, in literature, questions to ask about, 181 raise, rise, 832 Ratios, colon with, 428 Readability, document design for, 805 Readers, engaging, 40-41, 50, 52, 57-61, 562. See also Audience Reading active and critical for analysis, 122 of arguments, 142-56

Index—	3	9

of literary works, 176-77 of research sources, 546-52 of visual and multimedia texts, 127-37, 552 of written texts, 109-15 annotating. See Annotating texts conversing with a text, 112-14, 132 engagement with, 4, 108, 176-77, 518 evaluating arguments, 143-56 evaluating sources, 524-27, 538-55 exploring a subject, 22-23, 25-26 to improve English-language skills, 358 literary works and, 176-77 previewing, 110, 114, 128-30, 543-44 responding to, 108. See also Analysis papers visuals and multimodal texts, 127-37, 552 on the Web, 117 real, really, 333, 832 Reasoning. See also Argument papers deductive, 148-49 inductive, 143-45 logical fallacies, 143-53 reason . . . is because (nonstandard), 217,832 reason why (nonstandard), 832 Reciprocal pronouns, 481 Red herring fallacy, 150-51 Redundancies, 252 Reference list (APA). See also Bibliography, Chicago style; Works cited list (MLA) directory to models for, 688-90 formatting, 726-28, 812 general guidelines for, 692-94 models for, 693-722 sample, 738, 812 Reference of pronouns. See Pronoun reference

Reflection for an argument paper, 142 developing habit of, 6-7 letter of sample, 81-83, 86 writing guide for, 84-85 for a literacy narrative, 69-76, 78 - 79for a portfolio, 6-7, 77, 80-86 for a research project, 518 Reflexive pronouns, 326-30, 480 Regional expressions, 261-62 Regular verbs -d, -ed endings on, 338, 346-47 defined, 338, 483 -s forms of, 344-45 relation, relationship, 832 Relative adverbs defined, 506-07 introducing adjective clauses, 389-90, 506-07 Relative pronouns agreement with verb, 304 defined, 480, 506 introducing adjective clauses, 389-90, 506-07 in noun clauses, 507 who, whom, 326-30, 835 Repetition of function words, for parallel structure, 208 of key words, 100-01 unnecessary, 252-53, 388-90 Reposted source online, citing (MLA style), 638-39 Requests, subjunctive mood for, 356 Researched writing. See also Literature, writing about; Researching a topic APA papers, 662–738 Chicago papers, 739-88 MLA papers, 556-61



Index-40

Researched writing (cont.) sample student writing APA style, 729-38 Chicago style, 783-88 MLA style, 124-27, 137-41, 195-98, 167-73, 656-61 Researching a topic, 514-55. See also Conversations, academic and research; Researched writing for argument papers, 156-57 bibliography annotated, 553-55 sample annotated entry, 553 scholarly, 525, 527 working, 530-33 catalog, library, 523, 541 context and, 569 databases, 523-24, 541 entry point for, 520 evaluating sources, 524-27, 538-55 field research, 528-29 getting started, 515-21 joining a research conversation, 415-16 keeping a research log, 518, 530 keeping records and copies of sources, 531 keyword searches, 523-27 library resources, 523-25, 541 managing information, 515-16, 530-37 narrowing the focus, 519–20 note taking, 531, 534-37 planning, 515–17, 539 purpose and, 516-23 questionnaires, 529 reading critically, 539, 546-52 reading selectively, 540-44 reference librarians, 523 research questions, 516-21 schedule for, 516-17 search strategy, 521–23, 539

shortcuts to related sources, 525, 527 thinking like a researcher, 518 tips for smart searching, 527 Web resources, 523, 524–27 respectfully, respectively, 832 Responsibility. See also Using sources responsibly developing habit of, 5-6 and note taking, 530-37 providing context for sources, 569 and thinking like a researcher, 518 Restrictive (essential) elements, no commas with, 408-12, 419 Résumés, 814 Reviewers, peer. See also Revising with comments for an analytical essay, 123 for an annotated bibliography, 555 for an argument paper, 175 engagement with, 4, 50 guidelines for, 58-59 for a literacy narrative, 79 for a portfolio cover letter, 85 sample comments by, 71-72 seeking help from, 49-51 writing situation and, 13, 23-24 Review of the literature sample assignment and excerpt, 797-99 sample paper (APA style), 729-38 Revising with comments ("Be specific," "Develop more," etc.), 6-7, 51-57 Revision, 49-86. See also Revising with comments cyles of, 49-51, 57-65 engagement with, 50 global (big-picture), 57-65 readers and, 50 reflection and, 6-7 sample of, 69-76



sentence-level, 65-66, 68 of thesis, 32-35 rise. See raise, rise, 832 Running heads. See also Page numbers, in papers in APA documents, 723-24, 809 - 10in MLA documents, 652 Run-on sentences finding and recognizing, 286-88 fixing, 287-92 with colon or dash, 290-91 with comma and coordinating conjunction, 289-90 by making two sentences, 291-92 by restructuring, 292 with semicolon, 290 testing for, 288

S

-5 and apostrophe, 429-33 and plurals of abbreviations, 452 and spelling, 460 as verb ending, 295-296-97, 344-45 Salutations and greetings, colon with, 428 Sample student writing analysis of a literary text, 195-98 of a visual text, 137-41 of a written text, 124-27 argument, 167-73 in the disciplines, excerpts business proposal, 799-800 lab report, 801-02 nursing practice paper, 803-04 psychology literature review, 797-99 drafts, 74-76 literacy narrative, 74-76

outline, 38-39 portfolio letter, 81-83, 86 research APA style, 729-38 Chicago style, 783-88 MLA style, 656-61 Scholarly sources, identifying, 527, 545 Sciences, writing in the, 790–96, 801-02 Scientific facts, and verb tense, 352 Scores, numerals for, 455 Screen names, citing APA style, 694–95, 705, 716, 722 MLA style, 607, 616, 634, 650, 651 Search engines, 524-27 Search strategy, 521-23 Secondary sources, 546-47, 794 in literary analysis paper, 192-95, 195 - 98vs. primary sources, 546-47 sample paper using, 195-98 Second-person point of view, 64, 228 self-, hyphen with, 470 Self-assessment, in portfolio, 6-7, 77, 80-86. See also Reflection Semicolon, 422-26 with commas, 424 to fix run-on sentences, 290 between independent clauses, 423 - 24misuse of, 425 outside quotation marks, 438 with series, 424-25 transitional expressions with, 423-24 sensual, sensuous, 832 Sentence endings, for emphasis, 243-44 Sentence fragments. See Fragments, sentence Sentence patterns, 490–99 Sentence purposes, 512



Index-42

Sentences. See also Sentence types awkward, 214-18 choppy, coordination and subordination for, 235, 238 conditional, 369-71 fragments. See Fragments, sentence fused. See Run-on sentences incomplete. See Fragments, sentence inverted (verb before subject), 247-48, 302-03, 387-88, 492, 498 logical, 216 parts of, 490-97 patterns of, 490-99 purposes of, 512 revising and editing, 65-66, 68 run-on. See Run-on sentences thesis. See Thesis topic, 87-89 transitional, 102-05 variety in, 245-50 wordy, 252-56 Sentence structure mixed constructions, 214-18 multilingual/ESL challenges with, 386-95 adjectives, placement of, 394-95 adverbs, placement of, 392 although, because, 391 linking verb between subject and subject complement, 387 present participle vs. past participle, 393-94 repetition of object or adverb, avoiding, 389-90 repetition of subject, avoiding, 388-89 subject, needed, 387-88 there, it, 387-88

simplifying, 254 variety in, 245-50 Sentence types, 509-11 complex, 511 compound, 510-11 compound-complex, 511 cumulative, 244 declarative, 512 exclamatory, 512 imperative, 512 interrogative, 512 inverted, 244 periodic, 244 simple, 510 Series comma with, 405 parallelism and, 205 parentheses with, 445-46 semicolon with, 424-25 set, sit, 832 Setting, in literature, questions to ask about, 180 Setup, page. See Document design; Manuscript format Sexist language, avoiding, 264-68, 308-09, 311 shall, as modal verb, 348, 365, 482-83 shall, will, 832 she, her, hers, sexist use of, 265, 308-09, 311 she vs. her, 319-25 she writes, he writes, comma with, 414, 439 Shifts, avoiding from indirect to direct questions or quotations, 230-31 in mood or voice, 229-30 in point of view (person and number), 226-28 in verb tense, 187, 189, 228-29 Ships, italics for names of, 457

Index-43

Short stories, titles of capitalizing, 474, 724 quotation marks for, 436 APA style, 724 Chicago style, 780 MLA style, 601, 653 should, as modal verb, 348, 365, 367, 482-83 should of (nonstandard), 833 Showing, not telling, 55-56 sic, 446 in APA paper, 673 in Chicago paper, 749 in MLA paper, 572 Signal phrases APA style, 674–78 Chicago style, 750-53 in literary analysis, 188, 192-93 MLA style, 573-78 Simile, 275 Simple sentences, 510 Simple subjects, 491 Simple tenses, 349-50, 360, 363 since, 833 Singular vs. plural antecedents, 307-13 nouns, 295-307, 344-46, 377, 379 pronouns, 307–13 subjects, 295-307, 344-46 sit. See set, sit, 832 site. See cite, site, 822 Skimming. See Previewing Slang, avoiding, 261-62 Slash with lines of poetry, 190, 447-48 with paired terms, 448 so comma with, 402-03 as coordinating conjunction, 488 Social class, in literature, questions to ask about, 180 Social media, citing APA style, 687, 721-22

Chicago style, 778–79 MLA style, 593, 650-51 Social sciences, writing in, 790-99 See also APA papers Software. See Word processing programs some, 300 somebody, someone (singular), 300, 308-09,833 something (singular), 833 sometime, some time, sometimes, 833 Songs, titles of, quotation marks for, 436 sort of. See kind of, sort of, 829 Sound-alike words. See Homophones Sources. See also Web sources citing. See Citing sources documenting, 5-6, 46, 56. See also APA papers; Chicago papers; MLA papers evaluating, 538-55 finding, 521-27 integrating, 56-57, 88-89 in APA papers, 671–79 in Chicago papers, 747-53 in literary analysis papers, 187-92 in MLA papers, 570-82 introducing. See Signal phrases keeping records of, 531 list of. See Bibliography, Chicago style; Reference list (APA); Works cited list (MLA) primary, 527, 546-47, 794 and purpose of research project, 516-23, 538-40 quoted in another source in APA papers, 687 in Chicago papers, 763-64 in MLA papers, 593-94 responsibility and, 5-6, 518, 530-37, 569. See also Using sources responsibly



Index-44

Sources (cont.) reviewer comments about, 56-57 scholarly, 527, 545, 794 secondary, 546-47, 794 selecting, 540-44 synthesizing in APA papers, 678–79 in MLA papers, 569, 578-82 uses of, 538-40 in APA papers, 664–66 in Chicago papers, 741-43 in MLA papers, 559–61 of visuals, crediting, 43, 46 "So what?" test, 31-33, 114-15 Spacecraft, italics for names of, 457 Spacing. See Line spacing Specific nouns, 270-71 the with, 377-80 Spelling, 459-68 Split infinitives, 221 Sponsor, of Web sources, 524-25, 549 in Chicago notes and bibliography, 774 in MLA works cited list, 601 Squinting modifiers, 220. See also Misplaced modifiers Standard English, 261-62 Standard (US) units, abbreviations for, 451-52, 453 Statements contrary to fact, 355-56, 371 statistics (singular), 305 Statistics in APA papers, 676 in argument papers, 162-63 in Chicago papers, 752-53 integrating, 88-89 in MLA papers, 577, 581 numerals for, 455 in social science papers, 794 Stereotypes, avoiding, 144, 268

Strategies for revising. See Revising with comments; Revision Straw man fallacy, 153-54 Student essays. See Sample student writing Study groups, 4 Subject, grammatical and agreement with verb, 295-307 case of, 320 complete, 490-91 compound, 491 following verb, 247-48, 302-03, 387-88, 492, 498 identifying, 303 of infinitive, 322-23 naming the actor (active voice), 200-04,498 naming the receiver (passive voice), 200-04, 499 pronoun as, 320 in questions, 492, 497 repeated, 388-89 required in sentences, 387-88 separated from verb, 220-21 simple, 491 singular vs. plural, 295-307 understood (vou), 387, 492, 497 Subject, of paper. See Topic Subject complements adjectives as, 331-32, 493-94 case of pronouns as, 320 defined, 493 with linking verbs, 493–94 and subject-verb agreement, 303 Subjective case, of pronouns, 320 who vs. whom, 326-30 Subjects, of field research, 528 Subject-verb agreement. See Agreement of subject and verb Subjunctive mood, 354-56. See also Conditional sentences



Subordinate clauses, 505-09 adjective (beginning with who, that, etc.), 506 adverb (beginning with if, when, where, etc.), 507-08 avoiding repeated elements in, 389-90 defined, 505, 510 fragmented, 280-81 with independent clauses, 511 minor ideas in, 241-42 misplaced, 219-20 noun, 508–09 and sentence types, 511 words introducing, 488-89, 506-09 Subordinate word groups, 499–509 Subordinating conjunctions, 488-89, 507 Subordination for combining ideas of unequal importance, 234-35, 237, 239-40 and coordination, 239-40 for fixing choppy sentences, 235, 238 for fixing run-on sentences, 292 for fixing sentence fragments, 280-84 of major ideas, avoiding, 241-42 overuse of, 242-43 Subtitles of works capitalizing, 474 APA style, 474, 692, 724, 727 Chicago style, 780 MLA style, 601, 653 colon between title and, 428 such as no colon after, 428 no comma after, 421 and sentence fragments, 283-84 Suffixes hyphen before, 470 spelling rules for, 459-60

Summary vs. analysis, 55-56, 119-20, 122, 136 in annotated bibliography, 554-55 in APA papers, 669-70, 674-78 in Chicago papers, 745-46, 750-53 integrating, 56-57, 88-89 in literary analysis papers, 185-86, 194-95 in MLA papers, 567-68, 573-78, 581 no quotation marks for, 435 and note taking, 534-35 outlining a text for, 115-16 writing, 118-19, 133-34 superior to (not than), 272 Superlative form of adjectives and adverbs (with -est or most), 334-36. See also Comparative form of adjectives and adverbs (with -er or more) Support. See Evidence suppose to (nonstandard), 833 sure and (nonstandard), 272, 833 Surveys, as information source, 529, 794 Syllables, division of words into in dictionary, 464 hyphen for, 470-71 Synonyms, 269–70, 464–65 Synthesizing sources in APA papers, 678-79 in MLA papers, 569, 578-82 responsibility and, 5-6, 569

T

Tables, using in documents, 43–46 in APA papers, 726, 734 in *Chicago* papers, 780–81 in MLA papers, 654 *take*. See *bring*, *take*, 822 Taking notes. *See* Note taking

Index-46

Talking and listening to generate ideas, 4, 25, 177-78 to improve English-language skills, 358 Talking back to a text, 112-14, 132 teach. See learn, teach, 829 Teacher's comments, responding to. See Revising with comments team. See Collective nouns Teamwork. See Collaborative writing Tenses, verb, 349-54 in active voice, 360-62 and agreement with subject, 295-307 in APA papers, 353, 674, 681 in Chicago papers, 750 conditional, 369-71 in the disciplines, 796 in literary analysis papers, 187, 189, 228, 352 in MLA papers, 574, 796 multilingual/ESL challenges with, 359-62, 369-71 in passive voice, 363-64 present in writing about literature, 187, 189, 228, 352, 796 in writing about science, 352 sequence of, 353-54 shifts in, avoiding, 187, 189, 228-29 Text messages, MLA citation of, 650 Texts. See Multimodal texts; Visual texts; Written texts than in comparisons, 211-13 parallel structure with, 207-08 pronoun after, 322 than, then, 833 that agreement of verb with, 304 broad reference of, 314-15 needed word, 208, 211

vs. which, 410, 833 vs. who, 317. See also who, which, that, 835 the. See also a, an with geographic names, 384-85 multilingual/ESL challenges with, 375-86 omission of, 213, 384-85 with proper nouns, 384-85 their misuse of, with singular antecedent, 226-28, 308-09, 311 vs. there, they're, 834 vs. they, 834 theirselves (nonstandard), 833 Theme, in literature, questions to ask about, 180 them vs. they, 319-25 them vs. those, 833 then, than. See than, then, 833 the number, a number, 302 there, as expletive (placeholder) not used as subject, 388 and sentence order (verb before subject), 387-88, 492, 498 and subject-verb agreement, 302-03 with verb, 387-88 and wordy sentences, 254 therefore comma with, 412-13 semicolon with, 423-24 there, their, they're, 834 Thesis active reading for, 115 in analysis papers, 121–23, 137 in APA papers, 663-66 in argument papers, 159-60, 174 audience and, 30-33 in Chicago papers, 740-43 drafting, 30-32 effective, 30, 32-35, 121-23, 137 in essays, 29-36, 39-42, 61

Index- 47

evaluating, 32-35 in literary analysis papers, 181-83 in MLA papers, 557-63 of paragraph, 87-90 of research paper, 519-20 revising, 32-35, 53 "So what?" test, 31-33, 114-15 testing, 32-33, 114-15 working, 29-36 in APA papers, 663–64 in Chicago papers, 740-41 in literary analysis papers, 181-83 in MLA papers, 557-58 they indefinite reference of, 316 vs. I or you, 226-28 misuse of, with singular antecedent, 308-09, 311 nonstandard for their, 834 vs. them, 319-25 they're. See there, their, they're, 834 think of, about (not on), 273 Third-person point of view, 64, 226, 796 this, broad reference of, 314-15 this kind. See kind(s), 829 Time abbreviations for, 451 colon with, 428 managing, 515 numerals for, 455 Title page for APA paper formatting, 723, 809 sample, 729, 809 for Chicago paper formatting, 779 sample, 783 for MLA paper (optional) formatting, 652 Titles of persons abbreviations with names, 450

capitalizing, 473 comma with, 415 Titles of works capitalizing, 474 APA style, 474, 692, 724, 727 Chicago style, 780 MLA style, 601, 653 italics for, 456-57 APA style, 692, 724, 727 Chicago style, 780 MLA style, 601, 653 in literary analysis papers, 187 quotation marks for, 436 APA style, 692, 724, 727 Chicago style, 780 MLA style, 601, 653 treated as singular, 305 to needed word, 208 as preposition vs. infinitive marker, 397-98 Tone (voice). See also Language in argument paper, 159 in e-mail, 20, 817 and global revision, 57, 60-61 in research paper, 562-63 Topic big picture for, 515-16 choosing, 10, 514 curiosity and, 10 exploring, 3, 14-15, 24-29 narrowing, 14-15, 516, 519-20 of research paper, 516, 516-21 working thesis and, 30-32 writing situation and, 12, 14-15 Topic sentence, 87-89, 184-85 to, too, two, 834 toward, towards, 834 Transfer fallacy, 150-51 Transitional expressions commas with, 412-13 list of, 424 semicolon with, 423-24



Index-48

Transitions, for coherence, 102-05 Transitive verbs, 364, 494, 498-99 Trite expressions. See Clichés troop. See Collective nouns try and (nonstandard), 273, 834 Tutorials. See Writing guides Tutors, working with, 4. See also Reviewers; Revising with comments Twitter (and other social media), citing APA style, 687, 722 Chicago style, 779 MLA style, 593, 651 two. See to, too, two, 834 type of (not of a), 273 Typing. See Document design

U

ultimately. See eventually, ultimately, 825 Unclear thesis, revising, 53 Underlining. See Italics Understood subject (you), 387, 492, 497 uninterested. See disinterested, uninterested, 824 unique, 335–36, 834 Units of measurement, See Measurement, units of Unity. See Focus Universal types (archetypes), in literature, questions to ask about, 181 Uploaded materials, MLA citation of, 604-05, 638-39, 642-43 URLs citing APA style, 694 Chicago style, 757, 781 MLA style, 603 clues in, 524-25

dividing, 471 APA style, 728 Chicago style, 757, 781 MLA style, 653, 655 usage, 834 Usage glossary of, 818-35 labels in dictionary, 465 use to (nonstandard), 834 Using sources. See also Using sources responsibly in APA papers, 664–66 in Chicago papers, 741-43 in MLA papers, 559-61 writing and, 539 Using sources responsibly, 5-6 altering quotations in APA papers, 673 in Chicago papers, 749 in MLA papers, 572 crediting visuals, 46 documenting evidence, 162 copying from electronic files, 534 keeping notes and records, 43, 113, 530-37 providing context for sources, 569 reading critically, 546 Using the library. See Library resources US standard units, abbreviations for, 451-52,453 us vs. we, 319-25 utilize, 834

V

Vague thesis, revising, 53 Varietv in sentences, 245-50 in signal phrases APA style, 677 Chicago style, 751 MLA style, 574



```
Index-49
```

Verbal phrases, 501-02 fragmented, 282 gerund, 503 infinitive, 503-04 participial, 502-03 Verbs. See also Verbs, types of active, 200-04, 360-62, 498-99 adverbs as modifiers of, 485-86 agreement with subjects, 295-307 be, forms of, vs. active, 202 compound predicates, 283 in conditional sentences, 369-71 -d, -ed ending on, 338, 346-47 defined, 482 followed by gerunds or infinitives, 372-75 forms of, 359-62, 368-69 mood of, 354-56 multilingual/ESL challenges with. See Multilingual writers, verbs needed, 348 negative forms of, 368-69 without objects, 495-96 passive, 200-04, 362-65, 498-99 with prepositions (idioms), 399-400 separated from subjects, 220-21 -s form of, 295, 296-97, 344-45 shifts in tense, mood, voice, avoiding, 228-29 in signal phrases APA style, 674, 677 Chicago style, 750–51 MLA style, 574 with singular vs. plural subjects, 344 - 46standard forms of, 338-42 strong, vs. be and passive verbs, 200-04, 254 before subjects (inverted sentence), 247-48, 302-03, 387-88, 492

tenses of. See Tenses, verb two-word, 483-84 voice of (active, passive), 200-04, 360-64, 498-99 Verbs, types of. See also Verbs helping. See Helping verbs intransitive (no direct object), 495-96 irregular, 338-43, 359, 483-84 linking, 331-32, 387, 493-94 main, 348, 349-56, 365, 483 modal (can, might, should, etc.). See Modal verbs phrasal. See Particles, with verbs regular, 338, 346-47, 359, 483 transitive (with direct object), 364, 494, 498-99 Video, online, citing APA style, 716–17 Chicago style, 775 MLA style, 604-05, 636-37, 638-39 Video game, citing APA style, 719 MLA style, 637 Viewpoints, differing, in arguments. See Counterarguments Visuals, in documents. See also Visual texts choosing, 43-45 citing, 43, 46 APA style, 716–21, 726 Chicago style, 775–79 MLA style, 635-48 in document design, 813 as evidence, 163-64, 794 labeling APA style, 726, 734, 813 Chicago style, 780-81 MLA style, 654, 659 purposes for, 43-45, 163-64 types of (bar graph, flowchart, infographics, etc.), 44-45



Index-50

Visual sources. See Multimedia sources, citing; Visuals, in documents Visual texts (photo, ad, etc.). See also Visuals, in documents analyzing, 127-32, 135-37 annotating, 130-31 conversing with, 132 sample paper analyzing, 137-41 writing about, 132-37, 790-91 Vocabulary, specialized, 795 Voice active (preferred), 200-04, 360-64,494 passive, 200-02, 362-65 shifts between active and passive, avoiding, 229-30 transforming active to passive, 498-99 Volume and issue numbers, in APA reference list, 693

W

wait for, wait on, 834 was vs. were in conditional sentences, 369-71 and subject-verb agreement, 296, 346 and subjunctive mood, 354-56 ways, 835 we vs. us, 319-25 vs. *vou* or *they*, 226–28 weather, whether, 835 Weblog. See Blog Web sources. See also Internet; URLs abstracts of, 527, 544-45 authors of, identifying, 604-05 avoiding plagiarism from, 5-6, 534, 537 citation at a glance APA style, 700-01, 714-15

Chicago style, 768-69, 776-77 MLA style, 612-13, 632-33 citing APA style, 697-705, 712-22 Chicago style, 756-79 MLA style, 608-21, 631-51 course materials, 642-43 databases for, 523-24, 541 evaluating, 524-27, 541-42, 548-52 finding, 524-27 library catalog for, 523, 541 previewing, 516, 544 reposted sources, 638-39 saving copies of, 531 scanning, 541-42 search engines for, 524-27 selecting appropriate versions of, 544-45 topic directories for, 525 well, good, 333. See also good, well, 826 were, in conditional sentences, 354-56, 369 were vs. was. See was vs. were when clauses, 369-71 where vs. that, 835 whether. See if, whether, 828; weather, whether, 835 whether . . . or, 207, 488 which agreement of verb with, 304 broad reference of, 314-15 vs. that, 410, 833, 835 vs. who, 317. See also who, which, that, 835 while, 835 who agreement of verb with, 304 omission of, 210 vs. which or that, 317. See also who, which, that, 835 vs. whom, 326-30, 835

who's, whose, 432-33, 465, 835 who, which, that, 835 will, as modal verb, 348, 365, 367, 482-83 will, shall. See shall, will, 832 Wishes, subjunctive mood for, 356 Word groups. See Independent clauses; Phrases; Subordinate clauses Wordiness, 252-56 Word processing programs for annotating visual and multimodal texts, 130 and automatic division of words, 470 - 71and keeping track of files, 48-49, 531 Words. See also Language; Spelling abstract vs. concrete, 270-71 antonyms (opposites), 464-65 colloquial, 263, 465 compound, 464, 468-69 confused, 271-72. See also Glossary of usage connotation and denotation of, 269 - 70division of, 464, 470-71 foreign, italics for, 457 general vs. specific, 270-71, 377, 379 homophones (sound-alike), 465-66 invented, 261 meaning of, 269-70, 464-65 misuse of, 271-72 needed. See Needed words obsolete, 261 origin of (etymology), 464-65 sound-alike. See Homophones spelling of, 459-68 suffixes (endings of), 459-60, 470

synonyms (words with similar meanings), 269-70, 464-65 unnecessary repetition of, 252 - 53using your own. See Paraphrases; Summary as words italics for, 458 plural of, 432 quotation marks for, 437 treated as singular, 305 Work in an anthology. See Anthology or collection, selection in Working bibliography, 530–33 Working thesis. See Thesis, working Works cited list (MLA) directory to models for, 598-600 formatting, 654-55, 808 general guidelines for, 601-03 models for, 596-651 sample, 173, 198, 661, 808 Worn-out expressions. See Clichés would, as modal verb, 348, 365, 367, 482-83 would of (nonstandard), 835 Writing groups, 4 Writing guides analytical essay, 122-23 annotated bibliography, 554-55 argument essay, 174-75 literacy narrative, 78-79 reflective letter for a portfolio, 84 - 85Writing in the disciplines, 790-804. See also Academic reading and writing; Genre asking questions, 791-93 assignments business proposal, 799-800 lab report, 801-02 nursing practice paper, 803-04 psychology literature review, 797-99

Index-51



Index-52

Writing in the disciplines (cont.) choosing a citation style, 795 language conventions, 795 using evidence, 793-94 Writing process drafting, 39-48 planning, 11-49 revising, 57-65 Writing situation, 11–24 Writing tutors, working with, 4. See also Revising with comments Written texts. See also Literature, writing about; Reading analyzing, 115-24 annotating, 110-12, 114 conversing with, 112-14 engagement with, 108, 143-56, 176-77

sample papers analyzing, 124-27, 195-98 writing about, 118-24, 790-91

Y

yes, no, commas with, 414 yet comma before, 402-03 as coordinating conjunction, 488 you appropriate use of, 226, 316 inappropriate use of, 316-17, 835 vs. I or they, 226-28 and shifts in point of view, 226-28 understood, 387, 492, 497 your, you're, 835 YouTube. See Video

free ebooks ==> www.ebook777.com Multilingual Menu

A complete section for multilingual writers:

VI Multilingual Writers and ESL Challenges

28	Verbs	358
а	Form and tense	359
b	Passive voice	362
С	Base form after modal	365
d	Negative forms	368
е	Conditional sentences	369
f	With gerunds or infinitives	372
29	Articles	375
а	Articles and other noun	
	markers	375
b		377
С		381
d		381
е	Not with general nouns	383
f	With proper nouns	384
30	Sentence structure	386
30 a	Linking verb with subject	386
	Linking verb with subject and complement	387
	Linking verb with subject and complement Omitted subjects	387 387
a b c	Linking verb with subject and complement Omitted subjects Repeated nouns, pronouns	387 387 388
a b	Linking verb with subject and complement Omitted subjects Repeated nouns, pronouns Repeated objects, adverbs	387 387 388 389
a b c d e	Linking verb with subject and complement Omitted subjects Repeated nouns, pronouns Repeated objects, adverbs Mixed constructions	387 387 388 389 391
a b c d e f	Linking verb with subject and complement Omitted subjects Repeated nouns, pronouns Repeated objects, adverbs Mixed constructions Adverb placement	387 387 388 389 391 392
a b c d e f g	Linking verb with subject and complement Omitted subjects Repeated nouns, pronouns Repeated objects, adverbs Mixed constructions Adverb placement Present and past participles	387 387 388 389 391 392 393
a b c d e f	Linking verb with subject and complement Omitted subjects Repeated nouns, pronouns Repeated objects, adverbs Mixed constructions Adverb placement	387 387 388 389 391 392
a b c d e f g	Linking verb with subject and complement Omitted subjects Repeated nouns, pronouns Repeated objects, adverbs Mixed constructions Adverb placement Present and past participles Order of adjectives Prepositions and	387 387 388 389 391 392 393 394
a b c d e f g h 31	Linking verb with subject and complement Omitted subjects Repeated nouns, pronouns Repeated objects, adverbs Mixed constructions Adverb placement Present and past participles Order of adjectives Prepositions and idiomatic expressions	387 387 388 389 391 392 393 394 396
a b c d e f g h 31 a	Linking verb with subject and complement Omitted subjects Repeated nouns, pronouns Repeated objects, adverbs Mixed constructions Adverb placement Present and past participles Order of adjectives Prepositions and idiomatic expressions <i>at, on, in</i>	387 387 388 389 391 392 393 394
a b c d e f g h 31	Linking verb with subject and complement Omitted subjects Repeated nouns, pronouns Repeated objects, adverbs Mixed constructions Adverb placement Present and past participles Order of adjectives Prepositions and idiomatic expressions	387 387 388 389 391 392 393 394 396

d Verb + preposition

Multilingual and Academic English notes in other sections:

The Writing Process

The writing situation	14
Using a direct approach	42
Choosing transitions	103

II Academic Reading and Writing

Avoiding hasty generalizations	144
Making an argument	159

III Clear Sentences

Passive voice	200
Missing words	209
Articles	213
Double subjects, repeated	
objects	216
Adverb placement	221
Repeated objects or adverbs	238

IV Word Choice

Idioms

v Grammatical Sentences

Omitted subjects, verbs	280
Pronoun-antecedent gender	
agreement	307
Adjective and adverb	
placement	330
No plural adjectives	331
Omitted verbs	348
Verb tenses	351

VIII Mechanics

American and British English	
spelling	461

x Researched Writing

Recognizing intellectual	
property	534

www.ebook777.com

free ebooks ==> www.ebook777.com A List of Charts

The Writing Process C1 11 . . .

Checklist for assessing the	
writing situation	12-13
Understanding an assignment	17
Considering audience when	
writing e-mail messages	20
Putting your working thesis to	
the "So what?" test	33
Strategies for drafting an	
introduction	41
Choosing visuals to suit your	
purpose	44–45
Strategies for drafting a	
conclusion	47
Guidelines for peer reviewers	58
Guidelines for using reviewers'	
comments	59
Checklist for global revision	64
Creating a personal editing log	68
Writing guide: Literacy	
narrative	78–79
Writing guide: Reflective	
letter	84–85
Common transitions	104

Academic Reading and Writing

Guidelines for active reading	114–15
Reading online	117
Guidelines for writing a	
summary	119
Writing guide: Analytical	
essay	122–23
Guidelines for analyzing a	
text	124
Guidelines for writing a	
summary of an image or a	
multimodal text	134
Guidelines for analyzing an	
image or a multimodal tex	t 135
Testing inductive reasoning	145

Evaluating logical, emotional,	
and ethical appeals	
as a reader	152–53
Checklist for reading and	
evaluating arguments	155
Using ethical, logical, and	
emotional appeals as a	
writer	158
Anticipating and countering	
objections	165
Writing guide: Argument	
essay	174–75
Questions to ask about	
literature	180-81

III Clear Sentences

Checking for dangling	
modifiers	224
Using coordination to combine	
sentences of equal	
importance	236
Using subordination to combine	
sentences of unequal	
importance	237

V Grammatical Sentences

Test for fragments	279
Recognizing run-on sentences	288
Subject-verb agreement at	
a glance	296
When to use the -s (or -es)	
form of a present-tense verb	297
Choosing a revision strategy that avoids sexist language	311
Checking for problems with	••••
who and whom	329

VI Multilingual Writers and ESL Challenges

Basic verb forms	359
Verb tenses commonly used	
in the active voice	360–62

Verb tenses commonly used	
in the passive voice	363–64
Modals and their meanings	366–67
Types of nouns	378–79
Choosing articles for	
common nouns	382
Commonly used noncount	
nouns	383
Using the with geographic not	uns 385
Order of cumulative adjective	s 395
At, on, and in to show time an	ıd
place	398
Adjective + preposition	
combinations	399
Verb + preposition	
combinations	400

IX Grammar Basics

Words that introduce subordinate clauses	e 507
X Researched Writing	
Thinking like a researcher	518
Tips for smart searching	527

Information to collect for a		
working bibliography	53	2–33
Viewing evaluation as a proc	ess	539
Determining if a source is		
scholarly		545
Evaluating all sources		548
Evaluating sources you find	on	
the Web		549
Writing guide: Annotated		
bibliography	55	4–55
Using signal phrases in		
MLA papers		574
Reviewing an MLA paper:		
Use of sources		581
Directory to MLA in-text		
citation models		585
Directory to MLA works		
cited models	598	-600
General guidelines for the		
works cited list	60	1 - 03

How to answer the basic ques	stion
"Who is the author?"	604–05
MLA citation at a glance:	
Article in a journal	610–11
MLA citation at a glance:	
Article from a database	612–13
MLA citation at a glance: Bo	ok 622
MLA citation at a glance:	
Selection from an	
anthology or a collection	626–27
MLA citation at a glance: She	ort
work from a Web site	632–33
How to cite a source reposted	1
from another source	638–39
How to cite course materials	642–43
Using signal phrases in APA	
papers	677
Directory to APA in-text	
citation models	681
Directory to APA reference	
list models	688–90
General guidelines for the	
reference list	692–94
APA citation at a glance:	
Article in a journal or	
magazine	698–99
APA citation at a glance:	700.04
Article from a database	700–01
APA citation at a glance: Boo	
APA citation at a glance: Sect	
in a Web document	714–15
Using signal phrases in Chica	
papers	751
Directory to Chicago-style no	
and bibliography entries	754–55
Chicago citation at a glance: Book	700.01
	760–61
Chicago citation at a glance:	766 67
Article in a journal	766–67
<i>Chicago</i> citation at a glance: Article from a database	768–69
<i>Chicago</i> citation at a glance:	100-09
Letter in a published	
collection	772–73
<i>Chicago</i> citation at a glance:	112-10
Primary source from a	
Web site	776–77

free ebooks ==> www.ebook777.com Revision Symbols

Boldface numbers refer to sections of the handbook.

abbr abbreviation 40 p punctuation	
adj misuse of adjective 26 comma	32
add add needed word 10 no, no comma	33
ady misuse of adverb 26 ; semicolon	34
agr agreement 21, 22 colon	35
appr inappropriate language 17 i apostrophe	36
art article (a, an, the) 29 ^{••} quotation ma	rks 37
awk awkward .? period, questi	on mark 38a–b
cap capital letter 45 exclamation p	ooint 38c
case pronoun case 24, 25 – () dash, parenth	eses 39a–b
cliché cliché 18e [] brackets, ellip	sis mark 39c-d
coh coherence 3d / slash	39e
coord coordination 14 ⁴ new paragraph	3e
cs comma splice 20 pass ineffective pass	ve 8
dev inadequate development 3b pn agr pronoun agreen	nent 22
dm dangling modifier 12e proof proofreading pr	oblem 2c
-ed -ed ending 27d ref pronoun referen	nce 23
emph emphasis 14 run-on run-on sentence	e 20
ESL English as a second -s ending	27c, 21
language, multilingual 28–31 sexist language	17f, 22a
exact inexact language 18 shift distracting shift	13
frag sentence fragment 19 slang	17d
fs fused sentence 20 sp misspelled word	1 43
gl/us see glossary of usage subordination	14
	reement 21, 27c
idiom idioms 18d t verb tense	27f, 28a
inc incomplete construction 10 trans transition neede	ed 3d
irreg irregular verb 27a usage see glossary of u	ısage
ital italics 42 v voice	8a, 28b
jarg jargon 17a var lack of variety in	n sentence
lc lowercase 45 structure	14, 15
mix mixed construction 11 vb verb problem	27, 28
mm misplaced modifier 12a-d w wordy	16
mood mood of verb 27g // parallelism	9
nonst nonstandard usage 17d, 27 A insert	
num use of numbers 41 # insert space	
om omitted word 10, 29, 30a-b 🗧 close up space	

free ebooks ==> www.ebook777.com A List of Grammatical Terms

Boldface numbers refer to sections of the handbook.

absolute phrase48dactive voice8a, 47c	helping verb 46c indefinite pronoun 46b	1 1 1 1
adjective 46d	independent clause 49a	
adjective clause 48e	indirect object 47b	
adverb 46e	infinitive 48b	
adverb clause 48e	infinitive phrase 48b	prepositional phrase 46f, 48a
agreement 21, 22	intensive pronoun 46b	present tense 27f
antecedent 22, 23, 46b	interjection 46h	progressive forms 27f
appositive phrase 48c	interrogative	1 U 40h
article (a, an, the) 29	pronoun 46b	r
case 24, 25	intransitive verb 47b	
clause 48e, 49a	inverted sentence	reciprocal pronoun 46b
comparative 26d	pattern 47a	remember promount .es
complement 47b	irregular verb 27a	
complete subject 47a	linking verb 47b	
complex sentence 49a	main clause (<i>See</i> independent clause.)	relative
compound-complex	main verb 46c	pronoun 46b, 48e
sentence 49a	modal 28c, 46c	-3 101111 01 VC10 21, 210
compound	mood 27g	sentence putterns n
sentence 49a	noun 46a	sentence types 40
compound subject 47a	noun/adjective 46a	simple sentence 49a
conjunction 46g	noun clause 48a	simple subject 47a
conjunctive adverb 46g		subject 47a
coordinating	object complement 47b	subject
conjunction 46g	object of a preposition 48a	complement 47b
correlative conjunction 46g	particle 46c	subordinate clause 48e
demonstrative	participial phrase 48b	subordinate
pronoun 46b	participle, present	subordinating
dependent clause (See	and past 27a, 30g, 46c	
subordinate clause.)	parts of speech 46	, 0,
determiner 29	passive voice 8a, 47c	-
direct object 47b	past tense 27f	transitive verb 47b
expletive 47a, 47c	perfect tense 27f	
future tense 27f	personal pronoun 46b	,
gerund 48b	possessive pronoun 46b	
gerund phrase 48b	predicate 47	verbal phrase 48b
		-



INTRODUCTION: BECOMING A COLLEGE WRITER 1

The Writing Process

 Explore, plan, draft plan, draft 11

9

2 Revise, edit, reflect rev 49 SAMPLE LITERACY

NARRATIVE 74

3 Paragraphs par 87

II Academic Reading and Writing 107

- 4 Reading and writing critically texts 109 SAMPLE ANALYSIS 125
- 5 Reading and writing about multimodal texts texts 127 SAMPLE ANALYSIS 138
- 6 Reading and writing arguments arg 141 SAMPLE ARGUMENT 168

7 Reading and writing about literature lit 176

SAMPLE LITERARY ANALYSIS 196

III Clear Sentences 199

- 8 Active verbs active 200
- a versus passive verbs
- b versus be verbs
- c actor as subject

9 Parallelism // 204

- a series
- **b** pairs
- c repeated words

10 Needed words add 209

- a compound structures
- b that
- c in comparisons
- d a, an, and the
- 11 Mixed constructions mix 214
- a mixed grammar

- www.ebook777.com b illogical connections
- c is when etc.
- 12 Misplaced and dangling modifiers mm/dm 218
- a limiting modifiers
- b misplaced modifiers
- С awkward placement
- d split infinitives
- e dangling modifiers

13 Shifts shift 226

- a person, number
- **b** tense
- c mood, voice
- d indirect to direct discourse

14 Emphasis emph 232

- a coordination and subordination b choppy sentences
- ineffective С
- coordination d ineffective
- subordination e excessive subordination
- other techniques
- 15 Variety var 245

IV Word Choice

251

- 16 Wordy sentences w 252
- 17 Appropriate language appr 257
 - **a** jargon
- **b** pretentious style c obsolete, invented words
- d slang, nonstandard English
- e levels of formality
- f sexist language
- g offensive language

18 Exact words exact 269

- a connotations
- b concrete nouns
- misused words С
- standard idioms d
- ρ clichés
- f figures of speech

Grammatical

Sentences

- 19 Sentence fragments fraq 278
 - a subordinate clauses

- **b** phrases
- c other word groups
- d acceptable fragments

20 Run-on sentences run-on 286

- a correction with and, but, etc.
- b with semicolon, colon, or dash
- c by separating sentences
- **d** by restructuring

21 Subject-verb agreement sv agr 295

- a standard forms
- **b** words between subject and verb
- c subjects with and
- d subjects with or, nor
- ρ indefinite pronouns
- collective nouns
- subject after verb g
- subject complement h
- who, which, that i
- plural form
- k titles, words as words, etc.

22 Pronoun-antecedent agreement

pn agr 307

- a indefinite pronouns, generic nouns
- **b** collective nouns
- c with and
- d with or, nor

23 Pronoun reference ref 313

- a ambiguous, remote reference
- b broad this, that, which, it

pronouns case 319

we, us before a noun

implied antecedents С

a subjective case

b objective case

appositives

g with gerunds

after than, as

with infinitives

25 Case of who and

26 Adjectives and

a adjectives

b adverbs

whom case 326

adverbs adj, adv 330

С

d

e

f

277

d indefinite they, it, you e who for persons 24 Case of personal

tree c good/well, bad/badly

- d comparatives and superlatives
- e double negatives

27 Standard English verb forms vb 338

- a irregular verbs
- b lie, lav
- c -s endings
- d -ed endings
- e omitted verbs tense
- f
- g mood

VI Multilingual Writers and ESL Challenges 357

- 28 Verbs ESL 358
- 29 a. an. the ESL 375
- 30 Sentence structure ESL 386
- 31 Prepositions. idioms ESL 396

VII Punctuation 401

- 32 The comma 2 402
- a with and, but, etc.
- b introductory clauses, phrases
- c series
- d coordinate adjectives
- e nonrestrictive elements f transitions. parenthetical expressions, absolute phrases, contrasts
- g direct address, yes and no, interrogative tags, interjections
- h he said etc.
- dates, addresses, titles, numbers
- 33 Unnecessarv commas no, 417

34 The semicolon ; 422

- a independent clauses
- b with however etc.
- c series
- d misuses
- 35 The colon : 427
- a before a list, an appositive, or a quotation
- b conventional uses
- c misuses

- 36 The apostrophe v 429
- a possessive nouns
- **b** indefinite pronouns
- с contractions
- d plurals of numbers, letters, etc.
- e misuses

37 Quotation marks 434

- a direct quotations
- quotation within a quotation
- titles С
- d words as words
- e with other punctuation
- f misuses
- 38 End punctuation 442
- 39 Other punctuation marks 444
 - a dash -
- **b** parentheses ()
- c brackets d ellipsis mark ...
- e slash

VIII Mechanics 449

- 40 Abbreviations abbr 450
- 41 Numbers num 454
- 42 Italics ital 456
- 43 Spelling <>> 459
- 44 The hyphen hyph 468
- 45 Capitalization cap 472
- IX Grammar Basics
- 46 Parts of speech 478

477

513

- 47 Sentence patterns 490
- 48 Subordinate word groups 499
- 49 Sentence types 509

X Researched Writing

- 50 Thinking like a researcher res 515
- 51 Managing information res 530

52 Evaluating sources res 538

WRITING MLA PAPERS

MLA 556

www.ebook777.com

- 53 Thesis 557
- 54 Avoidina plagiarism 563
- 55 Integrating sources 570
- 56 Documentation 582
- 57 Format 652 SAMPLE MLA PAPER 656

WRITING APA PAPERS

- APA 662
- 58 Thesis 663
- 59 Avoidina plagiarism 666
- 60 Integrating sources 671
- 61 Documentation 680
- 62 Format 723 SAMPLE APA PAPER 729

WRITING CHICAGO PAPERS Chicago 739

- 63 Chicago papers 739
- a thesis
- b avoiding plagiarism
- c integrating sources
- d documentation
- e format
- sample Chicago pages 783

XI Writing in the Disciplines 789

- 64 Writing in a discipline wid 790
- 65 Approaching assignments wid 797

APPENDIX: A DOCUMENT DESIGN GALLERY GLOSSARY OF USAGE al/us 818 ANSWERS TO LETTERED EXERCISES 836

INDEX Index-1

Use a handbook. Start a habit.

Do yourself a favor. Hang on to this book. No one learns everything about college writing in a single course or even two. Writing well in college takes time and practice. It starts with what you learn in your writing course, but becoming a college writer means being ready to write in *every* course and being ready means developing good habits. One good habit? Consulting your handbook whenever you have a question about writing—whatever the writing assignment. In the long run, keeping your handbook means you'll have access to answers you need—answers you can trust—for the writing you do throughout college.

> Use the media. Make it meaningful. This book has Bedford Integrated Media. Use the code on the card inside this book to get access to exercises, writing activities, and LearningCurve game-like quizzing—all of which help you complete the work of the course. Automatic access comes only with the purchase of a new book. If your code doesn't work, it might have expired. You can purchase access at hackerhandbooks.com /bedhandbook.

bedfordstmartins.com

